Diabetes Prediction Method using the Ensemble Classification

Preety¹, Er. Parminder Singh², Dr. Naveen Dhillon³ ¹Research Scholar, ²Head and Assistant Professor, ³Principal ¹²³Ramgarhia Institute of Engineering and Technology, Phagwara, Punjab, India

Abstract- Data mining is defined as the process in which useful information is extracted from the raw data. Classification technique is used in data mining. Classification is a classic method that is based on machine learning. In the classification of the data, each item in the data set is classified into predefined set of classes or groups. Diabetes is a chronic disease that is also known as Non-Insulin Dependent Diabetes Mellitus, or Adult Onset Diabetes Mellitus. In existing work, the technique of SVM is applied for the prediction of diabetes. The SVM classifier has less accuracy and high execution time for the prediction. To improve the accuracy of prediction the voting based classification approach will be applied for the diabetes prediction. The voting based classification method is the combination of multiple classifiers. This research work is based on the diabetes prediction analysis. The prediction analysis technique has three steps which are dataset input, feature extraction and classification. In this research work, voting based method is applied for the diabetes prediction. In the voting method, three classifiers are applied which are SVM, naïve bayes and decision tree classifier. The existing and proposed methods are implemented in python and results in terms of accuracy, precision-recall and execution time.

Keywords- SVM, Naïve bayes, decision tree, voting based method, diabetes prediction.

I. INTRODUCTION

The process through which important information can be extracted from raw data is called data mining. Extraction of huge amount of data is necessary such that important information can be acquired. Large amount of data is available in every field and huge amount of time is consumed when analyzing this complete data [1]. For extracting the knowledge, data mining process is used such that no extra raw material is included. Mining is defined as the process through which important data is extracted. A prediction technique is used to discover the relationship which exists among the independent and dependent variables [2]. For predicting the future profits, prediction analysis techniques have been used in several fields. A major chronic disease that is being of major health concern all across the world is called diabetes. When minimal amount of insulin required to maintain the rate of glucose is not outgrown, diabetes can arise [3]. A healthy

diet, regular exercise as well as insulin injections are some of the basic methods to control diabetes. Several other problems like heart disease, kidney disease, blindness or blood pressure related problems can arise due to diabetes [4]. A group of metabolic disorders which result in causing abnormal insulin secretion or action is called Diabetes Mellitus (DM). Around 200 million people all across the globe are affected by DM which is thus known as the most common endocrine disorders. Over the years, it is assumed that the rate of growth of this disease will rise. Diabetes mellitus is broadly categorized into three types [5]. When a body fails to provide insulin, Type 1 Diabetes Mellitus is caused. An insulin resistance that is caused when the cells fail to use insulin properly results in causing Type 2 Diabetes Mellitus. When a pregnant women which was previously diagnosed on diabetes develops a high blood glucose level, Type 3 diabetes called Gestational diabetes occurs [6]. The most commonly found diabetes form which is also known as insulin resistance is T2D. The type of lifestyle, dietary habits and heredity are certain causes of T2d. Weight loss, polyurea [7], and polydipsia are some of the symptoms of DM. Further, depending upon the blood glucose levels, the diagnosis can vary. Mostly because of the chronic hyperglycemia [8], there are various complications seen in case of DM progression. There are several heterogeneous patho-physiological conditions covered by DM [9]. There are micro- and macro-vascular disorders within which mostly all the common complications have been categorized. It is very important to provide prevention and treatment because of the high DM mortality [10], morbidity and relevant disorders [11].

Several data mining techniques can be used to train the medical data [12]. For predicting diabetes, it is important to preprocess the dataset initially and then the missing values are filled. The categorization task is then performed by using the data mining supervised learning algorithms [13]. The hidden patterns can be predicted from the previous history by data mining technique. In medical data mining, the most commonly used technique is classification [14]. The estimation of predictive accuracy of a classifier is done. The number of tests needed to detect the disease can be reduced with the application of data mining technique. Since diabetes causes various organs to affect when not cured for longer time, it is very important to provide treatments [15]. To ensure

A UNIT OF I2OR

IJRECE VOL. 8 ISSUE 1 JAN.-MAR 2020

II.

that proper treatments are made, efficient techniques are important to be designed. Several diabetes prediction techniques have been proposed by different researchers over the time.

LITERATURE REVIEW

Fikirte Girma Woldemichael, et.al (2018) proposed a study in which the data mining techniques were used to predict the patients suffering from diabetes[16]. J48, naïve bayes, back propagation and support vector machine were some commonly known classifiers used to predict diabetes from patients in the recent research studies. Large value learning rate was included in the neural networks used in these systems such that the performance of systems could be improved. Around 83% of accuracy, 76% of specificity and 86% of sensitivity were achieved as per the performance results achieved when using back propagation algorithm. It showed that in comparison to previously proposed studies, the outcomes of this study were better.

Ioannis Kavakiotis, et.al (2017) reviewed the various machine learning based Diabetes mellitus (DM) detection techniques proposed by different authors over the time **[17].** From several clinics and biological fields, the data was collected to create the datasets on which the experiments could be performed. The supervised learning techniques were used in around 85% of the experiments and the remaining ones preferred unsupervised learning techniques. The most widely used and highly successful algorithm was Support Vector Machine (SVM). An in-depth **exploration** of the various techniques proposed to detect DM was presented in this research which aimed to perform an analysis as to what kinds of improvements could be made in future.

Yu-Xuan Wang, et.al, (2017) proposed a method to design operating system that used the support of data mining and machine learning[**18**]. With the help of this it becomes possible to discover a new, automatized way by which optimization of the complex algorithms become simple and easy to use. For the validation of the proposed method cache design was utilized that automatically control the replacement of cached contents to make decisions. All the collected data from the system was analyzed when reply is obtained from a data miner. As per performed experiments, it is concluded that proposed method provides effective results.

Zhiqiang Ge, et.al, (2017) presented a review on existing data mining and analytics applications by the author which is used in industry for various applications [19]. To the semi-supervised learning algorithms an application status was given in this paper. In the process of industry both the methods unsupervised and supervised machine learning is widely used for approximately 90%-95% of all applications. In the recent years, the semi-supervised machine learning has been

ISSN: 2393-9028 (PRINT) | ISSN: 2348-2281 (ONLINE)

introduced. Therefore, it is demonstrated that an essential role is played by the data mining and analytics in the process of industry as it leads to develop new machine learning technique.

Bayu Adhi Tama, et.al (2016) presented in this paper a chronic disease that causes major causalities in the worldwide that is Diabetes. As per International Diabetes Federation (IDF) around the world estimated 285 million people are suffering from diabetes [20]. This range and data will increase in nearby future as there is no appropriate method till date that minimize the effects and prevent it completely. The major issue was the detection of TTD as it was not easy to predict all the effects. Therefore, data mining was used as it provides the optimal results and help in knowledge discovery from data. In the data mining process, support vector machine (SVM) was utilized that acquire all the information extract all the data of patients from previous records. The early detection of TTD provides the support to take effective decision.

Jahin Majumdar, et.al, (2016)proposed a model in which SVM techniques were used as it provided the accuracy and heavy in the computational functions[21]. The accuracy level of SVM is measured with the help of dataset. In order to improve the data classification and pattern recognition in Data Mining mainly feature selection various existing approaches were focused and experimented. As per performed experiments, it is concluded that comparison between the existing techniques was done in order to find out the best method. The theoretical limitations of existing algorithms were overcome by proposed method.

Aiswarya Iyer, et.al (2015) presented a real world medical problem for the automatic diagnosis of diabetes. The key treatment for the detection of diabetes is its early detection. In this paper, for the actual diagnosis of diabetes to model local and systematic treatment, Decision Trees and Naïve Bayes were utilized [22]. As per performed experiments, it is concluded that proposed model provide the effective and efficient results.Performance of the proposed model was investigated for the diabetes diagnosis problem and on the basis of result adequacy of the proposed model was demonstrated.

III. RESEARCH METHODOLOGY

The diabetes prediction problem is complex in nature due to available of large number of attributes in the dataset. The voting is the classification method which is the combination of several classification methods. Several classifiers are collected to generate one ensemble classifier called the voting based classifier. For exploiting the various peculiarities of each algorithm, they are trained and evaluated in parallel individually. Either "hard" or "soft" voting is implemented in this classifier. The final class label is predicted as the class

A UNIT OF I2OR

label that has been predicted most frequently by the classification models in "hard" voting. However, the class-probabilities are averaged for predicting the class labels in "soft" voting.

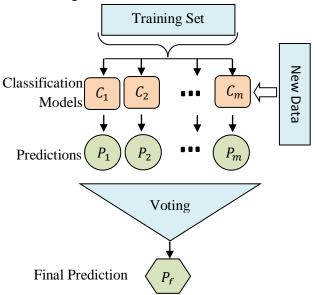


Fig.1: Voting Based Classification Method

The following are the various steps which are performed for the diabetes prediction using voting based method:-

1. Data collection and pre-processing:- In the first phase, the data of diabetes is collected from the UCI repository. The collected data is in structured form and technique of pre-processing is applied to transform the data. The method of random sampler is applied for the data transformation.

2. Feature Extraction:- In the second step, the technique of feature extraction is applied which can establish relationship between the attribute the target set. The feature approach can help to identify the attributes which has maximum impact on the target set.

3. Model Building: - The model building is the third phase, in which whole dataset will be divided into training set and test set. The training set will be more as compared to test set. The model of classification is applied which take input training and test set. The method of voting based classification is applied which is combination of decision tree, support vector machine and naïve bayes classifier for the final prediction. The decision tree is flow-chart-like tree structure in which a test on an attribute is represented by internal node, outcome of test by branch and classes by leaf nodes is called a decision tree classifier. The SVM is statistical learning based classifier in which the decision boundaries are represented by support vectors is called SVM. The training data is represented by

ISSN: 2393-9028 (PRINT) | ISSN: 2348-2281 (ONLINE)

identifying the number of support vectors. The model is trained using the only portion of data. Binary classification is used to design the SVM originally. The naïve bayes classifier that is based on the assumption of class conditional independence which states that there are no dependencies among the attributes is called Naïve bayes classifier. It is called "Naïve" since it simplifies the computations involved. The three classifier which are applied individually and prediction result of each classifier is given as input to voting method. The soft voting based method is applied which can generate the final result which has maximum accuracy for the diabetes prediction.

4. Evaluation:- In the last phase, the results of the proposed model is evaluated in terms of certain parameters. The result evaluation takes input actual result and predicted result and return value of parameters like accuracy etc.

IV. RESULT AND DISCUSSION

The dataset is collected from the UCI repository. The two scenarios are implemented which is existing scenario in which SVM classifier method is applied and in the proposed scenario voting method is applied for the diabetes prediction. The performance of the proposed method is tested in terms of accuracy, precision, recall and execution time. The dataset description is given in the table 1.

Sr.	Characteristics	Value
1	Data set Characteristics	Multivariate time series
2	No of instance	N/A
3	Area	Life
4	Attribute characteristics	Categorical integer
5	No of attribute	20

Table 1: Dataset Description

The parameters for the performance analysis are described below:-

1. Precision: In pattern recognition, information retrieval and binary classification, precision (also called positive predictive value) is the fraction of relevant instances among the retrieved instances.

Precision=(True Positive)/(True Positive+False Positive)

2. Recall: Recall is the fraction of relevant instances that have been retrieved over the total amount of relevant instances.

IJRECE VOL. 8 ISSUE 1 JAN.-MAR 2020

Recall=(True Positive)/(True Positive+False Negative)

3. Accuracy: Accuracy is defined as the number of points correctly classified divided by total number of points multiplied by 100.

 $Accuracy = \frac{Number of points correctly classified}{Total Number of points} *100$

4. *Execution Time:* Execution time is defined as difference of end time when algorithm stops performing and start time when algorithm starts performing .Execution time = End time of algorithm- start of the algorithm.

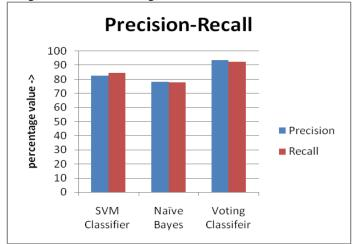


Fig.2: Precision-recall comparison

As shown in figure 2, the performance of three classification methods which are SVM, naïve bayes and voting method are compared in terms of precision-recall values. The voting based method is the ensemble classifier due to which it has maximum value of precision-recall as compared to SVM and naïve bayes.

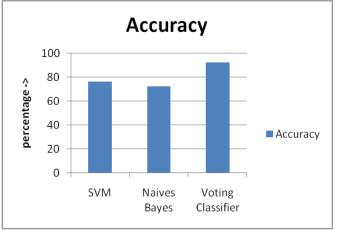


Fig.3: Accuracy comparison

ISSN: 2393-9028 (PRINT) | ISSN: 2348-2281 (ONLINE)

As shown in figure 3, the accuracy of three classifiers which are SVM, naïve bayes and voting based methods are compared for the performance analysis. It is analyzed that voting classifier gives maximum accuracy as compared to other classification methods.

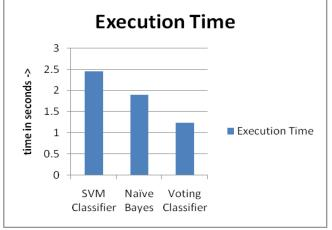


Fig.4: Execution Time

As shown in figure 4, the execution time of the SVM, naïve bayes and voting based method. It is analyzed that voting based classification has least execution time as compared to SVM, naïve bayes and voting method.

V. CONCLUSION

In this work, it is concluded that diabetes prediction is the complex problem due to high complexity of the dataset. The various classification methods are designed for the prediction which is SVM and naïve bayes. In this work, voting based classification method is designed for the prediction analysis. The voting based method is the combination of SVM, naïve bayes and decision tree. It is analyzed in terms of accuracy, precision-recall and execution time that voting based method high performance as compared to other classification methods.

VI. REFERENCES

- Alexis Marcano-Cede no, Diego Andina, "Data mining for the diagnosis of type 2 diabetes", IEEE, Vol. 11, issue 3, pp. 9-19, 2016.
- [2]. B. M. Patil, R. C. Joshi, Durga Toshniwal, "Association rule for classification of type -2 diabetic patients", 2010 Second International Conference on Machine Learning and Computing, Vol. 8, issue 3, pp. 7-23, 2010.
- [3]. Prova Biswas1,2, Ashoke Sutradhar3, Pallab Datta, "Estimation of parameters for plasma glucose regulation in type-2 diabetics in presence of meal", IET Syst. Biol., 2018, Vol. 12 Iss. 1, pp. 18-25, 2018.
- [4]. MS.Tejashri n. Giri, prof. S.r.todamal, "data mining approach for diagnosing type 2 diabetes", international journal of science, engineering and technology, vol. 2 issue 8, 2014.
- [5]. P. Suresh Kumar and V. Umatejaswi, "Diagnosing Diabetes using Data Mining Techniques", International Journal of

INTERNATIONAL JOURNAL OF RESEARCH IN ELECTRONICS AND COMPUTER ENGINEERING

A UNIT OF I2OR

Scientific and Research Publications, Volume 7, Issue 6, June 2017.

- [6]. M. Sharma, G. Singh, R. Singh, "Stark Assessment of Lifestyle Based Human Disorders Using Data Mining Based Learning Techniques", Elsevier, vol. 5, pp. 202-222, 2017.
- [7]. Han Wu, Shengqi Yang, Zhangqin Huang, Jian He, Xiaoyi Wang, "Type 2 diabetes mellitus prediction model based on data mining", ScienceDirect, Vol. 11, issue 3, pp. 12-23, 2018.
- [8]. Yan Luo, Charles Ling, Ph.D., Jody Schuurman, Robert Petrella, MD, "GlucoGuide: An Intelligent Type-2 Diabetes Solution Using Data Mining and Mobile Computing", 2014 IEEE International Conference on Data Mining, Vol. 9, issue 8, pp. 12-23, 2014.
- [9]. Abdelghani Bellaachia and Erhan Guven (2010), "Predicting Breast Cancer Survivability Using Data Mining Techniques", Washington DC 20052, vol. 6, 2010, pp. 234-239.
- [10].Oyelade, O. J, Oladipupo, O. O and Obagbuwa, I. C (2010), "Application of k-Means Clustering algorithm for prediction of Students' Academic Performance", International Journal of Computer Science and Information Security, vol. 7, 2010, pp. 123-128.
- [11]. Azhar Rauf, Mahfooz, Shah Khusro and Huma Javed (2012), "Enhanced K-Mean Clustering Algorithm to Reduce Number of Iterations and Time Complexity", Middle-East Journal of Scientific Research, vol. 12, 2012, pp. 959-963.
- [12].Osamor VC, Adebiyi EF, Oyelade JO and Doumbia S (2012), "Reducing the Time Requirement of K-Means Algorithm" PLoS ONE, vol. 7, 2012, pp-56-62.
- [13]. Azhar Rauf, Sheeba, Saeed Mahfooz, Shah Khusro and Huma Javed (2012), "Enhanced K-Mean Clustering Algorithm to Reduce Number of Iterations and Time Complexity," Middle-East Journal of Scientific Research, vol. 5, 2012, pp. 959-963
- [14].Kajal C. Agrawal and Meghana Nagori (2013), "Clusters of Ayurvedic Medicines Using Improved K-means Algorithm", International Conf. on Advances in Computer Science and Electronics Engineering, vol. 23, 2013, pp. 546-552.
- [15].Min Chen, Yixue Hao, Kai Hwang, Fellow, IEEE, Lu Wang, and Lin Wang (2017), "Disease Prediction by Machine Learning over Big Data from Healthcare Communities", 2017, IEEE, vol. 15, 2017, pp- 215-227
- [16].Fikirte Girma Woldemichael, Sumitra Menaria, "Prediction of Diabetes Using Data Mining Techniques", 2018 2nd International Conference on Trends in Electronics and Informatics (ICOEI), Pages: 414 – 418
- [17]. Ioannis Kavakiotis, Olga Tsave, Athanasios Salifoglou, Nicos Maglaveras, Ioannis Vlahavas, Ioanna Chouvarda, "Machine Learning and Data Mining Methods in Diabetes Research", Computational and Structural Biotechnology Journal 15 (2017) 104–116
- [18]. Yu-Xuan Wang, QiHui Sun, Ting-Ying Chien, Po-Chun Huang, "Using Data Mining and Machine Learning Techniques for System Design Space Exploration and Automatized Optimization", Proceedings of the 2017 IEEE International Conference on Applied System Innovation, vol. 15, pp. 1079-1082, 2017.
- [19].Zhiqiang Ge, Zhihuan Song, Steven X. Ding, Biao Huang, "Data Mining and Analytics in the Process Industry: The Role of Machine Learning", 2017 IEEE. Translations and content

ISSN: 2393-9028 (PRINT) | ISSN: 2348-2281 (ONLINE)

mining are permitted for academic research only, vol. 5, pp. 20590-20616, 2017.

- [20].Bayu Adhi Tama,1 Afriyan Firdaus,2 Rodiyatul FS, "Detection of Type 2 Diabetes Mellitus with Data Mining Approach Using Support Vector Machine", Vol. 11, issue 3, pp. 12-23, 2008.
- [21]. Jahin Majumdar, Anwesha Mal, Shruti Gupta, "Heuristic Model to Improve Feature Selection Based on Machine Learning in Data Mining", 2016 6th International Conference - Cloud System and Big Data Engineering (Confluence), vol. 3, pp. 73-77, 2016.
- [22]. Aiswarya Iyer, S. Jeyalatha and Ronak Sumbaly, "DIAGNOSIS OF DIABETES USING CLASSIFICATION MINING TECHNIQUES", International Journal of Data Mining & Knowledge Management Process (IJDKP) Vol.5, No.1, 2015.