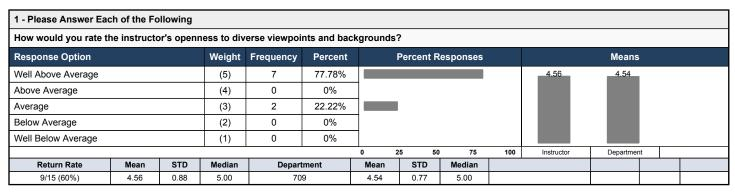
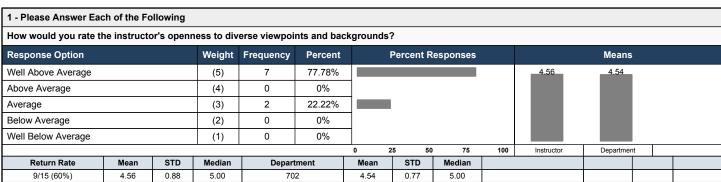
Course: MUSICIANSHIPII0021162: MUTH1130-002-1162-MUTH1130 Sect 002 1162



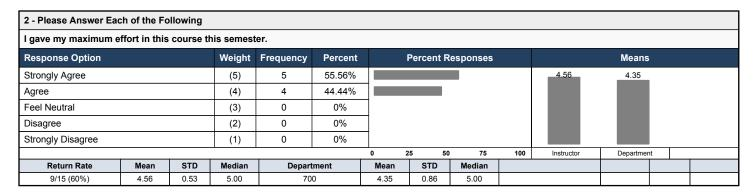


2 - Please Answer Eac	ch of the Fo	llowing										
The course objectives	were clear	ly commu	ınicated.									
Response Option			Weight	Frequency	Percent		Percent F	Responses			Means	
Strongly Agree			(5)	8	88.89%					4.89	4.50	
Agree			(4)	1	11.11%							
Feel Neutral			(3)	0	0%							
Disagree			(2)	0	0%							
Strongly Disagree			(1)	0	0%							
						0	25 50	75	100	Instructor	Department	
Return Rate	Mean	STD	Median	Depart	ment	Mean	STD	Median				
9/15 (60%)	4.89	0.33	5.00	70	7	4.50	0.79	5.00				

0. 80	. b 64b E.												
2 - Please Answer Eac													
The learning activities	and asses	sment me	thods ref	ected the sta	ted course	objective	es.						
Response Option			Weight	Frequency	Percent		Perce	nt Re	esponses			Means	
Strongly Agree			(5)	8	88.89%						4.89	4.53	
Agree			(4)	1	11.11%								
Feel Neutral			(3)	0	0%								
Disagree			(2)	0	0%								
Strongly Disagree			(1)	0	0%								
			•			0	25	50	75	100	Instructor	Department	
Return Rate	Mean	STD	Median	Depart	ment	Mean	ST	D D	Median				
9/15 (60%)	4.89	0.33	5.00	70	3	4.53	0.7	76	5.00				

Course: MUSICIANSHIPII0021162: MUTH1130-002-1162-MUTH1130 Sect 002 1162

Instructor: Michael Lively *



3 - Briefly describe:the most significant idea(s) /skill(s) that you learned through this course this semester, andhow this course affected your artistic/intellectual growth, values, or perceptions, etc.

Return Rate 9/15 (60%)

- a. Learning to hear individual parts within a multiple part harmony b. N/A
- a. increased my skills in dictation especially in harmonic dictation b. I am improving in my ability to listen to music at a deeper level as a I begin to hear a lot of what I am learning
- A) Developing my ear and being able to hear chords within the pieces I listen to everyday has gotten much better. B) I've become more confident in my ability to hear pitch, sing the pitch and use solfege in my musical practices.
- Harmonizing melodies and Melodic Dictation It helped me be able to write down what I was listening to
- A. Melodic Dictation B. My sight singing has improved although it is still not where I would like it.
- Through this course, I was able to better my musicianship skills and abilities.
- I learned more about music dictation it helped with my overall musicianship
- a. I learned how to accurately dictation a piece with precision b. This has helped me understand the relationship between notes/chords in a deeper way
- a) The most significant skill that I learned during this course was my improvements in ear training. b) This course affected by artistic growth by making me focus more on certain parts of music.

4 - Please Answer Each of the Following The professor was well prepared for class meetings. **Response Option** Weight Frequency Percent **Percent Responses** Means Almost Always 100% (5) 9 0 Often (4)0% Sometimes (3) 0 0% Rarely (2) 0 0% 0 Almost Never 0% (1) 100 Instructor 25 75 Department Return Rate Mean STD Median Department STD Median 9/15 (60%) 5.00 0.00 5.00 707 4.70 0.62 5.00

4 - Please Answer Ea	ch of the Fo	llowing										
The professor was av	ailable and	willing to	help stud	ents.								
Response Option			Weight	Frequency	Percent		Percent R	lesponses			Means	
Almost Always			(5)	8	88.89%					4.89	4.68	
Often			(4)	1	11.11%							
Sometimes			(3)	0	0%							
Rarely			(2)	0	0%							
Almost Never			(1)	0	0%							
						0	25 50	75	100	Instructor	Department	
Return Rate	Mean	STD	Median	Depart	ment	Mean	STD	Median				
9/15 (60%)	4.89	0.33	5.00	700	6	4.68	0.68	5.00				

Course: MUSICIANSHIPII0021162: MUTH1130-002-1162-MUTH1130 Sect 002 1162

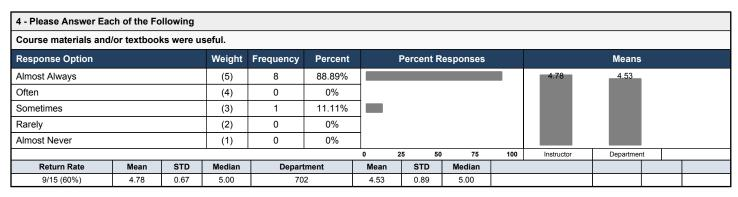
4 - Please Answer Eac	h of the Fo	llowing										
The professor present	ted the mat	erial clear	ly.									
Response Option			Weight	Frequency	Percent		Percent R	esponses			Means	
Almost Always			(5)	9	100%					5.00	4.55	
Often			(4)	0	0%							
Sometimes			(3)	0	0%							
Rarely			(2)	0	0%							
Almost Never			(1)	0	0%							
						0	25 50	75	100	Instructor	Department	
Return Rate	Mean	STD	Median	Depart	ment	Mean	STD	Median				
9/15 (60%)	5.00	0.00	5.00	70	3	4.55	0.80	5.00				

4 - Please Answer Ea	ch of the Fo	llowing										
The professor used to	me effective	ely.										
Response Option			Weight	Frequency	Percent		Percent	Response	s		Means	
Almost Always			(5)	9	100%					5.00	4.50	
Often			(4)	0	0%							
Sometimes			(3)	0	0%							
Rarely			(2)	0	0%	1						
Almost Never			(1)	0	0%							
			ı			0	25	50 75	100) Instructor	Department	
Return Rate	Mean	STD	Median	Depart	ment	Mean	STD	Mediar				
9/15 (60%)	5.00	0.00	5.00	70-	4	4.50	0.81	5.00				

4 - Please Answer Eac	ch of the Fo	llowing										
The purpose, content	, and organ	ization of	the cours	e were clearly	, communi	cated.						
Response Option			Weight	Frequency	Percent		Percent R	lesponses			Means	
Almost Always			(5)	9	100%					5.00	4.57	
Often			(4)	0	0%							
Sometimes			(3)	0	0%							
Rarely			(2)	0	0%							
Almost Never			(1)	0	0%							
						0	25 50	75	100	Instructor	Department	
Return Rate	Mean	STD	Median	Depart	ment	Mean	STD	Median				
9/15 (60%)	5.00	0.00	5.00	70	6	4.57	0.79	5.00				

4 - Please Answer Ea	ch of the Fo	llowing										
Class assignments a	nd/or paper	s were ch	allenging	and relevant.								
Response Option			Weight	Frequency	Percent		Percent R	esponses			Means	
Almost Always			(5)	7	77.78%					4.78	4.60	
Often			(4)	2	22.22%		l					
Sometimes			(3)	0	0%	7						
Rarely			(2)	0	0%	7						
Almost Never			(1)	0	0%	7						
						0	25 50	75	100	Instructor	Department	
Return Rate	Mean	STD	Median	Depart	ment	Mean	STD	Median				
9/15 (60%)	4.78	0.44	5.00	70	7	4.60	0.75	5.00				

Course: MUSICIANSHIPII0021162: MUTH1130-002-1162-MUTH1130 Sect 002 1162



4 - Please Answer Eac	ch of the Fo	llowing										
Tests reflected the ma	aterial cove	red in the	course.									
Response Option			Weight	Frequency	Percent		Percent R	esponses			Means	
Almost Always			(5)	9	100%					5.00	4.69	
Often			(4)	0	0%							
Sometimes			(3)	0	0%							
Rarely			(2)	0	0%							
Almost Never			(1)	0	0%							
			•			0	25 50	75	100	Instructor	Department	
Return Rate	Mean	STD	Median	Depart	ment	Mean	STD	Median				
9/15 (60%)	5.00	0.00	5.00	70-	4	4.69	0.70	5.00		•		

4 - Please Answer Eac	ch of the Fo	llowing										
The grading policy wa	s fair and o	learly def	ined.									
Response Option			Weight	Frequency	Percent		Percent R	Responses			Means	
Almost Always			(5)	9	100%					5.00	4.59	
Often			(4)	0	0%							
Sometimes			(3)	0	0%							
Rarely			(2)	0	0%							
Almost Never			(1)	0	0%							
						0	25 50	75	100	Instructor	Department	
Return Rate	Mean	STD	Median	Depart	ment	Mean	STD	Median				
9/15 (60%)	5.00	0.00	5.00	70	3	4.59	0.80	5.00				

4 - Please Answer Eac	ch of the Fo	llowing										
Classroom facilities a	nd resourc	es were a	dequate fo	or the teachin	g of the co	urse.						
Response Option			Weight	Frequency	Percent		Percent R	esponses			Means	
Almost Always			(5)	9	100%					5.00	4.72	
Often			(4)	0	0%							
Sometimes			(3)	0	0%							
Rarely			(2)	0	0%							
Almost Never			(1)	0	0%							
			•			0	25 50	75	100	Instructor	Department	
Return Rate	Mean	STD	Median Department			Mean	STD	Median				
9/15 (60%)	5.00	0.00	5.00	70	2	4.72	0.60	5.00				

Course: MUSICIANSHIPII0021162: MUTH1130-002-1162-MUTH1130 Sect 002 1162

Instructor: Michael Lively *

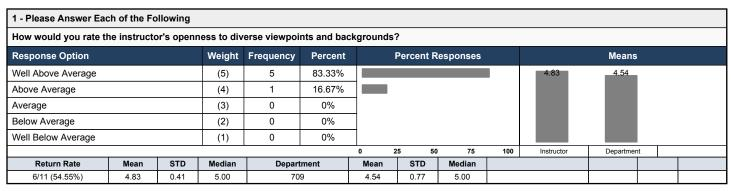
5 - Please comment on the strengths/weaknesses of the instructor and/or offer any suggestions for improving the course.

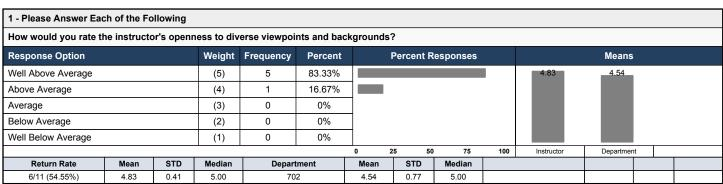
Return Rate 9/15 (60%)

• N/A

- Strengths: -He's chill -He makes class fun for an 8am
- Dr. Lively is a fabulous teacher who knows how to connect with the students and keep the subject interesting even when the tasks become very tedious and similar.
- Professor Lively is a great professor. No complaints
- Dr. Lively presents material clearly and efficiently while encouraging students to step outside the the rules occasionally and explore their creativity, especially during keyboard harmonization exercises
- Strengths: --VERY efficient use of time --Concise and informative --Everything taught was relevant --Information presented in a way that cut out extraneous bits and pieces Weaknesses: --Could spend more time learning to read minor scales, especially other forms besides natural and learning moveable "do"
- Very good teacher overall knew what he was doing and was willing to help the students
- Described the concepts clearly and was willing to go through the exercises and describe each step individually.
- Dr. Lively was an amazing teacher. He came to every single class at 100% and taught in a very organized and efficient manner. Very good teacher. No weaknesses. Such a great class!

Course: MUSICTHEORYIV0021162: MUTH2230-002-1162-MUTH2230 Sect 002 1162



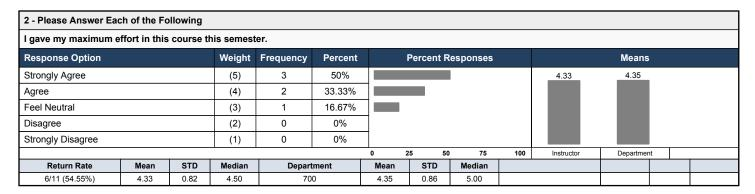


2 - Please Answer Eac	ch of the Fo	llowing										
The course objectives	were clear	ly commu	nicated.									
Response Option			Weight	Frequency	Percent		Percent R	lesponses			Means	
Strongly Agree			(5)	5	83.33%					4.83	4.50	
Agree			(4)	1	16.67%							
Feel Neutral			(3)	0	0%							
Disagree			(2)	0	0%							
Strongly Disagree			(1)	0	0%							
			•			0	25 50	75	100	Instructor	Department	
Return Rate	Mean	STD	Median	Depart	ment	Mean	STD	Median				
6/11 (54.55%)	4.83	0.41	5.00	70	7	4.50	0.79	5.00				

2 - Please Answer Ea	ch of the Fo	llowing										
The learning activities	s and asses	sment me	thods ref	ected the sta	ted course	objectives	s.					
Response Option			Weight	Frequency	Percent		Percent R	esponses			Means	
Strongly Agree			(5)	5	83.33%					4.83	4.53	
Agree			(4)	1	16.67%							
Feel Neutral			(3)	0	0%							
Disagree			(2)	0	0%							
Strongly Disagree			(1)	0	0%							
						0	25 50	75	100	Instructor	Department	
Return Rate	Mean	STD	Median	Depart	ment	Mean	STD	Median				
6/11 (54.55%)	4.83	0.41	5.00	70	3	4.53	0.76	5.00				

Course: MUSICTHEORYIV0021162: MUTH2230-002-1162-MUTH2230 Sect 002 1162

Instructor: Michael Lively *



3 - Briefly describe: the most significant idea(s) /skill(s) that you learned through this course this semester, andhow this course affected your artistic/intellectual growth, values, or perceptions, etc.

Return Rate 5/11 (45.45%)

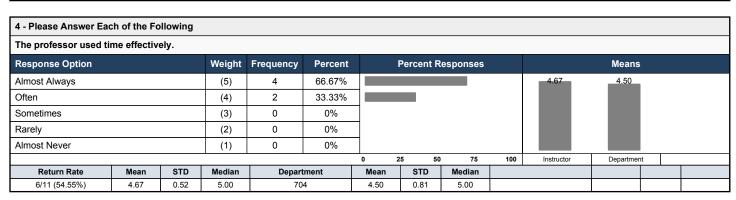
- · Really enjoyed the twelve-tone explanations.
- a. I learned a lot of theory concepts which I plan to incorporate in my further music studies b. it was similar to math and logic sometimes, so it helped improve my logic and number skills (especially in atonal music)
- In this course we reviewed basic skills including four-part harmonization and spelling various seventh chords, but we also dove into new and more challenging material. From analyzing the forms of various sonatas to writing our own theme and variations, we covered a wide range of material in the course. We learned new topics including vertical simultaneities and more modern topics including twelve-tone rows and Schenkerian analysis. We worked a lot with twelve-tone rows and learned relevant skills associated with post-tonal theory including matrices. Overall the course expanded my knowledge of music theory into the modern theoretical realm.
- · I learned about more advanced techniques and teachings in music theory, as well as some of the history of those techniques and different composers.
- Dr. Lively's projects are wildly fulfilling and fun. I looked forward to every class with him. His wide knowledge of music theory and music history makes him a monolith of information, capable of breaking down any question that comes to mind. The curriculum was sufficiently covered and taught, still allowing much time for discussion and lecture beyond the required material.

4 - Please Answer Ea	ch of the Fo	llowing										
The professor was w	ell prepared	for class	meetings	i								
Response Option			Weight	Frequency	Percent		Percent F	Responses			Means	
Almost Always			(5)	5	83.33%					4.83	4.70	
Often			(4)	1	16.67%							
Sometimes			(3)	0	0%							
Rarely			(2)	0	0%							
Almost Never			(1)	0	0%							
						0	25 5	0 75	100	Instructor	Department	
Return Rate	Mean	STD	Median	Depart	ment	Mean	STD	Median				
6/11 (54.55%)	4.83	0.41	5.00	70	7	4.70	0.62	5.00				

4 - Please Answer Ea	ch of the Fo	llowing										
The professor was av	ailable and	willing to	help stud	ents.								
Response Option			Weight	Frequency	Percent		Percent R	Responses			Means	
Almost Always			(5)	5	83.33%					4.83	4.68	
Often			(4)	1	16.67%							
Sometimes			(3)	0	0%							
Rarely			(2)	0	0%							
Almost Never			(1)	0	0%							
						0	25 50	75	100	Instructor	Department	
Return Rate	Mean	STD	Median	Depart	ment	Mean	STD	Median				
6/11 (54.55%)	4.83	0.41	5.00	70	6	4.68	0.68	5.00				·

Course: MUSICTHEORYIV0021162: MUTH2230-002-1162-MUTH2230 Sect 002 1162

4 - Please Answer Ea	ch of the Fo	llowing										
The professor presen	ted the mat	erial clear	ly.									
Response Option			Weight	Frequency	Percent		Percent R	esponses			Means	
Almost Always			(5)	6	100%					5.00	4.55	
Often			(4)	0	0%	7						
Sometimes			(3)	0	0%	7						
Rarely			(2)	0	0%	7						
Almost Never			(1)	0	0%	7						
						0	25 50	75	100	Instructor	Department	
Return Rate	Mean	STD	Median	Depart	ment	Mean	STD	Median				
6/11 (54.55%)	5.00	0.00	5.00	708	3	4.55	0.80	5.00				



4 - Please Answer Eac	ch of the Fo	llowing										
The purpose, content	, and organ	ization of	the cours	e were clearly	, communi	cated.						
Response Option			Weight	Frequency	Percent		Percent R	esponses			Means	
Almost Always			(5)	5	83.33%					4.83	4.57	
Often			(4)	1	16.67%							
Sometimes			(3)	0	0%							
Rarely			(2)	0	0%							
Almost Never			(1)	0	0%							
						0	25 50	75	100	Instructor	Department	
Return Rate	Mean	STD	Median	Depart	ment	Mean	STD	Median				
6/11 (54.55%)	4.83	0.41	5.00	70	6	4.57	0.79	5.00				

4 - Please Answer Ea	ch of the Fo	llowing										
Class assignments a	nd/or paper	s were ch	allenging	and relevant.								
Response Option			Weight	Frequency	Percent		Percent R	esponses			Means	
Almost Always			(5)	5	83.33%					4.83	4.60	
Often			(4)	1	16.67%							
Sometimes			(3)	0	0%	7						
Rarely			(2)	0	0%	7						
Almost Never			(1)	0	0%	7						
			•			0	25 50	75	100	Instructor	Department	
Return Rate	Mean	STD	Median	Depart	ment	Mean	STD	Median				
6/11 (54.55%)	4.83	0.41	5.00	70	7	4.60	0.75	5.00				

Course: MUSICTHEORYIV0021162: MUTH2230-002-1162-MUTH2230 Sect 002 1162

4 - Please Answer Eac	h of the Fo	llowing										
Course materials and	or textbool	s were u	seful.									
Response Option			Weight	Frequency	Percent		Percent R	lesponses			Means	
Almost Always			(5)	4	66.67%					4.67	4.53	
Often			(4)	2	33.33%							
Sometimes			(3)	0	0%							
Rarely			(2)	0	0%							
Almost Never			(1)	0	0%							
						0 :	25 50	75	100	Instructor	Department	
Return Rate	Mean	STD	Median	Depart	ment	Mean	STD	Median				
6/11 (54.55%)	4.67	0.52	5.00	70:	2	4.53	0.89	5.00				

4 - Please Answer Ead	ch of the Fo	llowing										
Tests reflected the ma	aterial cove	red in the	course.									
Response Option			Weight	Frequency	Percent		Percent R	esponses			Means	
Almost Always			(5)	6	100%					5.00	4.69	
Often			(4)	0	0%							
Sometimes			(3)	0	0%							
Rarely			(2)	0	0%							
Almost Never			(1)	0	0%							
			•			0	25 50	75	100	Instructor	Department	
Return Rate	Mean	STD	Median	Depart	ment	Mean	STD	Median				
6/11 (54.55%)	5.00	0.00	5.00	70-	4	4.69	0.70	5.00		•		

4 - Please Answer Eac	ch of the Fo	llowing										
The grading policy wa	as fair and o	learly def	ined.									
Response Option			Weight	Frequency	Percent		Percent R	lesponses			Means	
Almost Always			(5)	6	100%					5.00	4.59	
Often			(4)	0	0%							
Sometimes			(3)	0	0%							
Rarely			(2)	0	0%							
Almost Never			(1)	0	0%							
						0	25 50	75	100	Instructor	Department	
Return Rate	Mean	STD	Median	Depart	ment	Mean	STD	Median				
6/11 (54.55%)	5.00	0.00	5.00	70:	3	4.59	0.80	5.00				

4 - Please Answer Ead	ch of the Fo	llowing											
Classroom facilities a	nd resourc	es were a	dequate fo	r the teachin	g of the co	urse.							
Response Option			Weight	Frequency	Percent		Percent R	esponses			Means		
Almost Always			(5)	5	83.33%					4.83	4.72		
Often			(4)	1	16.67%								
Sometimes			(3)	0	0%								
Rarely			(2)	0	0%								
Almost Never			(1)	0	0%								
						0	25 50	75	100	Instructor	Department		
Return Rate	Mean	STD	Median	Depart	ment	Mean	STD	Median				·	
6/11 (54.55%)						4.72	0.60	5.00					

Course: MUSICTHEORYIV0021162: MUTH2230-002-1162-MUTH2230 Sect 002 1162

Instructor: Michael Lively *

5 - Please comment on the strengths/weaknesses of the instructor and/or offer any suggestions for improving the course.

Return Rate 6/11 (54.55%

- · No suggestions, love the class!
- I love this man and everything about how he runs his class. Expectations were so clear, I learned a ton, homework was reasonable and we were very well prepared for tests and quizzes. Amazing class.
- The instructor was very good because he often got his points straight and efficiently across. I was able to understand many of the concept very easily. I would love to have him again the future.
- Dr. Lively is an energetic and enthusiastic teacher. Overall I found the class to be interesting, informative, and not overly demanding regarding outside coursework. The course was primarily lecture-based although participation was frequently encouraged and we gave our own presentations at the end of the course. However, I think more student participation could have been beneficial to the overall level of engagement in class. By this I am referring to a potentially more discussion-based course that would require more interaction from the students. Overall I enjoyed the course this semester and Dr. Lively's perpetual enthusiasm always makes my mornings significantly more enjoyable.
- Professor Lively was a great professor to have for this class, and I felt that I was very confident in my skills and my standings in the class. I also felt like the amount of coursework was challenging and relevant, without being too much. Doing something else for the midterm and final exam besides a regular test also made the class more interesting for me, personally.
- Keep Dr. Lively around! He is a masterful teacher, intellectually gifted, and great fun. His courses and projects have consistently been a source of creative thought and energy for me. I hope to have another course with him before I graduate. Give this man a raise!

Course: ANALYSISOFCONTEMPORARYMUSIC0011162: MUTH4300-001-1162-MUTH4300 Sect 001 1162

1 - Please Answer Ead	ch of the Fo	llowing										
How would you rate the	he instructo	r's openn	ess to div	erse viewpoi	nts and bad	kground	s?					
Response Option			Weight	Frequency	Percent		Percent	Responses			Means	
Well Above Average			(5)	8	88.89%					4.89	4.54	
Above Average			(4)	1	11.11%							
Average			(3)	0	0%	7						
Below Average			(2)	0	0%	7						
Well Below Average			(1)	0	0%	7						
			•			0	25 5	0 75	100	Instructor	Department	
Return Rate	Mean	STD	Median	Depart	ment	Mean	STD	Median				
9/11 (81.82%)	4.89	0.33	5.00	70	9	4.54	0.77	5.00				

1 - Please Answer Eac	ch of the Fo	llowing										
How would you rate the	ne instructo	r's openn	ess to div	erse viewpoi	nts and bad	kgrounds	s?					
Response Option			Weight	Frequency	Percent		Percent R	esponses			Means	
Well Above Average			(5)	8	88.89%					4.89	4.54	
Above Average			(4)	1	11.11%							
Average			(3)	0	0%							
Below Average			(2)	0	0%							
Well Below Average			(1)	0	0%							
			•			0	25 50	75	100	Instructor	Department	
Return Rate	Mean	STD	Median	Depart	ment	Mean	STD	Median				
9/11 (81.82%)	4.89	0.33	5.00	70	2	4.54	0.77	5.00				

2 - Please Answer Ea	ch of the Fo	llowing										
The course objective	s were clea	ly commu	ınicated.									
Response Option			Weight	Frequency	Percent		Percent R	esponses			Means	
Strongly Agree			(5)	7	77.78%					4.78	4.50	
Agree			(4)	2	22.22%							
Feel Neutral			(3)	0	0%							
Disagree			(2)	0	0%							
Strongly Disagree			(1)	0	0%							
						0	25 50	75	100	Instructor	Department	
Return Rate	Mean	STD	Median	Depart	ment	Mean	STD	Median				
9/11 (81.82%)	4.78	0.44	5.00	70	7	4.50	0.79	5.00				

2 - Please Answer Ea	ch of the Fo	llowing											
The learning activities	s and asses	sment me	thods ref	lected the sta	ted course	objective	es.						
Response Option			Weight	Frequency	Percent		Percent	Resp	onses			Means	
Strongly Agree			(5)	7	77.78%						4.56	4.53	
Agree			(4)	1	11.11%								
Feel Neutral			(3)	0	0%								
Disagree			(2)	1	11.11%								
Strongly Disagree			(1)	0	0%								
						0	25	50	75	100	Instructor	Department	
Return Rate	Mean	STD	Median	Depart	ment	Mean	STD	M	ledian				
9/11 (81.82%)	4.56	1.01	5.00	70	3	4.53	0.76		5.00				

Course: ANALYSISOFCONTEMPORARYMUSIC0011162: MUTH4300-001-1162-MUTH4300 Sect 001 1162

Instructor: Michael Lively *

2 - Please Answer Ea	ch of the Fo	llowing										
I gave my maximum e	effort in this	course th	is semest	er.								
Response Option			Weight	Frequency	Percent		Percent R	esponses			Means	
Strongly Agree			(5)	7	77.78%					4.78	4.35	
Agree			(4)	2	22.22%		ı					
Feel Neutral			(3)	0	0%							
Disagree			(2)	0	0%	7						
Strongly Disagree			(1)	0	0%	7						
			•			0	25 50	75	100	Instructor	Department	
Return Rate	Mean	STD	Median	Depart	ment	Mean	STD	Median				
9/11 (81.82%)	4.78	0.44	5.00	700)	4.35	0.86	5.00				

3 - Briefly describe:the most significant idea(s) /skill(s) that you learned through this course this semester, andhow this course affected your artistic/intellectual growth, values, or perceptions, etc.

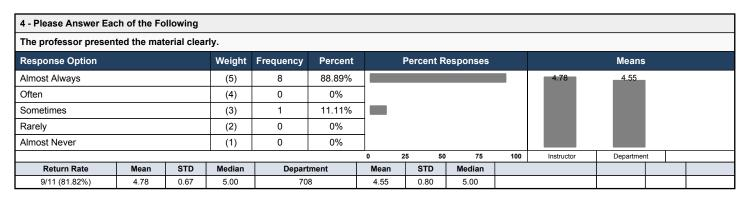
Return Rate 1/11 (9.09%)

[•] The most significant idea I learned during this course was approaching music, especially music of the past century, through various lenses. It has taught me that music is not single-scope art, but has variegated perspectives it can be applied to.

4 - Please Answer Ea	ch of the Fo	llowing										
The professor was w	ell prepared	for class	meetings									
Response Option			Weight	Frequency	Percent		Percent	Responses			Means	
Almost Always			(5)	7	77.78%					4.67	4.70	
Often			(4)	1	11.11%							
Sometimes			(3)	1	11.11%							
Rarely			(2)	0	0%							
Almost Never			(1)	0	0%							
			•			0	25 5	0 75	100	Instructor	Department	
Return Rate	Mean	STD	Median	Depart	ment	Mean	STD	Median				
9/11 (81.82%)	4.67	0.71	5.00	70	7	4.70	0.62	5.00				

4 - Please Answer Ea	ch of the Fo	llowing											
The professor was av	ailable and	willing to	help stud	ents.									
Response Option			Weight	Frequency	Percent		Percent R	esponses			Means		
Almost Always			(5)	8	88.89%					4.78	4.68		
Often			(4)	0	0%								
Sometimes			(3)	1	11.11%								
Rarely			(2)	0	0%								
Almost Never			(1)	0	0%								
			•			0 :	25 50	75	100	Instructor	Departmen	t	
Return Rate	Mean	STD	Median	Depart	ment	Mean	STD	Median					
9/11 (81.82%)	4.78	0.67	5.00	70	6	4.68	0.68	5.00					

Course: ANALYSISOFCONTEMPORARYMUSIC0011162: MUTH4300-001-1162-MUTH4300 Sect 001 1162

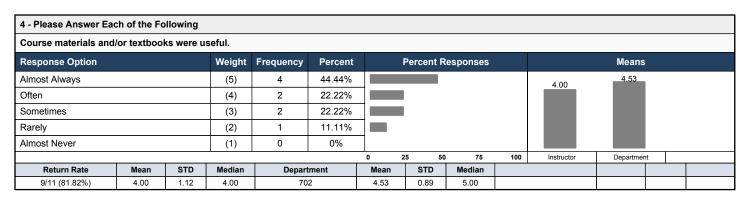


4 - Please Answer Ea	ch of the Fo	llowing										
The professor used ti	me effective	ely.										
Response Option			Weight	Frequency	Percent		Percent R	esponses			Means	
Almost Always			(5)	7	77.78%					4.56	4.50	
Often			(4)	1	11.11%							
Sometimes			(3)	0	0%	7						
Rarely			(2)	1	11.11%							
Almost Never			(1)	0	0%	7						
						0	25 50	75	100	Instructor	Department	
Return Rate	Mean	STD	Median	Depart	ment	Mean	STD	Median				
9/11 (81.82%)	4.56	1.01	5.00	70-	4	4.50	0.81	5.00				

4 - Please Answer Ea	ch of the Fo	llowing										
The purpose, content	, and organ	ization of	the cours	e were clearly	communic	cated.						
Response Option			Weight	Frequency	Percent		Percent R	esponses			Means	
Almost Always			(5)	8	88.89%					4.78	4.57	
Often			(4)	0	0%							
Sometimes			(3)	1	11.11%							
Rarely			(2)	0	0%							
Almost Never			(1)	0	0%							
			•			0	25 50	75	100	Instructor	Department	
Return Rate	Mean	STD	Median	Depart	ment	Mean	STD	Median				
9/11 (81.82%)	4.78	0.67	5.00	700	3	4.57	0.79	5.00				

4 - Please Answer Ea	ch of the Fo	llowing											
Class assignments a	nd/or paper	s were ch	allenging	and relevant.									
Response Option			Weight	Frequency	Percent		Percent F	lesponses			Means		
Almost Always			(5)	6	66.67%					4.33	4.60		
Often			(4)	2	22.22%								
Sometimes			(3)	0	0%								
Rarely			(2)	0	0%	7							
Almost Never			(1)	1	11.11%								
			•			0	25 50	75	100	Instructor	Department		
Return Rate	Mean	STD	Median	Depart	ment	Mean	STD	Median				, and	
9/11 (81.82%)	4.33	1.32	5.00	70	7	4.60	0.75	5.00					

Course: ANALYSISOFCONTEMPORARYMUSIC0011162: MUTH4300-001-1162-MUTH4300 Sect 001 1162



4 - Please Answer Ea	ch of the Fo	llowing										
Tests reflected the m	aterial cove	red in the	course.									
Response Option			Weight	Frequency	Percent		Percent R	esponses			Means	
Almost Always			(5)	9	100%					5.00	4.69	
Often			(4)	0	0%							
Sometimes			(3)	0	0%							
Rarely			(2)	0	0%							
Almost Never			(1)	0	0%							
			•			0 2	25 50	75	100	Instructor	Department	
Return Rate	Mean	STD	Median	Depart	ment	Mean	STD	Median				
9/11 (81.82%)	5.00	0.00	5.00	70-	4	4.69	0.70	5.00				

4 - Please Answer Eac	ch of the Fo	llowing										
The grading policy wa	s fair and o	learly def	ined.									
Response Option			Weight	Frequency	Percent		Percent R	Responses			Means	
Almost Always			(5)	9	100%					5.00	4.59	
Often			(4)	0	0%							
Sometimes			(3)	0	0%							
Rarely			(2)	0	0%							
Almost Never			(1)	0	0%							
						0	25 50	75	100	Instructor	Department	
Return Rate	Mean	STD	Median	Depart	ment	Mean	STD	Median				
9/11 (81.82%)	5.00	0.00	5.00	70	3	4.59	0.80	5.00				

4 - Please Answer Ea	ch of the Fo	llowing										
Classroom facilities a	nd resourc	es were a	dequate fo	r the teachin	g of the co	urse.						
Response Option			Weight	Frequency	Percent		Percent R	esponses			Means	
Almost Always			(5)	9	100%					5.00	4.72	
Often			(4)	0	0%							
Sometimes			(3)	0	0%							
Rarely			(2)	0	0%							
Almost Never			(1)	0	0%							
			•			0	25 50	75	100	Instructor	Department	
Return Rate	Mean	STD	Median	Depart	ment	Mean	STD	Median				
9/11 (81.82%)	5.00	0.00	5.00	702	2	4.72	0.60	5.00				

Course: ANALYSISOFCONTEMPORARYMUSIC0011162: MUTH4300-001-1162-MUTH4300 Sect 001 1162

Instructor: Michael Lively *

5 - Please comment on the strengths/weaknesses of the instructor and/or offer any suggestions for improving the course.

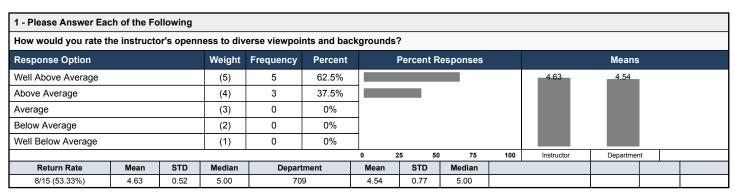
Return Rate 3/11 (27.27%)

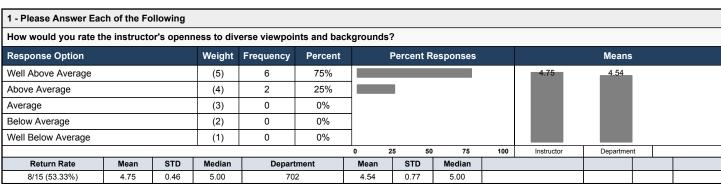
• I felt like the course was run to the maximum effect.

· I wish we had looked at more pieces

• Analysis of Contemporary music should be a fun and interesting class. However, the professor did not make it challenging whatsoever. I also felt we should have spent more time analyzing music. We spent a whole month on set theory. This was entirely unnecessary. We have all already studied set theory in theory IV and we did not learn much of anything new about it in analysis of contemporary music. It felt like a complete waste of my time. This is the type of class that I would normally have been very excited to go to and participate in; however, due to the professor, I was never excited about being class. In addition to all of this, the professor stressed at the beginning of the semester that we needed to purchase a 100\$ anthology. He stated multiple times that we would be using the anthology in class. We used it twice the entire semester. I do not appreciate 1. having to purchase a book that I don't use and 2. not actually analyzing contemporary music in an analysis of contemporary music class. I was very disappointment in this class.

Course: ANALYTICALTECHNIQUES0011162: MUTH6330-001-1162-MUTH6330 Sect 001 1162



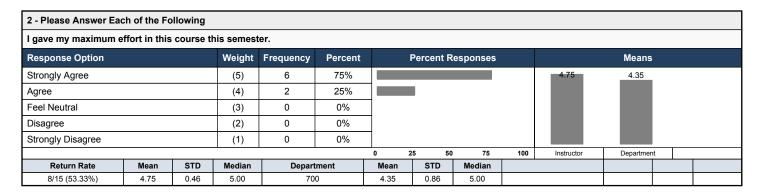


2 - Please Answer Ea	ch of the Fo	llowing										
The course objectives	s were clear	ly commu	ınicated.									
Response Option			Weight	Frequency	Percent		Percent R	esponses			Means	
Strongly Agree			(5)	8	100%					5.00	4.50	
Agree			(4)	0	0%	7						
Feel Neutral			(3)	0	0%	1						
Disagree			(2)	0	0%	1						
Strongly Disagree			(1)	0	0%	7						
			•			0 :	25 50	75	100	Instructor	Department	
Return Rate	Mean	STD	Median	Depart	ment	Mean	STD	Median				
8/15 (53.33%)	5.00	0.00	5.00	70	7	4.50	0.79	5.00				

2. Places Answer For	ah af tha Fa	llaudaa											
2 - Please Answer Ead													
The learning activities	and asses	sment me	thods refl	ected the sta	ted course	objective	es.						
Response Option			Weight	Frequency	Percent		Perc	ent Re	esponses			Means	
Strongly Agree			(5)	8	100%						5.00	4.53	
Agree			(4)	0	0%								
Feel Neutral			(3)	0	0%	7							
Disagree			(2)	0	0%	7							
Strongly Disagree			(1)	0	0%	7							
						0	25	50	75	100	Instructor	Department	
Return Rate	Mean	STD	Median	Depart	ment	Mean	S	TD	Median				
8/15 (53.33%)	5.00	0.00	5.00	70	3	4.53	0.	.76	5.00				

Course: ANALYTICALTECHNIQUES0011162: MUTH6330-001-1162-MUTH6330 Sect 001 1162

Instructor: Michael Lively *



3 - Briefly describe:the most significant idea(s) /skill(s) that you learned through this course this semester, andhow this course affected your artistic/intellectual growth, values, or perceptions, etc.

Return Rate 6/15 (40%)

- · Music theory overview. Learned some things I didn't do in undergrad, and expanded on things I did know. Lots of good stuff.
- · Learned a lot about music analysis!
- a. refreshed everything I had forgotten regarding theory and form/feel like I could teach an undergrad class b. general solidity in all of the general aspects of theory and analysis
- I am better able to analyze difficult music and I have a better understanding of the function of form. I have a much better understanding of how different composers and theorists impacted each musical period.
- · a. new-to-me concepts in contemporary theory
- It was a nice review of everything I learned in my undergraduate theory courses. It didn't really teach me anything I didn't already know.

4 - Please Answer Each of the Following The professor was well prepared for class meetings. **Response Option** Frequency **Percent Responses** Weight Percent Means Almost Always 8 100% 5.00 (5)Often 0 0% (4) 0 0% Sometimes (3) Rarely (2) 0 0% Almost Never (1) 0 0% 75 100 Instructor Department STD Return Rate Mean Median Department STD Median 8/15 (53.33%) 5.00 0.00 5.00 707 4 70 0.62 5.00

4 - Please Answer Eac	ch of the Fo	llowing										
The professor was av	ailable and	willing to	help stud	ents.								
Response Option			Weight	Frequency	Percent		Percent R	esponses			Means	
Almost Always			(5)	7	87.5%					4.88	4.68	
Often			(4)	1	12.5%							
Sometimes			(3)	0	0%							
Rarely			(2)	0	0%							
Almost Never			(1)	0	0%							
						0	25 50	75	100	Instructor	Department	
Return Rate	Mean	STD	Median	Depart	ment	Mean	STD	Median				
8/15 (53.33%)	4.88	0.35	5.00	700	ô	4.68	0.68	5.00				

Course: ANALYTICALTECHNIQUES0011162: MUTH6330-001-1162-MUTH6330 Sect 001 1162

4 - Please Answer Ea	ch of the Fo	llowing										
The professor preser	ted the mat	erial clea	¹ly.									
Response Option			Weight	Frequency	Percent		Percent F	Responses			Means	
Almost Always			(5)	7	87.5%					4.88	4.55	
Often			(4)	1	12.5%							
Sometimes			(3)	0	0%							
Rarely			(2)	0	0%							
Almost Never			(1)	0	0%							
			•	•		0	25 50	75	100	Instructor	Department	
Return Rate	Mean	STD	Median	Depart	ment	Mean	STD	Median				
8/15 (53.33%)	4.88	0.35	5.00	708	3	4.55	0.80	5.00				

4 - Please Answer Ea	ch of the Fo	llowing										
The professor used to	me effective	ely.										
Response Option			Weight	Frequency	Percent		Percent	Responses			Means	
Almost Always			(5)	8	100%					5.00	4.50	
Often			(4)	0	0%	7						
Sometimes			(3)	0	0%	7						
Rarely			(2)	0	0%	7						
Almost Never			(1)	0	0%	7						
			ı			0	25 5	0 75	100	Instructor	Department	
Return Rate	Mean	STD	Median	Depart	ment	Mean	STD	Median				
8/15 (53.33%)	5.00	0.00	5.00	70-	4	4.50	0.81	5.00				

4 - Please Answer Ead	ch of the Fo	llowing										
The purpose, content	, and organ	ization of	the cours	e were clearly	/ communi	cated.						
Response Option			Weight	Frequency	Percent		Percent R	esponses			Means	
Almost Always			(5)	8	100%					5.00	4.57	
Often			(4)	0	0%							
Sometimes			(3)	0	0%							
Rarely			(2)	0	0%							
Almost Never			(1)	0	0%							
						0 :	25 50	75	100	Instructor	Department	
Return Rate	Mean	STD	Median	Depart	ment	Mean	STD	Median				
8/15 (53.33%)	5.00	0.00	5.00	70	6	4.57	0.79	5.00				

4 - Please Answer Ead	ch of the Fo	llowing										
Class assignments ar	nd/or paper	s were ch	allenging	and relevant.								
Response Option			Weight	Frequency	Percent		Percent R	lesponses			Means	
Almost Always			(5)	6	75%					4.63	4.60	
Often			(4)	1	12.5%							
Sometimes			(3)	1	12.5%							
Rarely			(2)	0	0%							
Almost Never			(1)	0	0%							
						0	25 50	75	100	Instructor	Department	
Return Rate	Mean	STD	Median	Depart	ment	Mean	STD	Median				
8/15 (53.33%)	4.63	0.74	5.00	70	7	4.60	0.75	5.00				

Course: ANALYTICALTECHNIQUES0011162: MUTH6330-001-1162-MUTH6330 Sect 001 1162

4 - Please Answer Ea	ch of the Fo	llowing										
Course materials and	or textbool	s were u	seful.									
Response Option			Weight	Frequency	Percent		Percent R	esponses			Means	
Almost Always			(5)	7	87.5%					4.88	4.53	
Often			(4)	1	12.5%							
Sometimes			(3)	0	0%	1						
Rarely			(2)	0	0%	1						
Almost Never			(1)	0	0%	7						
			•			0	25 50	75	100	Instructor	Department	
Return Rate	Mean	STD	Median	Depart	ment	Mean	STD	Median				
8/15 (53.33%)	4.88	0.35	5.00	70:	2	4.53	0.89	5.00		•		

4 - Please Answer Eac	ch of the Fo	llowing										
Tests reflected the ma	aterial cove	red in the	course.									
Response Option			Weight	Frequency	Percent		Percent R	Responses			Means	
Almost Always			(5)	7	100%					5.00	4.69	
Often			(4)	0	0%							
Sometimes			(3)	0	0%							
Rarely			(2)	0	0%							
Almost Never			(1)	0	0%							
						0	25 50	75	100	Instructor	Department	
Return Rate	Mean	STD	Median	Depart	ment	Mean	STD	Median				
7/15 (46.67%)	5.00	0.00	5.00	70-	4	4.69	0.70	5.00				

4 - Please Answer Ea	ch of the Fo	llowing										
The grading policy w	as fair and o	learly def	ined.									
Response Option			Weight	Frequency	Percent		Percent F	Responses			Means	
Almost Always			(5)	8	100%					5.00	4.59	
Often			(4)	0	0%	7						
Sometimes			(3)	0	0%							
Rarely			(2)	0	0%							
Almost Never			(1)	0	0%							
			•			0	25 5	75	100	Instructor	Department	
Return Rate	Mean	STD	Median	Depart	ment	Mean	STD	Median				
8/15 (53.33%)	5.00	0.00	5.00	70:	3	4.59	0.80	5.00				

4 - Please Answer E	ach of the Fo	llowing											
Classroom facilities	and resourc	es were a	dequate fo	r the teachin	g of the co	urse.							
Response Option			Weight	Frequency	Percent		Percen	t Re	esponses			Means	
Almost Always			(5)	8	100%						5.00	4.72	
Often			(4)	0	0%	7							
Sometimes			(3)	0	0%	7							
Rarely			(2)	0	0%	7							
Almost Never			(1)	0	0%	7							
						0	25	50	75	100	Instructor	Department	
Return Rate	Mean	STD	Median	Depart	ment	Mean	STD)	Median				
8/15 (53.33%)	5.00	0.00	5.00	70	2	4.72	0.60		5.00				

Course: ANALYTICALTECHNIQUES0011162: MUTH6330-001-1162-MUTH6330 Sect 001 1162

Instructor: Michael Lively *

5 - Please comment on the strengths/weaknesses of the instructor and/or offer any suggestions for improving the course.

Return Rate 6/15 (40%)

- Great class. Dr Lively is very knowledgeable, enthusiastic, personable and entertaining. I really enjoyed this class.
- Great class, perfect instructor for it. He's funny and makes the class really fun!
- professor was very reasonable and had a great personality/taught the course very effectively
- Dr. Lively is a strong instructor. He always checks for understanding and adapts the instruction to the needs of the class. He is always available and eager to help with coursework from any class. I would be happy to take another course from Dr. Lively, as I feel that I learned a great deal from him this semester.
- Dr. Lively had a well-organized, straight-forward class. I appreciated that.
- Dr. Lively is a very entertaining teacher. He brings the subject matter to a level that everyone can enjoy. He also creates an environment that makes everyone comfortable.