# Implementing a Model to Detect Diabetes using Machine Learning

S. Anil kumar<sup>1</sup>, Netuluri venkata sneha<sup>2</sup>, Nallapu neha reddy<sup>3</sup>, Sanikommu Anuradha<sup>4</sup>, Tangella Yaswanth sai<sup>5</sup> <sup>1</sup>Asst.Prof, Dept of CSE, Tirumala Engineering College, Narasaropet, Guntur, A.P., India <sup>2345</sup>B. Tech Students, Dept of CSE, Tirumala Engineering College, Narasaropet, Guntur, A.P., India

Abstract- Huge numbers of the fascinating and significant utilizations of AI are found in a clinical association. The idea of AI has quickly gotten extremely speaking to human services businesses. The expectations and examination made by the exploration network for clinical dataset bolster the individuals by taking legitimate consideration and safety measures by forestalling ailments. Through a lot of clinical datasets, various strategies are utilized widely in building up the choice emotionally supportive networks for sickness expectation. This paper clarifies different parts of AI, the sorts of calculation which can help in dynamic and expectation. We additionally talk about different utilizations of AI in the field of medication concentrating on the forecast of diabetes through AI. Diabetes is one of the most expanding maladies on the planet and it requires ceaseless observing. To check this we investigate different AI calculations which will help in early expectation of this sickness.

*Keywords-* Diabetes; health care; decision tree; machine learning; application; classification; approach; algorithm.

## I. INTRODUCTION

Various open doors for medicinal services are made in light of the fact that AI models have potential for cutting edge prescient examination. There are as of now existing models in AI which can anticipate the constant ailment like heart issue, contaminations and intestinal infections. There are additionally barely any forthcoming models of AI to foresee non-transmittable sicknesses, which is adding increasingly more advantage to the field of social insurance. Scientists are chipping away at AI models that will offer early expectation of explicit ailment in a patient which will create successful strategies for the counteraction of the ailments. This will likewise lessen the hospitalization of patients. This change will be particularly gainful to the medicinal services associations. [1]

The most investigated region is the social insurance framework which utilizes present day processing systems is in medicinal services look into. As referenced over the specialists in the related fields are as of now working with the social insurance association to think of more innovation prepared frameworks. Diabetes is an ailment which lessens the body's capacity to create insulin. At the end of the day the body can not fight back to the hormone insulin creation. This outcomes in bizarre digestion of sugars and expanded blood glucose levels. Early recognition of diabetes turns out to be significant in view of the reasons referenced previously. Numerous individuals on the planet are getting influenced by diabetes and this number is expanding step by step. This infection can harm numerous essential organs subsequently the early discovery will help the clinical association in treatment of it. As the quantity of diabetic patients is more there is an extreme significant clinical data which must be kept up. With the help of expanding innovation the analysts need to construct a structure that store, keep up and inspect these diabetic data and further observe plausible perils. [4]

The blood glucose levels become excessively high in the body when there is diabetes. Glucose is made in the body in the wake of eating nourishment. The hormone insulin created in the body helps balance the glucose levels and manage glucose levels, lack of insulin causes Diabetes. Type 1 diabetes is where the body doesn't create insulin at all to adjust the sugar levels in blood. Type 2 is a diabetes type where the body produces insulin however doesn't use this hormone totally to adjust glucose levels. The Type 2 diabetes is most normal one. There is something many refer to as prediabetes, this is where the individual can have high glucose level yet not excessively high that he/she can be said to have diabetes. In any case, the individuals who have prediabetes are inclined to get type 2 diabetes. This infection can make genuine harm numerous imperative organs in the body like kidneys, heart, nerves and eves. On the off chance that a lady gets this malady during pregnancy, at that point it is known as gestational diabetes. By dealing with our weight, dinner plan and exercise we can control diabetes. One ought to consistently keep a mind its glucose levels.

## METHODOLOGY

In this section we shall learn about the various classifiers used in machine learning to predict diabetes. We shall also explain our proposed methodology to improve the accuracy. In section A we shall explain various classifiers and in section B we shall explain our proposed system.

II.

A. Machine learning classifiers used in diagnosis of diabetes

The variety in glucose levels is reason for diabetes. Insulin adjusts the blood glucose level in the body, inadequacy of which cause diabetes. For the expectation of diabetes AI is utilized, these have numerous means like picture prehandling/information preprocessing followed by an element extraction and afterward arrangement. We can utilize any of the referenced AI classifiers to anticipate this illness. In the above segment we have finding out about numerous grouping calculations, we can either utilize any of these to foresee the sickness or we can investigate the procedures to utilize the half and half philosophy to improve the precision over utilizing a solitary one. At present, the looks into have utilized the a solitary arrangement calculation and have come up to exactness of 70 to 80% for recognition of the diabetes illness. [7][9]

Contingent upon the application and nature of the dataset utilized we can utilize any order calculations referenced beneath. As there are various applications, we can not separate which of the calculations are predominant or not. Every one of classifiers have its own specific manner of working and characterization. Let us talk about every one of them in details.[5]

Guileless Bayes Classifier: This classifier can likewise be known as a Generative Learning Model. The grouping here depends on Baye's Theorem, it expect free indicators. In straightforward words, this classifier will accept that the presence of explicit highlights in a class isn't identified with the presence of some other component. In the event that there is reliance among the highlights of one another or on the nearness of different highlights, these will be considered as a free commitment to the likelihood of the yield. This order calculation is especially helpful to huge datasets and is exceptionally simple to utilize. [14]

Calculated Regression: Logic relapse is utilized for Predictive Learning Model. To decide yield right now, utilize a factual technique to examine the dataset. These informational index can have at least one than one free qualities. The yield is determined with an information in which there could be two yields. The point of this grouping calculation is to discover the connection between the dichotomous class and indicator variables.[6][14]

Choice Trees: This characterization calculation fabricates the relapse models. These models are builded in type of structure which is like tree - a tree like structure is made by this classifier. It continues isolating the informational index into subsets and littler subsets which builds up a related tree, gradually. The choice tree is at last made which has choice hubs and leaf hubs. Right now leaf hub will have insights concerning the characterization or the choice taken for

## ISSN: 2393-9028 (PRINT) | ISSN: 2348-2281 (ONLINE)

grouping while the choice will have branches. The most noteworthy choice hub which will be at the highest point of the tree will compare to the root hub. This will be the best indicator. [3][14]

Arbitrary Forest: This arrangement calculation are like troupe learning technique for order. The relapse and different assignments, work by building a gathering of choice trees at preparing information level and during the yield of the class, which could be the method of characterization or forecast relapse for singular trees. This classifier precision for choice trees practice of overfitting the preparation information set.[8][14]

Neural Network: As the name recommends this classifier has units known as neurons, which are organized in layers that convert the info vector to significant yield. Each single neuron takes an info, this is regularly a non-straight information, this is given to a capacity which is them passed to next layer to get the yield. The information given to the primary layer will go about as a yield for the following layer, etc, in this way this characterization calculation follows a feed-forward technique. In any case, right now is no criticism to the past layer, so weighting are likewise given to the signs going through the neurons and the layers, these sign at that point are transformed into a preparation stage this in the long run at that point become a system to deal with a specific problem.[2][14]

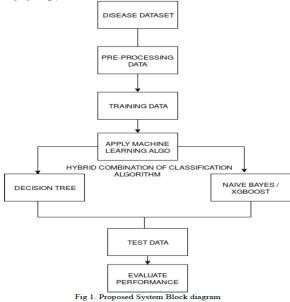
Closest Neighbor:As the name proposes the closest neighbor calculation depends on the closest neighbor and this arrangement calculation is managed. It is likewise called as kclosest neighbor arrangement calculation. A bunch of named focuses are utilized to see how different focuses ought to be named. For naming another point it checks the effectively marked focuses which could be nearest to the point to be named, i.e nearest to the neighbor. Right now on the votes of the neighbor the new point is named a similar name which a large portion of neighbors have. In calculation 'k' is the quantity of neighbors which are checked.[5][14]

Bolster vector machine (SVM): This is additionally one of the order calculation which is directed and is anything but difficult to utilize. It can utilized for both characterization and relapse applications, however it is increasingly popular to be utilized in grouping applications. Right now point which is an information thing is plotted in a dimensional space, this space is otherwise called n dimensional plane, where the 'n' speaks to the quantity of highlights of the information. The arrangement is done dependent on the separation in the classes, these classes are informational index focuses present in various planes.

XGBoost: Recently, the explores have gone over a calculation "XGBoost" and its utilization is extremely valuable for AI arrangement. It is particularly quick and its exhibition is better as it is an execution of a helped choice tree. This order model is utilized to improve the exhibition of the model and furthermore to improve the speed [21]. We have just found out pretty much all the AI order calculations and approaches used to anticipate the malady. Subsequent to doing this study we would propose to utilize more than one characterization calculation alongside any of the learning approaches which will improve the forecast precision of the sickness by over 80%.

It is acceptable to utilize the mix of multiple classifiers to get the ideal precision. We will utilize Decision tree alongside different classifiers, we will plan a model to assess the preparation information We will assess every one of the classifier and either use XGBoost alongside Decision tree/RF/SVM/Naive Bayes or we can utilize Decision Tree/RF alongside the Naive Bayes.by utilizing the blend notice right now will improve the precision by over 80%. [3][7]

#### B. Proposed System



The proposed framework predicts the malady of diabetes in patients with most extreme exactness. We will discuss different AI, the calculation which can help in dynamic and forecast. We will utilize more than one calculation to show signs of improvement exactness of forecast.

The figure above Fig. 1 clarifies the proposed work. The infection dataset is given to the framework which is then preprepared so the information is in a useable configuration for investigation. On the off chance that the dataset isn't organized

## ISSN: 2393-9028 (PRINT) | ISSN: 2348-2281 (ONLINE)

or if the dataset is or if the dataset is enormous or it has superfluous highlights, we will utilize include extraction to remove the information. After this the information is prepared and we apply a significant AI calculation to the dataset. The AI calculations are now clarified in Chapter 1. After this we utilize a mix of the classifier to get our ideal outcome. This is likewise called a half and half way to deal with test the information, right now propose to utilize the mix of two classifiers to be specific, Decision Tree and Support Vector Machine (SVM) or a mix of Decision Tree with XGBoost. We will at that point test the information and assess the ideal outcomes. We will currently observe the various classifiers and talk about the half breed blend utilized for our proposed framework.

There are various kinds of classifiers, a classifier is a calculation that maps the info information to a particular classification. We have just recorded and clarified the various classifiers which can be utilized to achive great precision.

After we train the model the most significant angle is to assess the classifier to confirm its relivance. Subsequent to comprehension and concentrating every classifier in detail we propose to join more than one classifier to get our precise outcomes. We will assess every one of the classifier and use XGBoost , Decision tree, RF, SVM , Naive Bayes and more by utilizing the blend we will improve the precision by over 70%.

## III. SYSTEM OVERVIEW

Framework configuration is utilized for understanding the development of framework. We have clarified the progression of our framework and the product utilized in the framework right now.

## A. Stream of the framework

The Fig. 2 clarifies the stream graph of the framework structure, we will clarify every one of the segments of the stream outline in each area underneath. In Preprocessing we have done element choice: Forward element determination and Backward element choice. We have given the handled information to calculation, we have utilized 5 procedures like ADA Boost, Decision Tree, XG Boost, Voting classifiers, and stacking classifier for foreseeing diabetes.

Dataset: PIMA, Indian Diabetes dataset containing 768 cases. The goal is to foresee dependent on the measures to anticipate if the patient is diabetic or not. The other dataset which we will utilize will be information of every female patient to check if diabetic or not. Pima Indians Diabetes (PID) dataset of National Institute of Diabetes and Digestive and Kidney Diseases . PID is made out of 768 occurrences as appeared in

Table 1. Eight numerical qualities are speak to every patient in information set.[22]

Sr. No	Attribute	Values
1	Number of times pregnant	[0-17]
2	Plasma Glucose Level	[0-199]
3	Diastolic Blood Pressure	[0-122]
4	Triceps skin-fold thickness	[0-99]
5	2 hour serum insulin	[0-846]
6	Body Mass Index	[0-67]
7	Diabetes Pedigree Function	[0-2.45]
8	Age	[21-81]
9	Class (Positive or Negative)	[0,1]

Table 1. Numerical attributes pateint datasets

The proposed framework has two primary stages that will cooperate to get the ideal outcomes. At the main stage, the information is readied, and at the second stage there is grouping. Be that as it may, the contribution to the framework is the PID dataset and the yield will be one class that speaks to the solid or the diabetic. In the proposed framework the info information is prepared through various strides so as to improve the framework execution. As a matter of first importance, information decrease is applied on the info dataset to take out the loud and conflicting.

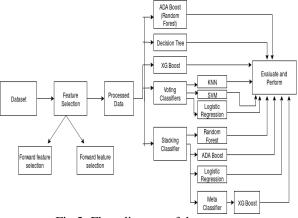


Fig.2: Flow diagram of the system

The principle point is to group the information as diabetic or non-diabetic and improve characterization exactness. For some characterization issues, the higher number of tests picked however it doesn't prompts higher arrangement exactness. Much of the time, the exhibition of calculation is high with regards to speed however the exactness of information arrangement is low. The fundamental goal of our model is to accomplish high precision. Arrangement precision can be expanded in the event that we utilize a great part of the informational index for preparing and not many informational collections for testing. This overview has broke down different characterization systems for grouping of diabetic and

#### ISSN: 2393-9028 (PRINT) | ISSN: 2348-2281 (ONLINE)

non-diabetic information. Right now we use methods like ADABoost, Decision Tree classifier, XGBoost, casting a ballot classifier and stacking for actualizing the Diabetes expectation system.[21]

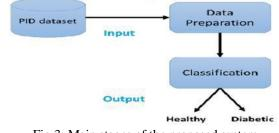


Fig.3: Main stages of the proposed system

We have just talked about the various classifiers in the above areas, we will currently examine about stacking and casting a ballot classifier.

Stacking: Stacking is a group learning technique that joins different base order models expectations into another informational collection. This new information are taken as the information for another classifier. This classifier utilized to take care of this issue. Stacking is frequently alluded to as blending.[21]

Based on the course of action of base students, troupe techniques can be separated into two gatherings: In equal outfit strategies, base students are created in equal for instance. Irregular Forest. In successive troupe techniques, base students are created consecutively for instance AdaBoost.On the premise of the kind of base students, gathering strategies can be partitioned into two gatherings: homogeneous outfit strategy utilizes a similar sort of base student in every emphasis. heterogeneous outfit technique utilizes the distinctive kind of base student in every cycle.

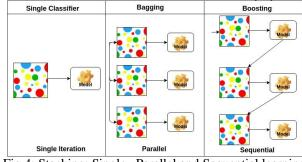


Fig.4: Stacking: Single , Parallel and Sequential learning Methods [21]

**Voting Classifier:** The Ensemble Vote Classifier executes "hard" and "delicate" casting a ballot. In hard democratic, we anticipate the last class name as the class mark that has been anticipated most as often as possible by the grouping models.

A UNIT OF I2OR

In delicate democratic, we foresee the class names by averaging the class-probabilities (possibly prescribed if the classifiers are well-calibrated).[23]

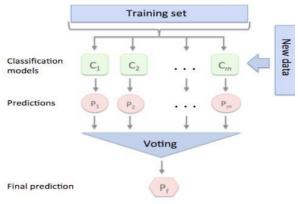


Fig.5: Voting Classifier [23]

### IV. IMPLEMENTATION

This This segment gives information about the usage condition and illuminates the genuine strides for the execution of dataset to show signs of improvement exactness to foresee diabetes by utilizing various classifiers mix.

Right now will examine about the genuine advances which were executed while doing the m try. We will clarify the stepwise strategy used to examine the information and to foresee the information precision for expectation of diabetes. The framework comprises of the accompanying primary advances:

We have chosen a diabetic dataset named PIMA Indian Diabetes Dataset which comprises of 768 cases arranged into two classes : diabetic and non-diabetic with eight diverse hazard factors: number of times pregnant , plasma glucose grouping of two hours in an oral glucose resilience test , diastolic circulatory strain, triceps skin overlap thickness, two – hour serum insulin , weight list , diabetes family work ang age.

Highlight Selection is where we consequently or physically select those highlights which contribute most to your expectation variable or yield you are keen on. On the off chance that there is superfluous highlights in our information, at that point it can diminish the exactness of the models.

1. We are taking a diabetic dataset which is PIMA Indian dataset.

2. For pre-preparing step, the framework utilizes Feature determination strategy : Forward component choice and Backward Feature selection.We train five unique classifiers

#### ISSN: 2393-9028 (PRINT) | ISSN: 2348-2281 (ONLINE)

and choose which classifier gives high accuracy.We have utilized these classifiers which are ADABoost , Decision Tree , XGBoost, Voting Classifier , Stacking Classifier.

3. Stacking Classifier utilizes Random Forest, ADABoost and Logistic Regression as its base classifiers and XGBoost as its meta classifier.

4. We saw Adaboost and Stacking Classifer as the best out of all the five classifiers in the parts of exactness, since they give better precision.

5. The following are the screen captures to more readily comprehend the progression of our usage steps and the ideal outcomes diagrams. We will show the stepwise picture for the ADABoost classifier. We have done comparative strides for Decision Tree, XG Boost, Voting and stacking classifiers.




Fig.6: Confusion matrix: ADABoost

# V. CONCLUSION

The AI strategies can bolster the specialists to distinguish and fix diabetic infections. We will reason that the improvement in characterization exactness assists with making the AI models show signs of improvement results. The exhibition examination is regarding exactness rate among all the order systems, for example, choice tree, calculated relapse, k-closest neighbors, gullible bayes, and SVM, irregular timberland, adaboost, xgboost. We have additionally observed that the precision of the current framework is under 70% henceforth we proposed to utilize a mix of classifiers known as Hybrid Approach. Cross breed approach exploits by totaling the benefits of at least two systems. We have discovered that our framework gives us 75.32 % of precision for Decision Tree Classifier, 77.48% exactness for XGBoost Classifier, 75.75 % precision for Voting Classifier lastly 80 level of precision when utilizing Stacking Classifier and ADA Boost. We have thusly discovered that the best among all the above classifiers is Stacking Classifier and Adaboost.

#### ISSN: 2393-9028 (PRINT) | ISSN: 2348-2281 (ONLINE)

#### VI. REFERENCES

- [1]. Kaur, H., & Kumari, V. (2018). Predictive modelling and analytics for diabetes using a machine learning approach. Applied Computing and Informatics.
- [2]. Carter, J. A., Long, C. S., Smith, B. P., Smith, T. L., & Donati, G. L. (2019). Combining elemental analysis of toenails and machine learning techniques as a non-invasive diagnostic tool for the robust classification of type-2 diabetes. Expert Systems with Applications, 115, 245-255.
- [3]. Kavakiotis, I., Tsave, O., Salifoglou, A., Maglaveras, N., Vlahavas, I., & Chouvarda, I. (2017). Machine learning and data mining methods in diabetes research. Computational and structural biotechnology journal, 15, 104-116.
- [4]. Mahmud, S. M., Hossin, M. A., Ahmed, M. R., Noori, S. R. H., & Sarkar, M. N. I. (2018, August). Machine Learning Based Unified Framework for Diabetes Prediction. In Proceedings of the 2018 International Conference on Big Data Engineering and Technology (pp. 46-50). ACM.
- [5]. Patil, R., & Tamane, S. (2018). A Comparative Analysis on the Evaluation of Classification Algorithms in the Prediction of Diabetes. International Journal of Electrical and Computer Engineering, 8(5), 3966.
- [6]. Dagliati, A., Marini, S., Sacchi, L., Cogni, G., Teliti, M., Tibollo, V., ... & Bellazzi, R. (2018). Machine learning methods to predict diabetes complications. Journal of diabetes science and technology, 12(2), 295-302.
- [7]. Barik, R. K., Priyadarshini, R., Dubey, H., Kumar, V., & Yadav, S. (2018). Leveraging machine learning in mist computing telemonitoring system for diabetes prediction. In Advances in Data and Information Sciences (pp. 95-104). Springer, Singapore.
- [8]. Choudhury, A., & Gupta, D. (2019). A Survey on Medical Diagnosis of Diabetes Using Machine Learning Techniques. In Recent Developments in Machine Learning and Data Analytics (pp. 67-78). Springer, Singapore.
- [9]. Samant, P., & Agarwal, R. (2017). Diagnosis of diabetes using computer methods: soft computing methods for diabetes detection using iris. Threshold, 8, 9.
- [10]. Dankwa-Mullan, I., Rivo, M., Sepulveda, M., Park, Y., Snowdon, J., & Rhee, K. (2019). Transforming diabetes care through artificial intelligence: the future is here. Population health management, 22(3), 229-242.
- [11]. Joshi, T. N., & Chawan, P. M. Diabetes Prediction Using Machine Learning Techniques.
- [12].Beam, A. L., & Kohane, I. S. (2018). Big data and machine learning in health care. Jama, 319(13), 1317-1318.
- [13].Nnamoko, N., Hussain, A., & England, D. (2018, July). Predicting Diabetes Onset: an Ensemble Supervised Learning Approach. In 2018 IEEE Congress on Evolutionary Computation (CEC) (pp. 1-7). IEEE.
- [14]. Yadav, B., Sharma, S., & Kalra, A. (2018). Supervised Learning Technique for Prediction of Diseases. In Intelligent Communication, Control and Devices (pp. 357-369). Springer, Singapore.
- [15].Joshi, R., & Alehegn, M. (2017). Analysis and prediction of diabetes diseases using machine learning algorithm: Ensemble approach. International Research Journal of Engineering and Technology, 4(10).

- [16].Singh, D. A. A. G., Leavline, E. J., & Baig, B. S. (2017). Diabetes Prediction Using Medical Data. Journal of Computational Intelligence in Bioinformatics, 10(1), 1-8.
- [17].Gujral, S. (2017). Early diabetes detection using machine learning: a review. Int. J. Innov. Res. Sci. Technol, 3(10), 57-62.
- [18].Zia, U. A., & Khan, N. (2017). Predicting Diabetes in Medical Datasets Using Machine Learning Techniques. International Journal of Scientific & Engineering Research Volume, 8.
- [19].Naqvi, B., Ali, A., Hashmi, M. A., & Atif, M. (2018). Prediction Techniques for Diagnosis of Diabetic Disease: A Comparative Study. INTERNATIONAL JOURNAL OF COMPUTER SCIENCE AND NETWORK SECURITY, 18(8), 118-124.
- [20]. Chen, J. C. H., Kang, H. Y., & Wang, M. C. (2018). Integrating Feature Ranking with Ensemble Learning and Logistic Model Trees for the Prediction of Postprandial Blood Glucose Elevation. J. UCS, 24(6), 797-812.
- [21]. https://www.greycampus.com/opencampus/machinelearning/different-types-of-classi
- [22].https://medium.com/@Mandysidana/machine-learning-types-ofclassification-9497bd4
- [23].https://towardsdatascience.com/machine-learning-classifiersa5cc4e1b0623