kamstrup

Data Sheet

flowIQ[®] 3101

- 2 Versions available:
 Internal Radio (RF), or
 Encoded Output (EO)
- Ultrasonic measurement
- Pinpoint accuracy
- 20 year longevity
- Dual temperature measurement
- IP68 Vacuum sealed construction
- Lead free and certified to NSF/ANSI 61



Contents

Technical data	4
Material	4
Meter sizes	5
Meter face details	6
Measurement of temperatures	6
Display and information codes	7
Data registers	8
Radio packet options	9
915MHz band RF – wireless radio communication	10
Encoded Output version	10
Encoded Output - ordering details	11
Encoded Output - wiring and pinouts	11
Encoded Output - visualization	12
Pressure loss	13
Ordering details	14
Configuration	15
Accessories	16

Electronic ultrasonic cold water meter for measurement of cold water consumption in households, multi-unit buildings and industry.

Pinpoint accuracy

Ultrasonic flow measurement guarantees pinpoint accuracy and longevity. Ultrasonic flow measurement is based on the transit time method, and all measurements, references, readings, calculations and data communication are controlled by an advanced, specially designed electronic circuit. Thus, the meter includes no moving parts, which makes flowIQ® 3101 resistant to wear and impurities in the water.

Construction

The meter is hermetically closed and vacuum-sealed to prevent humidity from reaching the electronics and avoid condensation between the glass and display. The meter is IP68 (submersible) type tested and suitable for installation in meter pits.

Installation

flowIQ[®] 3101 is easy to install in all operating environments, horizontally as well as vertically, independent of piping and installation conditons. Consumption data can be read visually from the display, using an optical eye, and remotely read, either by 915MHz band RF signal, built into the meter, or alternatively by a 3-wire encoded interface.

Specific features

flowIQ[®] 3101 measures the water and environment temperatures and it includes leak detection, securing that water loss is discovered quickly.

The unique combination of all the flowIQ® 3101 features reduces current operating costs to measure water usage and minimizes unexpected expenses in connection with possible leakage.

Environmentally friendly

The meter has been approved according to Drinking Water Standards in multiple countries, and it is certified to NSF/ANSI 61. The meter housing and measuring part are made of the synthetic material polyphenylene sulfide (PPS), which is free from lead and other heavy metals. The environmental report, Carbon Footprint, documents the meter's high reusability and low environmental impact, including recycling of materials.

General description

flowIQ® 3101 is a hermetically closed static water meter, intended for the measurement of cold water consumption. The water meter uses the ultrasonic principle and has been designed and constructed on the basis of Kamstrup's experience in the development and production of static ultrasonic meters, since 1991.

flowIQ® 3101 has been subjected to a comprehensive set of tests to ensure a long-term, accurate and reliable meter. This technology has many advantages, including no moving parts so the meter is unaffected by particles in the water and measures consistently throughout its lifetime. Furthermore, the meter has a start flow of only 0.04 GPM, which provides accurate measurement at low water flows.

The meter housing is made of plastic material polyphenylene sulfide (PPS) and is mounted on a measuring part made of stainless steel. The meter can be installed vertically or horizontally and quickly mounted independent of existing piping and installation conditions.

The volume is measured using bidirectional ultrasonic technique based on the transit time method, proven as a long-term and accurate measuring principle. Two ultrasonic transducers send sound signals against and with the flow. The ultrasonic signal traveling with the flow reaches the opposite transducer first. The time difference between the two signals can be converted into flow velocity and thereby the volumetric flow rate can be calculated.

The accumulated water consumption is displayed by flowIQ® 3101 in gallons or cubic feet with nine digits and up to three decimals, to clearly display usage data. The display has been specially designed to obtain long lifetime and sharp contrast in a wide temperature range.

In addition to volume reading, a number of information codes are displayed.

The meter also measures both water and ambient temperature continuously, storing minimum, mean and maximum temperatures daily.

All registers are saved daily in the meter memory for 460 days. Monthly data for the latest 36 months are also saved.

The meter is fitted with an optical eye, which makes it possible to read consumption data and information codes, stored in the meter's data logger. Using a USB or Bluetooth connection, the optical eye gives access to configure the meter.

The water meter is powered by an internal lithium battery.

The meter can and must only be opened by one of Kamstrup's authorized service centers by means of special tools. If the meter has been opened and the seals have thus been broken, the meter is no longer valid for billing purposes. Furthermore, the factory guarantee no longer applies.

Technical data

Electrical data

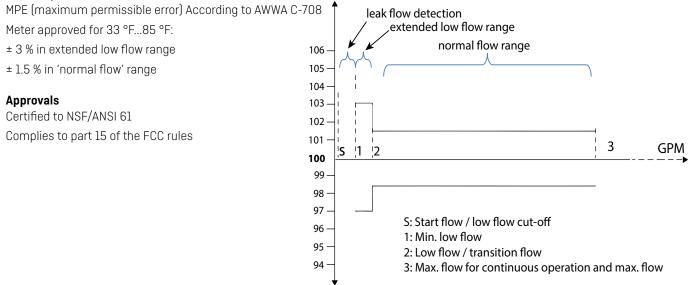
Battery

3.65 VDC, 1 C cell lithium

Mechanical data

Ambient temperature35 °F...140 °F1Protection classIP68-rated (waterproof/submersible)Fluid temperature33 °F...120 °FStorage temp. empty sensor-10 °F...140 °F1Maximum operating pressure250 PSI (17 bar)"Note: Battery life is assured by limiting maximum temperature to 85 °F

Accuracy



Material

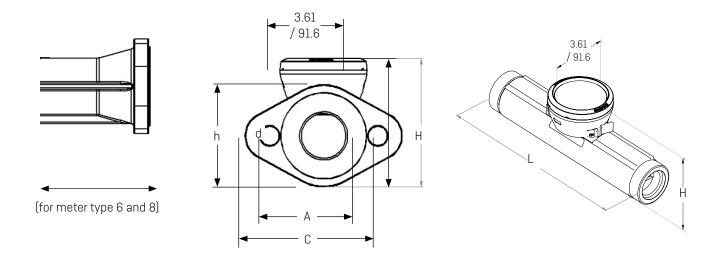
Wetted parts

Meter housing and flow part Reflectors Flow part Polyphenylene sulfide (PPS) with fiberglass reinforcement Stainless steel, 304L Stainless steel, 316

Meter sizes

Type number ")	Meter size	Max. flow for continuous operation GPM (3)	Start flow GPM (S)	Min. flow GPM (1)	Transition flow GPM (2)	Pressure loss at max flow PSI	Connection on meter NPSM thread/ flange	Lay Length Inches /(mm)
03U-57-C02-8XX	1″	55	0.04	0.25	0.4	4.0	5/4″ thread	10¾"/[273]
03U-57-C04-8XX	1½"	120	0.06	0.4	1.2	8.0	1½" thread	12%"/(321)
03U-57-C06-8XX	1½"	120	0.06	0.4	1.2	8.0	1½" flange	13"/(330)
03U-57-C07-8XX	2″	160	0.1	0.5	1.5	2.0	2" thread	15¼"/(387)
03U-57-C08-8XX	2″	160	0.1	0.5	1.5	2.0	2" flange	17"/[432]


flowIQ® 3101 is available in three sizes:



GPM	Connection	L	Н	h	A	C	d	Weight approx. [Lbs]	Meter type
55	¾″ thread	10 ¾″ / 273 mm	3.7″/ 95					4.1	C02
120	1½" thread	12 %" / 321 mm	3.9″/ 100					6.0	C04
120	1½" flange	13" / 330 mm	4.3"/ 122	3.6 / 92	4.0/102	5.7/146	0.79/20	13	C06
160	2" thread	15 ¼″ / (387)	4.33″/110					9.2	C07
160	2" flange	17" / 432mm	5.31″ /135 5.3/146	4.13″/ 105	4.49″/ 114	6.54/166	0,79 / 20	19	C08

Meter face details

Meter information in permanent laser engraved text.



Measurement of temperatures

Temperature monitoring

flowIQ® 3101 measures ambient temperatures. The measurements can be used to monitor the installation and to give an indication of the temperature of the water when the water reaches the end user. Temperatures are logged in the daily and monthly records.

Minimum, mean and maximum values are logged daily. The register contains the last 460 days.

On the first day of each month the minimum, maximum and average temperatures, recorded in the past month, are stored in the register. The register stores values from the last 36 months.

Temperature values are referred to in °F and can be read via the optical eye and send by the Wireless RF radio signal. Optional temperature combinations in the radio package are described in the section 'Optional data in data logger'.

Ambient temperatures

Monitoring the ambient temperature of the installation can be used as a warning of freezing temperatures or unintended high temperatures. The measurement in the meter housing corresponds to the ambient temperature where the meter is installed. The temperature is measured every minute. The maximum and minimum values are calculated based on a 2 minute average value. The average temperature is a timeweighted mean value.

Display and information codes

flowIQ® 3101 can be read from the large, easily readable, specially designed display. Nine large figures indicate number of gallons or cubic feet. The last three figures may indicate decimals.

The information codes in the display have the following meaning and function:



Info code flashes in the display	Meaning
FLOW	The FLOW infocode is the digital equivalent of a spinning proving wheel featured on many mechanical meters. Indicates water flow through the meter. If there is no flow, the text will be off. This text does not blink.
LEAK	The water has not been stagnant in the meter during the last few days. This can be a sign of a leaky tap or toilet.
BURST	The water flow has exceeded a preprogrammed limit for a minimum of 30 minutes which is a sign of a burst pipe.
TAMPER	Attempt of fraud. The meter is no longer valid for billing.
Gal / ft3 / m3	Consumption is indicated in gallons, cubic feet or cubic meters
VERIFIC	Will always be off when the meter is in operation - text will be on during factory control and verification of the meter.
DRY	The meter is not water-filled. In this case nothing will be measured.
REVERSE	The water flows through the meter in the wrong direction.
RADIO OFF ¹	The meter is still in transport mode with the built-in radio transmitter turned off. The transmitter turns on automatically when the first quarter gallon of water has run through the meter.
Squared 'dot'	One small square flashing indicates that the meter is active.
A' followed by a number Change log	Indicates the number of metrologic changes the meter has gone through after factory verification. If no adjustments have been made both the A symbol and the digit are inactive. When the meter is toggled to visualize Encoded Output, the letter A and the following digit have different meanings: A = Encoded Output changed from factory configuration, E = Encoded Output visualization mode

Information codes 'LEAK', 'BURST', 'DRY' and 'REVERSE' switch off automatically, when the conditions that activated them no longer exist. In other words, 'LEAK' disappears when the water is stagnant; 'BURST' disappears when the consumption falls to normal level; 'REVERSE' disappears when the water no longer flows in the wrong direction; and 'DRY' disappears when the meter again is filled with water.

Note: 1) RADIO OFF will not display on Encoded Output meters.

Data registers

flowIQ[®] 3101 has an integrated data logger, in which the values of various data logs are saved.

The meter includes the following registers:

Data logging interval	Data log records	Logged value
Monthly logger	36 months	See table below
Daily logger	460 days	See table below
Info logger	50 events	Info code, meter reading and date

Therefore, it is always possible to read target volume and information codes for each of the latest 36 months as well as corresponding meter reading and possible information codes for each of the latest 460 days. The data logs can only be read via the meter's optical eye.

The monthly log is written on the first day of the subsequent month; the daily logger is written at midnight.

The following registers are logged:

Register type	Description	Monthly logger, 36 months	Daily logger, 460 days
Date (YY.MM.DD)	Logging time, year, month and day	•	•
Volume	Current meter reading (legal)	•	•
Operating hour counter	Accumulated number of operating hours	•	·
Info	Information code	•	
Vol Reverse	Volume during reverse flow	•	-
Date of max. flow	Date stamp of max. flow during period	•	-
Max. flow, V1	Value of max. flow during period	•	•
Date of min. flow, V1	Date stamp of min. flow during period	•	-
Min. flow V1	Value of min. flow during period	•	•
Min. temp.	Meter temperature – minimum	•	•
Max. temp.	Meter temperature – maximum	•	•
Medium temp.	Meter temp. – time weighted average	•	•

Every time the information code changes, date and information codes are logged. Thus, it is possible to read the latest 50 changes of the information code as well as the date the change was made. Reading is only possible via the optical eye.

Radio packet options

Optional RF output

flowIQ[®] 3101 communicates via a high-power antenna and integrated 915MHz band RF, which gives access to easy and fast wireless reading of the meter.

The integrated 915MHz band RF transmits a data package every 16 seconds. In order to obtain long battery lifetime, the data package has been compressed and includes only the most important meter readings. The radio is ready for multi-channel transmission to avoid interference with nearby transmitters.

Besides readout of the current total registered water use, the meter saves a number of other consumption data.

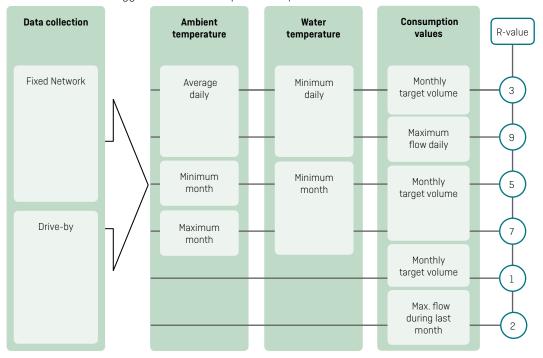
Following values can be send via the Wireless RF radio signal:

- Target Volume e.g., meter read from the first day of the month
- · Maximum flow daily
- Maximum flow monthly
- Selected values of ambient temperature.

Optional registers in data logger

It is possible to select one data package; content is illustrated below. The choices are determined by means of the selected R-value when ordering a water meter, as shown to the right in the figure.

In addition the RF package will contain actions and historical events from the infologger from within the past 30 days.



915MHz band RF - wireless radio communication

Standardized and open communication

915MHz band RF is an open standard, following EN13757-4 : 2010, which means that while the flowIQ® 3101 can be configured with or without encryption of the transmitted signal, encryption is required in the United States.

Encryption protects personal data against unauthorized monitoring. Furthermore, the encryption file provides easy access to import meter data for reading programs.

State of the art meter reader

Kamstrup offers mobile meter reading via either the USB meter reader for wireless platforms or READy for use via android based smart phones and tablets.

Encoded Output version

General description

Encoded Output is compatible with a number of RF network systems. In addition to Type Number and Configuration Code, three additional items are required to specify Encoded Output version meters:

EO Order Code:Letters A through Z, which specifies Data Packet and EO DigitsConnector Type:Itron or Nicor, with 5' cableAlarms included:Default = ON, optional = OFF*

*) Note. Kamstrup Alarm Protocol [KAP] is available and included by default with all Sensus data protocols; Neptune E-Coder includes [Neptune] alarms; Neptune ProRead does not support alarms.

Cable

Nicor or Itron Connectors with 5 feet cable. 22 AWG solid core flying lead in lengths of 5', 15' and 25' available Q1 2016.

Encoded Output packages

18 Encoded Output options are available, which transmit from 4 to 9 digits, via the following three protocols:

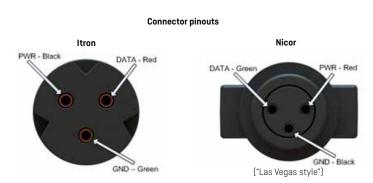
Sensus UI-12034 to 9 digits, with or without extended alarms, 16 total EO optionsNeptune E-Coder8 digits, with Neptune alarms, 1 EO option

Encoded Output - ordering details

Encoded Output ordering details - total of 18 ordering options

Encoded Output Description	EO Digits Visualization	Order Code
Sensus 9-digit	[987654321]	Z
Sensus 8-digit	[98765432*]	А
Sensus 7-digit	[9876543**]	В
Sensus 7-digit (-1)	[*8765432*]	С
Sensus 6-digit	[987654***]	D
Sensus 6-digit (-1)	[*876543**]	Е
Sensus 6-digit (-2)	[**765432*]	F
Sensus 5-digit	[98765****]	G
Sensus 5-digit (-1)	[*87654***]	Н
Sensus 5-digit (-2)	[**76543**]	J
Sensus 5-digit (-3)	[***65432*]	К
Sensus 4-digit	[9876****]	L
Sensus 4-digit (-1)	[*8765****]	М
Sensus 4-digit (-2)	[**7654***]	Ν
Sensus 4-digit (-3)	[***6543**]	Р
Sensus 4-digit (-4)	[****5432*]	Q
Neptune 8-digit (E-Coder)	[98765432*]	Х
Neptune 6-digit (ProRead)	[987654***]	Y

Encoded Output - wiring and pinouts



Wiring cross reference

Function	Kamstrup no connector	Sensus	Neptune	Itron	Nicor
DATA	Green	Green	Red	Red	Green
PWR/Clock	Red	Red	Black	Black	Red
GND	Black	Black	Green	White	Black

Encoded Output - visualization

Visualization of Encoded Output configuration

Under normal operation, the 9-digit LCD will show the contents of the Volume V1 data register. Using a magnet, the Encoded Output Configuration can be briefly visualized, after which the LCD automatically reverts to display V1 Volume. The figures to the right show normal display mode (visualization not activated).

To indicate that additional alarms are included, the small "dot" is enabled.

Sample Register for %" meter used in examples, typical configuration for residential meters. The figures to the right show the Encoded Output Configuration (visualization activated).

Example 1 - Option D, Sensus 6-digit, Extended Alarms: OFF

EO Resolution. Meters configured in:

USG - 6 most significant digits; 10s of US Gallons

CuFt - 6 most significant digits; whole Cubic Feet

Order Option D, Sensus 6-digit, without Extended Alarms, factory EO configuration

Example 2 - Option Z, Sensus 9-digit; Extended Alarms: ON

EO Resolution. Meters configured in:

USG - 7 most significant integer digits + tenths and hundredths of US Gallons

CuFt - 6 most significant integer digits + tenths and hundredths and thousandths of Cubic Feet

Example 3 - Neptune 8-digit (E-Coder);

EO Resolution. Meters configured in:

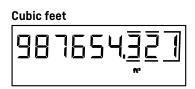
USG - 7 most significant integer digits + tenths of US Gallons

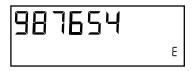
CuFt - 6 most significant integer digits + tenths and hundredths of Cubic Feet

Note: Neptune 8-digit (E-Coder) data package can be distinguished by the display of LEAK and BURST alarms. Sensus 8-digit data package contains all or none of the Alarms (see figure by example 2).

Gallons







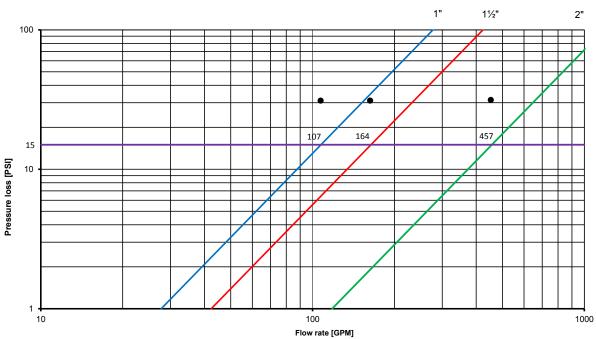




Pressure loss

According to AWWA standards the maximum pressure loss must not exceed 15 PSI at 20 GPM.

The following graph shows pressure loss with respect to flow rate:



Pressure loss flowIQ[®] 3101

Ordering details

Start your order by stating the type number of the selected model of flowIQ® 3101. The type number includes information on meter type - meter version (Radio or Encoded Output), size, lay length, service connection and time zone.

The features included in the Type Number cannot be changed once the meter has been produced.

Subsequently the meter configuration, which determines customer-specific requirements such as number of digits in display etc., is selected. The configuration is completed during programming of the final meter.

Refer to Encoded Output Specification for further ordering details, for the Encoded Output version meter.

2 mm EDPM rubber gaskets are included with all flow $\ensuremath{\mathsf{Q}}\xspace$ 3101 meters.

Accessories are enclosed separately to be mounted by the installer.

Type number

flowIQ® 3101			Type 03U		C		8		
Communicatio	n								
915 MHz US				57					
Encoded output	ıt			21					
Meter size									
GPM	Connection	Length [inches/mm]							
55	1"/ 5/4" thread	10¾″ / 273				02			
120	1½" / 1½" thread	12%" / 321				04			
120	1½" / 1½" flange	13″ / 330				06			
160	2″/2 " thread	15¼″ / 387				07			
160	2" flange	17" / 432				08			
Meter type									
Radio								U	
Encoded output	it							Е	
Time zone									
Eastern									Е
Central									С
Mountain									М
Pacific									Ρ

Configuration

	КК	LLL	ммм	N	Ρ	R	S	Т
Target date (fixed) for RF package ¹	01							
Average time of max. values - 2 minutes		002						
Customer label code (available for RF meters only)			MMM					
Leakage message limit								
Continuous GPH for 24 hours - for meter size:	1″	1½″	2″					
OFF				0				
Flow continuously > 0.5 % of max. flow	17	36	48	1				
Flow continuously > 1.0 % of max. flow	33	72	96	2				
Flow continuously > 2.0 % of max. flow	66	144	192	3				
Flow continuously > 0.25 % of max. flow	8	18	24	4				
Flow continuously > 0.1 % of max. flow	3	7	10	5				
Pipe burst limit								
Total gallons within 30 minutes - for meter size:	1″	1½″	2″					
OFF					0			
Flow > 5 % of max. flow for 30 minutes	83	180	240		1			
Flow > 10 % of max. flow for 30 minutes	165	360	480		2			
Flow > 20 % of max. flow for 30 minutes	330	720	960		3			
Optional data in RF package ¹								
Monthly target volume						1		
Maximum flow (monthly)						2		
Monthly target volume / Min.temp.water - daily / Time weighted average temp. meter -	- daily					3		
Monthly target volume / Min. water Temperature - Monthly / Min. temp. meter - latest r	month					5		
Monthly target volume / Min. water Temperature - Monthly / Max. temp. meter - latest	month					7		
Daily max. flow / Min.temp.water-daily / Time weighted average temp. meter- daily						9		
Display resolution								
00000.001 m ³							0	
00000001 Gal							1	
0000000.1 Gal [Default setting for US Gallon configured meters - 1% and 2"]							2	
000000.01 Gal							3	
00000.001 Gal							4	
00000001 ft ³							5	
0000000.1 ft ³							6	
000000.01 ft 3 [Default setting for cubic feet configured meters - 1½" and 2"]							7	
00000.001 ft ³							8	
Encryption level for RF package ¹								
Encryption with separately forwarded key								3
Unless otherwise stated in the order,	07	000	000	0	•	-	•	~
Kamstrup supplies the following:	01	002	000	2	0	5	2	3

Note: 1) Configuration Codes KK, R and T affect only the RF version meter. Default values are used for EO meters, but serve no purpose.

Accessories

See Accessories for Water Meters: 5810-1270.

Kamstrup Water Metering 1040 Crown Pointe Pkwy, Ste. 320

•

Atlanta, GA 30338 T: +1 (404) 835-6716 F: +1 (678) 387-3602 info-us@kamstrup.com kamstrup.com