

Great Plains Child Care Resource & Referral Center



First Quarter 2016

Inside this Issue...

- 2 New Resources
- 4 Training Calendar
- 6 Activities
- 8 Biting strategies
- 15 Helpful Numbers

Great Plains CCR&R Staff

Amber Cuyler Program Manager 580-695-6999

Rachel Myrko Child Care Consultant 405-250-3360

Amanda Thompson Program Assistant 1-888-878-4417

Office Hours
Mon-Thurs 8:30-5:00
Friday: 8:30-3:00
888-878-4417

Elgin Office Hours Weds: 1-5pm By appointment

www.gpccrr.org

New Resources Available!







Join us this summer for our



Bring a lunch if you wish and join the discussion.

Join us for ONE or ALL of the sessions during our summer Lunch & Learn Series. Each session is FREE, approved by CECPD for 1.5 hours of Tier | credit and will be facilitated by Great Plains Child Care Resource & Referral. Registration is NOT required. For additional information call 580-695-6999.

Location: GPCCRR Resource Room—8259 State Hwy 17—Elgin, Ok Time: Noon—1:30pm

May 20

June 17

July 22

Aug. 5

Sept. 16

**Director/Owner focused

mpleted

*Video format featuring Dr. Becky Bailey

Professionalism 101— Learn about the Do's & Don'ts...especially the Don'ts!

Parent Handbook & Policies—review and revise!

*Webinar followed by discussion hosted by GPCCRR

**Director/Owner focused

Terrific Transitions—Learn several techniques & activities to use during transition times.

Meet. Eat. Learn. Brow.



New Resource Library

We are thrilled to announce the newest addition to our Resource Lending Library...EDUCATIONAL EQUIPMENT! We have invested in the entire inventory of Lakeshore Theme Box collections & the accompanying Library Sets that complement each theme! We've also added the Big Books w/ story stretcher items for each book, peg puzzles, a few dramatic play items & boxed sets of toddler/pre-school picture cards to the library.

WHAT YOU NEED TO KNOW NOW: This new Lending Library section is located at the GPCCRR Resource Room in Elgin. Beginning August 1st, these materials can be checked out 1box/book set per teacher or provider for up to 30 days at time. You may check out items in person, through email or by mailing in the Resource Request Form located on our website (link below). We will mail or deliver the requested items to you at no charge. Returning them is your responsibility. A new library catalog is currently being created to include this new section of items as well as including the many new resource books & DVDs we've added during the past year. During this first year, while we are building our selection of Educational Equipment, there will be NO CHARGE for borrowing these items.


WHAT YOU NEED TO KNOW FOR THE FUTURE: The fee policy (free this year) will be revisited next year and a policy adopted that may result in a nominal fee (less than \$20 annually) for membership. Future fees would cover replacement & maintenance of equipment. Memberships would include an unlimited number of items checked out annually. (Tulsa R&R charges \$40 per annual membership & OKC charges \$25 per annual membership.)
This is just the beginning for our Educational Equipment section, new items will be added each month and featured on our Facebook & Pinterest pages. We hope you are excited as we are to have this new section added to the library!

Resource Request Form: http://www.gpccrr.org/providers.html

Facebook Link: https://www.facebook.com/gpccrr

Pinterest Link: https://

www.pinterest.com/greatplainschil/



Training Calendar

Date	Cost	Training or Conference	Location	Contact
7/22	Free	Pediatric Heartsaver & First Aid	Chickasha, Ok	For more information contact Sharon Mitchell @ 405-422-2200
7/22	Free	Professionalism 101	Elgin , Ok	For more information contact Amber @ 580-695-6999 (GPCCRR)
7/25	\$45	American Heart Association Pediatric Heartsaver First Aid/CPR/AED	Altus, Ok	For more information contact Amber @ 580-695-6999 (GPCCRR)
8/1	\$45	American Heart Association Pediatric Heartsaver First Aid/CPR/AED	Elgin, Ok	For more information contact Amber @ 580-695-6999 (GPCCRR)
8/5	Free	Parent Handbook & Policies: Revisit and Revise	Elgin, Ok	For more information contact Amber @ 580-695-6999 (GPCCRR)
8/10	Free	Infant Toddler Rating Scale Revised	Web based	For more information contact Jill Soto @ 405-799-6383
8/10	Free	FCCERS-R	Web based	For more information contact Jill Soto @ 405-799-6383
8/11	Free	PAS/ERS	Web based	For more information contact Jill Soto @ 405-799-6383
8/12	Free	ECERS-3	Web based	For more information contact Jill Soto @ 405-799-6383
8/15	Free	Teaching Children with Autism	Lawton, Ok	For more information contact Mansur Choudry @ 405-361-7915
8/29	\$45	American Heart Association Pediatric Heartsaver First Aid/CPR/AED	Elgin, Ok	For more information contact Amber @ 580-695-6999 (GPCCRR)
9/3	\$10	No More Vampires Allowed (biting)	Elgin, Ok	For more information contact Amber @ 580-695-6999 (GPCCRR)
9/14	\$45	American Heart Association Pediatric Heartsaver First Aid/CPR/AED	Hobart, Ok	For more information contact Amber @ 580-695-6999 (GPCCRR)
9/16	Free	Terrific Transitions	Elgin, Ok	For more information contact Amber @ 580-695-6999 (GPCCRR)
9/26	\$25	Growing Up Wild	Elk City, OK	For more information contact Amber @ 580-695-6999 (GPCCRR)
9/26	\$45	American Heart Association Pediatric Heartsaver First Aid/CPR/AED	Elgin, Ok	For more information contact Amber @ 580-695-6999 (GPCCRR)
Ongoing	\$90-\$110	Red Cross-CPR/First Aid (2yr. Certification)	Lawton, Ok	For more information contact 580-355-2480
Ongoing	Free	Leap Into Literacy	Lawton, Ok	Barbara Griffin 580-355-0218


For a complete training calendar of classes/events across the state go to www.okregistry.org

For online child care professional training go to www.smarthorizons.org/naccrra/okrr/

For more information on Pathways to CDA contact Vicki Rexroat at 888-302-9050 or 405-643-3247.

For More Information about scheduling a CPR/First Aid Class in your area: Contact Amber Cuyler @ 580-695-6999. For already scheduled classes in your area contact the local American Red Cross, hospital, or county health department for dates, times & costs.

Fine for a ROUND & We Need YOUR Help Partner!



There are several videos and books LONG overdue for return to our Resource Lending Library. If you borrowed materials from our library, prior to July 1st, please return them ASAP.

We are conducting inventory, setting up our new catalog and will be mailing overdue notices in August. Help us save time & postage by sending in any overdue materials now.

Anyone who returns books or materials (no matter how overdue) will be entered into a drawing for a FREE book bundle @ \$100 value! So help us with our ROUND UP and git yerself in the drawing!

Mail materials MEDIA RATE to:

GPCCRR
901 South Broadway
Hobart, Ok 73651
*Must be postmarked no later than 8/1
to be entered in the drawing



Recovery News

Disaster Survivor Assistance Teams Visit Oklahoma Neighborhoods

Oklahoma City – People in Oklahoma who've been affected by the recent severe storms and flooding may soon see Disaster Survivor Assistance (DSA) teams in neighborhoods, knocking on doors.

The Oklahoma Department of Emergency Management (OEM) and the Federal Emergency Management Agency (FEMA) are partnering to provide this mobile resource to help connect homeowners, business owners and faith-based and community organizations with the necessary resources to start the recovery process. "It's great to have DSA teams out in the communities where they can help connect the dots between survivors and assistance that may be available for them," said State Coordinating Officer and OEM Deputy Director Michelann Ooten. The teams offer survivors registration assistance; up-to-date information on their application status; on-the-spot needs assessment; and referrals to help fill any outstanding needs.

"These teams are here to help," said Federal Coordinating Officer John Long. "They will all be carrying FEMA badges and may ask for some critical information to help speed your case along."

The DSA teams may request the following information:

- A phone number where you can be reached;
- Your social security number;
- Your current mailing address;
- The address of the affected property;
- A brief description of the damages; and
- Insurance information including your policy number.

DSA teams are currently visiting neighborhoods and businesses in Cleveland, Grady and Oklahoma counties.

When DSA teams arrive at a home, business or any other organization, they will display official photo identification. If the photo identification is not displayed, it is important to ask to see it. This helps prevent fraudulent activities.

Additionally, survivors can apply for state and federal assistance online at www.bisasterAssistance.gov or via smartphone or webenabled device at m.fema.gov. People may also call 800-621-3362 or (TTY) 800-462-7585 from 6 a.m. to 9 p.m. Those who use 711-Relay or Video Relay Services can call 800-621-3362.

Mess Free Painting

What you need:

- Ziploc freezer bags
- White piece of paper
- Painter's tape
- Tempera paint

Squirt the paint into the Ziplock freezer bags

Puta white piece of paper under them

Tape the whole thing down with painter's tape



Www.classyclutter.net

Velcro Builders

What you need:

- Craft sticks
- Velcro dots
- Pencil box

Take Velcro and adhere to ends of craft sticks. Adhere fussy side to one end and scratchy end on the other

Encourage children to build shapes, letters and designs.

Use box for storage.



Educations is the most powerful weapon which you can use to change the world. Nelson Mandela

Classroom Tips to Decrease or Prevent Biting and Other Challenging Behaviors

Adapted from No Biting: Policy and Practice for Toddler Programs: G. Kennell, Readleaf Press, 2002

Provide a Supportive Environment

- Have duplicates of new/popular toys to reduce frustration.
- Keep popular toys available, but avoid over stimulation by making sure all the toys aren't available to the children at once.
- Rotate toys, storing some away for a while, and then bringing them back out.
 This also keeps children interested in the environment.
- Provide small, private spaces where children can go to feel alone. Remember supervision is important so make sure the child can still be seen and heard.
- Toddlers are working on understanding spatial relationships; that's why they
 like to try fitting themselves into small spaces. Spaces under lofts, tables, or
 in shelving units are usually popular.
- Provide several soft areas in the room. Use pillows, rugs, and comfortable upholstered furniture to provide coziness.
- Have safe materials visible and available to children at the children's level so they can use them without an adult having to get them.
- Create a variety of activity centers to discourage toddlers from bunching up in one area. Children often want to go where the adults are, so adults will need to spread themselves throughout the space.
- Keep some of the activity areas and materials that the toddlers find most interesting, available throughout the day.

Provide a Consistent, Flexible Schedule

- Keep the daily schedule consistent, so it is predictable for children. Being able to predict what will come next is empowering for children.
- Simply the daily routine, so children aren't asked to transition from one activity to the next too often.
- Allow for flexibility to meet children's individual needs.
- Children need to eat when they are hungry and sleep when they are tired, regardless of whether it's snack or naptime.
- Talk about unavoidable changes in the schedule and be understanding of children's reactions to them.
- Provide several times each day for children to go outside.
- Take the time to go through the daily routine calmly and don't rush children through activities or routines.
- Keep waiting to a minimum.
- Most teachers are surprised when they learn how long children are actually waiting between activities. Try asking an objective person to observe your program and keep track of actual waiting time in minutes. To put waiting time into perspective, take the number of minutes toddlers must wait, put a zero at the end of it, and reflect on how you would react to the waiting time in that situation. For example, if the actual waiting time between an activity and lunch is seven minutes, consider how you would respond to a seventy minute wait in a similar situation. Also remember, you would be expected to be still, be quiet, and "be good" during those seventy minutes.
- Offer the same thing over and over, so that children have many opportunities to experiment.

Classroom Tips to Decrease or Prevent Biting and Other Challenging Behaviors Continued...

Provide a Variety of Sensory Activities and Materials

- Provide a wide variety of soothing materials and activities.
- Scarves and dress-up materials that are soft and silky.
- Painting and play dough, daily
- Sand and water table, at least several times a week (individual basins can be used if your program doesn't have a sand and water table)
- Provide many cause and effect toys that toddlers can act upon to make them "do something".
- Musical instruments, busy boxes, pounding boards, jack in the boxes, etc/
- Provide opportunities for toddlers to put collections of small, choking safe objects (clothespins, jar lids, juice can lids, etc.) in containers to carry and dump out.
- Instead of planning teacher-directed activities, offer interesting materials and experiences. Observe the children's reactions to the materials then plan how to further their interest. Offer the same thing over and over, so that children have many opportunities to experiment.
- Offer adult-initiated activities that are spontaneous, short, and optional, such as songs, stories, and finger plays.
- Do not expect toddlers to have formal circle time or to sit in whole group activities.

Provide Gentle and Empathetic Interactions

- Show children what empathy looks and sounds like; model it in your interactions with them.
- Respond positively to children.
- Help children to identify and name their feelings. Say things such as, "Mark, you look sad to me. Are you feeling sad right now?" or, "Robin, you look frustrated to me. You really wanted to play with truck, and Sarah has it."
- Show and tell children how to use language to express feelings and state their needs and wants. Say things such as, Robin, you can tell Sarah, 'my turn next' that way she knows you are waiting for the truck."
- Encourage children to comfort themselves by using transitional items such as stuffed animals or blankets brought from home.
- Comfort children with soothing voice tones and physical actions such as hugs, a thoughtful hand on a child's shoulder, etc.
- Help children fix mistakes. For example, if a child looks genuinely upset
 that she hurt another, you can say, "Sammy, you look upset that Lonetta is
 crying. I wonder if she'd like a hug? "Other possible ways to fix a mistake;
 helping to rebuild a knocked down tower, fetching ice for a bite, or saying
 you're sorry (if this is genuine and comes from the child's own feelings, not
 as an adult-imposed formula).
- Give attention in a generous and genuine manner.

Despite even the best prevention efforts of the best caregivers, biting and other challenging behaviors still happen. When it does occur, caregivers must be prepared to respond appropriately and effectively and be willing to ask for help when necessary. The **Child Care Warmline (888-574-5437)** is available to assist caregivers who are dealing with biting and other challenging behaviors.

Free Technical Assistance

Did you know we offer one-on-one Technical Assistance in your Family Child Care Home or Center Classroom?

Topics include, but are not limited to:

- * Room Arrangement
- * Behavior and Guidance
- * Creating Policies/Handbooks
- * Communication with Families
 - * Customer Service
- * Marketing Your Child Care Business
 - * Story Time Strategies
 - * Transition Ideas
- * Color Photos of your Interest Centers for Labeling
 - * Equipment Inventory
 - * Die Cut Services
 - * Eco Friendly Environment Assessment
 - * Guidance on NAFCC Accreditation
 - * & Much More!

We also offer consultations over the phone and email.

We are here to help!

Important Dates

- July 26th Parent's Day
- September 7th Labor Day
- September 13th Grandparent's Day
- September 16th Step-parent Day
- September 25th Native American Day
- October 12th Columbus Day
- October 16th Bosses Day
- October 31st-Halloween



7777 S. May Ave. Oklahoma City, OK 73159 c/o OCCC Child Development Lab School


Email: ecaokoffice@gmail.com Website: www.ecaok.org Phone: (405) 682 - 1611 ext. 7751 Fax: (405) 682-7809

Don't lose your spot - Register Now!

Please use one Registration Form PER person

lame:		
Address:		
ity:State:		Zip Code:
hone: (Email:	
lace of Employment:		Title:
ayment Options (Please check all that apply):	at apply):	
☐ Check** ☐ Money Order ☐	☐ Credit Card	#8# □
Vame on Card:		
ard Number:		
:xp Date:/ CSV Code (3	CSV Code (3 digits on back):	
Conference Fee \$ Lunch* (Optional) \$ _	tional) \$	Total Amount \$
*Select Lunch Preference: Ham	🛘 Turkey 🖺 Veggie] Veggie
ignature:	CECPD#	#Q

Save an additional \$10 when you register by July 31st! Registration Deadline is September 1st, 2015 **Please make checks out to: ECAO





ECAO 2015 Annual Conference

Serving every child Every Day

Family and Community Education Center 6500 S. Land Ave September 19th Oklahoma City, OK



Children.Families.Professionals.Communities.

Early Childhood Association of Oklahoma

of young children and their families. committed to the needs, rights, quality care, education and well-being Connecting professionals, building leadership, and supporting those

This is a 6 Hour Tier 1 Training CECPD Registered Event!

Sessions will focus on current early childhood issues highlighting the importance of language, reading, environment, leadership, and professional development.

Bon't miss out on this interactive full day experience!

- Discover practices and policies that will help strengthen your program.
- Meet and network with other leaders in your state and region
- Grow existing competencies and learn new skills that will enhance your performance
- This Annual Conference includes multiple sessions with detailed information to help your program excel and affect your mission. This is a project of the Early Childhood Association Regain focus on your own career path and how to take advantage of opportunities.

Keynote Speaker

learning. Carol has served in various early childhood engaging keynote address on using play to scaffold Board of Directors. She is fluent in Spanish and was Carol Coleman Montealegie, Southern Early Child roles as a teacher, lead trainer, consultant, board member, and as a Member-at-Large on the SECA. Association President Elect will be providing an instrumental in working with the SECA Editorial. Saturday, September 19, 2015 8:30 - 10:20 Keynote Speaker Conference Schedule

7:30 -8:30 Registration



bin ECAO, you also get memberships to NAEYC (National Association for the we would love for you to join. When you Education of Young Children and SECA f you are not currently a member of ECAO, Southern Early Childhood Association, with the benefits of all three organizations.

SECA: www.southernearlychildhood.org organizations can be found at:

More information about the affiliated



ECAO Membership

NAEYC: www.naeyc.org



your individual need

Professional growth for

Early Childhood Education provides a total approach to each child's holistic well-being.



Conference Location

Family and Community Education Center 6500 S. Land Ave., Oklahoma City 73159 OCCC Adult Learning Center ECAO c/o Child Development Lab School

Registrations can be mailed, faxed,

\$80

\$35

Register Now



Phone: (405) 682-1611 ext. 7751

Fax: |405| 682-7809

*Must list K8# on Voucher

12:20 - 1:30 Lunch (on your own)

10:30 - 12:30 Session 1

Meeting & Awards (Invite Only)

1:30 - 3:30 Session 2

12:30 - 1:30 ECAO Annual

unch [Optional]

Oklahoma City, OK 73159

77775. May Ave. oremailed to:

\$75

Deadline is September 1*, 2015 mail: eczokoffice@gmail.com

Save an additional \$10 if you register by July 31*



Conference Directions

- From Edmond: I-35 S to I-240 W, exit on 5. May Ave, turn right to SW 65 St, turn left to Land Ave, right on Land Ave
- From Tulsa: 144 W to 1355, follow Edmond directions

From Norman: 1-35 N to 1-240 W, follow Edmand directions

From Lawton: 1-44 W to 1-240 E, exit on S. May Ave, turn left to SW 65 St, follow Edmand directions



Applications are now being accepted through July 31, 2015 for the Early Childhood Association of Oklahoma Scholarship.

The Early Childhood Association of Oklahoma provides scholarships to students enrolled in an Oklahoma institution of higher education and majoring in early childhood education or family and child development. The student must be a sophomore, junior, senior or graduate level student. Scholarships are provided in varying amounts not to exceed \$1500 on an annual basis. Funds are managed by the Oklahoma City Community Foundation (OCCF). In general, two scholarships are awarded on an annual basis to students enrolled in an Oklahoma institution of higher education in early childhood education, child development or a related field and employed early childhood care/family services to include family child care homes. They must have demonstrated an active concern for the well-being of young children and have contributed in an exceptional way to the profession.

To apply for the scholarship go to: http://occf.org/eca/
For more information regarding the requirements, please contact the ECAO office at: ecaokoffice@gmail.com or call (405) 62-1611 X7751

Did you Know?

Did you know that DHS offers a higher special needs reimbursement rate to contracted child care providers who care for a child with disabilities? To meet the DHS definition of a child with disabilities, the child must participate in one of the following programs: SoonerStart (IFSP required), Special Education Services (IEP required), or Supplemental Security Income (Health Professional's statement required if the child doesn't participate in SoonerStart or Special Education services).

Recently the process for approval of the special needs rate has changed. Child care providers can now initiate the process by accessing the revised form 08AD006E Certification for Special Needs Rate for Licensed Child Care Homes and Centers on the Provider Web at https://www.ebt.acs-inc.com/ecc.

Parents or guardians will no longer need to contact their DHS workers to begin the process. This simplified process should make it easier for more qualified children to be approved for the special needs rate and more providers to receive the higher reimbursement.

If you have any questions about the special needs rate, please contact DHS Child Care Subsidy staff at (405) 521-3931.

Have you done this? - Policy Reminders for the Oklahoma Professional Development Registry (OPDR)

Child Care Center programs at 1+ or higher must be registered as a direct care organization with the OPDR.

Family Child Care Home and Child Care Center program staff that are counted in staff to child ratio must have a current Professional Development Ladder Certificate (PDL) within 12 months of employment or by PDL expiration.

Directors of a center must have a current Oklahoma Director's Credential (ODC).

One star programs CAN join the OPDR and assist in monitoring and maintaining their training records (R&R highly recommends this, it really is a good thing!)

Additional Info You May Not Be Aware Of:

Some providers (several actually) assume that because they have received the ID and password they are registered. There are ADDITIONAL steps in the individual application process, including personal info, verification of education, employment history, \$10 enrollment fee and submitting the participant agreement.

Staff of facilities MUST register individually with the OPDR.

Staff need to attach themselves to the child care program so that they appear on the direct care organizations report and MUST then be verified by the director or owner. (many are forgetting to do this step)

You can find additional information including downloadable User Guides at okregistry.org

Or email questions to cecpd@ou.edu

LIKE US ON FACEBOOK!!

We are giving away prizes, posting new trainings, and updating information on our facebook page.

Please like us by following the link: www.facebook.com/gpccrr and click on the LIKE button.

We are excited to utilize this form of social media to keep you informed with the most up -to-date information and to stay in contact.

Oklahoma Professional Development Registry

If you are a 1+ star, 2 star or 3 star program you are *required* to be registered as direct care organization with the Oklahoma Professional Development Registry.

You can register online as a direct care organization or as an individual at https://okregistry.org/

If you have questions feel free to contact CECPD: Toll Free: 888-446-7608 or 405-799-6383

Helpful Numbers



Great Plains Child Care Resource & Referral: 1-888-878-4417

Provides parent referrals, provider training, technical assistance, library and more.

Reaching for the Stars: 1-800-522-2564

A child care rating system based on quality and education

Scholars for Excellence: 1-866-343-3881

Provides early childhood educational opportunities through scholarships for child care professionals.

<u>Warmline: 1-888-574-5437</u>

Offers free telephone consultation to child care providers on behavioral, health & safety, and care topics. Consultants can offer ideas and solutions and refer providers to appropriate services and resources with in their communities.

Reward Oklahoma: 1-888-446-7608

Provides education-based salary supplements ranging from \$400 to \$1500 per year to teachers, directors, and family child care providers.

Center for Early Childhood Professional Development: 1-888-446-7608

Provides training and resources for individuals who work in licensed child care in Oklahoma.

OKDHS Child Care Services County Offices:

Beckham 1-800-225-0098, Caddo (405) 247-4000, Custer (580)-331-1900,

Comanche (580) 250-3600, Cotton & Stephens (580) 251-8300,

Grady 1-800-433-7073, Jackson, Kiowa, Greer, Harmon & Tillman 1-800-493-7974, Jefferson 1-800-493-7981, Roger Mills (580) 885-7546 & Washita (580) 832-3391

HOMEMADE

BUBBLE MAKER



To make a homemade bubble maker take an empty plastic water bottle and cut the bottom off. Then use a piece terry cloth fabric and fasten it with a rubber band around the bottom of the bottle. We had some old baby wash-cloths here that were perfect for this.

That is it, your homemade bubble maker is complete. Now pour 1/4 cup of dish soap and an 1/8 cup water into a small container and gently mix. These amounts can be varied to get the results you want.

After you have dipped the end of the bottle into the soap solution blow into the mouth of the bottle. You can create a long snake of bubbles by blowing with a slow gentle stream of air. Huge warning, make sure you warn your kids not to inhale or they will get a mouthful of bubbles!!

www.classyclutter.net

New Number for the Toll-Free Parent Referral Line! 1-800-438-0008

This toll-free number is the parent referral line for Resource and Referral information. If you are a provider and have received phone calls from parents for child placement but have no openings, please refer the callers to this number. The referral line representative can help them narrow their search down to other possible providers. If you are a community contact and hear of any friends or co-workers needing child care, please refer them to this number. It is free, completely confidential, and a wonderful service for both providers and parents.



Great Plains Child Care Resource & Referral Center 901 South Broadway Hobart, OK 73651 1-888-878-4417

Sponsored by Great Plains Youth & Family Services and OKDHS Division of Child Care

U.S. Postage Paid Permit No. 6 Hobart, OK NONPROFIT ORG

WINNER! WINNER!

Each month, we mail Update Forms & pre-stamped envelopes to approximately 60 child care centers & family child care homes. Each form returned before the deadline is included in a drawing for a \$100 book bundle!

Congratulations to this quarter's book bundle winners:

April
Kids Kompany Day Care, Inc. Minco

May Paula Evans (FCCH) -Weatherford

<u>June</u> Dawn Teague (FCCH) -Duncan

