# RDH in Encryption Images by Reversible Video Transformation for Secure Cloud

Joshi Srilatha<sup>1</sup>, Mrs.M.Nirmala<sup>2</sup>,

<sup>1</sup>PG Scholar, Dept of ECE, <sup>2</sup>Assoc. Professor, Dept of ECE,

<sup>12</sup>Vidya Jyothi Institute of Technology, Aziz Nagar, Hyderabad, Telangana

Abstract- The Project presents a good, sturdy and indiscernible video invisible watermarking theme. This theme embeds the watermark into any of frame from video. Here the blue channel of frame are going to be chosen for watermarking supported separate wave transformation and Singular price Decomposition. The singular values of various sub band coefficients of Blue channel area unit changed mistreatment one least issue to infix the singular values of the watermark. SVD primarily based watermark protects the key image from distortion factors like rotation and shifting. The watermark are going to be extracted from video for recognition with user's watermark mistreatment co-occurrence options and geometrician distance to access the copy righted video.

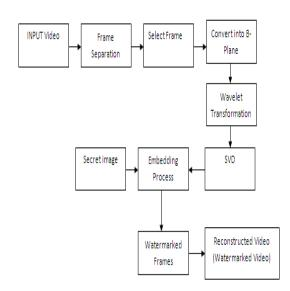
#### I. INTRODUCTION

The identification of objects during a image and this technique would altogether chance begin with image method techniques like noise removal, followed by (low-level) feature extraction to search out lines, regions and presumptively areas with certain textures. The clever bit is to interpret collections of these shapes as single objects, e.g. cars on a road, boxes on a conveyor or cancerous cells on a slide. One reason usually often be associate AI drawback is that associate object can appear very utterly completely different once viewed from different angles or at a lower place different lighting. Another draw back is deciding what choices belong to what object which square measure background or shadows etc. The human sensory system performs these tasks for the most part unconsciously but a portable computer desires mean programming and far of method power to approach human performance. Manipulation of information inside the sort of an image through several getable techniques. an image is often taken as a two-dimensional array of brightness values, and is most familiarly pictured by such patterns as those of a pic, slide, tv screen, or picture show screen. an image ar usually processed optically or digitally with a portable computer. Digital information revolution and so the thriving progress in network communication square measure the foremost necessary driving forces of this modification, the correct copy, the good thing about writing, and so the online distribution of digital transmission information have caused issues of violation, black distribution, and unauthorized amendment of Techniques of associating some indiscernible information with transmission sources via embedding began to line bent on alleviate these issues. curiously, whereas most such techniques infix information imperceptibly to retain the activity quality and value of the host transmission offer, many

of them were referred as digital watermarking whose ancient counterpart is not primarily indiscernible.

## **Digital Watermarking**

We would unremarkably prefer to increase the energy of the watermark (or payload of the watermark) so as to extend its lustiness. However, increasing the payload of the watermark degrades the visual quality of the image specified human eye can notice the degradation. A twin reasoning leads U.S.A. to assume that it would be higher to extend the payload of the watermark by embedding the watermark bits into places wherever human eye won't discover the changes to the image. many watermarking schemes were planned by researchers that aim to use the characteristics of the human sensory system. for instance, [8] suggests to form the gain issue luminousness dependent. this can be owing to the very fact that Human sensory system (HVS) is a smaller amount sensitive to changes in regions of high luminousness.



We can exploit this property by increasing the payload (energy) of the watermark in those specific areas. we will produce a mask image that consists of these areas that are less sensitive to distortions and modulate the watermark bits mistreatment this mask image.

# WI(i,j) = I(i,j) + Mask(i,j).k.W(i,j)

W is that the watermark pattern (image), k is that the gain issue, and Mask is that the mask image as mentioned higher than. In my implementation, I generate the Mask image mistreatment a foothold detection algorithmic rule. I convert

# IJRECE VOL. 6 ISSUE 3 ( JULY - SEPTEMBER 2018)

the sting image into a binary image. I amplify the impact of watermark bits by k on pixels wherever edge image is '1' and keep the impact of the watermark bits minimal on pixels wherever edge image is '0'. This will increase the energy of the watermark on the sides within the image. i exploit the cagy edge detector to extract the sting info out of the image.

#### Video:-

Frame process is that the start within the background subtraction algorithmic rule, the aim of this step is to organize the changed video frames by removing noise and unwanted object's within the frame order to extend the quantity of data gained from the frame and therefore the sensitivity of the algorithmic rule. Pre-processing could be a method of grouping straightforward image process tasks that amendment the raw input video information a format. this could be processed by subsequent steps. associate Input Video (.avi files) is reborn into still pictures for process it and to discover the moving objects. These sequences of pictures gathered from video files by finding the knowledge concerning it through 'aviinfo' command. These frames area unit reborn into pictures with facilitate of the command 'frame2im' produce the name to every pictures and this method are going to be continuing for all the video frames.



Fig.1: Frame Separations for Input Video

# **Image (Single frame):-**

According to computing system a picture are often aforesaid as array of numbers that represents light-weight intensities at pixels, which ends up in knowledge. Image consists of eight bits per constituent i.e.256 colors. Frame could be a image that has been created or traced and hold on in electronic type of Image Format. a picture are often delineated in terms of vector graphics or raster graphics. a picture hold on in formation kind is usually referred to as a bitmap.





Fig.1:(a) RGB Plane Image (b) Single (Blue) Plane Image

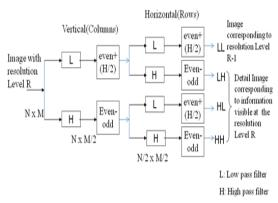
The colors area unit generated from 3 primary colours as red, inexperienced and blue (RGB)[28][11-13]. numerous approaches has been designed for image steganography a

ISSN: 2393-9028 (PRINT) | ISSN: 2348-2281 (ONLINE)

number of common approaches area unit LSB(Least important Bit) substitution that is that the simple and commonest approach of concealing knowledge within pictures. Masking is another technique of embedding messages in important areas. The DWT supported image transformation involve the function for concealing knowledge within the pictures


# Discrete Wavelet Transform (Lifting Scheme):-

These functions contain the direct and inverse lifting wave remodel (LWT) M-files for each 1-D and 2-D signals. LWT reduces to the poly section version of the DWT algorithmic rule with zero-padding extension mode and while not extracoefficients. coming up with new waves that area unit well matched for the separate wavelet remodel (DWT) is additional delicate and, till recently, was completely a subject for wave specialists. The 1-D DWT are often extended to 2-D remodel mistreatment dissociable wave filters. With dissociable filters, applying a 1-D remodel to any or all the rows of the input and so repetition on all of the columns will cipher the 2-D remodel. once one-level 2-D DWT is applied to a picture, four remodel constant sets area unit created.



An image that undergoes Haar wave remodel are going to be divided into four bands at every of the remodel level. the primary band represents the input image filtered with a coffee pass filter and compressed to [\*fr1]. This band is additionally referred to as 'approximation'. the opposite 3 bands area unit referred to as 'details' wherever the high pass filter is applied. These bands contain directional characteristics. the dimensions of every of the bands is additionally compressed to [\*fr1]. Specifically, the second band contains vertical characteristics, the third band shows characteristics within the horizontal direction and therefore the last band represents diagonal characteristics of the input image.





# IJRECE VOL. 6 ISSUE 3 ( JULY - SEPTEMBER 2018)

Conceptually, Haar rippling is extremely straightforward as a result of it's made from a sq. wave. Moreover, the Haar rippling computation is quick since it solely contains 2 coefficients and it doesn't would like a short lived array for multi-level transformation. Thus, every picture element in a picture which will undergo the rippling remodel computation are used just once and no picture element overlapping throughout the computation..

#### **SVD Process:-**

The singular price decomposition (SVD) could be a factoring of a true or complicated matrix, with several helpful applications in signal process and statistics. Formally, the singular price decomposition of associate  $m \times n$  real or complicated matrix M could be a factoring of the shape follow during this equation.

 $\mathbf{M} = \mathbf{U} \mathbf{\Sigma} \mathbf{V}'$ 



Where U is associate m  $\times$  m real or complicated unitary matrix,  $\Sigma$  is associate m  $\times$  n rectangular square matrix with plus real numbers on the diagonal, associated V\* is an n  $\times$  n real or complicated unitary matrix. A non-negative complex number  $\sigma$  could be a singular price for M if and as long as there exist unit-length vectors u in metric linear unit and v in KN specified show as equation

#### $Mv = \sigma u$

The vectors u and v area unit referred to as left-singular and right singular vectors for  $\sigma$ , severally.

#### **Embedding Process:-**

The secret image are going to be rotten into singular and 2 orthogonal matrixes. These prices area unit concealing into singular values of high frequency sub bands by modifying it through key value. The key ought to be chosen as least price to cut back the embedding error. The singular price of sub band are going to be changed by,

$$Ms = Cs + (Ws * K)$$

Where, Cs – Singular value of cover image sub bands

Ws – Singular value of Watermark Image

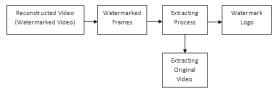
Ms – Modified Singular matrix

K – Least Key Value.

## **Watermark Extraction Process**

The recognition are going to be enclosed for accessing the video by one who has same emblem that is already embedded. Before recognition, the watermark image are going to be extracted from corresponding frame of specific video.

ISSN: 2393-9028 (PRINT) | ISSN: 2348-2281 (ONLINE)



The extracted emblem are going to be matched with question image to see authentication by extracting the applied mathematics options. The options area unit extracted and its matched with question options by geometrician distance. If the question image are going to be matched then corresponding video is accessible otherwise isn't opened.

#### Result Analysis:-

**Mean Square Error (MSE):-** Mean sq. Error (MSE):-It is outlined because the sq. of error between cowl image and therefore the Watermarked image. The distortion within the image are often measured mistreatment MSE.

$$MSE=\sum\sum [A (i, j) - B (i, j)]^2$$

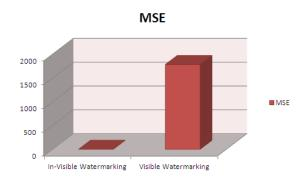
$$MXN$$

Here, A (i.j) = Cover Image (Frame).

B(i,j) = Watermarked Image (Frame).

M X N=row and column of image intensity of pixel vales (255 255) image size.

	In-Visible Watermarking	Visible Watermarking
MSE	1.6196	1781.2



# **Peak Signal to Noise Ratio:**

It is the ratio of the maximum signal to noise in the Watermarked Image.

PSNR=20log10 {(255X255) / (MSE)}

PSNR 46.0367 15.623		In-Visible Watermarking	Visible Watermarking
	PSNR	46.0367	15.6237

# 50 40 30 20 10

In-Visible Watermarking

#### II. CONCLUSION

Visible Watermarking

The Project given a good, sturdy and indiscernible video watermarking theme for emblem matching supported chaotic crypto system with SVD primarily based knowledge concealment. Here, separate wave remodel was accustomed reserve house for concealing knowledge effectively and chaos secret writing was used on shield image contents. Watermark recognition is employed to acknowledge the input water mark for verification to access the video. this method was generated the Watermark image with less error beneath most knowledge concealing capability. Finally, the performance of system was evaluated with quality metrics like error and PSNR issue. it's wide used for copy right protection of image or videos throughout web sharing. it had been higher compatible approach and suppleness with higher potency instead of previous ways.

# III. REFERENCES

- [1]. Suppat Rungraungsilp, Mahasak Ketcham, Tanee Wiputtikul, Kanchana Phonphak, and Sartid Vongpradhip,"Data Hiding Method for QR Code Based on Watermark by comparing DFT with DWT Domain" ICCCT', May 26-27, 2012.
- [2]. Thitapa Poomvichid, Pantida Patirupanusara and Mahasak Ketcham, "The QR Code for Audio Watermarking using Genetic Algorithm", IMLCS'2012, pp 11-12, 2012.
- [3]. Shanjun, Zhang; Kazuyoshi, Yoshino," DWT-Based Watermarking Using QR Code" Science Journal of Kanagawa University, pp3-6, 2008.[4]
- [4]. Ray-Shine Run, Shi-Jinn Horng, Jui-Lin Lai, Tzong-Wang Kao, Rong-Jian Chen," An improved SVD-based watermarking technique for copyright protection", Expert Systems with Applications 39,2012,pp-673–689.
- [5]. Ahmad A. Mohammad, Ali Alhaj, Sameer Shaltaf," An improved SVD-based watermarking scheme for protecting righ
- [6]. Bai Ying Lei n, IngYannSoon, ZhenLi," Blind and robust audio watermarking schemes based on SVD–DCT" Signal Processing, Vol-
  - 91, 2011, pp-1973–1984.
- [7]. Veysel Aslantas." An optimal robust digital image watermarking based on SVD using the differential evolution algorithm" Optics Communications, Vol-282, 2009, pp-769–777.
- [8]. G.C. Langelaar, I. Setyawan and R.L. Lagendijk, "Watermarking Digital Image and Video Data; A state of The Art Overview," IEEE Signal Processing Magazine, pp. 20-46, Sept. 2003.
- [9]. S. J. Sangwine, "Colour in Image Processing", Electronics & Communication Engineering Journal, pp. 211-219, Oct. 2000.
- [10].S. Katzenbeisser, and A. P. Petitcolas, "Information Hiding Techniques for Steganography and Digital Watermarking," Artech House, Inc., 2000.
- [11].I. J. Cox, M. L. Miller, J. A. Bloom, "Digital Watermarking", Academic Press 2002.