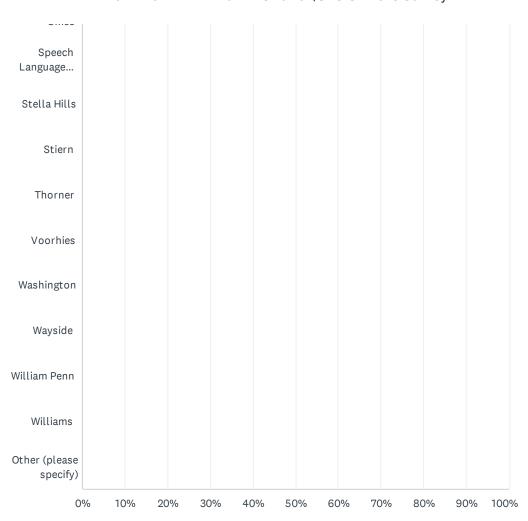
Q1 School Site (If you work at multiple sites choose your home site OR complete a survey for each site at which you spend significant time.)





	ı					
Harris						
Horace Mann						
Hort						
Jefferson						
Longfellow						
McKinley						
MLK						
Mt.Vernon						
Munsey						
Nichols						
Noble						
Nurses						
Owens Intermediate						
Owens Primary						
Pauly						
Pioneer						
Rafer Johnson						
Roosevelt						
Sequoia						
Sierra						
Special Ed Office						

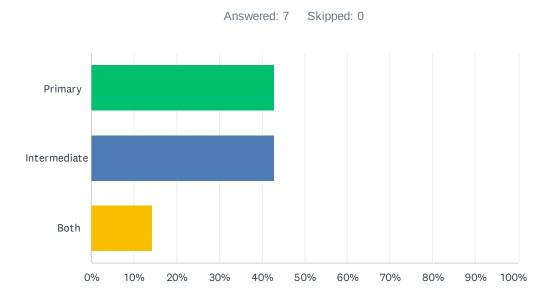


ANSWER CHOICES	RESPONSES	
Casa Loma	100.00%	7
Cato	0.00%	0
Chavez	0.00%	0
Chipman	0.00%	0
College Hts	0.00%	0
Compton	0.00%	0
Curran	0.00%	0
Downtown	0.00%	0
Ed Center	0.00%	0
Eissler	0.00%	0
Emerson	0.00%	0
Evergreen	0.00%	0
Fletcher	0.00%	0
Frank West	0.00%	0
Franklin	0.00%	0
Fremont	0.00%	0
Garza	0.00%	0
Harding	0.00%	0
Harris	0.00%	0
Horace Mann	0.00%	0
Hort	0.00%	0
Jefferson	0.00%	0
Longfellow	0.00%	0
McKinley	0.00%	0
MLK	0.00%	0
Mt.Vernon	0.00%	0
Munsey	0.00%	0
Nichols	0.00%	0
Noble	0.00%	0
Nurses	0.00%	0
Owens Intermediate	0.00%	0
Owens Primary	0.00%	0

Pauly	0.00%	0
Pioneer	0.00%	0
Rafer Johnson	0.00%	0
Roosevelt	0.00%	0
Sequoia	0.00%	0
Sierra	0.00%	0
Special Ed Office	0.00%	0
Speech Language Pathologist	0.00%	0
Stella Hills	0.00%	0
Stiern	0.00%	0
Thorner	0.00%	0
Voorhies	0.00%	0
Washington	0.00%	0
Wayside	0.00%	0
William Penn	0.00%	0
Williams	0.00%	0
Other (please specify)	0.00%	0
Total Respondents: 7		

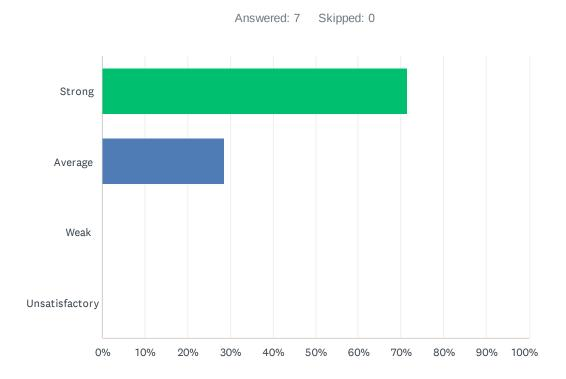
#	OTHER (PLEASE SPECIFY)	DATE
	There are no responses.	

Q2 Instructional Grade Level or Support Services



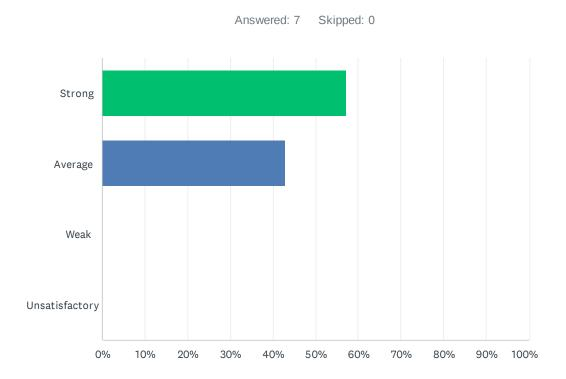
ANSWER CHOICES	RESPONSES	
Primary	42.86%	3
Intermediate	42.86%	3
Both	14.29%	1
TOTAL		7

Q3 Site administration is sensitive to the needs of students, staff, and the community.



ANSWER CHOICES	RESPONSES	
Strong	71.43%	5
Average	28.57%	2
Weak	0.00%	0
Unsatisfactory	0.00%	0
TOTAL		7

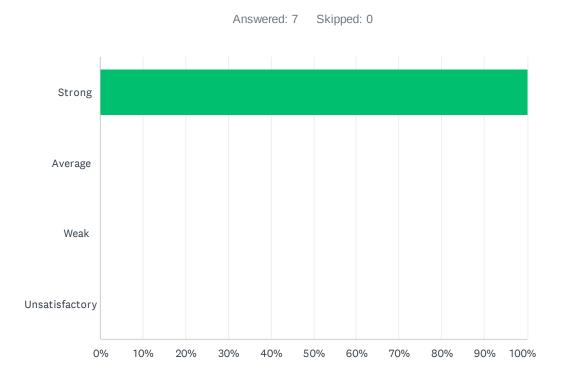
Q4 Site administration treats staff with respect; you feel like a valued member of a team.



ANSWER CHOICES	RESPONSES	
Strong	57.14%	4
Average	42.86%	3
Weak	0.00%	0
Unsatisfactory	0.00%	0
TOTAL		7

#	COMMENT	DATE
1	Great culture at Casa Loma I see high morale	2/8/2022 9:50 PM

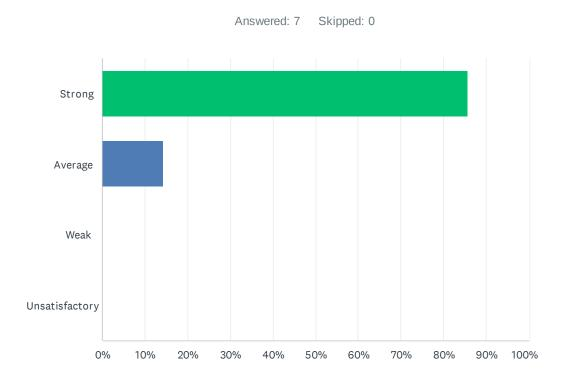
Q5 Site administration conducts classroom visits /ZOOM visits in the least disruptive manner and leaves timely feedback (within 24 hours).



ANSWER CHOICES	RESPONSES	
Strong	100.00%	7
Average	0.00%	0
Weak	0.00%	0
Unsatisfactory	0.00%	0
TOTAL		7

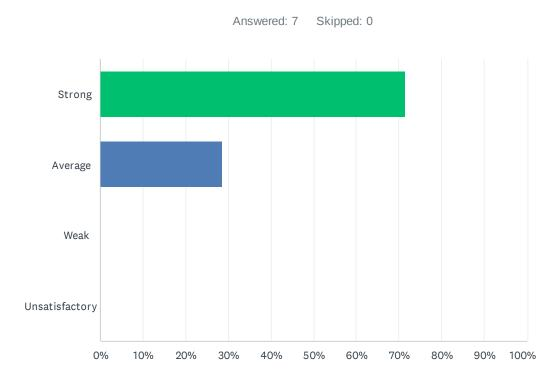
#	COMMENT:	DATE
	There are no responses.	

Q6 Site administration follows the contract and respects personal rights.



ANSWER CHOICES	RESPONSES	
Strong	85.71%	6
Average	14.29%	1
Weak	0.00%	0
Unsatisfactory	0.00%	0
TOTAL		7

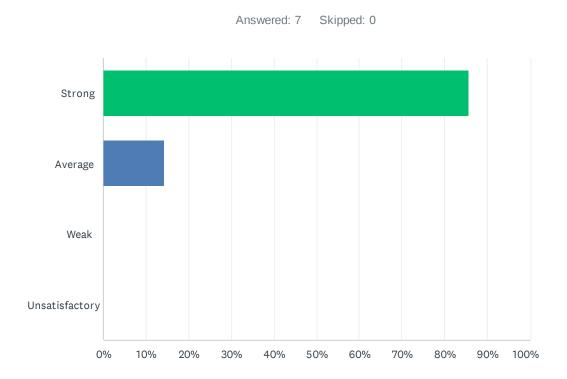
Q7 Administration utilizes staff according to their job description (ie. Coaches, APL's, Specialists & Staff).



ANSWER CHOICES	RESPONSES	
Strong	71.43%	5
Average	28.57%	2
Weak	0.00%	0
Unsatisfactory	0.00%	0
TOTAL		7

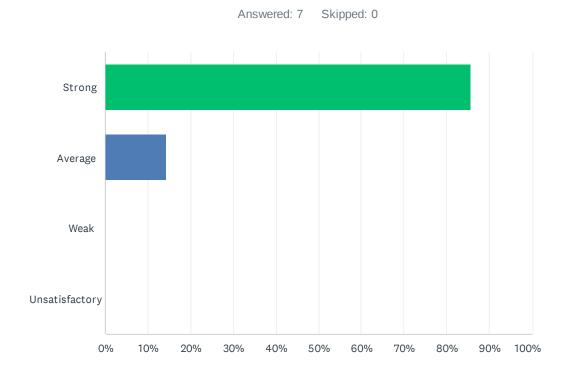
#	COMMENT	DATE
	There are no responses.	

Q8 Administration maintains open communication with staff, parents, and students.



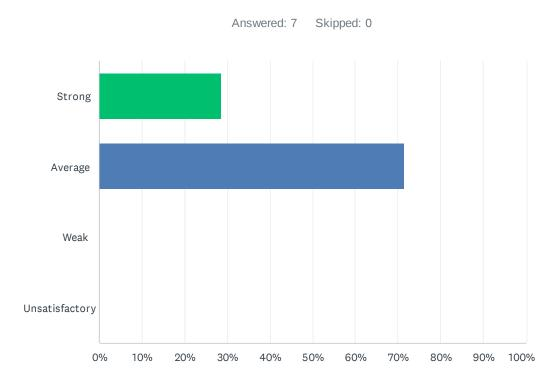
ANSWER CHOICES	RESPONSES	
Strong	85.71%	6
Average	14.29%	1
Weak	0.00%	0
Unsatisfactory	0.00%	0
TOTAL		7

Q9 Administration supports staff against attacks and criticism from parents.



ANSWER CHOICES	RESPONSES	
Strong	85.71%	6
Average	14.29%	1
Weak	0.00%	0
Unsatisfactory	0.00%	0
TOTAL		7

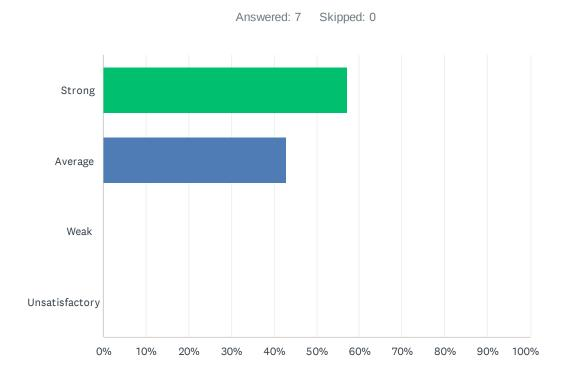
Q10 Site administration treats all teachers equally; there is no preferential treatment.



ANSWER CHOICES	RESPONSES	
Strong	28.57%	2
Average	71.43%	5
Weak	0.00%	0
Unsatisfactory	0.00%	0
TOTAL		7

#	COMMENT	DATE
1	Very Professional	2/8/2022 9:50 PM

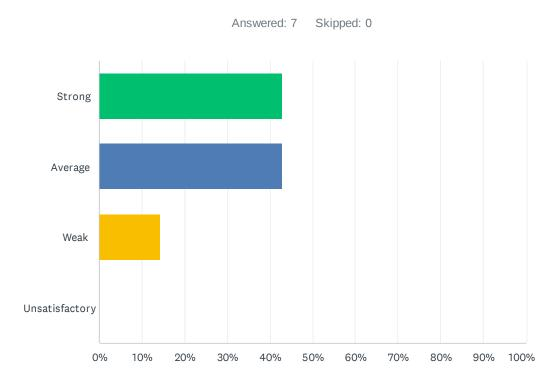
Q11 Administration supports classroom discipline procedures and follows District discipline guidelines.



ANSWER CHOICES	RESPONSES	
Strong	57.14%	4
Average	42.86%	3
Weak	0.00%	0
Unsatisfactory	0.00%	0
TOTAL		7

#	COMMENTS	DATE
	There are no responses.	

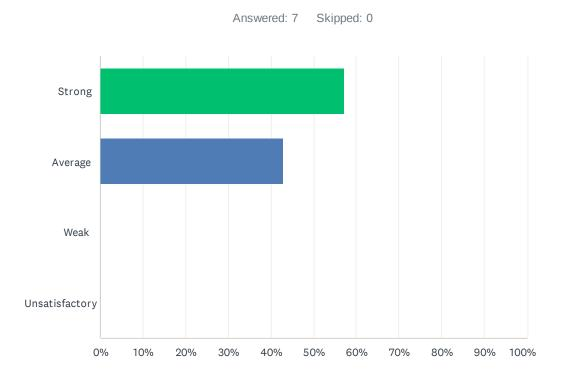
Q12 The administration has been supportive and minimized additional stress.



Strong 42.86% Average 42.86%	3
Average 42.86%	
	3
Weak 14.29%	1
Unsatisfactory 0.00%	0
TOTAL	7

#	COMMENT	DATE
	There are no responses.	

Q13 Administration has communicated expectations and information during the COVID pandemic.



ANSWER CHOICES	RESPONSES	
Strong	57.14%	4
Average	42.86%	3
Weak	0.00%	0
Unsatisfactory	0.00%	0
TOTAL		7

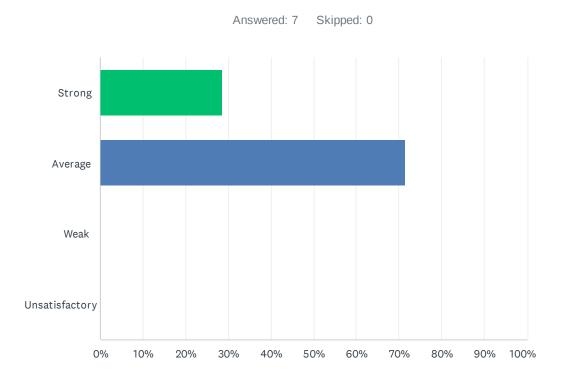
#	COMMENT	DATE
	There are no responses.	

Q14 Does your administrator impact the working conditions, positively or negatively, at your worksite?

Answered: 6 Skipped: 1

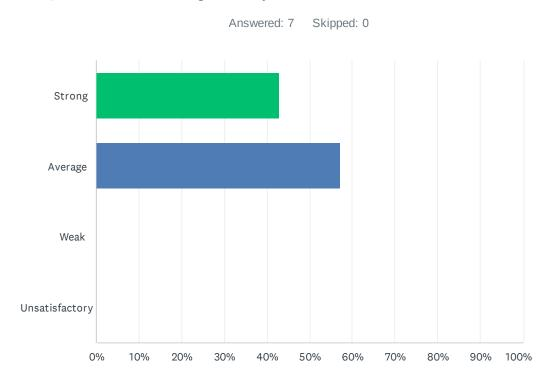
#	RESPONSES	DATE
1	Positively	2/18/2022 2:53 PM
2	positively	2/18/2022 12:18 PM
3	Positively	2/9/2022 11:17 AM
4	Positively, Casa Loma is a wonderful site to work at.	2/8/2022 9:50 PM
5	Positively	2/8/2022 8:34 PM
6	positively	1/26/2022 8:38 AM

Q15 Site staff is involved in setting school policies and budgetary priorities.



ANSWER CHOICES	RESPONSES	
Strong	28.57%	2
Average	71.43%	5
Weak	0.00%	0
Unsatisfactory	0.00%	0
TOTAL		7

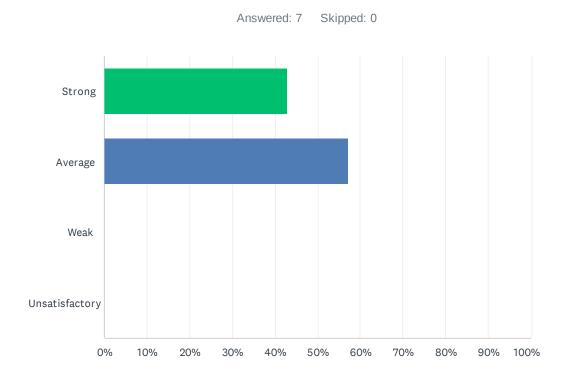
Q16 Site meetings are productive and not excessive.



ANSWER CHOICES	RESPONSES	
Strong	42.86%	3
Average	57.14%	4
Weak	0.00%	0
Unsatisfactory	0.00%	0
TOTAL		7

#	COMMENT	DATE
	There are no responses.	

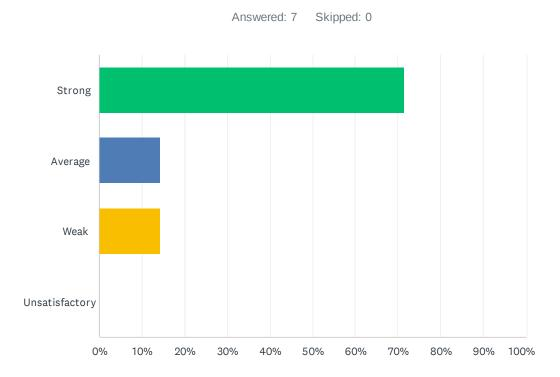
Q17 During Covid, meetings have not been excessive and have been productive.



ANSWER CHOICES	RESPONSES	
Strong	42.86%	3
Average	57.14%	4
Weak	0.00%	0
Unsatisfactory	0.00%	0
TOTAL		7

#	COMMENT	DATE
	There are no responses.	

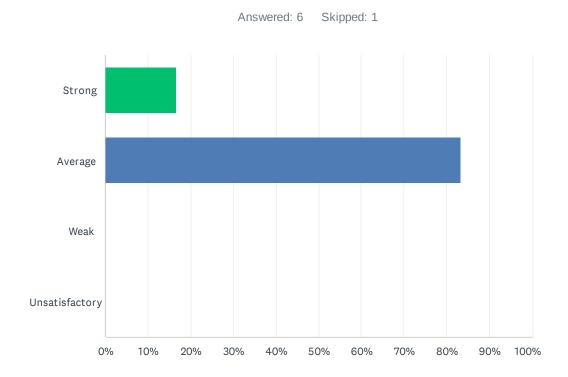
Q18 My site receives daily consecutive uninterrupted planning/preparation time. (30 minutes / 40 minutes)



ANSWER CHOICES	RESPONSES	
Strong	71.43%	5
Average	14.29%	1
Weak	14.29%	1
Unsatisfactory	0.00%	0
TOTAL		7

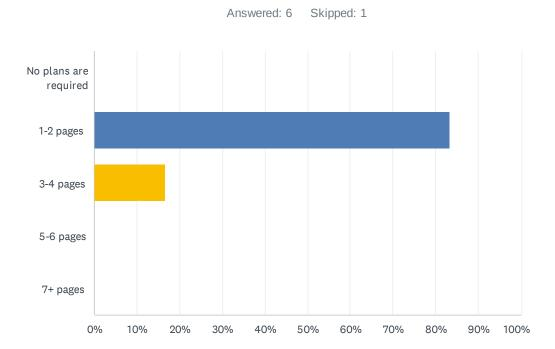
#	COMMENT	DATE
1	Beyond site admin control. School days really just need to be shorter in order to have adequate uninterrupted planning/ preparation time.	2/8/2022 8:22 PM

Q19 Staff is given time to input district required data (ie. Benchmarks, Dibels, CFAs, Report Cards, etc).



ANSWER CHOICES	RESPONSES	
Strong	16.67%	1
Average	83.33%	5
Weak	0.00%	0
Unsatisfactory	0.00%	0
TOTAL		6

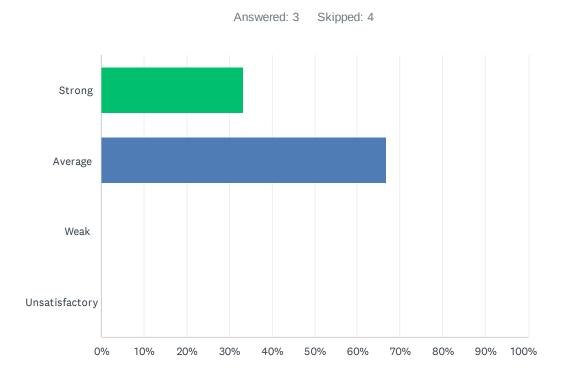
Q20 Teachers are required to submit complete, but not excessively lengthy lesson plans.



ANSWER CHOICES	RESPONSES	
No plans are required	0.00%	0
1-2 pages	83.33%	5
3-4 pages	16.67%	1
5-6 pages	0.00%	0
7+ pages	0.00%	0
TOTAL		6

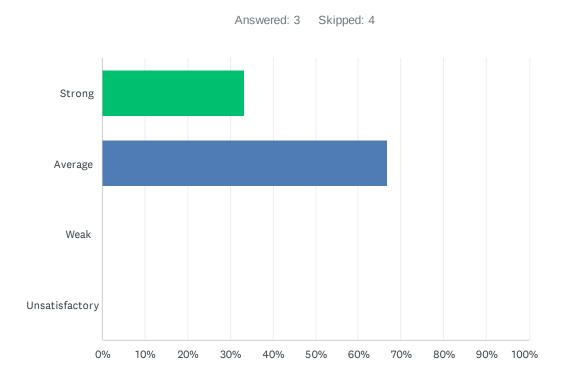
#	COMMENT	DATE
1	page limit is not specific; only required every few weeks (each week is a different grade)	2/18/2022 2:55 PM
2	No page requirement	2/8/2022 8:22 PM

Q21 The Special Education Department is assisting you with your questions, problems, and concerns.



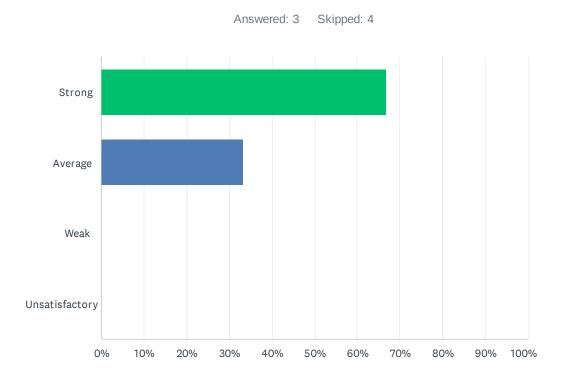
ANSWER CHOICES	RESPONSES	
Strong	33.33%	1
Average	66.67%	2
Weak	0.00%	0
Unsatisfactory	0.00%	0
TOTAL		3

Q22 Special Education class size is balanced within each program to ensure student safety and individualized instruction.



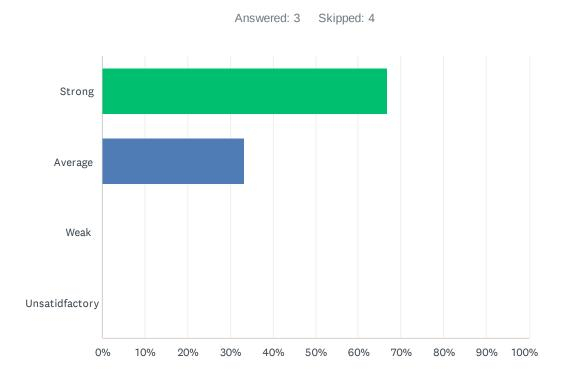
ANSWER CHOICES	RESPONSES	
Strong	33.33%	1
Average	66.67%	2
Weak	0.00%	0
Unsatisfactory	0.00%	0
TOTAL		3

Q23 Special education teachers have opportunities to participate in school-based, content area staff development.



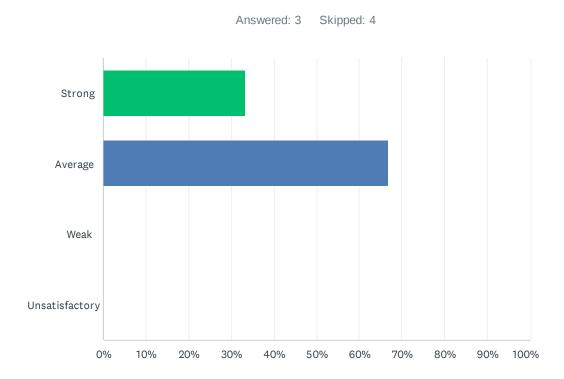
ANSWER CHOICES	RESPONSES	
Strong	66.67%	2
Average	33.33%	1
Weak	0.00%	0
Unsatisfactory	0.00%	0
TOTAL		3

Q24 Special education teachers have access to ALL instructional resources provided to general education teachers.



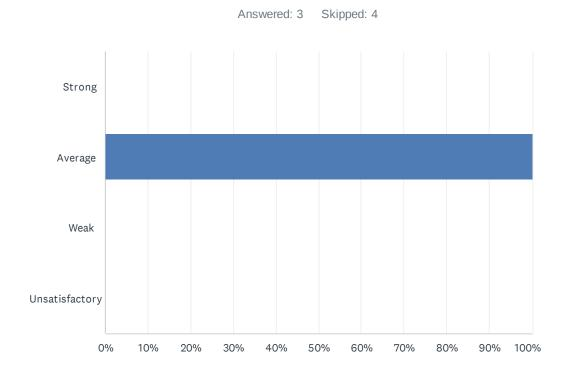
ANSWER CHOICES	RESPONSES	
Strong	66.67%	2
Average	33.33%	1
Weak	0.00%	0
Unsatidfactory	0.00%	0
TOTAL		3

Q25 Special education teachers are adequately trained in the administration of state assessments and District IEP's.



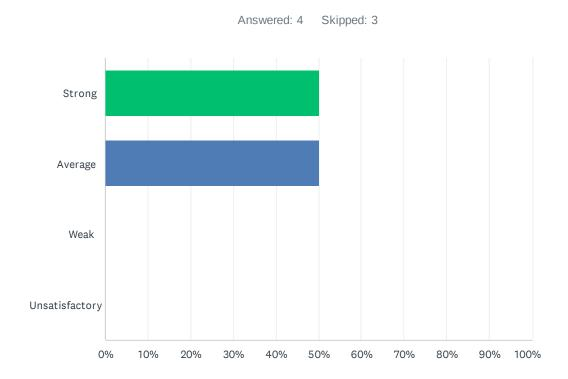
ANSWER CHOICES	RESPONSES	
Strong	33.33%	1
Average	66.67%	2
Weak	0.00%	0
Unsatisfactory	0.00%	0
TOTAL		3

Q26 The site principal is accessible to discuss special education issues.



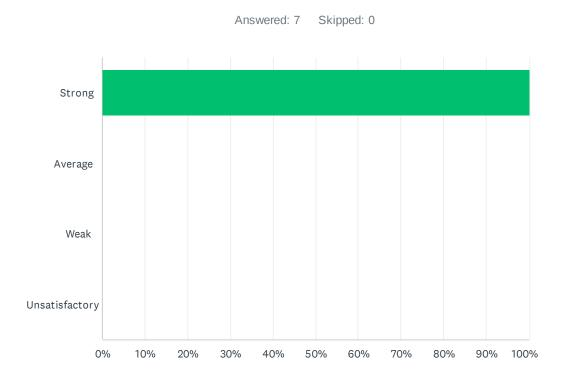
ANSWER CHOICES	RESPONSES	
Strong	0.00%	0
Average	100.00%	3
Weak	0.00%	0
Unsatisfactory	0.00%	0
TOTAL		3

Q27 The site principal promotes equal opportunities for all students to learn.



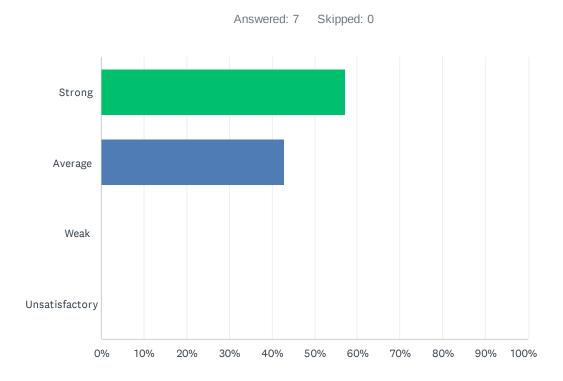
ANSWER CHOICES	RESPONSES	
Strong	50.00%	2
Average	50.00%	2
Weak	0.00%	0
Unsatisfactory	0.00%	0
TOTAL		4

Q28 Staff and students feel safe while attending online classes.



ANSWER (CHOICES	RESPONSES	
Strong		100.00%	7
Average		0.00%	0
Weak		0.00%	0
Unsatisfact	ory	0.00%	0
TOTAL			7
#	COMMENT		DATE
	There are no responses.		

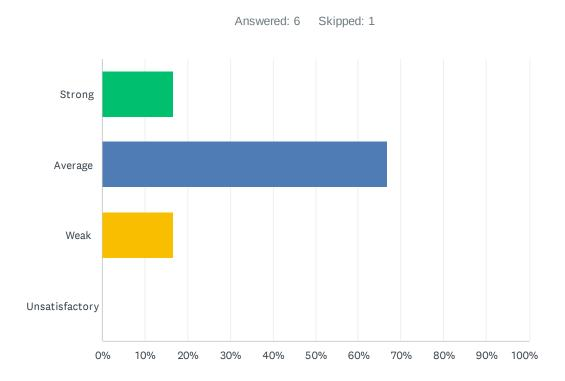
Q29 Administration has been helpful and supportive regarding student discipline during COVID.



ANSWER CHOICES	RESPONSES	
Strong	57.14%	4
Average	42.86%	3
Weak	0.00%	0
Unsatisfactory	0.00%	0
TOTAL		7

#	COMMENT	DATE
	There are no responses.	

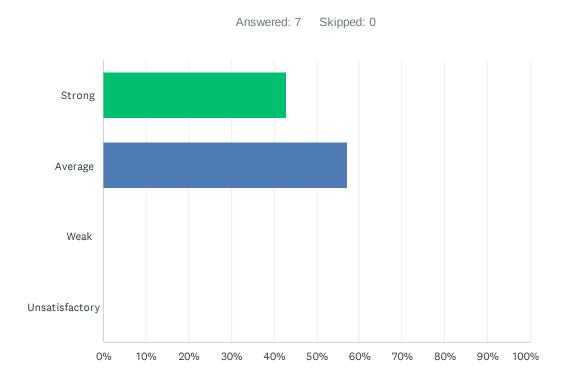
Q30 Teachers have been given or trained to use effective tools to improve online behavior.



ANSWER CHOICES	RESPONSES	
Strong	16.67%	1
Average	66.67%	4
Weak	16.67%	1
Unsatisfactory	0.00%	0
TOTAL		6

#	COMMENT	DATE
	There are no responses.	

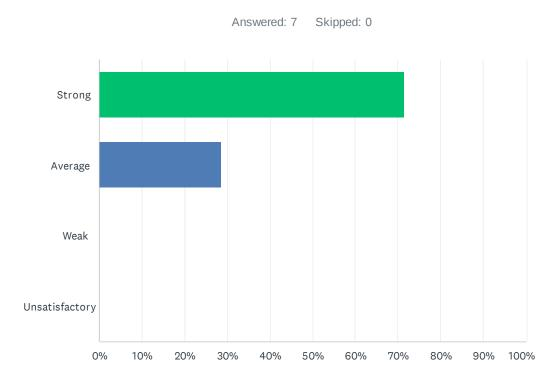
Q31 When ODR's (office disciplinary referral) are written, the teacher's word is valued and trusted.



ANSWER CHOICES	RESPONSES	
Strong	42.86%	3
Average	57.14%	4
Weak	0.00%	0
Unsatisfactory	0.00%	0
TOTAL		7

#	COMMENT	DATE
	There are no responses.	

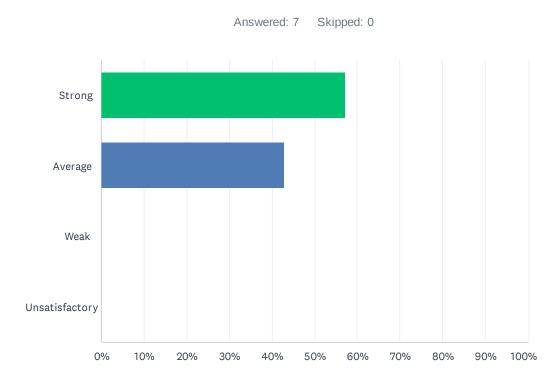
Q32 My site has a positive atmosphere.



ANSWER CHOICES	RESPONSES	
Strong	71.43%	5
Average	28.57%	2
Weak	0.00%	0
Unsatisfactory	0.00%	0
TOTAL		7

#	COMMENT	DATE
	There are no responses.	

Q33 I would recommend my site to other employees and prospective teachers.



ANSWER CHOICES	RESPONSES	
Strong	57.14%	4
Average	42.86%	3
Weak	0.00%	0
Unsatisfactory	0.00%	0
TOTAL		7

#	COMMENT	DATE
	There are no responses.	