

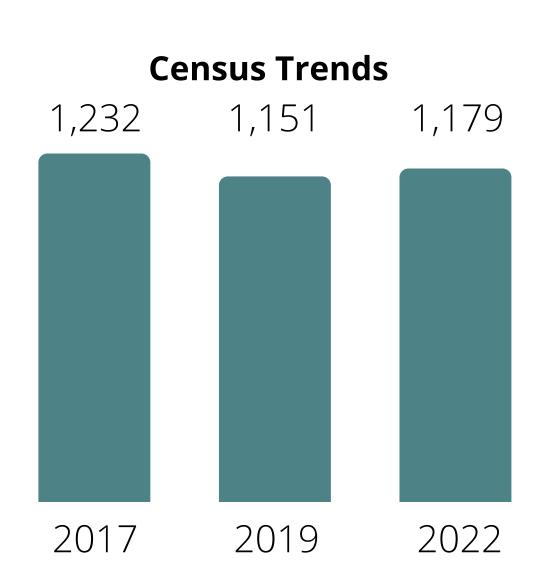
# SOLANO COUNTY


Homeless Census & Survey 2022 Executive Summary



The Point-In-Time Count is a national initiative to quantify the extent of homelessness and to gather details on the characteristics of people experiencing homelessness.

The 2022 Solano County Point-in-Time Count was a community-wide effort conducted on February 23rd. For this snapshot in time, it is estimated that there were 1,179 people either in shelters or living on the streets of Solano County.





Age	
<b>Under 18</b> 16 (2.5%)	<b>18-24</b> 21 (3.2%)
25-34	35-44
134 (20.7%)	203 (31.4%)
45-54	55+
131 (20.2%)	142 (22%)

Unsheltered 920 (78%) 🛕 👗 👗



**Sheltered 259 (22%)** 





## **Length of Time Experiencing Homelessness**

<1 year 1-2 years 2-3 years 3+ years 73% 12%

8%

6%



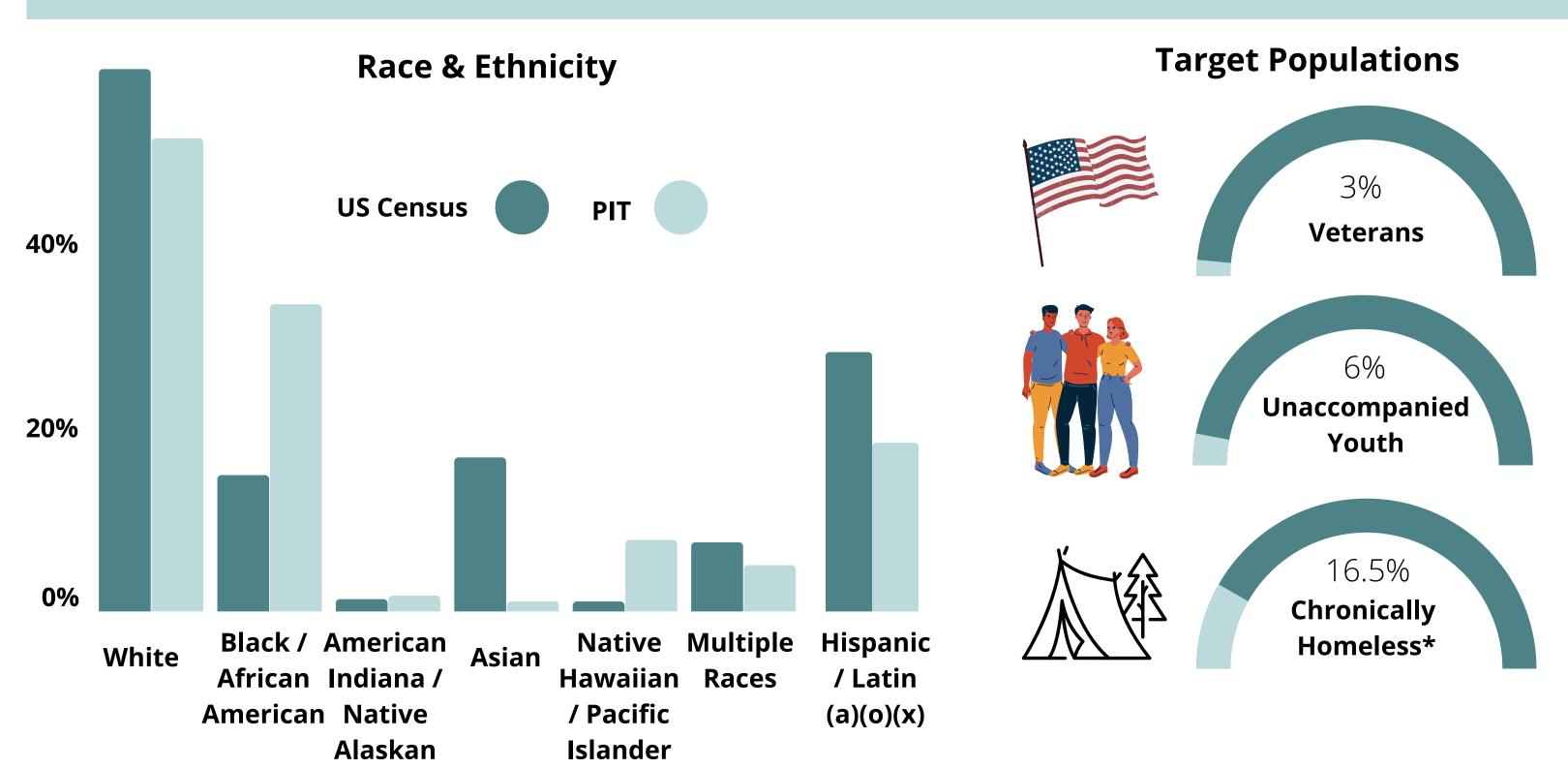
## **Length of Time Living in Solano County**

<1 year 1-2 years 2-3 years 3+ years

29% 61%

7%

3%



## **Event leading to** homelessness. Ton resnonses+

nomelessiless. Top responses				
Lost job/ Reduced	Eviction	Physical or mental health		
work hours 15%	12%	related 12%		
Divorce/ break up	Asked to leave by friend/family	Alcohol or drug use		
7%	6%	6%		





## **Was The Primary Event That Led To Homelessness Related to COVID-19 or** a California Wildfire or neither?

Covid-19	Wildfire	
9%	2%	

## **Self-Reported Health**

Current health conditions that may affect the housing stability or employment of those experiencing homelessness



**Mental Health** Issues

22%



Alcohol/ **Drug Use** 

21%



Chronic Health issues

16%



**Physical** disability

14%



**HIV/Aids** related illness

1%



**Developmental** 

5%

#### **Overall disability conditions**

of survey respondents **37%** reported having at least one disabling condition

A disabling condition is defined by HUD as a developmental disability, HIV/AIDS, or a long-term physical or mental impairment that impacts a person's ability to live independently but could be improved with the stable housing.

## Where did you sleep Last night: Top responses+

**Encampment** 

44%

Vehicle / Boat / **RV** 

23%

**Park** 

6%

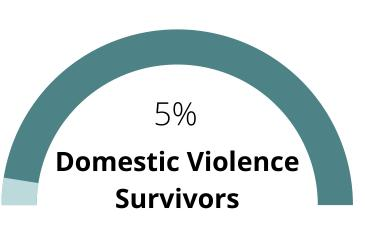
**Under Bridge/ Overpass** 

5%

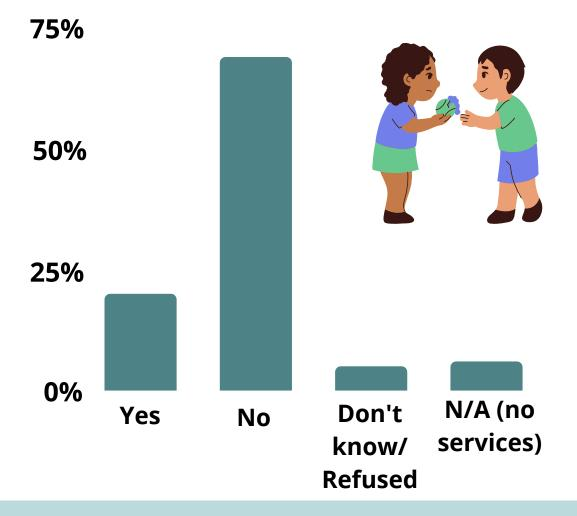
Street or Sidewalk 18%

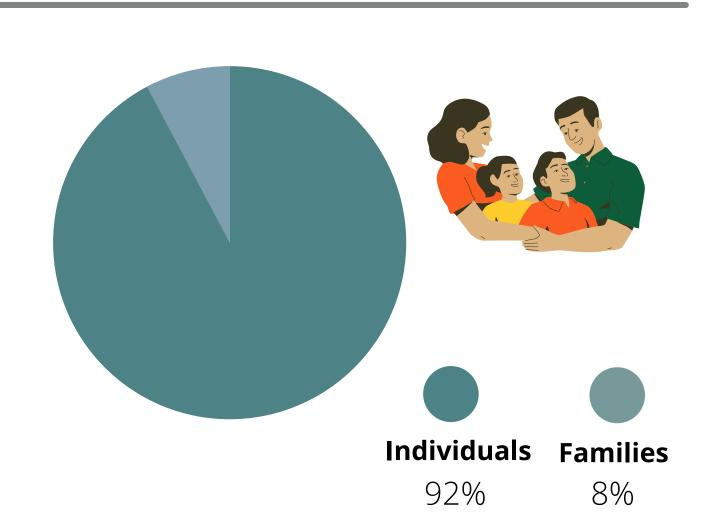
**Abandoned** Building

1%



Have you been treated with less courtesy or respect by homeless outreach or shelter services staff because of your race or ethnicity this past year





#### **CHRONICALLY HOMELESS\***

An individual with one or more disabling conditions or a familiy with a head of household with a disabling condition who:

- Has been continuously homeless for 1 year or more and/or;
- Has experienced 4 or more episodes of homelessness within the past 3 years
- ^ Multiple response question, results may not add up to 100%
- + Only displaying top responses

Note: Some percentages have been rounded so total percentage will equal 100%