

CAR PARK

VEK MNH1 / VEK MNH2 Induction loop detector for vehicle detection




FEATURES

- → New design
- → Single or double channel variants
- → USB interface for using modern diagnostic and service software
- → New hardware platform for higher detection speed and flexibility
- → Automatic calibration when switching on or resetting
- → Connections via plug-in multi-coloured screw terminals
- → Mode 'direction indication' for VEK MNH2
- → Fine adjustment of sensitivity and functions via software
- → Adjustments for relay operation pulse & presence



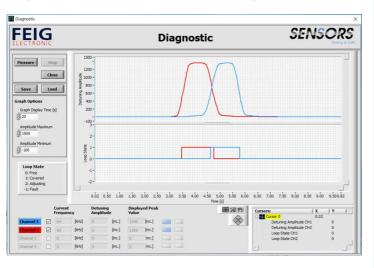






ACCESSORIES

Diagnostic and Service Software (free of charge)



TECHNICAL DATA VEK MNH1 / VEK MNH2

Dimensions (W x H x D) 22.5 x 79 x 81 mm (without terminals)
Housing ABS Plastic, DIN rail mounting
Power supply 10-30 VDC or 10-26 V AC ,

max. 2W (SELV)

Inductance range 20-700 µH
Operating frequency 30-130 kHz

Sensitivity range $0.02 \% - 1.3 \% \Delta f/f (4 steps)$

Loop lead-in max. 200 m

Signal outputs

VEK MNH2

VEK MNH1 1 presence relay with SPCO contact

(signal output invertible),

1 pulse relay with SPCO contact

(signal output invertible)

1 relay per channel for VEK MNH2

Switching power max. 60W / 125 VA Switching voltage max. 48 V (AC/DC)

Switching current max. 2 A

Temperature range -37°C up to 70°C

ORDER DESCRIPTIONS

VEK MNH1 Traffic detector (1-channel),

10-30 VDC or 10-26 V AC

VEK MNH2 Traffic detector (2-channel),

10-30 VDC or 10-26 V AC

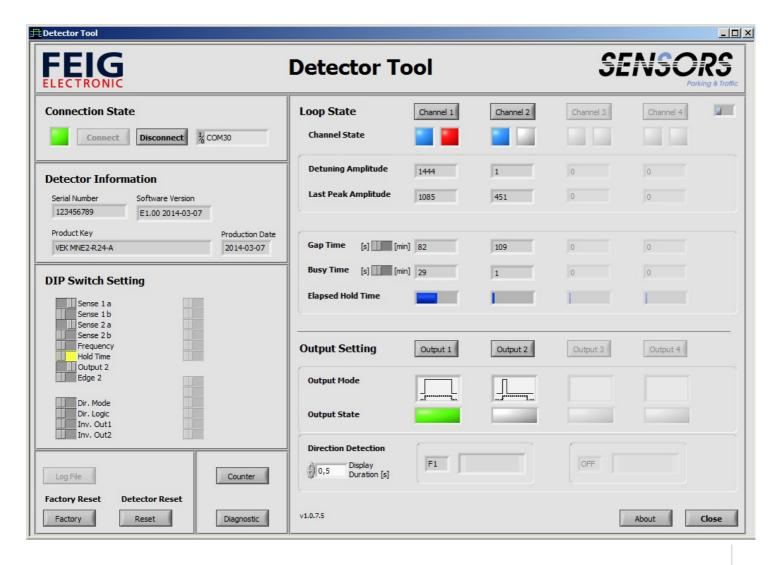
FEIG ELECTRONIC reserves the right to change specification without notice at any time.

State of information: Preliminary data - March 2020





Diagnostic and Service Software



The USB interface of the detector allows connection to a PC, notebook or Tablet PC. With the help of a diagnostic and service software, the existing configuration of the device can be shown and conveniently changed directly on site.

The software shows the following main parameters:

- COM port connection
- Serial number & software version of the detector
- · Position of the DIP switches as well as possible changes by the software
- Information about the loop status (detuning values of the loops, maximum value of the last loop occupancy etc.)
- Output settings (e.g. pulse duration)

Detuning values can be shown using a diagram over time. They can be stored, commented and sent to customers or colleagues. The diagnostic and service software is provided for customers of VEK MNH1 and VEK MNH2 free of charge.

FEIG ELECTRONIC reserves the right to change specification without notice at any time.

State of information: Preliminary data - January 2020

