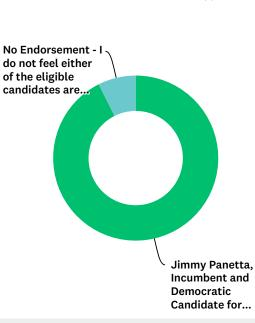
Q1 Member Information

Answered: 28 Skipped: 0

| ANSWER CHOICES | RESPONSES | |
|-----------------|-----------|----|
| Name | 100.00% | 28 |
| Company | 0.00% | 0 |
| Address | 0.00% | 0 |
| Address 2 | 0.00% | 0 |
| City/Town | 100.00% | 28 |
| State/Province | 96.43% | 27 |
| ZIP/Postal Code | 0.00% | 0 |
| Country | 0.00% | 0 |
| Email Address | 92.86% | 26 |
| Phone Number | 85.71% | 24 |

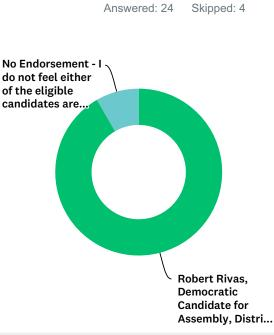
Q2 As a GLBT Alliance Member, I want to endorse as follows in the race for U.S. Congress, CA District 20:

Answered: 27 Skipped: 1




| ANSWER CHOICES | RESPONSES | |
|--|-----------|----|
| Jimmy Panetta, Incumbent and Democratic Candidate for Congress, District 20 | 92.59% | 25 |
| Doug Deitch, Democratic Candidate for Congress, District 20 | 0.00% | 0 |
| Dual Endorsement - I feel both eligible candidates are equally worthy of endorsement | 0.00% | 0 |
| No Endorsement - I do not feel either of the eligible candidates are worthy of endorsement | 7.41% | 2 |
| TOTAL | | 27 |

Q3 As a GLBT Alliance Member, I want to endorse as follows in the race for CA State Assembly, District 30:



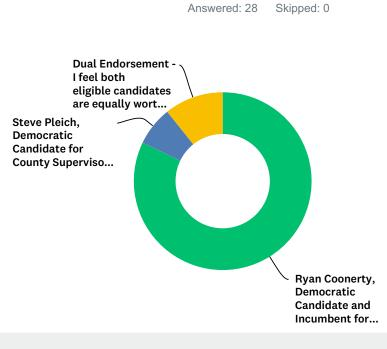
| ANSWER CHOICES | RESPONSES | |
|--|-----------|----|
| Robert Rivas, Democratic Candidate for Assembly, District 30 | 91.67% | 22 |
| Neil Kitchens, Republican Candidate for Assembly, District 30 | 0.00% | 0 |
| Dual Endorsement - I feel both eligible candidates are equally worthy of endorsement | 0.00% | 0 |
| No Endorsement - I do not feel either of the eligible candidates are worthy of endorsement | 8.33% | 2 |
| TOTAL | | 24 |

Q4 As a GLBT Alliance Member, I want to endorse as follows in the race for CA State Assembly, District 29:



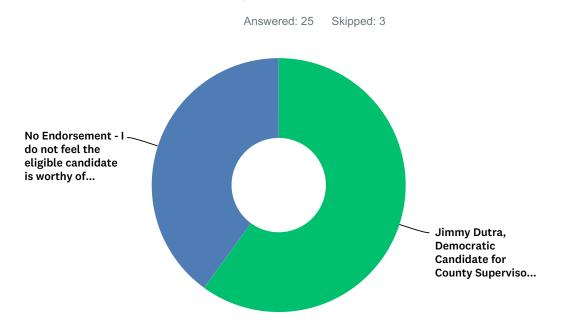
| ANSWER CHOICES | RESPONSES | |
|--|-----------|----|
| Mark Stone, Democratic Candidate and Incumbent for Assembly, District 29 | 100.00% | 28 |
| No Endorsement - I do not feel the eligible candidate is worthy of endorsement | 0.00% | 0 |
| TOTAL | | 28 |

Q5 As a GLBT Alliance Member, I want to endorse as follows in the race for County Supervisor, District 3:



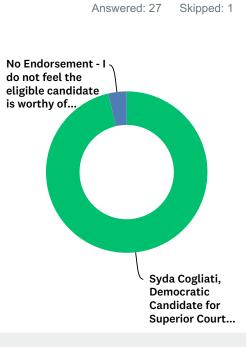
| ANSWER CHOICES | RESPONSES | |
|--|-----------|----|
| Ryan Coonerty, Democratic Candidate and Incumbent for County Supervisor, District 3 | 82.14% | 23 |
| Steve Pleich, Democratic Candidate for County Supervisor, District 3 | 7.14% | 2 |
| Dual Endorsement - I feel both eligible candidates are equally worthy of endorsement | 10.71% | 3 |
| No Endorsement - I do not feel either of the eligible candidates are worthy of endorsement | 0.00% | 0 |
| TOTAL | | 28 |

Q6 As a GLBT Alliance Member, I want to endorse as follows in the race for County Supervisor, District 4:



| ANSWER CHOICES | RESPONSES | |
|--|-----------|----|
| Jimmy Dutra, Democratic Candidate for County Supervisor, District 4 | 60.00% | 15 |
| No Endorsement - I do not feel the eligible candidate is worthy of endorsement | 40.00% | 10 |
| TOTAL | | 25 |

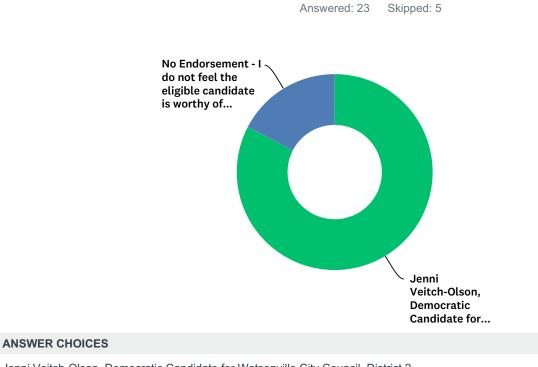
Q7 As a GLBT Alliance Member, I want to endorse as follows in the race for Superior Court Judge, District C:



| ANSWER CHOICES | RESPONSES | |
|--|-----------|----|
| Syda Cogliati, Democratic Candidate for Superior Court Judge, District C | 96.30% | 26 |
| No Endorsement - I do not feel the eligible candidate is worthy of endorsement | 3.70% | 1 |
| TOTAL | | 27 |

RESPONSES

Q8 As a GLBT Alliance Member, I want to endorse as follows in the race for Watsonville City Council Special Election, District 2:



| Jenni Veitch-Olson, Democratic Candidate for Watsonville City Council, District 2 | 82.61% | 19 |
|---|--------|----|
| No Endorsement - I do not feel the eligible candidate is worthy of endorsement | 17.39% | 4 |
| TOTAL | | 23 |