Student's


First Reading Book

Teach Your Child To Read With Fun & Easy Lessons!





5-MINUTE LESSONS
SIGNATURE PAGE DESIGN



NO COLOR-AVOIDS DISTRACTION

Student's

First Reading Book

Fun, Easy, Inexpensive, and Systematic!

Copyright © 2012, 2016, 2017, 2020 by N. J. DeCandia, BSME, CPA, BBA; Rita D. Newman, BS Early Childhood Education, and its licensors. All rights reserved.

ISBN-10: 1475219784

ISBN-13: 978-1475219784

Authors' biographies: Nick has a BSME from the University of Notre Dame. He's a CPA, with a second Bachelor's degree in Finance/Accounting - from the University of New Mexico. Nick became a nationally published author back in 2001, with "The New Face of the IRS" published in the January 2001 issue of Strategic Finance magazine.

Rita D. Newman has a Bachelor's of Science degree in Early Childhood Education, taught Kindergarten for a few years, and directed a very successful preschool for 23 years.

Printed in the United States of America. 1 2 3 4 ACS 12 16 17 20

One month into Kindergarten, Nick's daughter [Rita's granddaughter] came to him and said, "I want to learn to read!" After a couple of purchases, he was surprised how little one book had in it, and how difficult another was making it. So, he asked a friend of his [a former Pre-School Director] - whose son was reading on a 2nd Grade level - the year before in his daughter's preschool class, how she taught her son to read. She said, "With 3-letter words!" Nick and his daughter also had a letter-sound tape in the car, at that time. Well, by the powers that be, it dawned on him that if his daughter knew three letter-sounds, she'd likely be able to read a three letter word. So, he started putting pages together, and it worked like a charm. "My Child's First Reading Book" was born and, it really was my child's first reading book! -N.J. DeCandia, Author & Founder, Den Publishing Company.

Dedication: this book is dedicated to Nick's daughter (Rita's granddaughter), with acknowledgment and thanks to the following early childhood education professionals: Swarupa Watlington, Wendy George, Cindy Rossner, Dale Dickey & Sue Lamier.

Disclaimer: this book is not a substitute for adult supervision, nor do we guarantee results.

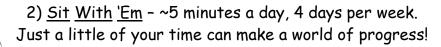
Den's Evolution of Content and Titles: as mentioned above, the original title was "My Child's First Reading Book" (MCFRB) - because it really was my child's first reading book. However, my mom - contributing author Rita - saw that it worked for more than just her granddaughter, when she started selling it at her preschool. So, she suggested a title change. That's when "First Reading Book" (FRB) aka "Student's First Reading Book" took hold. After some time, we realized we could give students more help on the reading pages, by hyphenating the 3-letter words in addition to the whole word. That's when "The Phonics Reading Book" (TPRB) was born. Note: we still maintain MCFRB and FRB as "whole language" reading pages. Finally, when Nick started working with his church's pre-Kindergarten program, he decided to develop instruction to include the alphabet, which is a pre-requisite of MCFRB, FRB & TPRB. Hence, "The Alphabet Book" (TAB) was born! Note: TAB includes "pre-phonics" lessons (aka: phonemic or sound awareness lessons).

Den Publishing Company www.DenPublishing.com Orlando, Florida



"Quick Start" Instructions

1) <u>Alphabet Knowledge</u> - Does your student know the alphabet? If not => flash cards, first (Appendix A or The Alphabet Book).



- 3) <u>Don't Skip Around</u> The lessons are short, but are in a very specific order.
- 4) Reading Pages (bat, cat...) Point & demonstrate individual & combined sounds (b-a-t; bat). Have student do the same.
- 5) <u>Review Pages</u> Don't skip these. With rhyming and page design, this is where putting those sounds together really starts to jell!
 - 6) Review start each new day with a brief review, and if you feel they're up to it, cover the picture on a Reading page(s).
- 7) <u>Keep It Fun</u> "high fives" for progress made, and use coloring pages to balance learning with fun!

Notes: (1) ample review is going to be needed, as learning to read is a kin to us adults learning a new language; and getting over the newness of each letter having a sound & how to put those sounds together - may not happen the very first time through Chapter 1. Remember: any progress is our friend.

Discouragement is the enemy; (2) don't be alarmed if your child doesn't know one or more of the words / pictures.

This will be part of the learning experience, as well!

"The National Reading Panel's analysis made it clear that the best approach to reading instruction is one that incorporates:

*Explicit instruction in phonemic [sound] awareness

*Systematic phonics instruction.".



National Reading Panel. National Institutes of Health. National Institute of Child Health and Human Development. http://www.nichd.nih.gov/research/supported/Pages/nrp.aspx.

The National Reading Panel was tasked by Congress in 1997 to determine how children learn best to read. The panel reviewed thousands upon thousands of studies (all available research on teaching reading). The spent over two years analyzing - including holding open panel discussions.

Learning To Read = 2 Steps

- 1) Learning The Letter Sounds
- 2) Putting Those Sounds Together


Section 1 - Short Vowel Book Skills Teaches All the Letter Sounds (Except /q/) By The End Of Section 1, They Have the Tools to Read Short-Vowel Books.

Section 2 Teaches Them Long Vowels, Blends & Segmenting of Big Words
By The End Of Section 2, They Have the Tools to Read Any Beginning Book!

Signature Page Design

White on the outskirts helps focus attention - to the center of the page and the task at hand.

Large pictures and letters for the student.



Grayscale keeps interest level high, and provides coloring page.



Smaller prompt for the parent.

Parent prompt (suggested) - point and say,

"Apple starts with /a/ and sounds like "ah",

"apple - a - ah." Have your child repeat it - pointing.

Head for the coloring page, for both fun and to reinforce the lesson!

Table of Contents

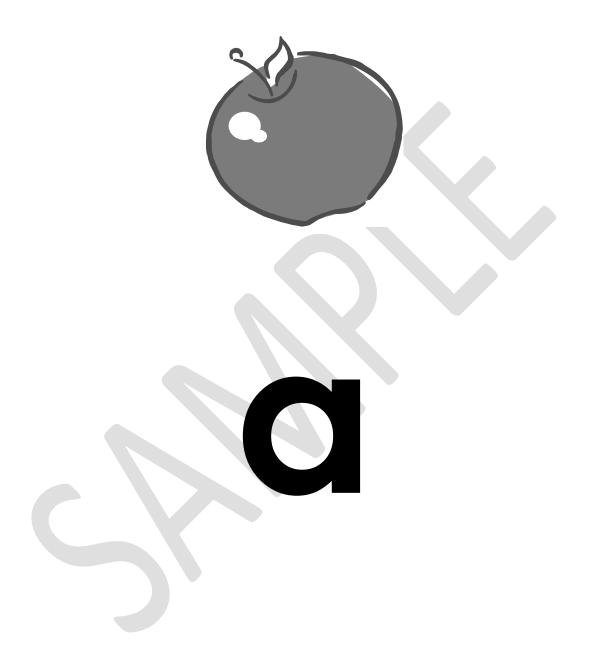
Quick Start Instructions	3	
SECTION 1: SHORT-VOWEL BOOK SKILLS		
Chapter 1 - Short Vowel /a/		
a - letter-sound	9	Lesson 1
b - letter-sound		Lesson 2
t - letter-sound		Lesson 3
b, a, t, /b-a-t/ review & reading page		Lesson 4
/b-a-t/, "bat" reading page		Lesson 5
c - letter-sound		Lesson 6
/c-a-t/, "cat" reading page		Lesson 7
h - letter-sound		Lesson 8
c, /c-a-t/, h, /h-a-t/ review & reading page		Lesson 9
/h-a-t/, "hat" reading page		Lesson 10
s - letter-sound		Lesson 11
/s-a-t/, "sat" reading page		Lesson 12
m - letter-sound		Lesson 13
/m-a-t/, "mat" reading page	35	Lesson 14
s, /s-a-t/, m, /m-a-t/ review & reading page		Lesson 15
short vowel /a/, review / assessment page		Lesson 16
Chapter 2 - Short Vowel /o/		2000011 10
e - letter-sound	41	Lesson 17
p - letter-sound	43	Lesson 18
n - letter-sound		Lesson 19
p, e, n, /p-e-n/ review & reading page		Lesson 20
/p-e-n/, "pen" reading page		Lesson 21
/t-e-n/, "ten" reading page	51	Lesson 22
/m-e-n/, "men" reading page		Lesson 23
/h-e-n/, "hen" reading page		Lesson 24
/m-e-n/, /t-e-n/ reading review page	57	Lesson 25
short vowel /e/, review / assessment page		Lesson 26
Chapter 3 - Short Vowel /i/	00	200001120
i - letter-sound	61	Lesson 27
/i-n/, "in" reading page		Lesson 28
/p-i-n/, "pin" reading page		Lesson 29
i, /i-n/, /p-i-n/ review & reading page	67	Lesson 30
w - letter-sound	69	Lesson 31
/w-i-n/, "win" reading page	71	Lesson 32
/b-i-n/, "bin" reading page	73	Lesson 33
w, /w-i-n/, /b-i-n/ review & reading page		Lesson 34
short vowel /i/, review / assessment page	77	Lesson 35
Chapter 4 - Short Vowel /o/	' '	L633011 3C
o - letter-sound	70	Lesson 36
/o-n/, "on" reading page		Lesson 37
		Lesson 38
/m-o-m/, "mom" reading page		Lesson 39
/h-o-p/, "hop" reading page/	87	Lesson 40
/m-o-p/, "mop" reading page/	89	Lesson 41
/p-o-p/, "pop" reading page/		Lesson 42
/D-0-D/, DOD 1-641114 DAUS	<i>3</i> i	LC33011 42

Table of Contents (continued)

SECTION 1: SHORT-VOWEL BOOK SKILLS (cont.)		
/h-o-p/, /m-o-p/, /p-o-p/ reading review page	93	Lesson 43
short vowel /o/, review / assessment page	95	Lesson 44
Chapter 5 - Short Vowel /u/		
u - letter-sound	97	Lesson 45
/u-p/, "up" reading page	99	Lesson 46
/c-u-p/, "cup" reading page	101	Lesson 47
u, /u-p/, /c-u-p/ review & reading page	103	Lesson 48
/p-u-p/, "pup" reading page	105	Lesson 49
g - letter-sound	107	Lesson 50
/g-u-m/, "gum" reading page		Lesson 51
/p-u-p/, g, /g-u-m/ reading & review page	. 111	Lesson 52
short vowel /u/, review / assessment page	113	Lesson 53
Chapter 6 - More Consonants		
x - letter-sound	115	Lesson 54
/a-x/, "ax" reading page	117	Lesson 55
phrase reading page ("sit on mat")		Lesson 56
phrase reading page ("pin hat on mom")	. 121	Lesson 57
/o-x/, "ox" reading page	123	Lesson 58
x, /a-x/, /o-x/ review & reading page	125	Lesson 59
d - letter-sound		Lesson 60
/d-a-d/, "dad" reading page	129	Lesson 61
f - letter-sound		Lesson 62
d, /d-a-d/, f review & reading page	133	Lesson 63
/f-a-n/, "fan" reading page	135	Lesson 64
v - letter-sound		Lesson 65
/v-a-n/, "van" reading page	139	Lesson 66
/f-a-n/, v, /v-a-n/ reading & review page	141	Lesson 67
chapter 6, review / assessment page	143	Lesson 68
Chapter 7 - Last of the Consonants		
j - letter-sound	145	Lesson 69
/j-e-t/, "jet" reading page	147	Lesson 70
k - letter-sound		Lesson 71
j, /j-e-t/, k review & reading page	151	Lesson 72
/k-i-t/, "kit" reading page		Lesson 73
r - letter-sound	. 155	Lesson 74
/r-u-n/, "run" reading page	. 157	Lesson 75
/k-i-t/, r, /r-u-n/ reading & review page	159	Lesson 76
I - letter-sound	. 161	Lesson 77
/l-i-d/, "lid" reading page	163	Lesson 78
y - letter-sound		Lesson 79
I, /I-i-d/, y review & reading page	167	Lesson 80
/y-e-s/, "yes" reading page		Lesson 81
z - letter-sound	171	Lesson 82
/z-i-p/, "zip" reading page	173	Lesson 83
/y-e-s/, z, /z-i-p/ reading & review page		Lesson 84
chapter 7, review / assessment page	177	Lesson 85
Congratulations – You Can Read Short-Vowel Books!	179	

SECTION 2: LONG VOWELS & BLENDS

Chapter 1 - Long Vowels	
Long Vowel /a/ Lesson	181
Long Vowel /i/ Lesson	183
Long Vowel /o/ Lesson	185
Long Vowel /u/ Lesson	187
Chapter 2 - Consonant Blends (/st/, /nd/, /wh/, /ck/, /ll/)	_
/st/ Blend Lesson	189
/nd/ Blend Lesson	191
/wh/ Blend Lesson	193
/ck/ Blend Lesson	195
/II/ Blend Lesson	197
Chapter 3 - Consonant Blends (/sh/, /ch/, /th/, /ng/)	
/sh/ Blend Lesson	199
/ch/ Blend Lesson	201
/th/ Blend Lesson	203
/ng/ Blend Lesson	205
Chapter 4 - Vowel Blends (/oa/, /ee/, /ea/, /oo/)	200
/oa/ Vowel Team Lesson	207
/ee/ Vowel Team Lesson	
/ea/ Vowel Team Lesson	211
/oo/ Vowel Team Lesson	213
Chapter 5 - Mixed Blends (/oy/, ow/ou, /aw/)	213
	215
/oy/ Blend Lesson/ow/ Blend Lesson	217
/ou/ Bland Lesson	219
/aw/ Blend Lesson	221
Chapter 6 - Mixed Blends (/ar/, /er/, /or/, /ew/)	000
/ar/ Blend Lesson	223
/er/ Blend Lesson	225
/or/ Blend Lesson	227
/ew/ Blend Lesson	229
Chapter 7 - Other Blends (/ay/, soft-c, /qu/)	004
/ay/ Blend Lesson	231
soft-c Blend Lesson	233
/qu/ Blend Lesson	235
Chapter 8 - Sight Words & Punctuation	
"is" & "the" Sight Words Lesson	237
"of" & "you" Sight Words Lesson	
"to" & "my" Sight Words Lesson	
"are" & "do" Sight Words Lesson	
"she" & "does" Sight Words Lesson	
Punctuation Lesson	247
Chapter 9 - Segmenting	
"rab-bit" Segmenting Lesson	
"ti-ger" Segmenting Lesson	250
"ze-bra" Segmenting Lesson	252
"sn-ake" Segmenting Lesson	
"sh-ark" Segmenting Lesson	
"sk-unk" Segmenting Lesson	
"dra-gon" Segmenting Lesson	




Parent prompt (suggested) - point and say,

"Apple starts with /a/ and sounds like "ah",

"apple - a - ah." Have your child repeat it - pointing.

Head for the coloring page, for both fun and to reinforce the lesson!



Parent prompt (suggested) - point and say,

"Balloon starts with /b/ and sounds like "buh",

"balloon - b - buh." Have your child repeat it - pointing.

Head for the coloring page, for both fun and to reinforce the lesson!






Parent prompt (suggested) - point and say,


"Table starts with /t/ and sounds like "tih",

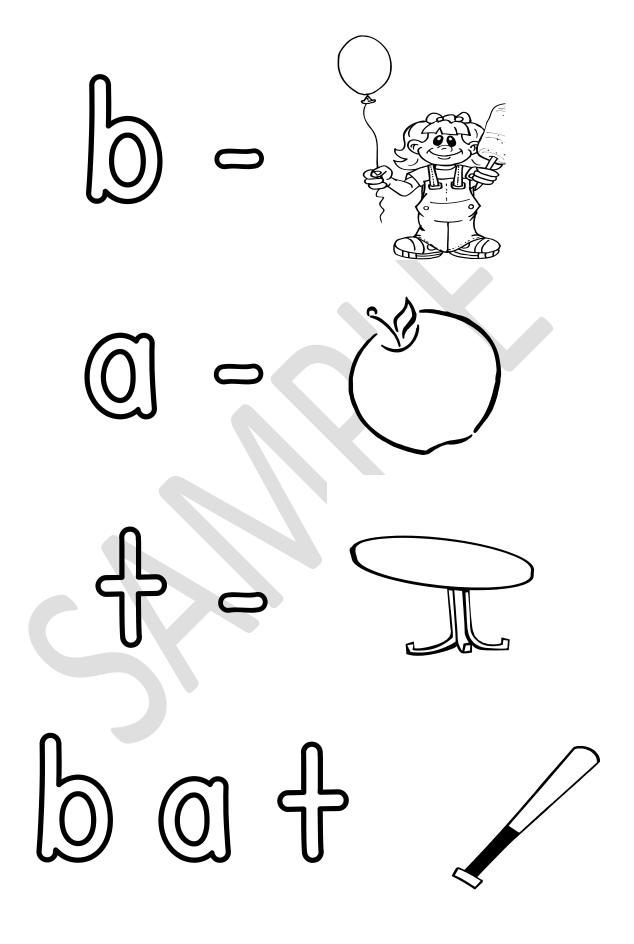
"table - t - tih." Have your child repeat it - pointing.

Head for the coloring page, for both fun and to reinforce the lesson!









INDEX

Quick Start Instructions		
Dear Parent	8	
SECTION 1: SHORT-VOWEL BOOK SKILLS		
a - letter-sound	9	Lesson 1
b - letter-sound	11	Lesson 2
c - letter-sound	19	Lesson 6
d - letter-sound	127	Lesson 60
e - letter-sound	41	Lesson 17
f - letter-sound	131	Lesson 62
g - letter-sound	107	Lesson 50
h - letter-sound	23	Lesson 8
i - letter-sound	61	Lesson 27
j - letter-sound	145	Lesson 69
k - letter-sound		Lesson 71
I - letter-sound		Lesson 77
m - letter-sound		Lesson 13
n - letter-sound		Lesson 19
o - letter-sound		Lesson 36
p - letter-sound		Lesson 18
r - letter-sound		Lesson 74
s - letter-sound		Lesson 11
t - letter-sound		Lesson 3
u - letter-sound		Lesson 45
v - letter-sound		Lesson 65
w - letter-sound		Lesson 31
x - letter-sound		Lesson 54
y - letter-sound		Lesson 79
z - letter-sound		Lesson 82
/a-x/, "ax" reading page	117	Lesson 55
/b-a-t/, "bat" reading page		Lesson 5
/b-i-n/, "bin" reading page		Lesson 33
/c-a-t/, "cat" reading page		Lesson 7
/c-u-p/, "cup" reading page		Lesson 47
/d-a-d/, "dad" reading page		Lesson 61
/f-a-n/, "fan" reading page		Lesson 64
/g-u-m/, "gum" reading page		Lesson 51
/h-a-t/, "hat" reading page		Lesson 10
/h-e-n/, "hen" reading page		Lesson 24
/h-o-p/, "hop" reading page	87	Lesson 40
/i-n/, "in" reading page		Lesson 28
/j-e-t/, "jet" reading page		Lesson 70
/k-i-t/, "kit" reading page		Lesson 73
/l-i-d/, "lid" reading page		Lesson 78
/m-a-t/, "mat" reading page		Lesson 14
/m-e-n/, "men" reading page		Lesson 23
/m-o-m/, "mom" reading page/		Lesson 38
/m-o-p/, "mop" reading page/m-o-p/, "mop" reading page	03 20	Lesson 41
/o-n/, "on" reading page/	09 81	Lesson 37
/o-x/, "ox" reading page		Lesson 58
/U-N/, UN IGAUITY PAYE	1∠∪	LC33UH 3C

Den's Reading Program - Local & Correspondence Testimonials

"You should publish it!"
-K.K., Parent of a Kindergartner

"It's great!"
-C.C., Parent of a Kindergartner

"Hannah already can't put it down!"
-M.B., Parent of a Kindergartner

"Andrew is having a ball! He takes it to bed with him."
-J.H., Grandparent of a Four-Year Old

"That book is so very cute." -S.W., Parent of a Kindergartner

"Thank you for such a great resource!"
-K.B., Kindergarten Teacher

"The pictures are gorgeous. This is great..!
-W.G., Certified Reading Specialist

"He loves it! He just picked it up. He loves it."
-J.B., Mother of a 4 & 1/2 Year Old

"The program utilizes 80% or more of current research-based practices.

The sequence of the materials was good. The book would have a specific purpose for beginning kindergarten. This is well done..."

-Utah State Textbook Adoption Committee

"It is a great book and Nyah already loves reading out of it..."
-J.V., Parent of a Preschooler

"I've looked it over (and my first thought was how well put together the book is)..."
-P.W., Aunt of a Preschooler

"I think it's a great start for any pre-school, kindergarten or first-grade child..."
-M.H., Reading Teacher for over 25 Years

-more-

<u>The Alphabet Book</u> <u>Pre-Phonics For Preschoolers</u> <u>My Child's First Reading Book</u> www.TheAlphabetBook.com* www.Pre-PhonicsForPreschoolers.com* www.MyChildsFirstReadingBook.com

First Reading Book www.FirstReadingBook.com The Phonics Reading Book www.PhonicsReadingBook.com

<u>Alphabet to Phonics</u> www.AlphabetToPhonics.com

*combined website: TAB forwards to PfP.com