## "Kit-bashing Cornerstones"

## Building & Modifying Walthers Cornerstone Kits

**Based on 50 + Structures built using Walthers Cornerstone Kits built by TRAIN GUYZ LLC** (Mike & Judy Vivion) Structures built for an HO layout in Williams Bay, WI

#### The layout models part of the Wisconsin Central Railway (Jan 1987- Oct 2001)





#### **Kit-bashing Cornerstones**

Project #1 KONDEX Cold Storage In Lomira, WI

#### 1st Building: KONDEX Cold Storage in Lomira, WI



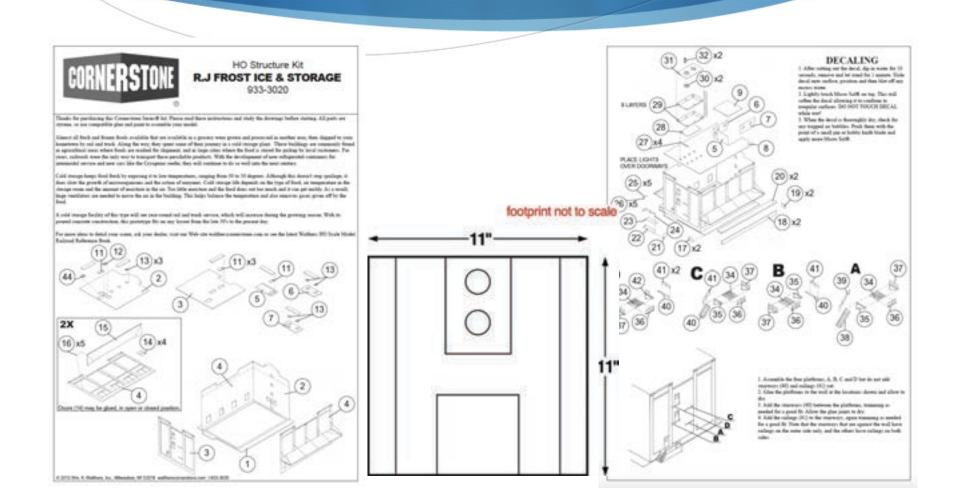
## RJ Frost Cold Storage Kit Walthers # 933-3020



Started with one new kit & one "used" kit that was missing one long-side wall



#### Kit Instructions



#### 1st Building: KONDEX Cold Storage in Lomira, WI



Two rail dock-side walls, docks & overhangs spliced together

#### 1st Building: KONDEX Cold Storage



Same end from 2 kits w/rear one-third removed from ends & roof

## Building as Installed on Layout



## 2<sup>nd</sup> Building from Leftover Parts





## 2<sup>nd</sup> Building: White Rock Brewery Abandoned in Waukesha




Other ends from 2 kits spliced together, with cut-off one-third ends

#### 2<sup>nd</sup> Building: White Rock Brewery (Decals & Details)







## Custom decals from Internet Found using Google



### Building as Installed on Layout

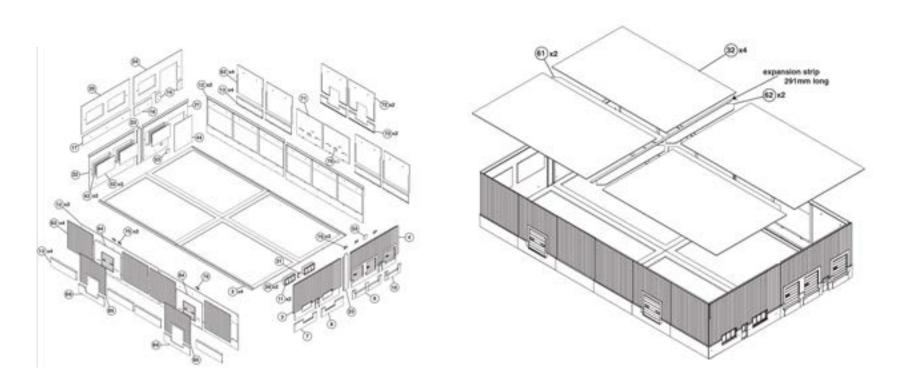


## **Kit-bashing Cornerstones** Project #2 WSI Supply Chain **Solutions Warehouse** In So. Fon du Lac, WI

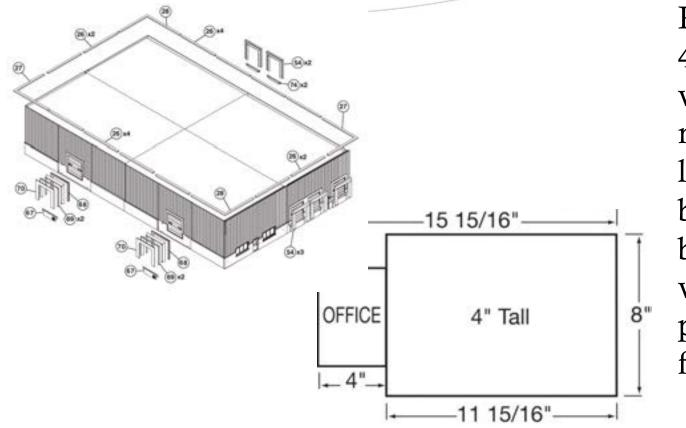
## Used Walthers Kit # 933-2719 Lakeview Modern-Style Warehouse



#### Kit Instructions



#### Kit Footprint



Plan: use all 4 warehouse walls to make one long backdrop building with some parts used from office.

## WSI Supply Chain Solutions Warehouse



## WSI Supply Chain Solutions Warehouse





### Building as Installed on Layout



#### **Kit-bashing Cornerstones**

Project #3 Addison Storage Warehouses In Slinger, WI Owner wanted 2 warehouses to represent "Addison Storage" in Slinger, WI

 Actual business consists of self-storage units & is in Hartford, WI:

• Nothing in parts box looked like these units:



#### Sterling Consolidated Dairy Walthers # 933-3799 - Discontinued Consists of 5 Kits



## Used parts from the 2 main brick buildings in the kit:



## Result: 2 brick Warehouses and 1 brick Office Building:



## Warehouse #1: 2 stories high: (Front & Rear)



### Warehouse #2: 3 stories high: (Front & Rear)



## Office Building: 1 story high:



# Some left over parts for a single-story building?




## Bonus fourth building: Garage Made from left-over parts



Sheet styrene for roof panels & brick filler panels on back wall


## Installed On The Layout: Oops! Modifications required



## As Now Installed on Layout Front View




## As Now Installed on Layout Rear View



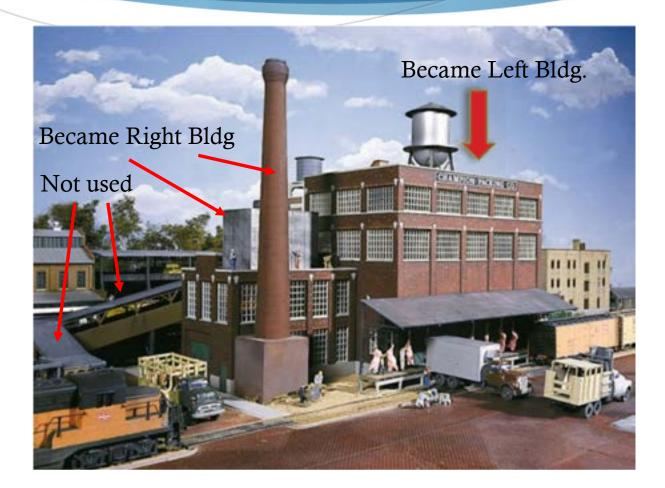
#### **Kit-bashing Cornerstones**

Project #4 Pro Building Supply Complex In Lomira, WI

## Uses Walthers Kit # 933-3048 Champion Packing Plant



## Uses Walthers Kit # 933-3048 Champion Packing Plant



## Left Building: Front & Rear Views



## Right Building: Front & Rear Views



## Pro Building Supply Complex




## Completed Building: Front & Right End Views





## Complex As Now Installed on The Layout:



## **Kit-bashing Cornerstones**

Project #5: TIDI Products in Neenah, WI

## TIDI in Neenah, WI



#### About TIDI Products

#### Caregivers fix things.

Every day, caregivers are the problem solvers who make it possible for people to live better, healthier lives.

#### So, who solves their problems?

Who helps caregivers succeed despite the pace and pressure of today? Who relieves their burden instead of adding to it?

#### TIDI Products.

TIDI® Products is about giving caregivers what works better, so they can perform at their best.

TIDI Products has a history of providing forward-looking solutions to healthcare professionals. TIDI is always looking for ways to help reduce the risk of contamination and deliver the highest-quality patient care. Each day, caregivers turn to TIDI Products for a supply of user-friendly, compliance-enhancing, and risk-reducing solutions.

The TIDI® Products portfolio of brands includes POSEY<sup>®</sup> patient safety devices, STERILE-Z<sup>®</sup> drapes, C-ARMOR<sup>®</sup> drapes, PenBlade<sup>®</sup> Safety Scalpels, TIDISHIELD<sup>®</sup> eyewear and other devices, GRIP-LOK<sup>®</sup> securement items, and Zero-Gravity<sup>®</sup> radiation protection.

## TIDI: The Actual Factory



## TIDI: The Actual Factory An Aerial View



## TIDI: Location on the Layout: On the Neenah Peninsula



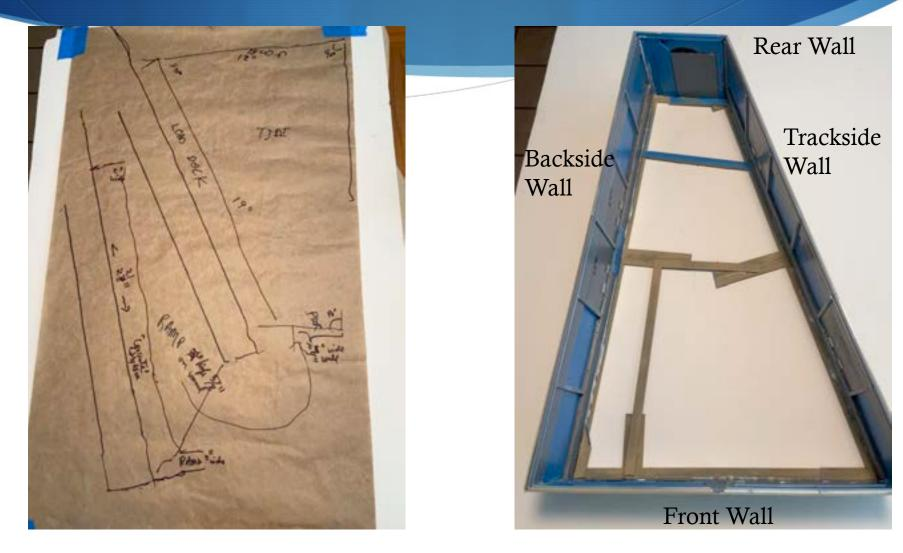
## Used Walthers Kit # 933-2719 Lakeview Modern-Style Warehouse



### Lakeview Modern-Style Warehouse Kit: Required Modifications for TIDI

- Change to Trapezoid footprint
- Convert Rear Wall to single Roll-Up Door (4" wide)
- Move trackside doors to right side of building
- Move non-trackside doors to left side of building
- Modify roof to trapezoid shape
- Repaint total building to approximate colors of prototype
- Scratch build a loading ram

#### TIDI Model: Footprint Required Modification of Base & Walls




#### TIDI Model: Modify Rear and Trackside Walls



Rear Wall: Doors not used, So spacing not critical. Trackside Wall: Door spacing critical for two boxcars

# TIDI Model: Modify Rear Wall & Construct Roof



## TIDI Model: Complete Front Wall & Signage



## As Now Installed on Layout Front & Rear Views



### **Kit-bashing Cornerstones**

Project #6 Voith Transmission In Neenah, WI

## Voith Transmission, Neenah, WI Used Kit # 933-2960: Railroad Shop



#### Key Requirements:

- Only 1 track going into building
- 1 car-length inside
  - Footprint space tight due to adjacent buildings

## Voith Transmission



#### **Key Modifications:**

- Completely eliminated Front 1-Story Section of building
- Installed track & open doors on Right Track
- Installed Roll-up Door For Middle Track
- Installed Employee Door for Left Track

Custom Internal Modifications: Crane Hoist with Motor, Loading Dock & Ramp, Circular Ladders



### As Installed on the Layout



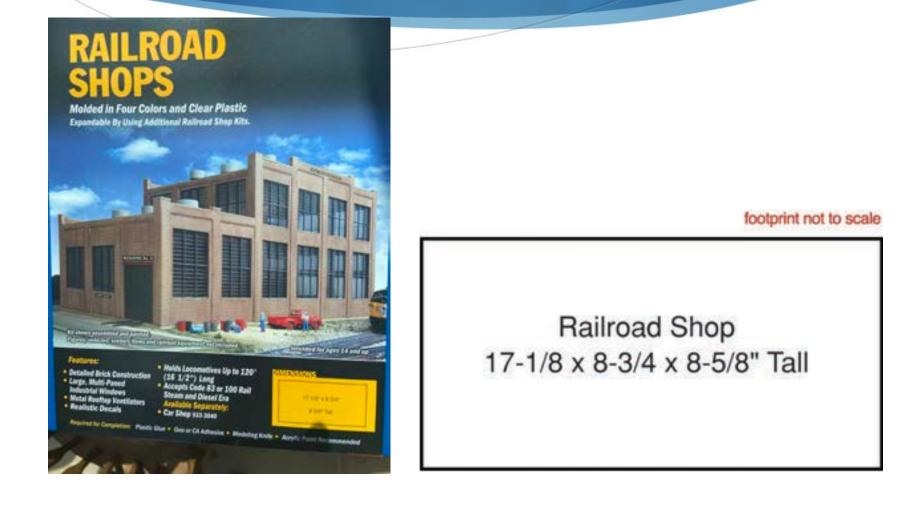
Bonus Section: "Backdrop buildings" built from Walthers Cornerstone Kits:

These buildings built mainly from regular kits, not "backdrop" kits from Walthers

#### Backdrop Buildings #1& 2: Made from #933-2970 Railroad Shop



### Backdrop Buildings #1& 2: Made from #933-2970 Railroad Shop



Backdrop Building #2: Also Made from #933-2970 Railroad Shop



#### Made into General Castings Corporation in Waukesha, WI As Installed on the Layout



### Made into second unnamed building in Waukesha, WI As Installed on the Layout

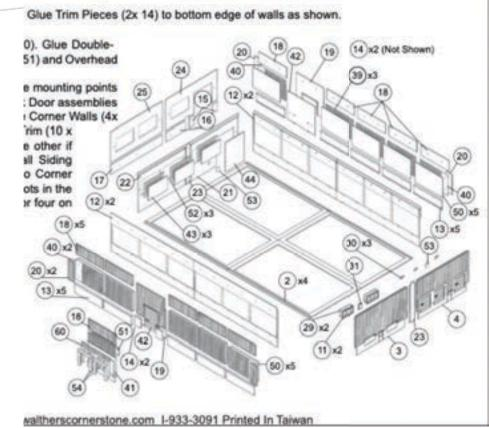


Backdrop Buildings #3 & 4: Made from #933-3091 Peterson Tool Specialties





### Backdrop Buildings #3 & 4: Made from #933-3091 Peterson Tool Specialties






## #3: Made into Navistar in Waukesha, WIAs Installed on the Layout



 #4: Made into Magna-Tech Manufacturing in Waukesha, WI As Installed on the Layout




### Backdrop Building #5: Made from backdrop kit #933-3172 Armstrong Electric Motors







#### #5: Dierks Wholesale Foods in Waukesha, WI As Seen on Google Maps




#### #5: Made into Dierks Wholesale Foods in Waukesha, WI As Installed on the Layout



#### Backdrop Building #6: Made from kit #933-3018 Golden Valley Canning Company

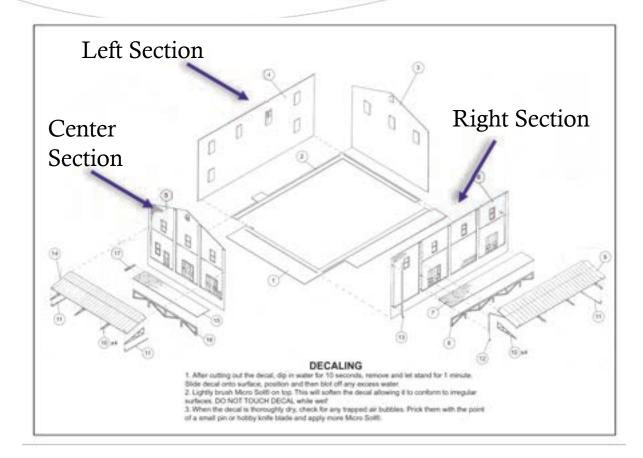




## #6: Holsum Wholesale Foods in Waukesha, WI, is now called Ventura Foods LLC



### Backdrop Building #5: Made from kit #933-3018 Golden Valley Canning Company



#6: Made into Holsum Wholesale Foods in Waukesha, WI As Installed on the Layout

