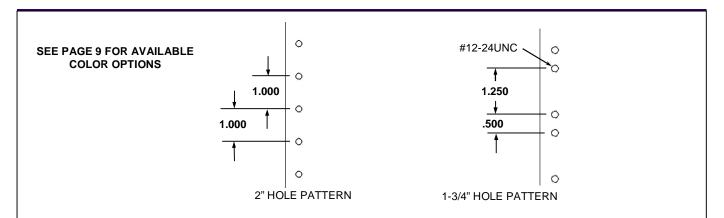
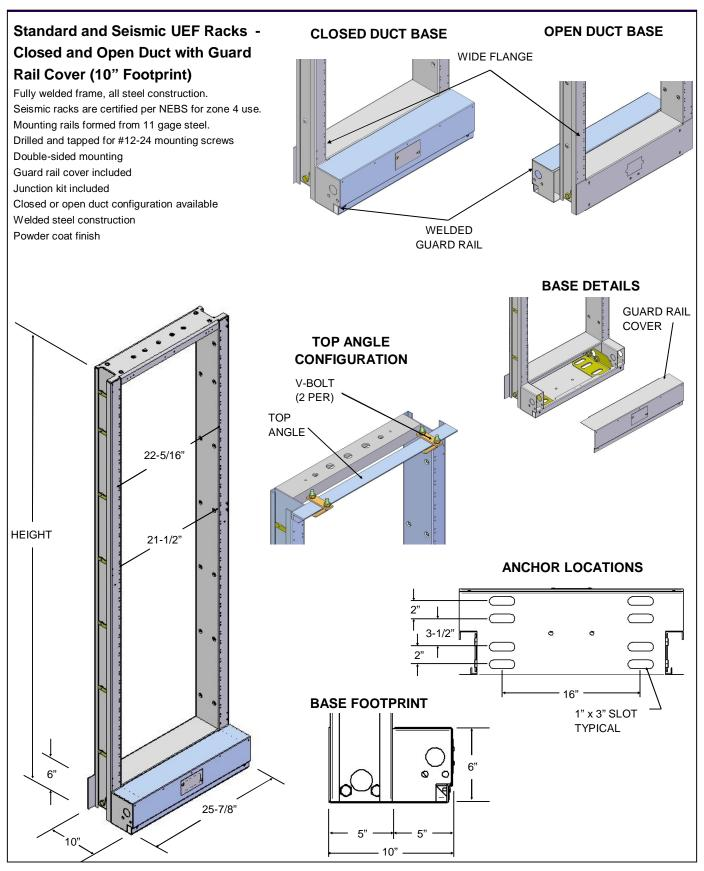


Page 10

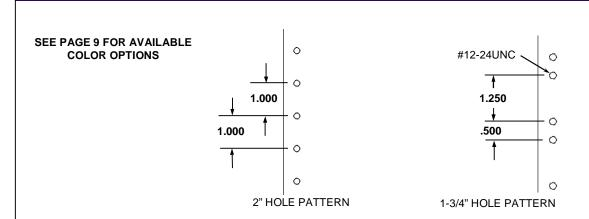


PART NUMBER	HEIGHT (DIM A)	HOLE PATTERN	TOP ANGLE	DUCT	SEISMIC RATING	
CC300200-N	7'	2"	NO	CLOSED	ZONE 4	
CC300200	7'	2"	YES	CLOSED	ZONE 4	***
CC300200-N-O	7'	2"	NO	OPEN	ZONE 4	***
CC300200-O	7'	2"	YES	OPEN	ZONE 4	***
CC330200-N	7'	1-3/4"	NO	CLOSED	ZONE 4	
CC330200	7'	1-3/4"	YES	CLOSED	ZONE 4	***
CC330200-N-O	7'	1-3/4"	NO	OPEN	ZONE 4	***
CC330200-O	7'	1-3/4"	YES	OPEN	ZONE 4	***
CC310200	9'	2"	YES	CLOSED	ZONE 4	***
CC310200-O	9'	2"	YES	OPEN	ZONE 4	***
CC340200	9'	1-3/4"	YES	CLOSED	ZONE 4	***
CC340200-O	9'	1-3/4"	YES	OPEN	ZONE 4	***
CC320200	11'-6"	2"	YES	CLOSED	ZONE 4	***
CC320200-O	11'-6"	2"	YES	OPEN	ZONE 4	***
CC350200	11'-6"	1-3/4"	YES	CLOSED	ZONE 4	***
CC350200-O	11'-6"	1-3/4"	YES	OPEN	ZONE 4	***
CC840200-N	7'	2"	NO	CLOSED	NONE	***
CC840200	7'	2"	YES	CLOSED	NONE	***
CC840200-N-O	7'	2"	NO	OPEN	NONE	***
CC840200-O	7'	2"	YES	OPEN	NONE	***
CC830200-N	7'	1-3/4"	NO	CLOSED	NONE	***
CC830200	7'	1-3/4"	YES	CLOSED	NONE	***
CC830200-N-O	7'	1-3/4"	NO	OPEN	NONE	***
CC830200-O	7'	1-3/4"	YES	OPEN	NONE	***
CC900200	9'	2"	YES	CLOSED	NONE	***
CC900200-O	9'	2"	YES	OPEN	NONE	***
CC910200	9'	1-3/4"	YES	CLOSED	NONE	***
CC910200-O	9'	1-3/4"	YES	OPEN	NONE	***
CC930200	11'-6"	2"	YES	CLOSED	NONE	***
CC930200-O	11'-6"	2"	YES	OPEN	NONE	***
CC940200	11'-6"	1-3/4"	YES	CLOSED	NONE	***
CC940200-O	11'-6"	1-3/4"	YES	OPEN	NONE	***

^{***} BUILT TO ORDER. PLEASE CALL FOR AVAILABILITY.



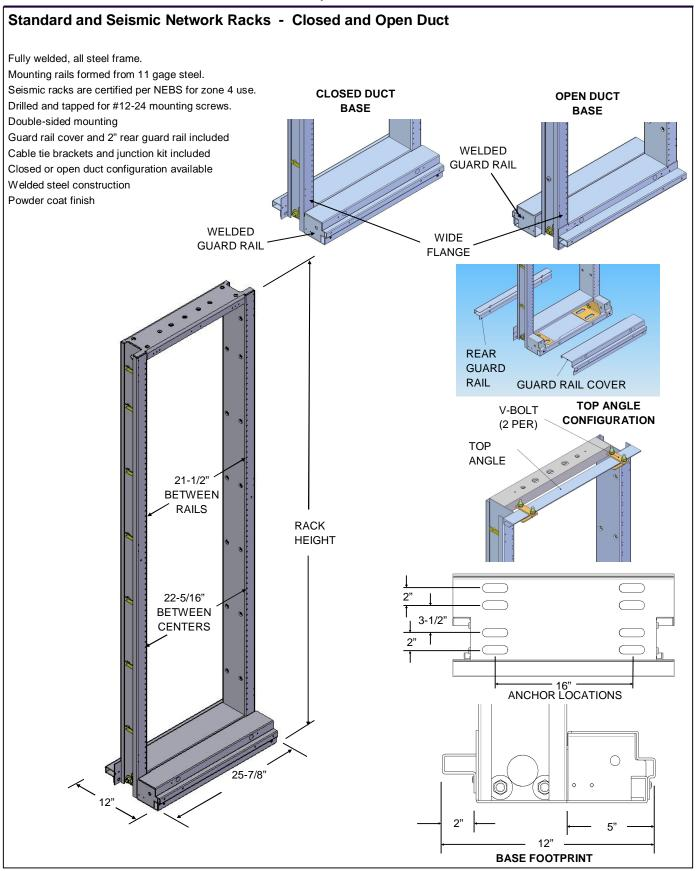
Page 12



PART NUMBER	HEIGHT (DIM A)	HOLE PATTERN	TOP ANGLE	DUCT	SEISMIC RATING	
CC300400-N	7'	2"	NO	CLOSED	ZONE 3/4	***
CC300400	7'	2"	YES	CLOSED	ZONE 3/4	***
CC300400-N-O	7'	2"	NO	OPEN	ZONE 3/4	***
CC300400-O	7'	2"	YES	OPEN	ZONE 3/4	***
CC330400-N	7'	1-3/4"	NO	CLOSED	ZONE 3/4	***
CC330400	7'	1-3/4"	YES	CLOSED	ZONE 3/4	***
CC330400-N-O	7'	1-3/4"	NO	OPEN	ZONE 3/4	***
CC330400-O	7'	1-3/4"	YES	OPEN	ZONE 3/4	***
CC310400	9'	2"	YES	CLOSED	ZONE 3/4	***
CC310400-O	9'	2"	YES	OPEN	ZONE 3/4	***
CC340400	9'	1-3/4"	YES	CLOSED	ZONE 3/4	***
CC340400-O	9'	1-3/4"	YES	OPEN	ZONE 3/4	***
CC320400	11'-6"	2"	YES	CLOSED	ZONE 3/4	***
CC320400-O	11'-6"	2"	YES	OPEN	ZONE 3/4	***
CC350400	11'-6"	1-3/4"	YES	CLOSED	ZONE 3/4	***
CC350400-O	11'-6"	1-3/4"	YES	OPEN	ZONE 3/4	***
CC840400-N	7'	2"	NO	CLOSED	NONE	***
CC840400	7'	2"	YES	CLOSED	NONE	***
CC840400-N-O	7'	2"	NO	OPEN	NONE	***
CC840400-O	7'	2"	YES	OPEN	NONE	***
CC830400-N	7'	1-3/4"	NO	CLOSED	NONE	***
CC830400	7'	1-3/4"	YES	CLOSED	NONE	***
CC830400-N-O	7'	1-3/4"	NO	OPEN	NONE	***
CC830400-O	7'	1-3/4"	YES	OPEN	NONE	***
CC900400	9'	2"	YES	CLOSED	NONE	***
CC900400-O	9'	2"	YES	OPEN	NONE	***
CC910400	9'	1-3/4"	YES	CLOSED	NONE	***
CC910400-O	9'	1-3/4"	YES	OPEN	NONE	***
CC930400	11'-6"	2"	YES	CLOSED	NONE	***
CC930400-O	11'-6"	2"	YES	OPEN	NONE	***
CC940400	11'-6"	1-3/4"	YES	CLOSED	NONE	***
CC940400-O	11'-6"	1-3/4"	YES	OPEN	NONE	***

^{***} BUILT TO ORDER. PLEASE CALL FOR AVAILABILITY.

NETWORK EQUIPMENT RACKS



Page 14

NETWORK EQUIPMENT RACKS

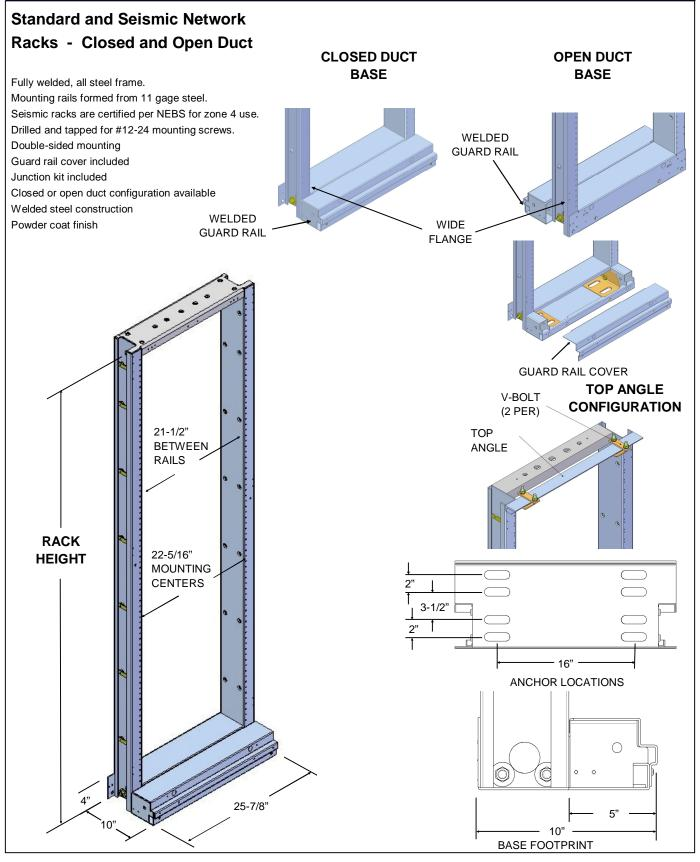
SEE PAGE 9 FOR AVAILABLE COLOR OPTIONS



CC301200-N	PART NUMBER	HEIGHT (DIM A)	HOLE PATTERN	TOP ANGLE	DUCT	SEISMIC RATING	
CC301200-N-O	CC301200-N	7'	2"	NO	CLOSED	ZONE 4	
CC301200-O 7' 2" YES OPEN ZONE 4 ******************************* CC331200-N 7' 1-3/4" NO CLOSED ZONE 4 ************************************	CC301200	7'	2"	YES	CLOSED	ZONE 4	***
CC331200-N 7' 1-3/4" NO CLOSED ZONE 4 CC331200 7' 1-3/4" YES CLOSED ZONE 4 **** CC331200-N-O 7' 1-3/4" NO OPEN ZONE 4 **** CC331200-O 7' 1-3/4" YES OPEN ZONE 4 **** CC311200-O 9' 2" YES CLOSED ZONE 4 **** CC311200-O 9' 2" YES OPEN ZONE 4 **** CC341200 9' 1-3/4" YES CLOSED ZONE 4 **** CC341200-O 9' 1-3/4" YES OPEN ZONE 4 **** CC321200 11'-6" 2" YES OPEN ZONE 4 **** CC321200-O 11'-6" 2" YES OPEN ZONE 4 **** CC351200-O 11'-6" 1-3/4" YES OPEN ZONE 4 **** CC341200-N 7' 2" <td< td=""><td>CC301200-N-O</td><td>7'</td><td>2"</td><td>NO</td><td>OPEN</td><td>ZONE 4</td><td>***</td></td<>	CC301200-N-O	7'	2"	NO	OPEN	ZONE 4	***
CC331200 7' 1-3/4" YES CLOSED ZONE 4 *********************** CC331200-N-O 7' 1-3/4" NO OPEN ZONE 4 ***************** CC331200-O 7' 1-3/4" YES OPEN ZONE 4 **************** CC311200 9' 2" YES OPEN ZONE 4 **************** CC311200-O 9' 1-3/4" YES CLOSED ZONE 4 *********** CC341200-O 9' 1-3/4" YES OPEN ZONE 4 ********* CC321200-O 11'-6" 2" YES OPEN ZONE 4 ***** CC321200-O 11'-6" 2" YES OPEN ZONE 4 ***** CC351200 11'-6" 1-3/4" YES CLOSED ZONE 4 ***** CC841200-N 7' 2" NO CLOSED NONE ****** CC841200-N 7' 2" YES OPEN NONE *****	CC301200-O	7'	2"	YES	OPEN	ZONE 4	***
CC331200-N-O 7' 1-3/4" NO OPEN ZONE 4 *** CC331200-O 7' 1-3/4" YES OPEN ZONE 4 *** CC311200 9' 2" YES CLOSED ZONE 4 *** CC311200-O 9' 2" YES OPEN ZONE 4 *** CC311200-O 9' 2" YES OPEN ZONE 4 *** CC341200 9' 1-3/4" YES CLOSED ZONE 4 *** CC341200-O 9' 1-3/4" YES OPEN ZONE 4 *** CC341200-O 9' 1-3/4" YES OPEN ZONE 4 *** CC321200 11'-6" 2" YES OPEN ZONE 4 *** CC321200-O 11'-6" 2" YES OPEN ZONE 4 *** CC321200-O 11'-6" 1-3/4" YES OPEN ZONE 4 *** CC351200 11'-6" 1-3/4" YES OPEN ZONE 4 *** CC351200-O 11'-6" 1-3/4" YES CLOSED ZONE 4 *** CC351200-O 11'-6" 1-3/4" YES OPEN ZONE 4 *** CC361200-O 11'-6" 1-3/4" YES OPEN ZONE 4 *** CC841200-N 7' 2" NO CLOSED NONE *** CC841200-N-O 7' 2" YES CLOSED NONE *** CC841200-N-O 7' 2" YES OPEN NONE *** CC830200-N 7' 1-3/4" NO CLOSED NONE *** CC830200-N 7' 1-3/4" NO CLOSED NONE *** CC830200-O 7' 1-3/4" YES OPEN NONE *** CC830200-O 7' 1-3/4" YES CLOSED NONE *** CC830200-O 7' 1-3/4" YES CLOSED NONE *** CC830200-O 7' 1-3/4" YES OPEN NONE *** CC830200-O 7' 1-3/4" YES OPEN NONE *** CC830200-O 9' 2" YES OPEN NONE *** CC900200-O 9' 2" YES OPEN NONE *** CC900200-O 9' 1-3/4" YES OPEN NONE *** CC900200-O 9' 1-3/4" YES OPEN NONE *** CC910200 9' 1-3/4" YES OPEN NONE *** CC910200 9' 1-3/4" YES OPEN NONE *** CC930200-O 11'-6" 2" YES OPEN NONE *** CC930200-O 11'-6" 2" YES OPEN NONE ***	CC331200-N	7'	1-3/4"	NO	CLOSED	ZONE 4	
CC331200-N-O 7' 1-3/4" YES OPEN ZONE 4 *** CC311200-O 9' 2" YES CLOSED ZONE 4 *** CC311200-O 9' 1-3/4" YES CLOSED ZONE 4 *** CC311200-O 9' 1-3/4" YES CLOSED ZONE 4 *** CC341200-O 9' 1-3/4" YES CLOSED ZONE 4 *** CC341200-O 9' 1-3/4" YES OPEN ZONE 4 *** CC321200 11'-6" 2" YES OPEN ZONE 4 *** CC321200-O 11'-6" 2" YES OPEN ZONE 4 *** CC321200-O 11'-6" 1-3/4" YES OPEN ZONE 4 *** CC351200 11'-6" 1-3/4" YES CLOSED ZONE 4 *** CC351200 11'-6" 1-3/4" YES CLOSED ZONE 4 *** CC351200-O 11'-6" 1-3/4" YES CLOSED ZONE 4 *** CC351200-O 11'-6" 1-3/4" YES OPEN ZONE 4 *** CC351200-O 11'-6" 1-3/4" YES OPEN ZONE 4 *** CC341200-N 7' 2" NO CLOSED NONE *** CC841200-N 7' 2" YES CLOSED NONE *** CC841200-N-O 7' 2" NO OPEN NONE *** CC841200-N 7' 1-3/4" NO OPEN NONE *** CC830200-N 7' 1-3/4" NO CLOSED NONE *** CC830200-N 7' 1-3/4" YES CLOSED NONE *** CC830200-O 7' 1-3/4" YES CLOSED NONE *** CC900200 9' 2" YES CLOSED NONE *** CC900200 9' 1-3/4" YES CLOSED NONE *** CC900200-O 11'-6" 2" YES CLOSED NONE *** CC900200-O 11'-6" 2" YES OPEN NONE *** CC900200-O 11'-6" 2" YES CLOSED NONE ***	CC331200	7'	1-3/4"	YES	CLOSED	ZONE 4	***
CC311200 9' 2" YES CLOSED ZONE 4 ****************** CC311200-O 9' 2" YES OPEN ZONE 4 ***************** CC341200 9' 1-3/4" YES CLOSED ZONE 4 *********** CC341200-O 9' 1-3/4" YES OPEN ZONE 4 ****** CC321200-O 11'-6" 2" YES OPEN ZONE 4 ***** CC351200-O 11'-6" 1-3/4" YES CLOSED ZONE 4 ***** CC351200-O 11'-6" 1-3/4" YES OPEN ZONE 4 ***** CC351200-O 11'-6" 1-3/4" YES OPEN ZONE 4 ***** CC841200-N 7' 2" NO CLOSED NONE ***** CC841200-N-O 7' 2" YES CLOSED NONE ***** CC841200-O 7' 2" YES OPEN NONE ***** CC83020	CC331200-N-O	7'	1-3/4"	NO	OPEN	ZONE 4	***
CC311200-O 9' 2" YES OPEN ZONE 4 *** CC341200-O 9' 1-3/4" YES CLOSED ZONE 4 *** CC341200-O 9' 1-3/4" YES OPEN ZONE 4 *** CC341200-O 9' 1-3/4" YES OPEN ZONE 4 *** CC321200 11'-6" 2" YES OPEN ZONE 4 *** CC321200-O 11'-6" 1-3/4" YES OPEN ZONE 4 *** CC351200-O 11'-6" 1-3/4" YES OPEN ZONE 4 *** CC351200-O 11'-6" 1-3/4" YES OPEN ZONE 4 *** CC351200-O 11'-6" 1-3/4" YES OPEN ZONE 4 *** CC641200-N 7' 2" NO CLOSED NONE *** CC841200-N-O 7' 2" YES OPEN NONE *** CC841200-N-O 7' 2" YES OPEN NONE *** CC841200-N-O 7' 1-3/4" NO CLOSED NONE *** CC830200-N 7' 1-3/4" NO CLOSED NONE *** CC830200-N 7' 1-3/4" YES OPEN NONE *** CC830200-N 7' 1-3/4" YES OPEN NONE *** CC830200-N OPEN NONE *** CC830200-N OPEN NONE *** CC830200-O 7' 1-3/4" YES CLOSED NONE *** CC900200 9' 2" YES OPEN NONE *** CC900200-O 9' 2" YES OPEN NONE *** CC910200-O 9' 1-3/4" YES CLOSED NONE *** CC910200-O 9' 1-3/4" YES OPEN NONE *** CC930200-O 11'-6" 2" YES OPEN NONE ***	CC331200-O	7'	1-3/4"	YES	OPEN	ZONE 4	***
CC341200 9' 1-3/4" YES CLOSED ZONE 4 *** CC341200-O 9' 1-3/4" YES OPEN ZONE 4 *** CC321200 111'-6" 2" YES CLOSED ZONE 4 *** CC321200-O 111'-6" 2" YES OPEN ZONE 4 *** CC321200-O 111'-6" 1-3/4" YES CLOSED ZONE 4 *** CC351200 111'-6" 1-3/4" YES CLOSED ZONE 4 *** CC351200-O 111'-6" 1-3/4" YES OPEN ZONE 4 *** CC351200-O 111'-6" 1-3/4" YES OPEN ZONE 4 *** CC841200-N 7' 2" NO CLOSED NONE *** CC841200 7' 2" YES CLOSED NONE *** CC841200-N-O 7' 2" NO OPEN NONE *** CC841200-O 7' 2" YES OPEN NONE *** CC841200-O 7' 2" YES OPEN NONE *** CC830200-N 7' 1-3/4" NO CLOSED NONE *** CC830200-N 7' 1-3/4" NO CLOSED NONE *** CC830200-N-O 7' 1-3/4" YES CLOSED NONE *** CC830200-N-O 7' 1-3/4" YES CLOSED NONE *** CC830200-O 7' 1-3/4" YES CLOSED NONE *** CC900200 9' 2" YES OPEN NONE *** CC900200 9' 2" YES OPEN NONE *** CC900200-O 9' 2" YES OPEN NONE *** CC900200-O 9' 1-3/4" YES CLOSED NONE *** CC910200-O 9' 1-3/4" YES OPEN NONE *** CC910200-O 9' 1-3/4" YES OPEN NONE *** CC930200-O 11'-6" 2" YES OPEN NONE *** CC940200 11'-6" 2" YES OPEN NONE ***	CC311200	9'	2"	YES	CLOSED	ZONE 4	***
CC341200-O 9' 1-3/4" YES OPEN ZONE 4 **** CC321200 11'-6" 2" YES CLOSED ZONE 4 **** CC321200-O 11'-6" 2" YES OPEN ZONE 4 **** CC351200 11'-6" 1-3/4" YES CLOSED ZONE 4 **** CC351200-O 11'-6" 1-3/4" YES OPEN ZONE 4 **** CC841200-N 7' 2" NO CLOSED NONE **** CC841200-N-O 7' 2" YES CLOSED NONE **** CC841200-N-O 7' 2" YES OPEN NONE **** CC841200-O 7' 2" YES OPEN NONE **** CC830200-N-O 7' 1-3/4" NO CLOSED NONE **** CC830200-N-O 7' 1-3/4" YES CLOSED NONE **** CC900200-O 9' 2	CC311200-O	9'	2"	YES	OPEN	ZONE 4	***
CC321200	CC341200	9'	1-3/4"	YES	CLOSED	ZONE 4	***
CC321200-O 11'-6" 2" YES OPEN ZONE 4 **** CC351200 11'-6" 1-3/4" YES CLOSED ZONE 4 **** CC351200-O 11'-6" 1-3/4" YES OPEN ZONE 4 **** CC841200-N 7' 2" NO CLOSED NONE **** CC841200-N-O 7' 2" YES CLOSED NONE **** CC841200-N-O 7' 2" YES OPEN NONE **** CC841200-O 7' 2" YES OPEN NONE **** CC841200-O 7' 1-3/4" NO CLOSED NONE **** CC841200-O 7' 1-3/4" NO CLOSED NONE **** CC830200-N 7' 1-3/4" YES CLOSED NONE **** CC830200-N-O 7' 1-3/4" YES OPEN NONE **** CC900200-O 9' 2" <td>CC341200-O</td> <td>9'</td> <td>1-3/4"</td> <td>YES</td> <td>OPEN</td> <td>ZONE 4</td> <td>***</td>	CC341200-O	9'	1-3/4"	YES	OPEN	ZONE 4	***
CC351200	CC321200	11'-6"	2"	YES	CLOSED	ZONE 4	***
CC351200-O 11'-6" 1-3/4" YES OPEN ZONE 4 *** CC841200-N 7' 2" NO CLOSED NONE *** CC841200-N 7' 2" YES CLOSED NONE *** CC841200-N-O 7' 2" NO OPEN NONE *** CC841200-O 7' 2" YES OPEN NONE *** CC841200-O 7' 2" YES OPEN NONE *** CC841200-O 7' 1-3/4" NO CLOSED NONE *** CC830200-N 7' 1-3/4" YES CLOSED NONE *** CC830200-N-O 7' 1-3/4" YES CLOSED NONE *** CC830200-N-O 7' 1-3/4" NO OPEN NONE *** CC830200-O 7' 1-3/4" YES OPEN NONE *** CC900200 9' 2" YES OPEN NONE *** CC900200 9' 2" YES CLOSED NONE *** CC900200-O 9' 2" YES CLOSED NONE *** CC910200 9' 1-3/4" YES OPEN NONE *** CC910200 9' 1-3/4" YES OPEN NONE *** CC930200-O 9' 1-3/4" YES OPEN NONE *** CC930200-O 11'-6" 2" YES CLOSED NONE *** CC930200-O 11'-6" 2" YES OPEN NONE *** CC930200-O 11'-6" 2" YES OPEN NONE *** CC930200-O 11'-6" 2" YES OPEN NONE ***	CC321200-O	11'-6"	2"	YES	OPEN	ZONE 4	***
CC841200-N 7' 2" NO CLOSED NONE **** CC841200 7' 2" YES CLOSED NONE *** CC841200-N-O 7' 2" NO OPEN NONE *** CC841200-O 7' 2" YES OPEN NONE *** CC830200-N 7' 1-3/4" NO CLOSED NONE *** CC830200-N-O 7' 1-3/4" YES CLOSED NONE *** CC830200-N-O 7' 1-3/4" YES OPEN NONE *** CC900200-O 9' 2" YES CLOSED NONE *** CC910200-O 9' 2" YES OPEN NONE *** CC910200-O 9' 1-3/4" YES CLOSED NONE *** CC930200-O 9' 1-3/4" YES OPEN NONE *** CC930200-O 11'-6" 2" YES	CC351200	11'-6"	1-3/4"	YES	CLOSED	ZONE 4	***
CC841200 7' 2" YES CLOSED NONE *** CC841200-N-O 7' 2" NO OPEN NONE *** CC841200-O 7' 2" YES OPEN NONE *** CC830200-N 7' 1-3/4" NO CLOSED NONE *** CC830200 7' 1-3/4" YES CLOSED NONE *** CC830200-N-O 7' 1-3/4" NO OPEN NONE *** CC830200-O 7' 1-3/4" YES OPEN NONE *** CC900200 9' 2" YES CLOSED NONE *** CC910200-O 9' 2" YES CLOSED NONE *** CC910200-O 9' 1-3/4" YES OPEN NONE *** CC930200-O 11'-6" 2" YES CLOSED NONE *** CC930200-O 11'-6" 2" YES	CC351200-O	11'-6"	1-3/4"	YES	OPEN	ZONE 4	***
CC841200-N-O 7' 2" NO OPEN NONE *** CC841200-O 7' 2" YES OPEN NONE *** CC830200-N 7' 1-3/4" NO CLOSED NONE *** CC830200 7' 1-3/4" YES CLOSED NONE *** CC830200-N-O 7' 1-3/4" NO OPEN NONE *** CC830200-O 7' 1-3/4" YES OPEN NONE *** CC900200 9' 2" YES CLOSED NONE *** CC900200-O 9' 2" YES OPEN NONE *** CC910200 9' 1-3/4" YES OPEN NONE *** CC910200-O 9' 1-3/4" YES OPEN NONE *** CC930200-O 11'-6" 2" YES OPEN NONE *** CC930200-O 11'-6" 2" YES <t< td=""><td>CC841200-N</td><td>7'</td><td>2"</td><td>NO</td><td>CLOSED</td><td>NONE</td><td>***</td></t<>	CC841200-N	7'	2"	NO	CLOSED	NONE	***
CC841200-O 7' 2" YES OPEN NONE *** CC830200-N 7' 1-3/4" NO CLOSED NONE *** CC830200 7' 1-3/4" YES CLOSED NONE *** CC830200-N-O 7' 1-3/4" NO OPEN NONE *** CC830200-O 7' 1-3/4" YES OPEN NONE *** CC900200 9' 2" YES CLOSED NONE *** CC900200-O 9' 2" YES OPEN NONE *** CC910200 9' 1-3/4" YES CLOSED NONE *** CC910200-O 9' 1-3/4" YES OPEN NONE *** CC930200-O 11'-6" 2" YES CLOSED NONE *** CC940200 11'-6" 2" YES OPEN NONE *** CC940200 11'-6" 2" YES	CC841200	7'	2"	YES	CLOSED	NONE	***
CC830200-N 7' 1-3/4" NO CLOSED NONE *** CC830200 7' 1-3/4" YES CLOSED NONE *** CC830200-N-O 7' 1-3/4" NO OPEN NONE *** CC830200-O 7' 1-3/4" YES OPEN NONE *** CC900200 9' 2" YES CLOSED NONE *** CC900200-O 9' 2" YES OPEN NONE *** CC910200 9' 1-3/4" YES CLOSED NONE *** CC910200-O 9' 1-3/4" YES OPEN NONE *** CC930200-O 11'-6" 2" YES CLOSED NONE *** CC930200-O 11'-6" 2" YES OPEN NONE *** CC940200 11'-6" 2" YES CLOSED NONE ***	CC841200-N-O	7'	2"	NO	OPEN	NONE	***
CC830200 7' 1-3/4" YES CLOSED NONE *** CC830200-N-O 7' 1-3/4" NO OPEN NONE *** CC830200-O 7' 1-3/4" YES OPEN NONE *** CC900200 9' 2" YES CLOSED NONE *** CC900200-O 9' 2" YES OPEN NONE *** CC910200 9' 1-3/4" YES CLOSED NONE *** CC910200-O 9' 1-3/4" YES OPEN NONE *** CC930200 11'-6" 2" YES CLOSED NONE *** CC930200-O 11'-6" 2" YES OPEN NONE *** CC940200 11'-6" 2" YES CLOSED NONE ***	CC841200-O	7'	2"	YES	OPEN	NONE	***
CC830200-N-O 7' 1-3/4" NO OPEN NONE *** CC830200-O 7' 1-3/4" YES OPEN NONE *** CC900200 9' 2" YES CLOSED NONE *** CC900200-O 9' 2" YES OPEN NONE *** CC910200 9' 1-3/4" YES CLOSED NONE *** CC910200-O 9' 1-3/4" YES OPEN NONE *** CC930200 11'-6" 2" YES CLOSED NONE *** CC930200-O 11'-6" 2" YES OPEN NONE *** CC940200 11'-6" 1-3/4" YES CLOSED NONE ***	CC830200-N	7'	1-3/4"	NO	CLOSED	NONE	***
CC830200-N-O 7' 1-3/4" YES OPEN NONE *** CC900200 9' 2" YES CLOSED NONE *** CC900200-O 9' 2" YES OPEN NONE *** CC910200 9' 1-3/4" YES CLOSED NONE *** CC910200 9' 1-3/4" YES CLOSED NONE *** CC910200-O 9' 1-3/4" YES OPEN NONE *** CC930200-O 11'-6" 2" YES CLOSED NONE *** CC930200-O 11'-6" 2" YES CLOSED NONE *** CC930200-O 11'-6" 2" YES CLOSED NONE ***	CC830200	7'	1-3/4"	YES	CLOSED	NONE	***
CC900200 9' 2" YES CLOSED NONE *** CC900200-O 9' 2" YES OPEN NONE *** CC910200 9' 1-3/4" YES CLOSED NONE *** CC910200-O 9' 1-3/4" YES OPEN NONE *** CC910200-O 9' 1-3/4" YES OPEN NONE *** CC930200 11'-6" 2" YES CLOSED NONE *** CC930200-O 11'-6" 2" YES CLOSED NONE *** CC930200-O 11'-6" 2" YES OPEN NONE *** CC940200 11'-6" 1-3/4" YES CLOSED NONE ***	CC830200-N-O	7'	1-3/4"	NO	OPEN	NONE	***
CC900200 9 2" YES OPEN NONE *** CC910200 9' 1-3/4" YES CLOSED NONE *** CC910200-O 9' 1-3/4" YES OPEN NONE *** CC930200-O 11'-6" 2" YES CLOSED NONE *** CC930200-O 11'-6" 2" YES OPEN NONE *** CC940200 11'-6" 1-3/4" YES CLOSED NONE ***	CC830200-O	7'	1-3/4"	YES	OPEN	NONE	***
CC910200 9' 1-3/4" YES CLOSED NONE *** CC910200-O 9' 1-3/4" YES OPEN NONE *** CC930200 11'-6" 2" YES CLOSED NONE *** CC930200-O 11'-6" 2" YES OPEN NONE *** CC930200-O 11'-6" 2" YES OPEN NONE *** CC940200 11'-6" 1-3/4" YES CLOSED NONE ***	CC900200	9'	2"	YES	CLOSED	NONE	***
CC910200 -O 9' 1-3/4" YES OPEN NONE *** CC930200 -O 11'-6" 2" YES CLOSED NONE *** CC930200-O 11'-6" 2" YES OPEN NONE *** CC940200 11'-6" 1-3/4" YES CLOSED NONE ***	CC900200-O	9'	2"	YES	OPEN	NONE	***
CC930200 11'-6" 2" YES CLOSED NONE *** CC930200-O 11'-6" 2" YES OPEN NONE *** CC940200 11'-6" 1-3/4" YES CLOSED NONE ***	CC910200	9'	1-3/4"	YES	CLOSED	NONE	***
CC930200	CC910200-O	9'	1-3/4"	YES	OPEN	NONE	***
CC940200 11'-6" 1-3/4" YES CLOSED NONE ***	CC930200	11'-6"	2"	YES	CLOSED	NONE	***
CC940200 11-0 1-3/4 1E3 CEOSED INOINE	CC930200-O	11'-6"	2"	YES	OPEN	NONE	***
CC940200-O 11'-6" 1-3/4" YES OPEN NONE ***	CC940200	11'-6"	1-3/4"	YES	CLOSED	NONE	***
	CC940200-O	11'-6"	1-3/4"	YES	OPEN	NONE	***

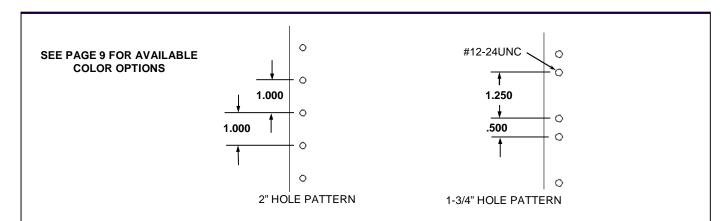
^{***} BUILT TO ORDER. PLEASE CALL FOR AVAILABILITY.

NETWORK EQUIPMENT RACKS



Page 16

CUSTOM CABINETS & RACKS www.custcab.com NETWORK EQUIPMENT RACKS



PART NUMBER	HEIGHT	HOLE PATTERN	TOP ANGLE	DUCT	SEISMIC RATING	
CC301400-N	7'	2"	NO	CLOSED	ZONE 3/4	***
CC301400	7'	2"	YES	CLOSED	ZONE 3/4	***
CC301400-N-O	7'	2"	NO	OPEN	ZONE 3/4	***
CC301400-O	7'	2"	YES	OPEN	ZONE 3/4	***
CC331400-N	7'	1-3/4"	NO	CLOSED	ZONE 3/4	***
CC331400	7'	1-3/4"	YES	CLOSED	ZONE 3/4	***
CC331400-N-O	7'	1-3/4"	NO	OPEN	ZONE 3/4	***
CC331400-O	7'	1-3/4"	YES	OPEN	ZONE 3/4	***
CC311400	9'	2"	YES	CLOSED	ZONE 3/4	***
CC311400-O	9'	2"	YES	OPEN	ZONE 3/4	***
CC341400	9'	1-3/4"	YES	CLOSED	ZONE 3/4	***
CC341400-O	9'	1-3/4"	YES	OPEN	ZONE 3/4	***
CC321400	11'-6"	2"	YES	CLOSED	ZONE 3/4	***
CC321400-O	11'-6"	2"	YES	OPEN	ZONE 3/4	***
CC351400	11'-6"	1-3/4"	YES	CLOSED	ZONE 3/4	***
CC351400-O	11'-6"	1-3/4"	YES	OPEN	ZONE 3/4	***
CC841400-N	7'	2"	NO	CLOSED	NONE	***
CC841400	7'	2"	YES	CLOSED	NONE	***
CC841400-N-O	7'	2"	NO	OPEN	NONE	***
CC841400-O	7'	2"	YES	OPEN	NONE	***
CC831400-N	7'	1-3/4"	NO	CLOSED	NONE	***
CC831400	7'	1-3/4"	YES	CLOSED	NONE	***
CC831400-N-O	7'	1-3/4"	NO	OPEN	NONE	***
CC831400-O	7'	1-3/4"	YES	OPEN	NONE	***
CC901400	9'	2"	YES	CLOSED	NONE	***
CC901400-O	9'	2"	YES	OPEN	NONE	***
CC911400	9'	1-3/4"	YES	CLOSED	NONE	***
CC911400-O	9'	1-3/4"	YES	OPEN	NONE	***
CC931400	11'-6"	2"	YES	CLOSED	NONE	***
CC931400-O	11'-6"	2"	YES	OPEN	NONE	***
CC941400	11'-6"	1-3/4"	YES	CLOSED	NONE	***
CC941400-O	11'-6"	1-3/4"	YES	OPEN	NONE	***

^{***} BUILT TO ORDER. PLEASE CALL FOR AVAILABILITY.

EQUIPMENT RACK EXTENDERS (UEF & NETWORK)

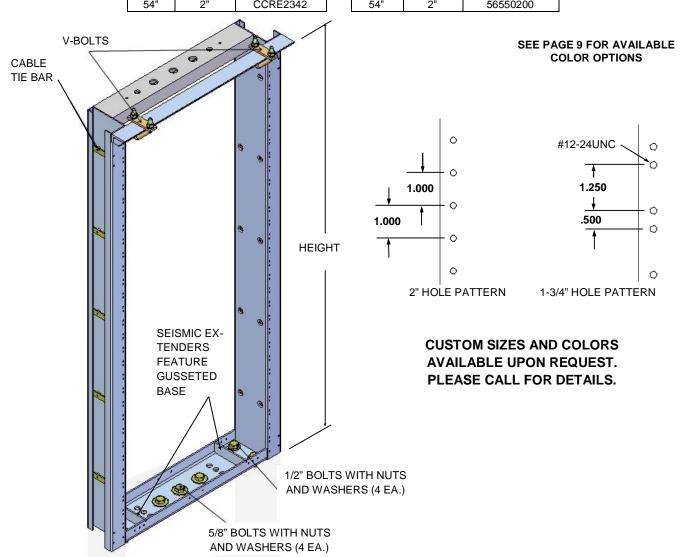
EQUIPMENT RACK EXTENDERS

These extenders adapt 7' UEF and network equipment racks to 9' or 11'-6" environments. Mounting rails are formed from 11 gage steel and the base plate is reinforced 7 gage steel. Mounting hardware is provided to secure rack to extender and v-bolts are provided to secure extender to 1" diameter sch. 40 pipe at top angle. Cable tie bars are provided to secure cable in the duct. Seismic and non-seismic extenders are available. Powder coat finish. Please order from table below. Add color suffix to part number when ordering.

ORDERING TABLES EXTENDERS FOR SEISMEIC RACKS EXTENDERS FOR NON-SEISMIC RACKS

HEIGHT	HOLE SPACING	PART NUMBER
	OI ACINO	
24"	1-3/4"	CCRE2321
24"	2"	CCRE2322
54"	1-3/4"	CCRE2341
54"	2"	CCRE2342

HEIGHT	HOLE	PART NUMBER
	SPACING	
24"	1-3/4"	56530200
24"	2"	56030200
54"	1-3/4"	56050200
54"	2"	56550200



FLOOR SUPPORTED CHANNEL RACKS

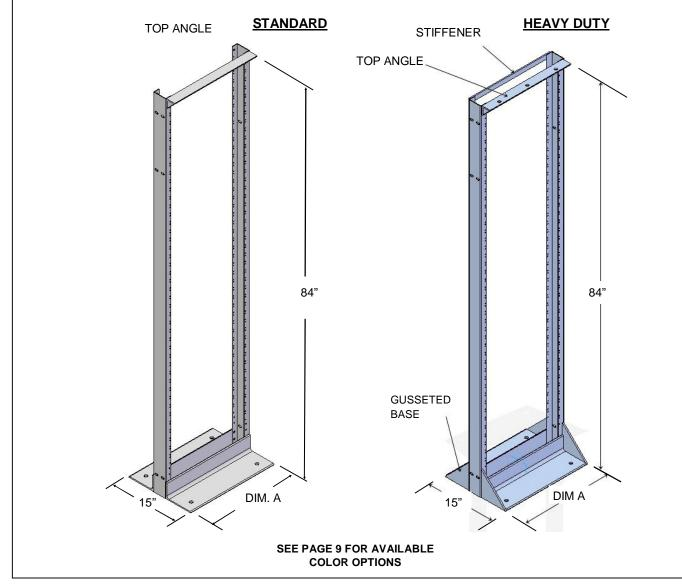
Channel Racks

STANDARD CHANNEL RACK

DIM A	EQT. WIDTH	HOLE SPACING	PART NUMBER
20-3/8"	19"	1-3/4"	CC271300
20-3/8"	19"	2"	CC183300
24-3/8"	23"	1-3/4"	CC270300
24-3/8"	23"	2"	CC223300

HEAVY DUTY CHANNEL RACK

DIM A	EQT. WIDTH	HOLE SPACING	PART NUMBER
20-3/8"	19"	1-3/4"	CC271500
20-3/8"	19"	2"	CC271600
24-3/8"	23"	1-3/4"	CC270500
24-3/8"	23"	2"	CC270600



Page 19

WALL MOUNTED RACKS

Wall Mounted Racks

These all steel, fully welded racks are just the ticket for mounting equipment on a wall. Manufactured from 1/8" thick steel angle, these racks are plenty sturdy for most any wall mount application. This frame will accommodate up to 200 pounds of equipment when properly installed. Do NOT exceed the load capability of the supporting wall. Specify color when ordering. Mounting hardware sold separately. See page 128 for wall mounted cabinets.

