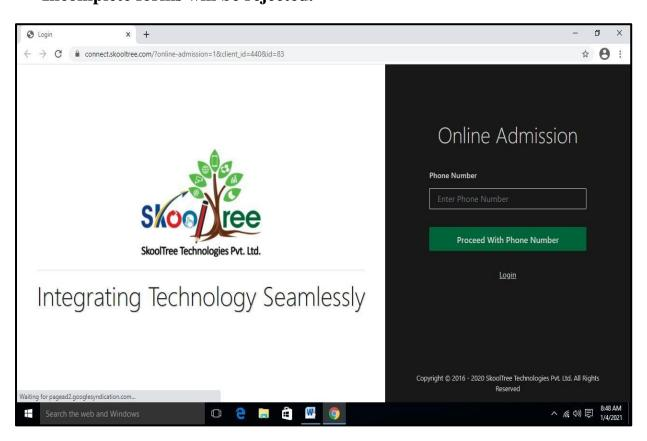
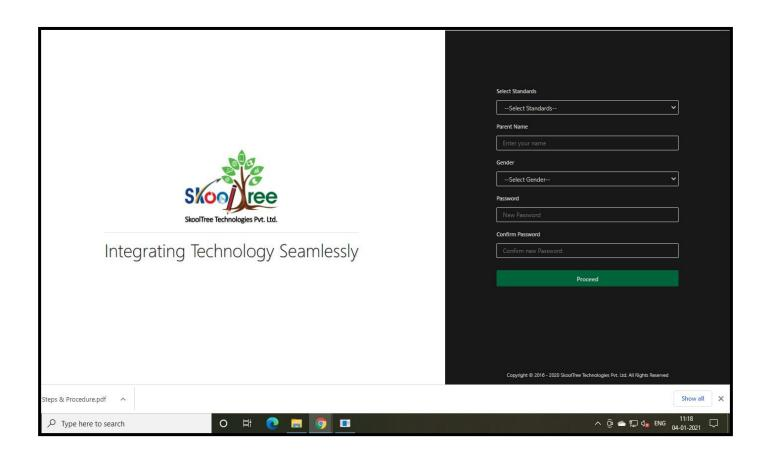
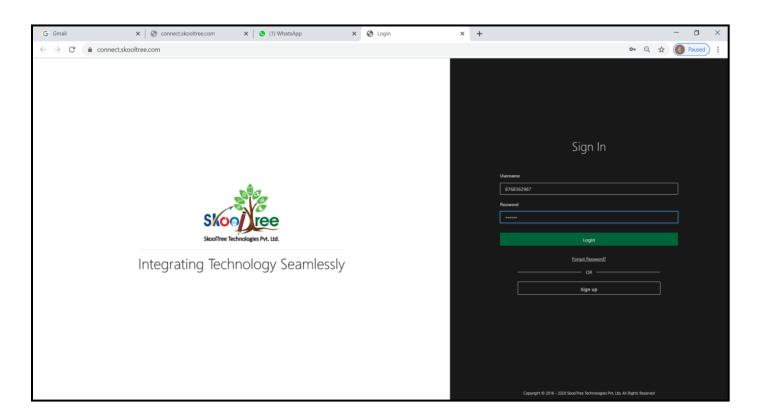
## STEPS TO BE FOLLOWED WHILE SUBMITTING ONLINE APPLICATION FORM:-

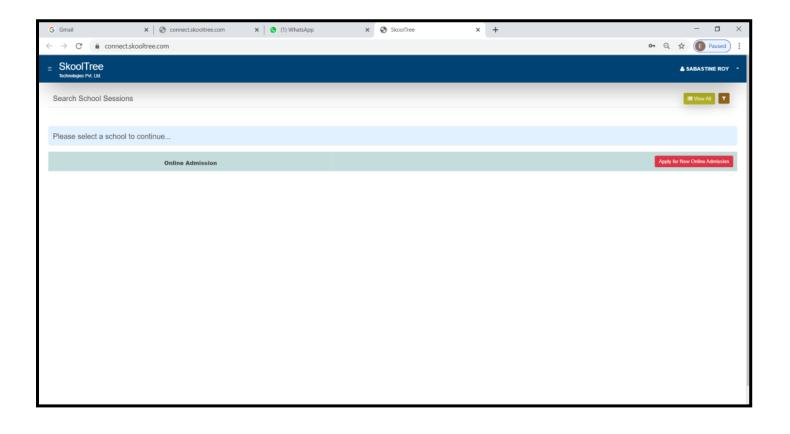
- 1. Please Enter Father's Name, Mobile Number, and Password. (You will create your own password.)
- 2. Click on Register
- 3. Then Click on **Login** with the given Mobile Number and Password generated by you.
- 4. Click on **Apply for the New Application** and write candidates name.
- 5. Wrong entries will not be entertained. For any queries contact the school office. 9430028880, 9572004821(between 10 am to 2 pm)
- 6. Do the Payment first and start filling the **Application Form**.
- 7. After filling the form you will get two options -1. Save 2. Submit
- 8. "SAVE" is used to save the entered data that can be changed later on.
- 9. **"SUBMIT"** means you are going to submit data finally, after this no modification is allowed.
- 10. Please enter all the information in **CAPITAL LETTER ONLY**.
- 11. All the columns in the Application form must be filled. If not printed or missed kindly fill it manually in the hard copy before you submit to the school.

  Incomplete forms will be rejected.









https://portal.infoeight.com/?online-admission=1&client\_id=2179