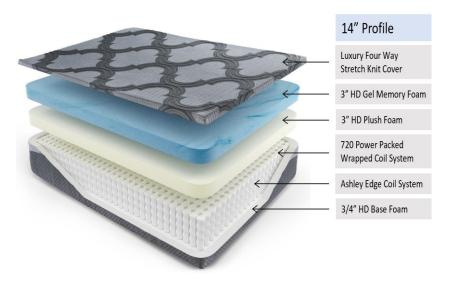
1400 Hybrid





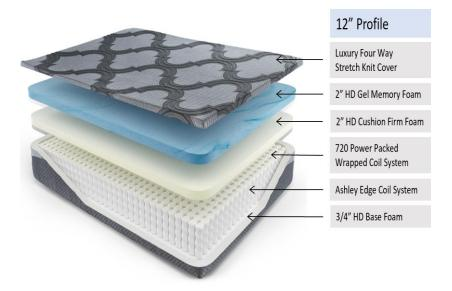
Size	Item #
Twin	N/A
Full	N/A
Queen	M62931
King	M62941
Cal King	M62951

Key Features

- <u>Feature</u> Wrapped Coil Support System
- <u>Benefit</u> Wrapped coils offer more support, conformability, and comfort than traditional innerspring mattresses. In addition, wrapped coils reduce motion between partners.
- Feature Ashley Edge
- Benefit The perfect edge that won't breakdown over time. The edge consists of 2 perimeter rows of 13-gauge steel wrapped coils. Power base friendly
- Feature 3" High Density Gel Memory Foam
- <u>Benefit</u> Gel memory foam fully cradles the body which keeps weight off pressure points. It helps sleepers wake up without feeling stiff or sore. In addition, It increases airflow and reduces heat.

1200 Hybrid





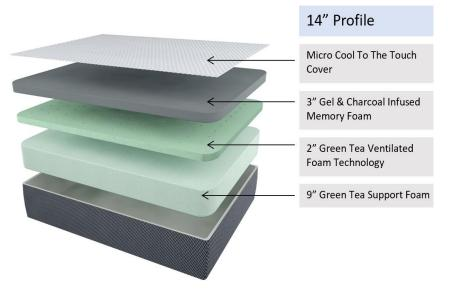
Size	Item #
Twin	N/A
Full	N/A
Queen	M62831
King	M62841
Cal King	M62851

Key Features

- Feature Wrapped Coil Support System
- <u>Benefit</u> Wrapped coils offer more support, conformability, and comfort than traditional innerspring mattresses. In addition, wrapped coils reduce motion between partners.
- **Feature** Ashley Edge
- <u>Benefit</u> The perfect edge that won't breakdown over time. The edge consists of 2 perimeter rows of 13 gauge steel wrapped coils. Power base friendly
- Feature 2"High Density Gel Memory Foam
- <u>Benefit</u> Gel memory foam fully cradles the body which keeps weight off pressure points. It helps sleepers wake up without feeling stiff or sore. In addition, It increases airflow and reduces heat.

Elite 14" Memory Foam with <u>Cooling Technology</u>






Size	Item #
Twin	N/A
Full	N/A
Queen	M71431
King	M71441
Cal King	M71451

Key Features

- Feature Cool to the Touch Cover
- <u>Benefit</u> The cooling cover fabric is lightweight, breathable, and moisture wicking and was designed to help draw heat and humidity away from the sleeper.
- <u>Feature</u> 3" Charcoal Infused Memory Foam
- <u>Benefit</u> Charcoal eliminates odors, absorbs moisture, and regulates temperature. Gel memory foam fully cradles the body which keeps weight off pressure points
- Feature Green Tea Foam
- <u>Benefit</u> Helps freshens the air around you while you sleep.

Elite 12" Memory Foam with <u>Cooling Technology</u>





Size	Item #
Twin	M67411
Full	M67421
Queen	M67431
King	M67441
Cal King	M67451

Key Features

- Feature Cool to the Touch Cover
- <u>Benefit</u> The cooling cover fabric is lightweight, breathable, and moisture wicking and was designed to help draw heat and humidity away from the sleeper.
- Feature 2" Charcoal Infused Memory Foam
- <u>Benefit</u> Charcoal eliminates odors, absorbs moisture, and regulates temperature. Gel memory foam fully cradles the body which keeps weight off pressure points
- Feature Green Tea Foam
- <u>Benefit</u> Helps freshens the air around you while you sleep.

Chime Elite 10" Memory Foam with <u>Cooling Technology</u>






Size	Item #
Twin	M67311
Full	M67321
Queen	M67331
King	M67341
Cal King	M67351

Key Features

- Feature Cool to the Touch Cover
- <u>Benefit</u> The cooling cover fabric is lightweight, breathable, and moisture wicking and was designed to help draw heat and humidity away from the sleeper.
- <u>Feature</u> 1.5" Charcoal Infused Memory Foam
- <u>Benefit</u> Charcoal eliminates odors, absorbs moisture, and regulates temperature. Memory foam fully cradles the body which keeps weight off pressure points
- Feature Green Tea Foam
- <u>Benefit</u> Helps freshens the air around you while you sleep.

Manhattan Plush Pillow Top






Size	Item #
Twin	N/A
Full	N/A
Queen	M63631
King	M63641
Cal King	M63651

- <u>Feature</u> Wrapped Coil Support System
- <u>Benefit</u> Wrapped coils offer more support, conformability, and comfort than traditional innerspring mattresses. In addition, wrapped coils reduce motion between partners.
- Feature Ashley Edge
- <u>Benefit</u> The perfect edge that won't breakdown over time. The edge consists of 2 perimeter rows of 13 gauge steel wrapped coils. Power base friendly
- Feature 2" Luxury Latex
- <u>Benefit</u> Latex rubber is mold, mildew, and dust mite resistant. In addition, latex is a fast response and very durable material that can extend the comfort life of your mattress.
 - √ 10 Year Warranty

Manhattan Firm Pillow Top





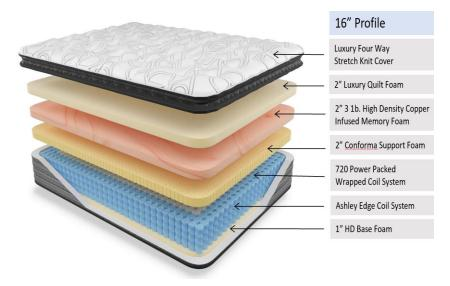
Size	Item #
Twin	N/A
Full	N/A
Queen	M63531
King	M63541
Cal King	M63551

Key Features

- Feature Wrapped Coil Support System
- <u>Benefit</u> Wrapped coils offer more support, conformability, and comfort than traditional innerspring mattresses. In addition, wrapped coils reduce motion between partners.
- Feature Ashley Edge
- <u>Benefit</u> The perfect edge that won't breakdown over time. The edge consists of 2 perimeter rows of 13 gauge steel wrapped coils. Power base friendly
- Feature 2" Luxury Latex
- <u>Benefit</u> Latex rubber is mold, mildew, and dust mite resistant. In addition, latex is a fast response and very durable material that can extend the comfort life of your mattress.

Mt. Rogers Pillow Top





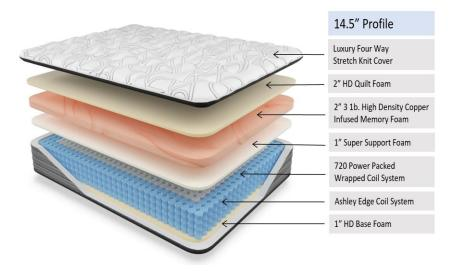
Size	Item #
Twin	N/A
Full	N/A
Queen	M63231
King	M63241
Cal King	M63251

Key Features

- Feature Wrapped Coil Support System
- <u>Benefit</u> Wrapped coils offer more support, conformability, and comfort than traditional innerspring mattresses. In addition, wrapped coils reduce motion between partners.
- Feature Ashley Edge
- <u>Benefit</u> The perfect edge that won't breakdown over time. The edge consists of 2 perimeter rows of 13 gauge steel wrapped coils. Power base friendly
- Feature 2" Copper Infused Memory Foam
- <u>Benefit</u> Copper has been used in alternative medicine for years. It can help reduce joint inflammation, improve blood flow, and is antimicrobial. In addition, it dissipates heat.

Mt. Rogers Plush





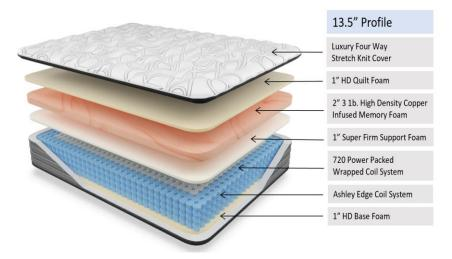
Size	Item #
Twin	N/A
Full	N/A
Queen	M63131
King	M63141
Cal King	M63151

Key Features

- Feature Wrapped Coil Support System
- <u>Benefit</u> Wrapped coils offer more support, conformability, and comfort than traditional innerspring mattresses. In addition, wrapped coils reduce motion between partners.
- <u>Feature</u> Ashley Edge
- <u>Benefit</u> The perfect edge that won't breakdown over time. The edge consists of 2 perimeter rows of 13 gauge steel wrapped coils. Power base friendly
- Feature 2" Copper Infused Memory Foam
- <u>Benefit</u> Copper has been used in alternative medicine for years. It can help reduce joint inflammation, improve blood flow, and is antimicrobial. In addition, it dissipates heat.

Mt. Rogers Firm






Size	Item #
Twin	N/A
Full	N/A
Queen	M63031
King	M63041
Cal King	M63051

Key Features

- Feature Wrapped Coil Support System
- <u>Benefit</u> Wrapped coils offer more support, conformability, and comfort than traditional innerspring mattresses. In addition, wrapped coils reduce motion between partners.
- <u>Feature</u> Ashley Edge
- <u>Benefit</u> The perfect edge that won't breakdown over time. The edge consists of 2 perimeter rows of 13 gauge steel wrapped coils. Power base friendly
- Feature 2" Copper Infused Memory Foam
- <u>Benefit</u> Copper has been used in alternative medicine for years. It can help reduce joint inflammation, improve blood flow, and is antimicrobial. In addition, it dissipates heat.

Mt. Dana Euro Top





Size	Item #
Twin	N/A
Full	M62321
Queen	M62331
King	M62341
Cal King	M62351

Key Features

- Feature Wrapped Coil Support System
- <u>Benefit</u> Wrapped coils offer more support, conformability, and comfort than traditional innerspring mattresses. In addition, wrapped coils reduce motion between partners.
- <u>Feature</u> Ashley Edge
- Benefit The perfect edge that won't breakdown over time. The edge consists of 2 perimeter rows of 13 gauge steel wrapped coils. Power base friendly
- <u>Feature</u> 2" Sculptured Zoned Pressure Relief Foam
- <u>Benefit</u> Improves the surface feel of the mattress while providing additional support in the center third of the mattress. In addition, it improves air flow.

Mt. Dana Plush



Size	Item #
Twin	M62211
Full	M62221
Queen	M62231
King	M62241
Cal King	M62251

Key Features

- Feature Wrapped Coil Support System
- <u>Benefit</u> Wrapped coils offer more support, conformability, and comfort than traditional innerspring mattresses. In addition, wrapped coils reduce motion between partners.
- <u>Feature</u> Ashley Edge
- <u>Benefit</u> The perfect edge that won't breakdown over time. The edge consists of 2 perimeter rows of 13 gauge steel wrapped coils. Power base friendly
- <u>Feature</u> 2" Sculptured Zoned Pressure Relief Foam
- <u>Benefit</u> Improves the surface feel of the mattress while providing additional support in the center third of the mattress. In addition, it improves air flow.

Mt. Dana Firm




Size	Item #
Twin	M62111
Full	M62121
Queen	M62131
King	M62141
Cal King	M62151

- Feature Wrapped Coil Support System
- <u>Benefit</u> Wrapped coils offer more support, conformability, and comfort than traditional innerspring mattresses. In addition, wrapped coils reduce motion between partners.
- <u>Feature</u> Ashley Edge
- <u>Benefit</u> The perfect edge that won't breakdown over time. The edge consists of 2 perimeter rows of 13 gauge steel wrapped coils. Power base friendly
- <u>Feature</u> 2" Sculptured Zoned Pressure Relief Foam
- <u>Benefit</u> Improves the surface feel of the mattress while providing additional support in the center third of the mattress. In addition, it improves air flow.
 - √ 10 Year Warranty

Limited Edition Pillow Top





Size	Item #
Twin	M62711
Full	M62721
Queen	M62731
King	M62741
Cal King	M62751

- Feature Wrapped Coil Support System
- <u>Benefit</u> Wrapped coils offer more support, conformability, and comfort than traditional innerspring mattresses. In addition, wrapped coils reduce motion between partners.
- <u>Feature</u> Ashley Edge
- Benefit The perfect edge that won't breakdown over time. The edge consists of 2 perimeter rows of 13 gauge steel wrapped coils. Power base friendly
- <u>Feature</u> 2" Zoned Plush Support Foam
- <u>Benefit</u> Provides additional support in the center third of the mattress.
 - √ 10 Year Warranty

Limited Edition Plush



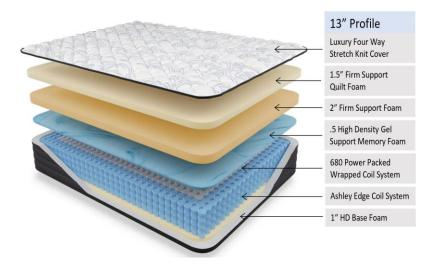


Size	Item #
Twin	M62611
Full	M62621
Queen	M62631
King	M62641
Cal King	M62651

- Feature Wrapped Coil Support System
- <u>Benefit</u> Wrapped coils offer more support, conformability, and comfort than traditional innerspring mattresses. In addition, wrapped coils reduce motion between partners.
- Feature Ashley Edge
- <u>Benefit</u> The perfect edge that won't breakdown over time. The edge consists of 2 perimeter rows of 13 gauge steel wrapped coils. Power base friendly
- <u>Feature</u> 2" Zoned Plush Support Foam
- <u>Benefit</u> Provides additional support in the center third of the mattress.
 - √ 10 Year Warranty

Limited Edition Firm



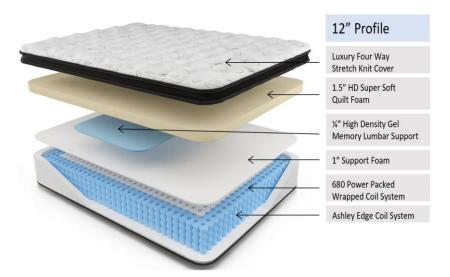


Size	Item #
Twin	M62511
Full	M62521
Queen	M62531
King	M62541
Cal King	M62551

- Feature Wrapped Coil Support System
- <u>Benefit</u> Wrapped coils offer more support, conformability, and comfort than traditional innerspring mattresses. In addition, wrapped coils reduce motion between partners.
- <u>Feature</u> Ashley Edge
- <u>Benefit</u> The perfect edge that won't breakdown over time. The edge consists of 2 perimeter rows of 13 gauge steel wrapped coils. Power base friendly
- <u>Feature</u> 2" Zoned Firm Support Foam
- <u>Benefit</u> Provides additional support in the center third of the mattress.
 - √ 10 Year Warranty

12" Innerspring





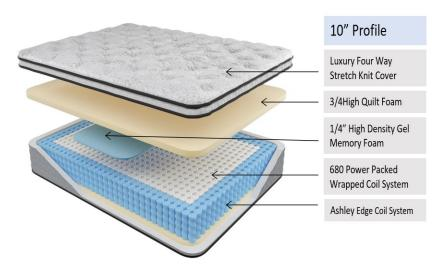
Size	Item #
Twin	M69711
Full	M69721
Queen	M69731
King	M69741
Cal King	M69751

Key Features

- Feature Wrapped Coil Support System
- <u>Benefit</u> Wrapped coils offer more support, conformability, and comfort than traditional innerspring mattresses. In addition, wrapped coils reduce motion between partners.
- Feature Ashley Edge
- <u>Benefit</u> The perfect edge that won't breakdown over time. The edge consists of 2 perimeter rows of 13 gauge steel wrapped coils. Power base friendly
- <u>Feature</u> 1.5" High Density Quilt Foam
- <u>Benefit</u> Improves the surface feel and prolongs the comfort life of the mattress

10" Innerspring





Size	Item #
Twin	M69611
Full	M69621
Queen	M69631
King	M69641
Cal King	M69651

Key Features

- Feature Wrapped Coil Support System
- <u>Benefit</u> Wrapped coils offer more support, conformability, and comfort than traditional innerspring mattresses. In addition, wrapped coils reduce motion between partners.
- <u>Feature</u> Ashley Edge
- <u>Benefit</u> The perfect edge that won't breakdown over time. The edge consists of 2 perimeter rows of 13 gauge steel wrapped coils. Power base friendly
- <u>Feature</u> ¼" Gel Memory Foam Lumbar Support
- <u>Benefit</u> Provides additional support in the center third of the mattress.

8" Innerspring



- Knit Cover
- 2" HD Quilt Foam
- Bonnell Coil Unit



Size	ltem #
Twin	M69511
Full	M69521
Queen	M69531
King	M69541
Cal King	M69551