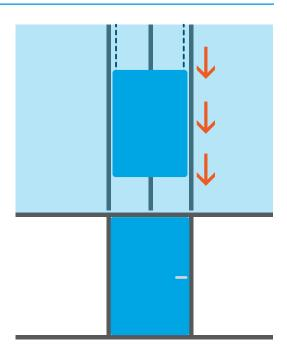
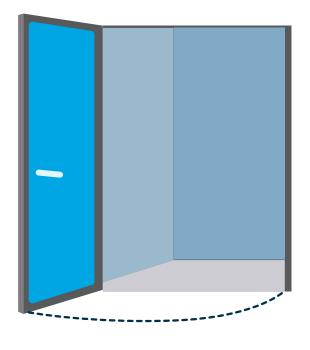


## Before you begin you will need:

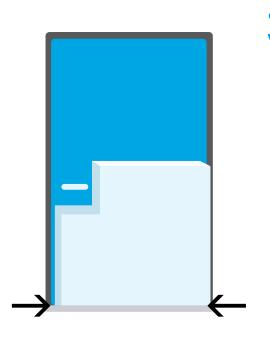


Call the elevator to the floor level where the space guard is to be installed.

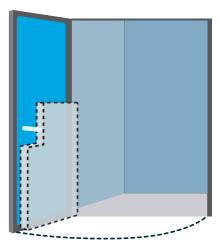




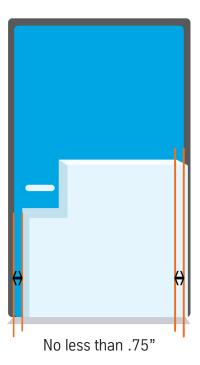
Open the landing door.



Position the space guard on the inside (hoistway) face of the door so that the bottom is flush with the bottom of the door.



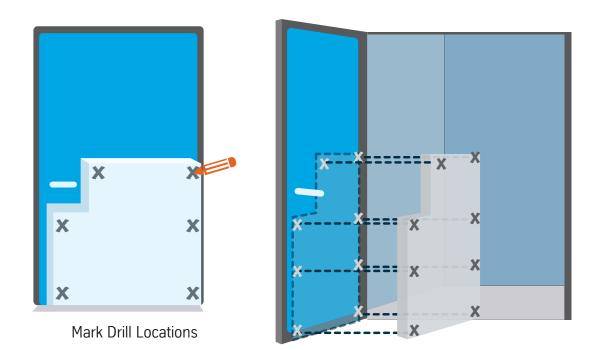
The spacing on the left and right sides should be equal and should not be less than 0. 75 inches to allow the door to close properly.

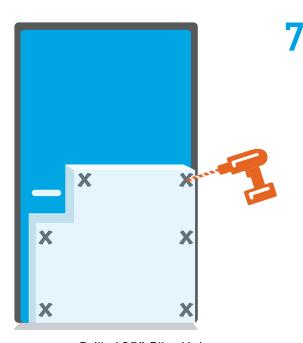


Ensure that there is adequate clearance for the door knob.

Holding the Space Guard against the door, mark the screw hole locations on the door with a pencil or marker.

After marking, set the space guard aside.



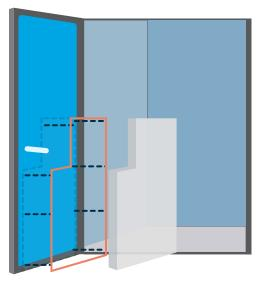


Drill .125" Pilot Holes

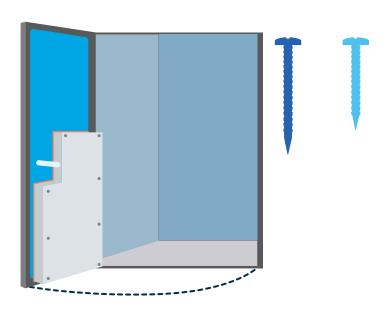
Drill a 1/8 inch pilot hole into the door corresponding with each screw hole location in the Space Guard.

If the space guard was provided with spacers, position the spacers behind the flange of the space guard.

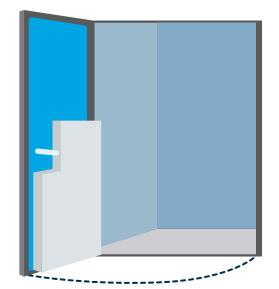
Attach the space guard with the screws provided. (Note: Where spacers are provided use the longer screws that came with the spacers.)



Position the Spacer Between the Space Guard and the door



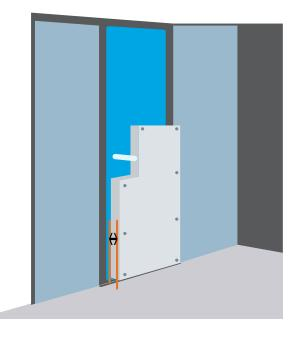
Close and open the door to make sure the space guard does not interfere with the door's operation.



Step inside the elevator car and close the door.

Make sure the space guard does not protrude past the hoistway door landing sill by more than .25 inch.

Repeat steps 1 - 10 for remaining doors.



# 636.698.6295

## www.elevatorspaceguard.com

thyssenkrupp Engineered Plastics Missouri Branch is the exclusive dealer for tkEP Elevator Spave Guards.

The tkEP Elevator Space Guard is designed to be used with ThyssenKrupp Access, National Wheel-O-Vator, Access Industries home elevators. Use with other lifts can be determined on an individual basis.

13732 Rider Trail North Earth City, MO 63045













visit our online catalog at: www.onlineplastics.com

Select **Engineered Plastics** facilities are



## More Elevator Products from tkEP

#### EZsleeve™ Elevator Jack Sleeve

- Self contained liner prevents leakage of oil or other contaminants
- EZ Sleeves are made to your specifications
- Easy to install one piece design slides over jack with no gluing, wrapping, or coating
- Can be repaired if needed without stripping
- Will not peel, delaminate
- Stands up to temperature fluctuations
- Made from chemical resistant polymer for longer life

### Vinyl Louvers and Lenses

LED light diffusing, flame and smoke rated many styles

#### **Plastic Sheets**

Flame and smoke rated, abrasions and graffiti resistant





