



Quick Ship

A carefully edited collection of drapery hardware.

And you get it *fast . . .*

Metal 1"

- metal finials you can accessorize
- 1" smooth metal poles or 1" Hand Drawn Traverse System
 5 Quick Ship Metal finishes



Luxe Line

flat rail Hand Drawn Traverse System3 Luxe Line finishes



Wood and Resin 1%"

- 1%" smooth or fluted wood poles
- 5 Quick Ship Wood and Resin finishes



Wood and Resin 21/4"

- 21/4" smooth or fluted wood poles
- 5 Quick Ship Wood and Resin finishes



1 business day lead time





Quick Ship metal finishes



BRUSHED NICKEL QSBN



MIDNIGHT QSMID



ROSE GOLD QSRG



ANTIQUE BRASS QSAB



OIL RUBBED BRONZE QSORB



classic shapes. 4 gorgeous styles. Plus, a great little end cap that goes with every style!

Modern

Modern Metal Finials


Located on page 72

Make It Glamorous!

Add a 1" Crystal Band

Located on page 73







The Modern Metal Finials and the 1" Crystal Band fit the 1" Metal Pole. The 1" Crystal Band is a Finial Accessory. Position it next to a Modern Metal Finial or anywhere on the 1" Metal Pole for a sparkling treatment.



Oh, and did we mention . . .?

1" Metal now has a Hand Drawn Traverse track.


Transitional

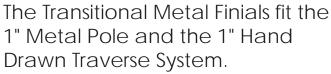
Transitional Metal Finials

Located on page 74


Make It Traditional! Add a Traditional Collar

Located on page 75

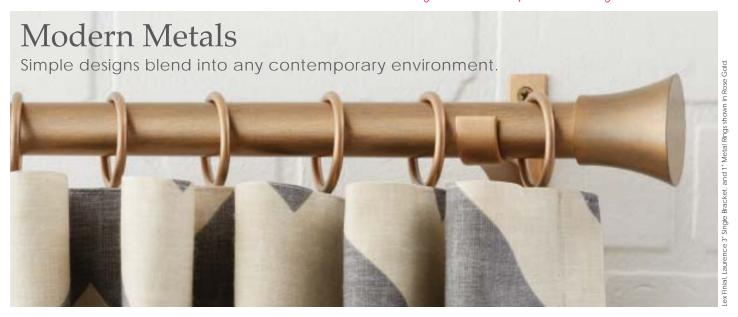




(1" Hand Drawn Traverse System, see pages 78-80.)



The Collar is a Finial Accessory. Add it to the Transitional Metal Finial for a Traditional look.



1" Modern Metal Finials Not compatible with 1" Hand Drawn Traverse System.

*Remember: Luna End Cap covers %" of the pole. Finished pole length may need to be increased

accordingly.



Luna End Cap* QS100LUEC 3/4" W 11/4" DIA Midnight



Ella QS100ELAFI 11/2" W 15/8" DIA Oil Rubbed Bronze



Lex QS100LXFI 13/4" W 2" DIA Antique Brass



Cole QS100COFI 31/4" W 11/2" DIA Brushed Nickel



Elm QS100EMFI 11/8" W 2" DIA Midnight



Nora QS100NOFI 2" W 21/4" DIA Oil Rubbed Bronze



Knox - Crystal QS100KNFI 11/4" W 21/4" DIA pole shown in Antique Brass



Elm - Smoke Glass QS100EMFIGL 11/8" W 2" DIA Rose Gold



Nora - Mercury Glass QS100NOFIGL 21/8" W 23/8" DIA Brushed Nickel

1" Modern Metal Finials are available in 5 quick ship metal finishes:



BRUSHED NICKEL



MIDNIGHT



ROSE GOLD



ANTIQUE BRASS **QSAB**



OIL RUBBED BRONZE **QSORB**





1" Transitional Metal Finials* Compatible with 1" Hand Drawn Traverse System, see page 78.

*Remember: Each finial on this page covers %" of the pole. Finished pole length may

need to be increased

accordingly.



Luna End Cap QS100LUEC 3/4" W 11/4" DIA Rose Gold



Ella with Cuff QS100ELAFICU 21/4" W 15/8" DIA Antique Brass



Lex with Cuff QS100LXFICU 21/2" W 2" DIA Rose Gold



Cole with Cuff QS100COFICU 4" W 11/2" DIA Midnight



Elm with Cuff QS100EMFICU 17/8" W 2" DIA Oil Rubbed Bronze



Nora with Cuff QS100NOFICU 23/4" W 21/4" DIA Brushed Nickel



Knox - Crystal with Cuff QS100KNFICU 2" W 21/4" DIA Midnight



Elm - Smoke Glass with Cuff QS100EMFIGLCU 17/8" W 2" DIA Oil Rubbed Bronze



Nora - Mercury Glass with Cuff QS100NOFIGLCU 27/8" W 23/8" DIA Antique Brass

1" Transitional Metal Finials are available in 5 QUICK SHIP METAL FINISHES:



BRUSHED NICKEL



MIDNIGHT



ROSE GOLD



ANTIQUE BRASS **QSAB**



OIL RUBBED BRONZE **QSORB**



QUICK SHIP Metal 1" [Orders received by noon CST ship the same day!]

1" Metal Holdbacks INCLUDE STEMS (Select 2", 4", or 6" stem projection.) Holdback projection indicates distance from wall to back of medallion. Sold in pairs.

Blake - Mercury Glass 3" DIA 2%:" thick

Rose Gold



2" projection	QSBKHB2
4" projection	QSBKHB4
6" projection	QSBKHB6

Jem 21/2" DIA

3/8" thick Midnight



2" projection	QSJEHB2
4" projection	QSJEHB4
6" projection	QSJEHB6

Mara 3" DIA ⅓" thick Oil Rubbed Bronze

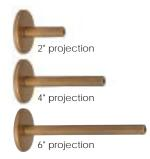


2" projection	QSMARHB2
4" projection	QSMARHB4
6" projection	QSMARHB6

Metal Holdback Stems

Base: 2" DIA Stem: ½" DIA Rose Gold

2", 4", or 6" projection must be selected.





1" Metal Holdbacks are available in 5 quick ship metal finishes:



BRUSHED NICKEL







QSAB



OIL RUBBED BRONZE





1" Metal Brackets, Poles, Rings & Accessories

1" Metal Brackets

Return indicates distance from wall to center of pole.



31/2" return Walnut

3¾" H backplate

6" return Antique Brass



Front view when installed

1" Metal Inside Mount QS100MIBK 3/4" W

1⅓" H 15/8" D Oil Rubbed Bronze (Sold in pairs)



1" Accessories

1" Ring

36" Clear Acrylic Wand QSAC36WAND 1/2" DIA

36"L Acrylic, clear only

Ring Drop indicates distance from bottom

1" Metal Ring QS100MRI

of pole to bottom of ring.

3/16" W

11/2" ID

1%" OD

3/4" drop

Rose Gold

48" Clear Acrylic Wand QSAC48WAND 1/2" DIA 48" L Acrylic, clear only



1" Hinged Resin Elbow QS100REL 11/8" DIA 31/4" overall length 1%" length of each side when bent Midnight





1" Metal Ceiling Mount QS100MCMBK 2" DIA ceiling plate 21/4" H 21/8" drop (distance from ceiling to bottom of pole) Rose Gold





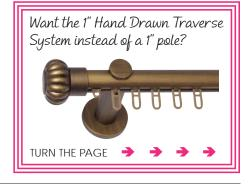
Oil Rubbed Bronze



1" metal poles are sold in 2 foot increments. 2 foot minimum. Poles will be cut to specified lengths. Fall off will not be saved or shipped.

Custom cut metal poles are produced with steel threaded ends.

Maximum continuous length is 12 feet. Every pole ships with a splicing screw.



1" Metal Brackets, Poles, Rings & Accessories are available in 5 QUICK SHIP METAL FINISHES:







ROSE GOLD



ANTIQUE BRASS



OIL RUBBED BRONZE




1" Hand Drawn Traverse Finials Transitional


Transitional Metal Finials


Located on page 74



Add a Traditional Collar







1" Transitional Metal Finials and Traditional Collars are available in 5 QUICK SHIP METAL FINISHES:



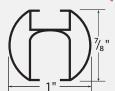






OIL RUBBED BRONZE **QSORB**







shown in Brushed Nickel Finish; Cole with Cuff Finial and Luna End Cap sold separately.

1" Hand Drawn Traverse System recommended for lightweight draperies

1" Hand Drawn Traverse System INCLUDES:

- Track(s): Continuous track available up to 8'; spliced lengths available up to 16'.
- Brackets
- · Components: Glides and Glide Stop(s)*
- 48" Clear Acrylic Wand(s)*

*Note: Each Center Draw Track includes 2 Glide Stops and 2 Acrylic Wands. Each One-Way Draw Track includes 1 Glide Stop and 1 Acrylic Wand.

Finials sold separately.

- · Transitional Finials must be ordered with all 1" Hand Drawn Traverse Systems.
- Only 1" Transitional Metal Finials can attach to the track.
- · If a Traditional Collar is added to the 1" Transitional Finial, it will still fit the track.

Maximum drapery weight - 2 lbs/ft.

Order in 3 Easy Steps:

Step 1: Select your Draw.

Single Center Draw QS100TR01

31/2" Single 6" Single Ceiling Mount

Single One-Way Draw QS100TR03



Available Brackets 31/2" Single 6" Single Ceiling Mount

Step 2: Select your Bracket.

Available Brackets

Double Center Draw QS100TR05

Available Brackets Double Bracket Ceiling Mount

Double One-Way Draw



Available Brackets Double Bracket Ceiling Mount

Step 3: Purchase your Transitional Finials, sold separately. See page 74.

1" Hand Drawn Traverse Systems are available in 5 Quick ship metal finishes:



QSBN

MIDNIGHT QSMID



ROSE GOLD



ANTIQUE BRASS OIL RUBBED BRONZE

INCLUDED IN SYSTEM: 1" Hand Drawn Traverse Brackets

Available in 5 Quick Ship Metal finishes. Brackets must be installed every 3-4 feet. Bracket return indicates distance from wall to center of track. See System Quantity Chart below for quantity of brackets included with each system. Additional brackets may be ordered separately.

Bracket style must be specifed on your order.



1" Traverse 31/2" Single Bracket QS100TRSBK 21/8" DIA backplate 31/2" return Antique Brass



1" Traverse 6" Single Bracket QS100TRS6BK 21/8" DIA backplate 6" return Oil Rubbed Bronze



1" Traverse Ceiling Mount **Bracket** QS100TRCMBK 21/8" DIA ceiling plate 21/4" H 2¾" return 21/2" drop (distance from ceiling to bottom of track)



1" Traverse Double Bracket QS100TRDBK 21/8" DIA backplate 6" front return 3" back return **Brushed Nickel**

INCLUDED IN SYSTEM: 1" Hand Drawn Traverse Components

Components will be provided in the color that best matches the Quick Ship Metal finish, unless otherwise specified. See Component Color Chart below. See System Quantity Chart below for quantity of glides included with each system. Additional components may be ordered separately.

Standard Wheeled Glide

QS100GLIDE 3/8" W 3/4" drop (distance from bottom of track

to bottom of eyelet interior when installed)





Bronze





Champagne





Glide Stop anchors the drapery panel at the end of the track. QS100GSTOP

3/8" W

Rose Gold

1/4" drop (distance from bottom of track to bottom of eyelet interior when installed)



Bronze

White Glide Stop may be substituted: please specify on order.



Champagne ĊН





White WH



QS100TRSPL

- · connects the ends of two tracks
- installs into top channel
- included with all systems over 8'

1" Hand Drawn Traverse System Component Color Chart

White

WH



BRUSHED NICKEL **OSBN**



MIDNIGHT **OSMID**



ROSE GOLD **QSRG**



ANTIQUE BRASS **QSAB**



OIL RUBBED BRONZE **OSORB**

Component* Color	Champagne	Bronze	Gold	Gold	Bronze	
White may be substituted	Yes	Yes	Yes	Yes	Yes	
(Must be specified on order	r.)					

^{*}Components include Standard Wheeled Glide and Glide Stop.

SYSTEM QUANTITY CHART

	Continuous Track Length				Spliced Track Length										
Quantity included per set will be based on total system length	2'	3'	4'	5'	6'	7'	8'	9'	10'	11'	12'	13'	14'	15'	16′
Glides (4 per foot, includes Glide Stop)	8	12	16	20	24	28	32	36	40	44	48	52	56	60	64
Brackets (1 per every 3-4 feet)	2	2	2	3	3	3	4	4	4	5	5	5	6	6	6



Quick Ship Luxe Line finishes



BRUSHED NICKEL QSLXBN



BLACK QSLXBK



ANTIQUE BRASS QSLXAB



Luxe Line Hand Drawn Traverse System recommended for lightweight draperies

Luxe Line Finials only fit Luxe Line Hand Drawn Traverse System. Sold Separately.



Luxe Line Finials are available in 3 quick ship luxe line finishes:



BRUSHED NICKEL



BLACK QSLXBK



ANTIQUE BRASS QSLXAB



Luxe Line Hand Drawn Traverse System recommended for lightweight draperies

Luxe Line Hand Drawn Traverse System INCLUDES:

- Track(s): Continuous track available up to 8'; spliced lengths available up to 16'.
- Brackets
- Components: Glides and Glide Stop(s)*
- 48" Clear Acrylic Wand(s)*

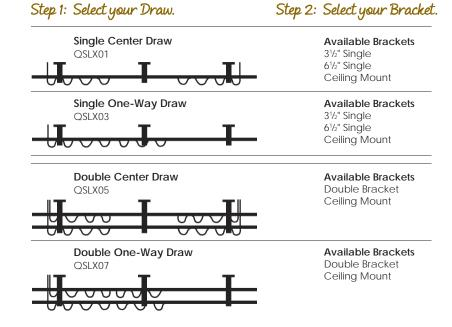
*Note: Each Center Draw Track includes 2 Glide Stops and 2 Acrylic Wands. Each One-Way Draw Track includes 1 Glide Stop and 1 Acrylic Wand.

Finials sold separately.

- Luxe Line Finials must be ordered with all Luxe Line Hand Drawn Traverse Systems.
- Only Luxe Line Finials can attach to the track.

Maximum drapery weight - 2 lbs/ft.

Order in 3 Easy Steps:



Step 3: Purchase your Luxe Line Finials, sold separately. See page 82.

Luxe Line Hand Drawn Traverse System is available in 3 QUICK SHIP LUXE LINE FINISHES:



BRUSHED NICKEL QSLXBN



BLACK QSLXBK



ANTIQUE BRASS

INCLUDED IN SYSTEM: Luxe Line Hand Drawn Traverse Brackets

Available in 3 Quick Ship Luxe Line finishes. Brackets must be installed every 3-4 feet. Bracket return indicates distance from wall to center of track. See System Quantity Chart below for quantity of brackets included with each system. Additional brackets may be ordered separately.

Bracket style must be specifed on your order.



Luxe 31/2" Single Bracket **QSLXTRSBK** 21/8" H backplate

11/4" W 31/2" return Brushed Nickel



Luxe 61/2" Single Bracket

QSLXTRS6BK 21/8" H backplate 11/4" W 61/2" return Antique Brass



Luxe Ceiling Mount Bracket

QSLXTRCMBK 25/8" H 21/8" W ceiling plate 1%" return 3" drop (distance from ceiling to bottom of track) Brushed Nickel



Luxe Double Bracket

QSLXTRDBK 21/8" H backplate 11/4" W 61/2" front return 3%" back return

INCLUDED IN SYSTEM: Luxe Line Hand Drawn Traverse Components

Components will be provided in the color that best matches the Quick Ship Luxe Line finish, unless otherwise specified. See Component Color Chart below. See System Quantity Chart below for quantity of glides included with each system. Additional components may be ordered separately.

Standard Wheeled Glide

QSLXGLIDE 3/8" W 3/4" drop (distance from bottom of track to bottom of eyelet interior when installed)

White Glide may be substituted; please specify on order.



Bronze



Champagne



Glide Stop anchors the drapery panel at the end of the track.

QSLXGSTOP 3/8" W

1/4" drop (distance from bottom of track to bottom of eyelet interior when installed)



White Glide Stop may be substituted; please specify on order.



Bronze

B7





Champagne

СН





White WH



QSLXSPL

- Connects the ends of two tracks
- Installs into top channel
- included with all systems over 8'

Luxe Line Hand Drawn Traverse System Component Color Chart

White

WH



BRUSHED NICKEL **QSLXBN**



ANTIQUE BRASS **QSLXAB**



BLACK QSLXBK

Component* Color	Champagne	Gold	Bronze
White may be substituted	Yes	Yes	Yes
(Must be specified on order.)			

^{*}Components include Standard Wheeled Glide and Glide Stop.

SYSTEM QUANTITY CHART

		Continuous Track Length Spliced Track Length													
Quantity included per set will be based on total system length	2'	3'	4'	5'	6'	7'	8'	9'	10'	11'	12'	13'	14'	15′	16'
Glides (4 per foot, includes Glide Stop)	8	12	16	20	24	28	32	36	40	44	48	52	56	60	64
Brackets (1 per every 3-4 feet)	2	2	2	3	3	3	4	4	4	5	5	5	6	6	6



Quick Ship wood and resin finishes



PLATINUM QSPL



WALNUT QSWAL



ROSE GOLD QSRG



ANTIQUE BRASS QSAB



OIL RUBBED BRONZE QSORB



Moderate Size. Big Statement. With poles small enough for a rod pocket and finials that make a BIG statement,

13/8" may be your perfect size.



1%" Resin Finials



Lowell End Cap QS138LOEC 1"W 13/4 " DIA Walnut



Bradford QS138BRFI 31/4" W 21/4" DIA Walnut



Harper QS138HAFI 3 " W 23/4 " DIA Platinum



Rose - Crystal QS138ROFI 2¾ "W 2¾ "DIA Antique Brass



Lillian QS138LIFI 4 "W 3% " DIA Rose Gold



3½ "W 35/8" DIA Rose Gold



June QS138JUFI 23/4 "W 23/4 " DIA Oil Rubbed Bronze



Lillian - Mercury Glass QS138LIFIGL 4 " W 31/2 " DIA

Platinum



QS138EAFI 23/8 " W 31/2 "DIA Oil Rubbed Bronze



13/8" Holdbacks include stems

(Select 2", 4", or 6" stem projection.) Holdback projection indicates distance from wall to back of medallion. Sold in pairs.

Metal Holdbacks include Metal Holdback Stems

Blake -Mercury Glass 3" DIA 2%" thick

Rose Gold

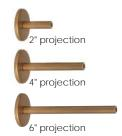


2" projection	QSBKHB2
4" projection	QSBKHB4
6" projection	QSBKHB6

Metal Holdback Stems

Base: 2" DIA Stem: 1/2" DIA Rose Gold

2", 4", or 6" projection must be selected.



Resin Holdbacks include Resin Holdback Stems

Clark 3" DIA 1" thick



2" projection	QSCKHB2
4" projection	QSCKHB4
6" projection	QSCKHB6

Trudy 4³/₄" DIA ³/₄" thick Walnut



2" projection	QSTRHB2
4" projection	QSTRHB4
6" projection	QSTRHB6

Brooks 4" DIA 11/4" thick Rose Gold



2" projection	QSBRHB2
4" projection	QSBRHB4
6" projection	QSBRHB6

Miranda 5" DIA 11/2" thick Platinum



2" projection	QSMIHB2
4" projection	QSMIHB4
6" projection	QSMIHB6

Resin Holdback Stems

Base: 31/8" DIA Stem: 3/4" DIA Platinum

2", 4", or 6" projection must be selected.





13/8" Finials & Holdbacks are available in 5 quick ship wood and resin finishes:



PLATINUM QSPL



WALNUT QSWAL



ROSE GOLD QSRG



ANTIQUE BRASS



OIL RUBBED BRONZE **QSORB**



1%" Brackets, Poles, Rings & Accessories

13/8" Metal Brackets

Return indicates distance from wall to center of pole.



Winston 3" Single QS138WSSBK 3/4" W 3¾" H backplate 31/2" return Walnut



QS138WSS6BK 3/4" W 3¾" H backplate 6" return Antique Brass



3" back return Both cradles hold 1%" diameter pole. Oil Rubbed Bronze



Front view when installed

1%" Metal Inside Mount

QS138MIBK 1" W 11/4" H 21/8" D Platinum (Sold in pairs)



1%" Metal Ceiling Mount QS138MCMBK 2" DIA ceiling plate 25%" drop (distance from ceiling to bottom of pole) Rose Gold

1%" Resin Brackets

Return indicates distance from wall to center of pole.



William 3" Single QS138WISBK 1" W 31/2" H backplate 3¾" return Walnut



QS138WIS6BK 31/2" H backplate 63/4" return Rose Gold



QS138WIDBK 1" W 3%" H backplate 63/4" front return 31/4" back return Both cradles hold 1%" diameter pole. Antique Brass

1%" Rings

Drop indicates distance from bottom of pole to bottom of ring.



13/8" Wood Ring QS138WRI 1/2" W 13/4" ID 25/8" OD ¾" drop Platinum



13/8" Metal Ring QS138MRI 3/16" W 13/4" ID 21/4" OD 1/2" drop Rose Gold

1%" Accessories



36" Clear Acrylic Wand QSAC36WAND 1/2" DIA 36 "L Acrylic, clear only

48" Clear Acrylic Wand QSAC48WAND 1/2" DIA 48" L Acrylic, clear only



1%" Hinged Resin Elbow QS138REL 15/8" DIA 31/8" overall length 115/16" length each side when Oil Rubbed Bronze

1%" Wood Poles



Smooth Q\$138SM Rose Gold



Fluted QS138FL Rose Gold



1%" smooth and fluted wood poles are sold in 2 foot increments. 2 foot minimum. Poles will be cut to specified lengths. Fall off will not be saved or shipped.

Maximum continuous length is 12 feet.

Every pole ships with a splicing screw.

13/8" Brackets, Poles, Rings & Accessories are available in 5 quick ship wood and resin finishes:



PLATINUM



WALNUT



ROSE GOLD QSRG



ANTIQUE BRASS QSAB



OIL RUBBED BRONZE **QSORB**





Quick Ship wood and resin finishes



PLATINUM QSPL



WALNUT QSWAL



ROSE GOLD QSRG



ANTIQUE BRASS QSAB



OIL RUBBED BRONZE QSORB





21/4" Resin Finials



Brinley End Cap QS214BREC 1½" W 2¾" DIA Antique Brass



Oliver QS214OLFI 3³/₄" W 3³/₄" DIA Platinum



Adelaide QS214ADFI 5" W 3½" DIA Antique Brass



Hazel - Crystal QS214HZFI 23/4" W 31/4" DIA Walnut



QS214FIFI 4" W 51/4" DIA Oil Rubbed Bronze



Adelaide -**Mercury Glass** QS214ADFIGL 5" W 3%" DIA Rose Gold



Stella QS214STFI 21/4" W 31/4" DIA Platinum



QS214BEFI 41/4" W 4" DIA Walnut



Edward QS214EDFI 41/4" W 31/4" DIA Oil Rubbed Bronze



Elegant and dramatic, large scale finials provide instant distinction to any window.

21/4" Holdbacks INCLUDE STEMS

(Select 2", 4", or 6" stem projection.) Holdback projection indicates distance from wall to back of medallion. Sold in pairs.

Metal Holdbacks include Metal Holdback Stems

Blake -Mercury Glass 3" DIA 2%" thick

Rose Gold



2" projection	QSBKHB2
4" projection	QSBKHB4
6" projection	QSBKHB6

Metal Holdback Stems

Base: 2" DIA Stem: 1/2" DIA Rose Gold

2", 4", or 6" projection must be selected.



Resin Holdbacks include Resin Holdback Stems

Clark 3" DIA 1" thick Antique Brass



2" projection QSCKHB2 4" projection QSCKHB4 6" projection QSCKHB6

Trudy 4³/₄" DIA ³/₄" thick Walnut



2" projection	QSTRHB2
4" projection	QSTRHB4
6" projection	QSTRHB6

Brooks 4" DIA 11/4" thick Rose Gold



2" projection	QSBRHB2
4" projection	QSBRHB4
6" projection	QSBRHB6

Miranda 5" DIA 11/2" thick Platinum



2" projection	QSMIHB2
4" projection	QSMIHB4
6" projection	QSMIHB6

Resin Holdback Stems

Base: 31/8" DIA Stem: 3/4" DIA Platinum

2", 4", or 6" projection must be selected.





21/4" Finials & Holdbacks are available in 5 quick ship wood and resin finishes:



PLATINUM QSPL



WALNUT **QSWAL**



ROSE GOLD QSRG



ANTIQUE BRASS



OIL RUBBED BRONZE **QSORB**



21/4" Brackets, Poles, Rings & Accessories

21/4" Metal Brackets

Return indicates distance from wall to center of pole.



Harlan 3" Single QS214HASBK 3¾"H backplate 41/8" return Oil Rubbed Bronze



QS214HAS6BK 3/4 "W 3¾" H backplate 6" return Platinum



QS214HADBK 3/4" W 3¾" H backplate 6" front return 2%" back return Front cradle holds 21/4" diameter pole: back cradle holds1%" diameter pole. Walnut

QS214MIBK

Antique Brass

(Sold in pairs)

1" W

15/8" H

27/8" D



Front view when installed.

21/4" Metal Ceiling

Mount QS214MCMBK 1" W x 31/4" D ceiling plate 1" W 33/4" H 31/4" D 3%" drop (distance from ceiling to bottom

Oil Rubbed Bronze

21/4" Resin Brackets

Return indicates distance from wall to center of pole.



21/4" William 3" Single QS214WISBK 1" W 4" H backplate 41/8 " return Platinum



21/4" William 6" Single QS214WIS6BK 1" W 4" H backplate 71/8" return Walnut



QS214WIDBK 1" W 31/8" H backplate 71/8" front return 31/4" back return Front cradle holds 21/4" diameter pole; back cradle holds 1%" diameter pole. Rose Gold

21/4" Rings

Ring Drop indicates distance from bottom of pole to bottom of ring.



21/4" Wood Ring QS214WRI 1/2" W 25/8" ID 35/8" OD %" drop Antique Brass



21/4" Metal Ring QS214MRI 1/4" W 21/2" ID 3" OD 1/2" drop Oil Rubbed Bronze

21/4" Accessories



36" Clear Acrylic Wand QSAC36WAND 1/2" DIA 36″L Acrylic, clear only

48" Clear Acrylic Wand QSAC48WAND 1/2" DIA 48" L Acrylic, clear only



21/4" Hinged Resin Elbow QS214REL 23/8" DIA 5% "overall length 2% "length each side when bent Antique Brass

21/4" Wood Poles



Smooth QS214SM Platinum







Fluted QS214FL Platinum

21/4" smooth and fluted wood poles are sold in 2 foot increments. 2 foot minimum. Poles will be cut to specified lengths. Fall off will not be saved or shipped.

Maximum continuous length is 12 feet. Every pole ships with a splicing screw.

21/4" Quick Ship Finials, Fascia, and Finishes available in Corded and Motorized Traverse. 10 - 15 DAY LEAD TIME. SEE PAGES 61 - 68.





of pole)

PLATINUM



WALNUT



ROSE GOLD OSRG



ANTIQUE BRASS QSAB



OIL RUBBED BRONZE OSORB



General Info

DODT	TOLIO FINICIIES		
	FOLIO FINISHES		
AM	Amulet		
AND	Andiron		
AG	Antique Gold		
AGL	Antique Gold Leaf		
AB	Art Bronze		
BW	Barnwood		
BL	Black		
CIN	Cinnamon		
DC	Dark Chocolate		
ET	Eternal		
FL	Firelight		
GR	Goldenrod		
GOS	Gossamer		
HA	Halo		
JA	Java		
LIN	Linen		
	Mink		
ML	Moonlight		
MYS	Mystic New Age Bronze		
PAR	Parchment		
SH	Shimmer		
SM	Silver Maple		
SPW	Spicewood		
SPG	Spun Gold		
ST	Starlet		
TIM	Timber		
TTM	Titanium		
URB	Urban Bronze		
WH	White		
	T MATCH™ FINISHES		
PPMEF	Eggshell Sheen Level		
PPMHGF	High-Gloss Sheen Level		
PPMGLITTER	Glitter Highlights		
PPMGOLD	Gold Highlights		
PPMROSEGOLD	Rose Gold Highlights		
PPMSILVER	Silver Highlights		
	K SHIP FINISHES		
2010			
	1" METAL		
QSAB	Antique Brass		
QSBN	Brushed Nickel		
QSMID	Midnight		
QSORB	Oil Rubbed Bronze		
QSRG	Rose Gold		
0.51.41.5	LUXE LINE		
QSLXAB	Antique Brass		
QSLXBN	Brushed Nickel		
QSLXBK	Black		
	WOOD AND RESIN 1%" and 21/4"		
QSAB	Antique Brass		
QSORB	Oil Rubbed Bronze		
QSPL	Platinum		
QSRG	Rose Gold		
QSWAL	Walnut		

Finishes

Finishes with antiquing, dusting, or glazing will vary from product to product depending on the level of detail. Areas with deeper recesses will appear darker than smooth areas.

For the best possible finish match, refer to the 2014 Paris Texas Hardware Finish Chips. These chips have smooth, fluted, and carved detailed areas, enabling you to see the beautiful shadings and highlights that make our finishes so special.

Strike-offs: For an additional fee, Paris Texas Hardware can provide a sample of your Portfolio or PTH Perfect Match™ finish on any wood or metal pole as requested. Customer approval of the strike-off sample is required before production will begin.

Touch up paint can be sent to the customer on request, for an additional charge.

Materials

Some finials, brackets, holdbacks, and rings are made of resin composite materials. Resin may be damaged by cutting, drilling, or attempting to alter the size or shape of products. Some items are made of cast aluminum or stamped steel. Wood poles and wood rings are made of various hardwoods. Metal poles and metal rings are made of steel.

Poles & Rods

Poles may be spliced together using a dowel splicing screw, which is included with each pole. We recommend a center support bracket for pole lengths in excess of four feet. We cannot guarantee against sagging caused by unsupported spans greater than our recommended four feet.

Finials & Holdbacks

All finials and holdbacks are sold as pairs. Most resin finial bases have a 1/8" recess for a clean pole fit. Resin finials are fitted with a dowel screw that may not be removed without damaging the finial

Brackets

Brackets are sold individually. Depending on the style of the bracket, there are three wall mounting styles; key lock, round mounting plate, or front drill. Some heavier treatments may require stronger fasteners (mollies and screws) than those included with the brackets. Brackets should be installed securely into wall studs.

Rings

Rings are sold individually. Eyelets are not detachable from resin rings. Excessive movement of rings on the top of the pole will naturally abrade the finish. We discourage using heavy treatments with the 1" resin rings. We recommend three to four rings per foot of finished pole length, or six to seven rings per width of fabric.

GENERAL INFO

Production Time

Purchase orders are processed once they are received by Paris Texas Hardware. Incomplete information will delay processing and shipping. Quick Ship collections are in stock and ship within 24 hours. Quick Ship orders received before noon CST ship the same day. Portfolio custom collection is hand finished and ships within 10-15 business days.

Corded and Motorized Traverse Systems

Traverse systems are available for 2" and 21/4" Portfolio and 21/4" Quick Ship Wood and Resin. Production time for traverse system orders is 10-15 business days. Please refer to pages 61-68 for available pole sizes and finishes.

Pricing and Terms

Pricing found in the Paris Texas Hardware Price List are our Suggested Retail Prices. Prices are subject to change without notice. Prices are quoted exclusive of Freight and Packaging. The Buyer should always inspect the product upon receipt.

IMPORTANT: Please note that your order will be placed with an authorized Paris Texas Hardware Distributor. While most of the following will generally apply, your distributor may have terms and conditions of the sale that will vary from what is stated here.

Returns, Changes, and Cancellations

All Portfolio and PTH Perfect Match™ products are custom painted and may not be returned. Orders may not be changed or cancelled once production has begun.

Quick Ship items may be returned if poles are uncut and all products are received in sellable condition. A restocking fee of 40% will apply and the customer will prepay freight. All returns must be authorized by the Paris Texas Hardware customer service department, and are authorized at our discretion, given the circumstances and nature of each order. A Return Authorization Number (RA#) must be issued by customer service, and the RA# must be noted on all return packages. Return Credit is issued on returned goods that are inspected and deemed undamaged. Customers should exercise care to adequately package return goods. Return Credit will not be issued for unauthorized returns or damaged returns.

Shipping

All hardware orders are shipped FOB Dallas, Texas. Poles over 100" MUST be shipped by common carrier. Please see the Paris Texas Hardware Retail Price List for applicable Freight and Packaging fees.

Damaged Goods and Freight Claims

Immediately upon receipt, your order should be inspected to ensure that there is no concealed damage from shipping. To report a claim, contact your Paris Texas Hardware distributor. Damage and freight claims must be made within 15 days of receipt of goods. Claims reported after 15 days will not be accepted. To expedite the claim process, please provide your distributor with the following information: purchase order number, Paris Texas Hardware order number, shipping phone number and address, and a complete list of damaged items. Freight companies require all packaging materials and damaged items to be kept for inspection. Merchandise damaged in shipping will be replaced. Our policy is that we replace damaged product per the original order.

Please note on the Bill of Lading If there is any possibility of concealed damage.

Installation

We recommend using a professional installer. Installation hardware is included. The fasteners (screws and mollies) may not be appropriate for every installation or wall material. Brackets and holdbacks should be installed securely into wall studs when possible. Paris Texas Hardware will not assume responsibility for damages incurred by improperly mounted or inadequately supported hardware.

— Special thanks to Duralee and RM Coco for providing many of the gorgeous fabrics featured in our catalog.