

## TIMPAC HEALTHCARE

Lasers

Dermatoscopy

BION
Peels & Serum

Radiofrequency

Diagnostics

Consumables

Liposuction

www.timpac.in





Timpac Healthcare, an ISO 9001:2008 certified organization offers the Expertise with an Experience of over 38 years in providing solutions to the Medical Fraternity and takes pride in achieving rapid growth whilst exercising ethical practices. Timpac has a strong sales and distribution network with a team of rich experienced exuberant youth, catering to over 6,500 happy customers across India and many abroad. Timpac takes pride in employing the largest pool of trained engineers as Service Experts in the Industry, to ensure that the sales process doesn't only result in a momentary gratifying experience, but a long lasting relationship, between the organization and the client. With the Corporate Head Office in New Delhi, branch offices in Mumbai and representatives in all major cities, Timpac's nation-

wide presence ensures its customers that we are never too far from them.

To gain the long lasting confidence of our clientele, our team follows the motto to offer quality in both sales and after sale service, with the focus towards providing World-class Solutions with the Latest Technology available worldwide, in accordance with the real needs of the customer.

Established as manufacturers of Physiotherapy Equipments, Timpac forayed into Import and Marketing of Obesity Management technology in the Mid-90's, and then swiftly expanded it's trading arm to various branches of Aesthetics and Medicine, to become the leading company in the narrow niche that Timpac Specializes in. With Vast Experience, Strong Industry Relationships, Global Exposure and Strategic Alliances with Global Leaders, Timpac offers Complete Solutions and Implementation for:

- Dermatology Clinics
- Cosmetology Clinics/Departments
- Clinical Obesity Management Facilities
- Wellness Clinics & Medi-Spas
- Anti-Aging Clinics

• Timpac maintains it's over decade long leadership in the industry by consistently offering more to it's clients, whether it is through The International Institute for Training and Research in Aesthetic Wellness (IITRAW), a training

cademy, with faculties from around the world, offering training programs for young and seasoned professionals. Each endeavor makes Timpac the most trusted resource for most of the leading Doctors, Institutions, and Corporate in the core areas of Timpac's operations.

Consulting and knowledge sharing are the core of Timpac's operations, utilizing every bit of the expertise gained by our experienced consultants in Conceptualization, Implementation, Training and Marketing of complete Projects, understanding the diversity and uniqueness of each project, with customized solutions, keeping in mind Vision of our Clients and the Satisfaction of their Clients.

# ACHIEVEMENT 2022 BEST MEDICAL LASERS & EQUIPMENTS COMPANY

TIMPAC HEALTHCARE PVT. LTD.





Α

#### **NEW IN 2024**

- Dermlite 5 fastest selling and latest dermatoscope from
   Dermlite and best seller to dermatology medical students
- Dermatoscope Lumio favourite of senior dermatologists
- Government Medical college Yavatmal set of 3 lasers
  - 1. Timpac Q switched Nd Yag Tim200Q
  - 2. Timpac Co2 laser Tim 200C
  - 3. Timpac Diode laser 4 wavelength Tim 4W200D
- AIIMS delhi and AIIMS Rishikesh
  - 1. Cortex Dermalab combo 4

- Timpac Excimer UA FDA approved Excimer
- Amity L for extensive Hydra facial
- BlackTree Hair regrowth solution
- Kentamed RF-B 120 Watts with Timer and Bipolar cut and coagulate for Subscision of acne scars with Dr Somesh subscision needle
- Timpac Freezpen USA FDA approved
- Black tree hair regrowth solution
- Bion : Peels & Serums
- Biotec Italy- Plasma Wave & Peel
- Biotec Italy- HIFU- No Consumable
  - Timpac Italy Non Surgical Slimming & Facelift

#### **Timpac Healthcare - Contacts**

Corporate Office (Delhi):

A-15, 1st Floor, Front Side, Naraina Industrial Area Phase-2, New Delhi-110028 (India). Tel.: +91-11-45673300/20/24/40, +91-9811083717

Mumbai Office: Flat 4, Tulsi II, Four Bunglows Versova, Andheri (W) Mumbai - 400058

#### info@timpac.in | www.timpac.in

Place Your Orders orders@timpac.in +91 9312234734

篇

Place Orders Online www.shoptimpac.in

Service Support service@timpac.in +91 9811097837 Customer Care wecare@timpac.in +91 9311758904

Account: Timpac Healthcare Private Limited

Bankers: ICICI Bank, E-47, Naraina Vihar, New Delhi - 110028

A/c#033505003785 | IFSC Code: ICIC0000335 | Account Type-Current

#### Timpac WeCare - For you, WeCare!





## Which Dermlite Suits Your Practice?



World's First
Variable Polarization



Made in USA

Page No. 1



# **LUMIO II**









## 4MHz / 100 Watt

**250 Units Sold** 

# **Ultimate Radiofrequency Surgery**

- 4MHZ MONOPOLAR & BIPOLAR
- Face & Body Tightening Electrodes\*
- Insulating Needle\* for White Hair
- Dr. Somesh Subcision Needle

Page No. 4-5







## **Fractional CO2 Laser**

## **Application**

- Scars (Acne scars, Burn scars, Surgical scars)
- Photo-damaged Skin (Large pores, Skin tone, SKin texture improvement
- Wrinkle
- Whitening
- Fractional skin resurfacing















Scan Mode

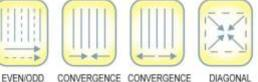


SEQUENCE












Made in Korea







## State of the Art Peels



Skin Deep **Brightening System** 

## **Glycolic Peels**





**Skin Renewal System** 

Page No. 25-26



Neutralizer **Pre Peel Cleaser** 



BHF 1 BHF 2



Hydrafacial Solution System

**Skin Clear Solution Skin Pure Solution Skin Hydration Solution** 

# Contents....

S.No.	Particulars P	age No.
1	Dermlite (Dermatoscopy DI5)	1-3
2.	Kentamed (Radiofrequency Surgery & Face Tightening)	4-5
3.	Timpac Q-Switched Nd:Yag	6
4.	Timpac Fractional CO2	7
5.	Timpac Diode Laser	8-9
6.	Timpac Freezpen	10
7.	Cortex (Skin Ultrasound, DSM III Colormeter, Cryocan)	11-13
8	VIP Lipoline DUO (Non Surgical Slimming & Weight Loss)	14
9	TIM EMRF (Slimming Electromagnetic & RF)	15
10	Timpac Acugel (Ultrasound Assisted Dermaelectroporation)	16
11	Hydrafacial	17
12	Biotec Intrajet (RF & Electroporation)	18
13	Biotec Intrajet (Ultrasound)	19
14	Explore (Microneedling)	20
15	Dana Hiqueen (HIFU Laser)	20
16	Moller (Power Assisted LipoSuction)	21
17	Asclepion Pro Yellow Laser (Vascular & Melasma Laser)	22
18	Asclepion MedioStar Monolith (Diode Hair Removal)	23-24
19	Bion (Peels & Serum)	25-27
20	Layun (Thread Lift)	28
21	Aesthetic Devices	29
22	Mesogun	30
23	Laser Accessories	30
24	Microdermabrasion	31
25	Dermatosurgery Instruments	31
25	Motorized Bed & Medical Devices Accessories	31
26	UV Photo therapy	32
27	Excimer (Vitiligo Laser)	32

## **SKIN DIAGNOSTICS**



## DermLite

## Accurate Diagnostic Leads To Precise Treatment

## DL5

World's First Variable Polarization

System In A Hybrid Dermatoscope



- Rechargeable, includes charging base
- super practical with 100 mm ruler
- 16x white,
- 4x UV (365nm),
- 4x Pigmentboost,
- 1 torch LED.
- ø32mm 10x
- MCC<sup>TM</sup> adapter

## DL4

**World's Best-Selling Dermatoscope** 



- Polarized & Non-Polarized
- 18 white LEDs (12 Polarized,6 Non-Polarized), 6 Orange PolarizedLEDs
- IceCap™
- Pigment Boost™ Plus
- ø30mm 10x

## **SKIN DIAGNOSTICS**



## **DermLite**

## Accurate Diagnostic Leads To Precise Treatment

#### **DL200 HYBRID**



#### **Pocket Dermatoscope**

- Polarized & Non-Pol.
- 21 white LEDs (15 pol., 6 non-pol.)
- IceCap™
- PigmentBoost™
- ø25mm 10x
- Longer Battery Life
- Infection Control Caps

#### DL3N

- 25 mm four-element lens,
- 28 high-powered LEDs and the all-new
- PigmentBoost™ illumination.
- Polarized & Non-Polarized.
- 18 white LEDs (12 pol., 6 nonpol.), 10 orange pol. LEDs
- IceCap™
- PigmentBoost™
- ø25mm 10x



## **Foto X Plus**

- 16.1MP Four Thirds Live MOS Sensor
- Dual Quad-Core TruePic VIII Processor
- UHD 4K30 Recording; Clips Video Mode
- 2.36m-Dot 1.23x Electronic Viewfinder
- 3.0" 1.04m-Dot Tilting Touchscreen LCD
- In-Body 5-Axis Image Stabilization
- 121-Point Contrast-Detect AF System
- Up to 8.6 fps Shooting and ISO 25600
- Digital ED 14-42mm f/3.5-5.6 EZ Lens
- 16GB SDHC Memory Card



## **Foto II Pro**

- Works with any Nikon or Canon full-frame or 2/3 frame DSLR camera (with interchangeable lenses) out of the box
- Unsurpassed edge-to-edge clarity and resolution
- Toggle between polarized and non-polarized illumination via button push or automatically via flash cable
- On-board rechargeable battery
- Integrated zoom with secure zoom lock
- Removable magnetic spacer and removable glass contact plate



## **SKIN DIAGNOSTICS**



## DermLite

## Which Dermlite Suits Your Practice?













## **SURGITRON® EMC**

**Advance 4.0 MHZ Radiowave Technology** 









## SURGITRON® DUAL RF

**Advance 4.0 MHZ Radiowave Technology** 



Surgitron® Dual Frequency 4.0 MHz Radiowave Technology

## RF-B









## **RF Surgery Unit**



#### RF-B - 4MHZ MONOPOLAR & BIPOLAR

for Dermatology, Plastic, ENT, Aesthetic Surgery, Ophthalmology, Neurosurgery, Gynaecology

- Timer can be used in each mode to secure reproducibility of certain procedures
- Inbuilt Cooling

#### Users Dr. J. B Ratti, NEW DELHI

Dr. Prabha Eye Hospital, BANGALORE

Amardeep Diya Eye Care Private Limited, KOLLAM

Pandurang Shasri Athavale Education Trust, MUMBAI

Medical Research Foundation (Sankara Nethralaya), CHENNAI

Aravind Eye Hospitals, Tirunelveli

Sir Ganga Ram Hospital, NEW DELHI

Technica	al Characteristics	
Mode	Maximal Output Power	Crest Factor
Fine CUT	130 W / 150 Ω	1.5
Heavy CUT	130 W / 450 Ω	1.6
Bi CUT	130 W / 150 Ω	1.5
Soft COAG	130 W / 50 Ω	1.5
Forced COAG	100 W / 600 Ω	3.8
Bi COAG	130 W / 50 Ω	1.5
Operating Frequency [MHz]	4	
Modulation Frequency [kHz]	33	
Patient Safety	NEMSY (Neutral Electrod System)	e Monitoring
Activation	Twin Footswitch and Hand	-switch Pencil
Duty Cycle	10/30	
Safety Class/MDD Class	I/IIb	
Applied Parts Type	BF	
Dimensions [mm]	280x430x15	0
Weight [kg]	12.7	



#### **NEW GENERATION** of **RF** for DERMATOSURGERY & COSMETIC DERMATOLOGY

4 Mhz

100 Watt Warrantv

RF100 - 4MHZ MONOPOLAR & BIPOLAR with Face & Body Tightening Electrodes\* & Insulating Needle\* for White Hair

More than 200 Machines Sold Partial list of Users of Kentamed

- DR. MOHAN SINGH, PUNJAB DR. P.S ANEJA, JALANDHAR
- DR. MAHESH JADWANI, NAGPUR
- DR. SUBODH BANSAL (ABHAR)
- DR. DEEPAK SHARMA (REWARI) DR. K.S. KUMAR, BANGALORE
- DR. VIJAY GOYAL MONGA, PUNJAB EYE INSTITUTE, HYDERABAD MAX HOSPITAL, DELHI

- ESI HOSPITAL, DELHI GOVT. MEDICAL COLLEGE, LATUR

- DR. ANUJ PALL, GURGAON DR. DHANANJAY CHAVAN PUNE DR. BALACHANDRA S ANKAD KARNATAKA
- DR. BINOD KUMAR THAKUR ASSAM DR. HARSHIT RANPARA RAJKOT DR. DEBJIT KAR ORISSA

- DR. ABHISHEK KUMAR SINHA PATNA DR. VIMALA SKIN HAIR & LASER CLINIC HYDRABAD
- DR. PANJABRAO ALIAS BHAUSAHED AMRAVATI SIR GANGA RAM HOSPITAL, DELHI



Users: Dr. Bipin Despande, Pune



#### 6 Modes of Operation

- No Carbonization
- Heavy Cutting Cut with Coagulation
- Soft Coagulation
- Forced Coagulation Fulguration
- **Very Fine Cutting**
- Insulated Needle for White Hair

#### Radiofrequency by Dr. Bipin Deshpande





Scarless Excision of Mole



Virtually scarless excision





Scarless Excision of Actinic Keratosis



**Excellent Removal** of Warts

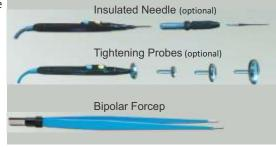
Technical Characteristics		
Mode	<b>Maximal Output Power</b>	Crest Factor
Fine CUT	70 W	1.5
Heavy CUT	100 W	1.5
Soft COAG	50 W	2.0
Forced COAG	50 W	2.8
Bi COAG	80 W	1.5
Micro Bi COAG	35 W	1.5
Operating Frequency [MH	<b>4</b>	
Patient Safety	NEMSY (Neutral Electrode	Monitoring
	System)	
Activation	Twin Footswitch and Hand-	switch Pencil
Duty Cycle	10/30	
Safety Class/MDD Class	I/IIb	
Applied Parts Type	BF	

#### Standard Set of Accessories for Dermatology & Plastic Surgery

Dimensions [mm]

Weight [kg]

- 1 reusable finger-switch handle with 3 m cable
- 5 monopolar electrodes
- Reusable earth cable
- 1 bipolar cable 3 m 1 bipolar forceps
- · 1 twin footswitch
- Face tightening electrode (optional)
- Body tightening electrode (optional)
- Insulating Needle for White Hair (optional)






Other Accessories - Available Upon Request

280x150x280

8.6

## Government Medical College, Yavatmal



TO BE USED WITH Q-SWITCHED ND:YAG



- Benign Pigmentation Removal
- Skin Rejuvenation

## **Specification**

Laser type	ND YAG Q-Switch Laser
Wavelength	1064nm, 532nm
Frequency	1-10Hz
Pulse Width	5ns
Laser Output Mode	Flat top
Single Pulse Energy	1.3J
Spot Size	2 - 10mm
Beam of Light Transmission	7 articular-arm of light guide transmitting
	transmission power is more than 95%
Cooling System	Air cooling + water cooling







# TIM 200C

 Four treatment modes with multi-functiones, change in software freely





• Including 7 shapes for you treatment.



 Three scanning modes, reduce heat damage and ensure treatment safety.



## FRACTIONAL CO2

**TIM 200C** 



Fractional Co2 laser for vaginal tightening



Fractional Co2 laser for facial treatment



Fractional Co2 laser for vulva treatment



Co2 laser for surgey

#### **Specifications**

Co2 Laser Source	RF laser tube ( Coherent )
Output power	40W (
Wavelength	10600nm
Scan Pattern	Square, rectangle, Round, Triangle,
	Oval, 6-Diamond Shape, line
Scan Pattern Size	0.1*0.1mm-20*20mm adjustable
Scan Mode	Random Scan, Sequence Scan,
	Maximum distance Scan;
Minimal Spot Size	0.1mm
Pulse Duration	0.1-10ms ajustable
Spot Distance	0.1-2.6ms ajustable
Pulse Energy ( power)	4mj to 400mj ajustable
Interval Between Scan	0-6s
Laser Apparatus	Sealed off laser device stimulated
	by direct current
Aiming beam	635nm infrared arm
Cooling System	Air
Beam Transport Device	7 Articular arm





# **Diode Laser**

**TIM 3W200DT** 

## 3 WAVELENGTH

(755nm, 808nm and 1064nm)

# PAINLESS DIODE LASER HAIR REMOVAL



Permanent Hair Removal



Tapered Tip makes easier operation on small area hair removal



Skin Rejuvenation



12\*16mm Anti-Ice patent design: longer spanlife of the handle 0.5kg applicator: lighter

Laser type	Diode Laser
Laser wavelength	808nm/755nm/1064nm
Display	10 color touch LCD screen
Output power	600W/1500W(Optional)
Spot size	12*16mm
Pulse width	8-685ms adjustable
Energy	2-120J/cm2 adjustable
Frequency	1-10Hz
Cooling	Water + air + semiconductor
Temperature of probe	0~ -5degree
Dimensions	65x75x62cm
Weight	34kg
Gross weight	50kg
Voltage	AC 110V / 60HZ; AC 220V / 50Hz
Packing	Aluminum alloy case



## **Lasers & Aesthetic Equipments**



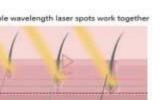
# **Diode Laser**

TIM 3W200D+

## 3 WAVELENGTH

(755nm, 808nm and 1064nm)

# PAINLESS DIODE LASER HAIR REMOVAL







## **Specifications**

Laser type	Diode laser
Laser wavelength	755nm,808nm&1064nm
Display	10.4" color touch LCD display
Output power	1500W
Spot size	12 x 12 mm <sup>2</sup>
Pulse width	8-685 ms adjustable
Energy	2-120 J / cm² adjustable
Frequency	0.5-10 Hz
Cooling mode	close-cycle water cooling
Cooling	water + air + semiconductor
Temperature of probe	0~3°C
Dimension of machine	59*59*146cm
Dinension of package	70*70*126cm
Net weight	45 kg
Gross weight	61 kg
Voltage	AC 220V/50Hz;AC 110V/60Hz
Packing	Aluminum alloy case

# Timpac Freezpen Made in Belgium



Angioma Milii Acne (scars)

Acrochordon

Actinic cheilitis

Actinic keratosis Angiofibromas

Callosity

Dermatofibroma

Flat warts

Horns

Leukoplakia

Tilomi

Syringoma

Stuccocheratosi

Vulgar warts

Warty carcinoma

Lentigo solar

Milium colloid

Mucoid cyst

Plantar warts

Rosacea

Piercing elastosis

Lichen planus

Lichen sclerosus

Lichen simplex

Capillary hemangioma

Cutaneous leishmaniasis

Cutaneous sarcoidosis

Granuloma fissuratum

Herpesvirus infections

Infectious mollusk

Keratoacanthoma

# What Indications can be treated?

USA FDA

**Approved** 

Warty epidermal nevus Xantomi Kaposi Ano-genital warts Annular granuloma Nevus sebaceous Nodular prurigo Porokeratosis linear Pruritus anirhinophyma Pyogenic granuloma Dermatosis papulosa nigra Facial eosinophilic granuloma Fibrous papule of the face Filiform and typed warts Angiocheratoma of Mibelli and the mammary areola Melanotic macules of the lips Perforating dermatoses

Seborrheic keratosis

## **Applicators**



Angiocheratoma of the scrotum and vulva
Dermatoses due to mechanical traumas
Fixed discoid erythematosus lupus
Idiopathic guttata hypomelanosis
Keloid and hypertrophic scars
Papillary hyperplasia of the palate
Nevoid hyperkeratosis of the nipple
Nodular chondrodermatitis of the helix
Viral lesions in HIV positive and negative patients

cryosurgery made simple Users: AIIMS, New Delhi AIIMS Rishikesh

## **CORTEX** Technology

need for skin measurement.

#### New and upgraded version: The DermaLab Combo 4

The DermaLab Combo 4 has just been launched with a new exclusive and functional design, completely upgraded software, and new advanced features.

The DermaLab Combo 4 is a highly accredited skin analysis powerhouse, which delivers all the parameters you need in one elegant instrument for true skin analysis.

Maximize your success with the complete skin analysis solution Increase your succes by performing advanced skin analysis. Use a professionel flexible instrument that allows you to meet every

In research the DermaLab Combo will provide you with the strong objective and valid data, you need in your documentation - provided by a trusted and recognized partner with many years of experience.

In the aesthetic clinic you can identify treatment potentials and document results afterwards.

The data provided by the DermaLab Combo gives you solid knowledge and evidence, which will support your professionalism. Naturally, this will retain existing clients and lead to even more new clients.

#### **Specifications**

Dimensions: 45,1 x 10,5 x 13,3 cm

Weight: 6,7 kg

Operating temperature range: +5 °C to +40 °C

Power supply: 100-240 V AC input
Probes/modules: 12 different probes
Software: On USB flash drive
Data Management: In MS office Excel

Optional: Tablet with preinstalled software

Minimum specifications: Windows 10 or 11,

Intel 13 processor, 4GB RAM

Screen resolution: 1366x768

Warranty: 1 year. Extended upgrade and

warranty program available

## DermaLab® Combo 4

Advanced flexible tool for complete skin analysis





#### DermaLab® Probes

Customize your DermaLab® Combo 4 by selecting the probes that are relevant to you.



Sebum

Temperature Probe

11

## **DERMASCAN® C USB**

Skin Ultrasound

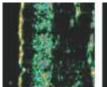


#### **Colorimeter DSM-4**

For accurate 4-in-1 measurements of color, pigmentation, erythema and gloss

2D, Ultra Compact, Ultrasound skin scanner with advanced skin image analysis software

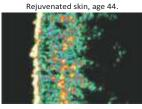


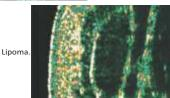






Lack of collagen in the upper dermis, age 44.





**AVAILABLE WITH ONE PROBE ONLY** 

#### **PROBE SELECTION:**

- 10 MHz, 120 x 1000 pm, 30 mm penetration.
- 20 MHz, high definition, 60 x 150 pm, 13 mm penetration.
- 20 MHz, high sensitivity, 60 x 200 pm, 23 mm penetration.
- 50 MHz, 25 x 60 pm, 3 mm penetration.

#### **SYSTEM SPECIFICATIONS**

- · Swept gain control, level and profile.
- True broadband system, 12 bit A/D conv.
- · Cineloop recording, 100 images.
- Full-featured image analysis package.
- Four simultaneous images.
- Autosave function.
- Real-time scanning with scroll and zoom.
- Meets international regulatory requirements.

4 simultaneous skin color measurements with 1 instrument The Colorimeter DSM-4 is based on the newest technology and provides you with accurate skin optimised measurements for percieved color, pigmentation, erythema, and gloss simultaneously and at the same location.

The colorimeter is able to detect extremely small color changes in the skin, and it is ideal for evaluation of skin eg. before and after laser treatments. The colorimeter is highly recognized in both research studies and in pharmaceutical and cosmetic efficacy testing. Now it is available in a highly updated version - the DSM-4 model.





#### **Specifications**

- 45°/0° Colorimeter with full visible spectrum color sensor
- Color space: CIE XYZ, L\*a\*b\*, L\*C\*h, sRGB
- Color difference: ΔEab <2 and ΔE00 <1</li>
- 60° specular gloss (GU) measurement
- Light source: D65 illuminant (CRI > 98)
- Measurement aperture: 8 mm (50 mm2 area),
- Measurement area: 4.2 mm when measuring a plane surface
- Wireless data transfer
- · Special correction matrix optimised for skin
- Portable calibrator
- Software for Windows 10+11
- Warranty: 1 year. Extended upgrade and warranty program available.

# DermaLab USB single parameter units



## **CORTEX Technology**

## **CRYO PRO**

#### **Liquid Nitrogen Cryosurgical Unit with Various Probes**

At -196 deg.C liquid nitrogen is the most efficient coolant to be used for cryosurgical treatment.

Reliable and trouble free operation even after extensive freezing due to the use of high quality

Liquid nitrogen storage containers and withdrawal devices.

0.5 I (Maxi) and 0.35 I (Mini)

#### **Standard Accessories**







## **Optional TIPS**

Contact probes: Miniature sized, gold plated. For tiny to small lesions - e.g. small flat warts, lesions near the eye or on the eyelid.



Sharp pointed







Contact probes: Medium sized, gold plated. For small to medium size lesions - e.g. flat warts, small benign tumors, lesions near the eye.















Contact probes: Large, gold plated. For medium size to large lesions - e.g. flat warts, benign tumors.





15 mm



Standard spray tips: A - heavy spray for large lesions and superficial desquamation, B & C - medium output for general application, D - fine spray for small lesions.







B aperture (Ø 0.75)



C aperture (Ø 0.55)



D aperture (Ø 0.45)

Special spray tips:



Bent spray extension



Straight spray extension



Soft peel desquamation tip



Special attachments & accessories:



Open flow restrictor



Spray tip cleaning adapter



Lexan cones



13



## Face & Body

Made in Italy

## **Instant Inch Loss**



Isotonic stimulation
Slimming

**Isometric**Stimulation Firming

**Lymphatic Drainage** 

**Detoxification & Blood circulation** 





1<sup>st</sup> Session 3 - 5 CM Reduction
Instant Face Lift



1<sup>st</sup> Session ISOGEI

# NON SURGICAL BODY CONTOURING ADVANCED TECHNIQUES


ADVANCED ISOTONIC ELECTRONIC EXERCISE

**FATTY ABDOMEN AND THIGHS** 



Way of Weight Management & Body Shaping





## TIM EMRF200S

Slimming Electromagnetic & Radio-frequency

## Handpieces





ERGONOMICALLY SHAPED



EASY TO USE



EASY TO CLEAN



LIGHT-WEIGHT

## **SPECIFICATION**

**APPLICATIONS** 

Muscle building

Fat reduction

Technology	Electromagnetic field
Intensity	Up to 2.5 T
Frequency	1 Hz to 150 Hz
Pulse duration	200 μs to 300 μs
Display	10.4" LCD with touchscreen
Dimensions	34 cm x 90 cm x 67 cm (W x H x D)
Weight	Approx. 60 kg

#### TREATMENT AREAS



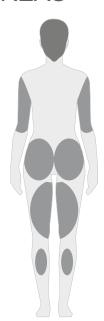
Abdomen

Buttocks

Hips

Legs

Arms








#### Favourite of Dermatologist for over 20 years

#### **Ultrasound Assisted Dermaelectroporation** • Non-Invasive • Painless • Inexpensive

NEW Application Post Q-Switched Nd:YAG for **TATTOO** and Pigmentation



TIMPAC ACUGEL is a portable & highly personalized machine. It is completely solid state & very easy to use. It uses a unique form of electroporation alongwith electro mechanical energy which penetrates the tissues very deeply. The energy released into the tissue vibrates mechanically at high frequency for a very small range of movement, at cellular level, the molecules are oscillated about million times a second but for a distance of few millimicrons. The result is electroporation alongwith cellular massage for the cells, improvement in blood circulation, reduction edema. Resultant synergy works much better than electroporation or ultrasound used independently.

#### **APPLICATIONS**

- Under Eye Dark Circles,
- Under Eye Bags,
- Facial Rejuvenation
- Lymphatic Drainage
- · Penetration of Ingredients to deep dermalayers (electroporation)
- · Post Procedure erythema









BloNLightening products Use with Acugel Brightening Gel

**Brightening Mask** 



#### TYROSINASE INHIBITORS WITHOUT HYDROQUINONE

**Brightening Gel** Use with Acugel **Brightening Mask Post Acugel Treatment** Made in France I-II Level Lightening In 20 min. Composition: Bearberry Extract, Mulberry Extract, Licorice Extract, Grapefruit Extract, Scutellaria Extract

## ECLERIS

## **DERMA-ELECTROPORATION** Needle-FreeMesotherapy



## Platelet Rich Plasma

**AUTOLOGOUS CELLULAR REJUVENATION** 









Value for Money

> Oxygen jet vacuum 0 - 8 Bar

Big Display 8" Screen

Vacuum Power 1 Bar Max.

Gross Weight

Color

Warranty

35 Kg

Silver, Blue, Black

1 Year for main machine/ 3 months for accessories







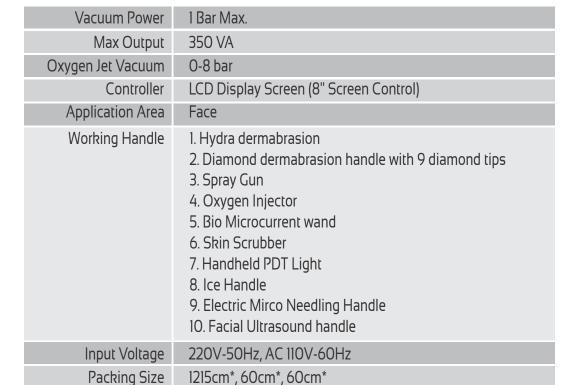
Facial Ultrasound Handle







Specifications







Electric Microneedle



Diamond Dermabrasion



Oxygen Injector

Skin Scrubber



Liquid Bottle



PDT Light

Spraygun



Liquid Collection Bottle





## blotec Italia Made in Italy

Introject BIOSTIMULATION AND BIORIVITALIZATION OF THE SKIN



## Multiple action skin technology.

- PLASMAWAVE
- MESOWAVE
- PORATIONWAVE
- RADIOWAVF

#### **INDICATION**

- Acne.
- Post-acne scars.
- Scars and keloids.
- Blepharoplasty.
- Face and neck lifting.
- Superficial and deep wrinkles.
- Lifting of excess skin of arms and abdomen.
- Onfalolifting (lifting of the umbilical region).
- Stretch marks.
- Skin discoloration (age spots, solar lentigo).
- Hair loss
- Enlarged pores.

#### **PlasmaWave**

#### Intraject

#### **GENERAL TECHNICAL SPECIFICATIONS**

TREATMENT ACTIVATION Control panel button and foot

pedal

**POWER SUPPLY** 100÷240 Vac 50/60 Hz 160W (modalità operativa) **POWER DIMENSIONS** 400 x 400 x 220 mm

**CATEGORY** Apparatus using radio frequency

and electroporation

WEIGHT 16 kg

**PROTECTION FUSES** 2 x 2AF 250V

SAFETY CLASS AND

APPLIED PART TYPE **IBF** 

#### **TECHNICAL SPECIFICATIONS**

#### PlasmaWave & PlasmaPeel

**TYPE** Plasma generation through

ionization of atmospheric gases

(virtual electrode)

**FREQUENCY** 87.8 kHz

WAVE SHAPE TYPE Amplitude modulated sine wave

Vpp=1800V max with open circuit

MAXIMUM POWER OUTPUT

**OPERATING MODE** 

Continuous (with pedal pressed

down)



Before (MesoWave)



30 days after/4 sessions



Before (MesoWave)



15 days after/4 sessions



Before (PlasmaWave)



30 days after/1 session



Before (PlasmaPeel)



60 days after/4 sessions

# cfu-èlfe | New Generation Focused ultrasound

**NO CONSUMABLES** 

EASYFLOW: Full coverage focus ultrasound.

CFU<sup>®</sup> (focused ultrasound)
EASYZOOM Technology

Patented Technology

CENTERLESS TECHNOLOGY:

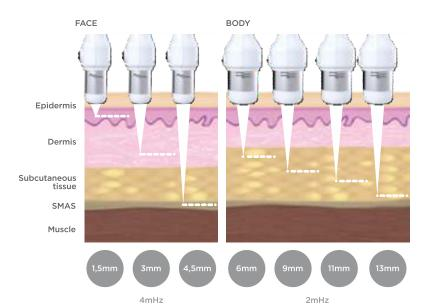
Made in Italy

Selective thermal effect





Countless medical and aesthetic applications UNIQUE TECHNOLOGICAL INNOVATIONS



The focused ultrasound penetrate the area to be treated exclusively at the chosen focal distance

#### TECHNICAL DATA

VOLTAGE SUPPLY	230Vac - 50/60Hz
MAX POWER	200VA
CLASS AND TYPE	I - BF
FUSES	2 x F4A 250V
DIMENSIONS	700 x 500 x 1300mm
WEIGHT	45 kg
PULSE DURATION	from 50ms to 200ms
PULSE EMISSION STEP	from 1Hz to 10Hz

#### **FACE**

FOCAL DEPTH	1,5 / 3 / 4,5mm
MAX POWER	10W
APERTURE DIAMETER	15mm
FREQUENCY	4MHz

#### BODY

ВОВТ	
FOCAL DEPTH	6/9/11/13mm
MAX POWER	20W
APERTURE DIAMETER	25mm
FREQUENCY	2MH <sub>7</sub>

#### APPLICATORS





## **EXPLORE**

#### **Minimally Fractional RF Microneedeling**

4mm Needle Depth, 60 Watt, Maintenance Free

#### **Invasive & Non-invasive**

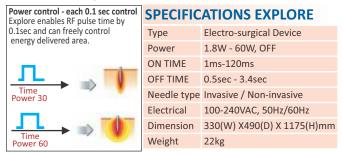
The Harmony of 2 Way Hand-Piece



#### **Gone with Explore**

- Aging skin (Lifting, Elasticity, Firmness, Anti-Wrinkle)
- Scar Treatment (Acne Scar, Normal Scar, Keloid)
- Acne, Goose bum skin, Striae distensae (Stretch Mark)

#### Biometic RF - Only invasive RF can combine with stem cell or PRP



#### **Users:**

Dr. Punit Rekhi, Punjab, Dr. Ayush Agarwal, Bareilly Dr. Gambhir, (Plastic Surgeon), Delhi Dr. Manju Kesri, Ghaziabad, UP Dr. Leena Bhatnagar, Jaipur

Dr. Phanisree, Hyderabad

Dr. Sandeep Gola, Hyderabad Dr. Mahesh Jadwani, Nagpur

Dr. Bandana Bindal, Gurgaon

## HI-QUEEN

## **High Intensity Focused Ultrasound**


Immediate visible effect just after one treatment.



## **HIFU**

Non-Invasive Less Pain Less Down Time No Side Effect!





Penetrate deep into the SMAS layer without any skin damage. This causes immediate skin tightening and lifting. With time more collagen and elastin are produced throughout all depths resulting in skin rejuvenation and a V shape face.



#### **SPECIFICATIONS HIFU**

Energy Output	0.1-1.5 J/cm2
Cartridge Depth	4.5mm - 4Mz 3.0mm - 4Mz 1.5mm - 7Mz 13mm - 2Mz (Obesity)
Length	24 mm(Full)
Interval	12 mm (Half) 1.0, 1.5, 2.0mm
Weight	35kg

## Modular system for vibration-assisted liposuction



Vibration liposuction is a tried-and-tested method for fat removal. With this method, the suction cannula is vibrated axially which, in combination with the suction vacuum, cuts and removes the fatty tissue microscopically and gently. The vibrations enable the surgeon to work with greater precision and the separated fat cells are then easier to suction off. This technique offers advantages for both the surgeon and the patient.

- Gentle and homogenous fat removal
- · Time savings
- Less force is required to move the cannula, the surgeon is thus able to work with greater precision.











#### **Liposat Basic**

The infiltration pump Liposat® power has been specially developed for tumescent local anaesthesia. The pump rate can be adjusted to the specific application. Once the set volume has been reached, the pump stops automatically.

#### **Vibrasat Power**

The vibration drive Vibrasat® power makes it easier to suction away fat thanks to very fast and short longitudinal movements. The process is therefore less traumatic for patients and less tiring for the doctor. The ergonomic form of the hand grip makes working extremely pleasant.

#### **Vacusat Power**

The surgical suction device Vacusat® power is an extremely powerful and untiring piece of equipment which is both quick and simple to operate. Thanks to its innovative insulation technology, it is audibly quieter when operated.





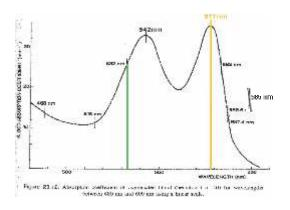


## SAY NO TO PULSED DYE LASER!

## **577nm Pro YELLOW LASER**



# Vascular Diode Laser multiple applications in dermatology





#### Rosacea:

Typical immediate reaction using the sacnner

Lighten up of the scanned area

#### **APPLICATION**

- Portwine stain of course
- Spider veins
- Rosacea
- Steroidal misuse
- · Cherry angioma
- Hemangiomas
- Acne flares
- Keloidal capillaries
- Purpura
- many other superficial vascular indications

#### INDIAN PATIENT FRIENDLY

**NO CONSUMABLE | NO MAINTENANCE** 





#### **Portwine Stain**





#### Melasma





#### Rosacea





# New **MEDIOSTAR**®

State-of-the-Art Laser Workstation for Medicine and Aesthetics







- Hair removal
- Vascular treatments
- Acne treatment
- Pigment removal
- Skin tightening
- Skin whitening





MeDioStar



New, intuitive user interface Two handpiece port system More power, shorter pulses

Max. 5000 W

3-400 ms

Max. 20 Hz

**FREQUENCY** 

**POWER** 

**PULSE DURATION** 



## **MEDIOSTAR NEXT PRO 2400 watt**

Painless Hair Reduction Full Body in 1 Hour Now

FASTER THAN EVER
TREAT A BACK IN LESS THAN 4 MINUTES
Matchless performance









## **DIODE HANDPIECE**

Highly Reliable Technology
Spot size: 1.4 cm<sup>2</sup>
Standard

Accessory



made in

Germany

#### **ALEXANDRITE HANDPIECE**

The Next Alex Generation

Spot size: 1.4 cm<sup>2</sup>

Optional Accessory



## Cosmecuticals



**PRE PEEL SKIN CLEANSER** 



SKIN **NEUTRALISER** 



**HYDRAFACIAL REJUVENATION SYSTEM** 



LOTION (BHF 1)



SKIN PURE LOTION (BHF 2)



LOTION (BHF 3)

#### TO BE USED WITH ACUGEL & RF TIGHTENING



SKIN DEEP **BRIGHTENING GEL** 



**BRIGHTENING** MASK

Deep Cleaning & **Depigmenting System** 





## Salicylic Acid Peel



FACE PURIFYING GEL Salicylic Acid 20%



FACE PURIFYING GEL Salicylic Acid 20%

## Lactic Acid Peel



BRIGHTENING GEL Lactic Acid 20%, Citric Acid 10%



BRIGHTENING GEL Lactic Acid 10%, Citric Acid 10%

#### TCA Peel







## SALAZ Peel




#### **SM Peel**

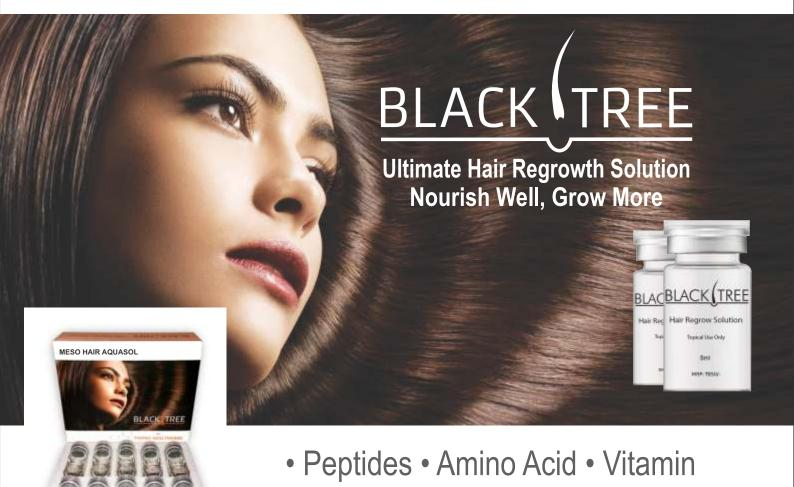




#### YELLOW Peel











• Trace Elements • Minerals







## ReNew by MONO/SCREW

NEEDLE GAUGE	NEEDLE LENGTH	THREAD LENGTH	USP	PACKAGING
25G	60	90	5-0	20
27G	40	50	5-0	20
29G	30	30	6-0	20
29G	40	50	6-0	20
29G	50	70	6-0	20
30G	30	30	6-0	20
30G	40	50	6-0	20

## ReNew by Cog

	NEEDLE	THREAD LENGTH	USP	PACKAGING	
	LENGTH			PACK	вох
19G	100	150	0-0	4EA	10 PACKS
21G	90	130	2-0	4EA	10 PACKS
21G	60	90	2-0	4EA	10 PACKS

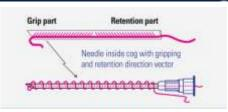






## ReNew by Cog DOUBLE-LOC

GAUGE GAUGE	NEEDLE LENGTH	THREAD LENGTH	USP	PACKAGING
23G	60	185	4-0	4
25G	60	185	5-0	4



## **AESTHETIC DEVICES**

# Semi-permanent make-up machine




## Skin Analyzer



# A-ONE TAB®







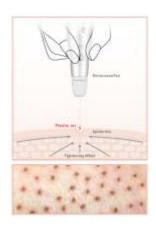




SKIN

**SCALP RESULT** 

## Plasma Pen





- Droopy Eyelids
- Neckline
- Forehead Lines
- Acne Scars
- Nasolabial Folds
- Hyper Pigmentation
- Skin Tags, Spots, Mole, Warts etc.

Electronic Tip (Optional)













0 0

1

Made in Korea

## **MESO DEVICES**

## **Painless Mesoguns**

**U225** 



# MADE IN FRANCE 3 YEARS WARRANTY



## **DERMAROLLER**





## LASER ACCESSORIES®



#### **LASER GOGGLES**







Over 100 Systems with *Dr. Batra's* 





## TIMPAC MOTORIZED FACIAL BED

#### Beauty bed with 3 motors

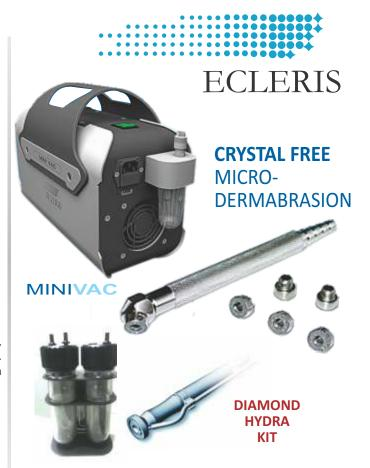
High comfort bed equipped with 3 motors that control the height, the inclination of the back-rest and the inclination of the seat. Headrest with breather hole incorporated. PU upholstery of high quality and easy cleaning.

Up and Down 59 / 98 cm

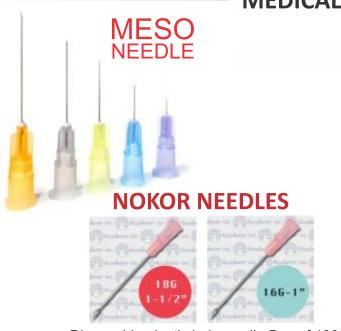
Length: 184 x 60 cm (with armrests 85 cm)

Weight: 88 Kg

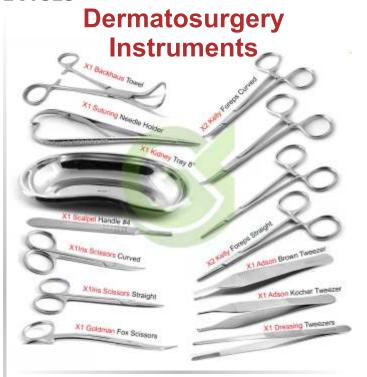
Other colors available on demand



#### **MEDICAL DEVICES**



Disposable plastic hub needle Box of 100







## 308nm Excimer Laser System





#### Pityriasis Rosea I Vitiligo I Psoriasis I Eczema



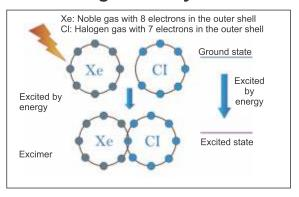
- Small size, low cost of consumables,.
- Quick start, simple operation;
- 8" touch screen, built-in minimum erythema dose(MED) test function.
- Multi-spec shading sheets, realized a precise control of the irradiation range, suitable for different sizes of lesion treatment.
- Good targeting, no harmless to normal skin, easy to treat the lesions where the traditional light hard to reach
- Dose and time both available
- Fingerprint management system and irradiation intensity calibration system.

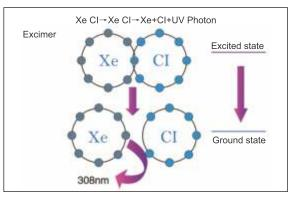


# Wavelength 308nm monochromatic excimer light

Spot size **40\*40 mm, 16 cm**<sup>2</sup>

#### **Excimer Light Theory**







## Optimal Diagnostic Tools for Skin analysis & Skincare research

# **CORTEX** Technology

Users: AIIMS, New Delhi AIIMS Rishikesh

## DermaLab® Combo 4

Advanced flexible tool for complete skin analysis





**Diagnostic Probes** 

Skin Ultrasound



Colorimeter DSM-4

For accurate
4-in-1 measurements
of color,
pigmentation,
erythema and gloss



Page No. 11-13



Page No. 6-9













## TIMPAC HEATHCARE

Skin & Body Solutions

Non-Surgical to Surgical

Lasers | Dermlite Dermatoscopy | Radiofrequency
Diagnostics | Consumables | Liposuction
Bion Peel & Serum



International Institute of Training & Research

Cosmetic Dermatology • Aesthetic Surgery • Wellness

COURSES ON COSMETIC DERMATOLOGY
AESTHETIC MEDICINE AND WEIGHT MANAGEMENT \*

One Stop Shop For Medical Lasers & Cosmeceuticals Trusted by Over 6000 Doctors





























Service Helpline service@timpac.in +91 9811097837





Customer Care
wecare@timpac.in
+91-9311758904

Account: Timpac Healthcare Private Limited Bankers: ICICI Bank, E-47, Naraina Vihar New Delhi - 110028 A/c # 033505003785 IFSC: ICIC0000335 Business Hours on weekdays: 9.30 am to 6.00 pm.

