

# 2019 USPSA MICHIGAN



# **Match Book**

2019 USPSA Michigan Sectional Championship at Detroit Sportsmen Congress, Utica Michigan Sponsored by The Blue Bullets

June 14 – 16, 2019



### Welcome to the 2019 USPSA Michigan Sectional!

The Motor City Speed Shooters at Detroit Sportsmen Congress are pleased to be hosting this year's event. We have a great facility and hope that you enjoy your DSC experience.

This match will bring together competitors of all skill levels, from shooters new to USPSA competition to some of the best shooters in the sport. We have selected stages that we feel will be challenging and fun for all shooters. We would like to thank the competitors, volunteers, sponsors and our club who have made this possible.

Please take time to reach out to the companies and vendors who have donated prizes and other merchandise to this match and thank them for their support. We ask that you remember our sponsors when you purchase products and services as they have stepped up and shown their support. When you express your appreciation, you encourage their future participation in our sport.

The match staff has worked countless hours to make this match happen. It is because of their effort that this match is even possible, please do not hesitate to thank RO's, CRO's, and all the workers for their efforts in planning, designing, and setting up this match over the last several months.

We hope you have an excellent match!

Michael Scheid

Match Director

**Motor City Speed Shooters** 

#### **COLD RANGE**

Detroit Sportsmen Congress is a cold range. Do not handle firearms except in the designated SAFE AREAS or under the direct supervision of a designated Range Officer. Handling firearms in the parking areas is deemed unsafe gun handling and subject to immediate match disqualification.

#### **SAFE AREAS**

There are 4 safe areas located around the outdoor range. (See range map for locations). The safe areas are used to bag, unbag, holster, or unholster firearms and may also be used for dry fire practice and gun repair. No ammunition may be handled in any safe area. The safe areas include a foot-fault box surrounding the safe table in which you must be standing to be considered in the safe area.

#### **MATCH RULES**

The match rules that will be used are found online at the <a href="www.uspsa.org">www.uspsa.org</a> website. They are the 2019 USPSA Competition Rules Effective January 1, 2019.

#### **MATCH OFFICIALS**

RO's, CRO's, and other match staff are here to assist you in completing the course of fire in a safe manner. If at any time during a course of fire you hear "Stop" immediately cease fire with the muzzle pointing safely down range, finger outside of the trigger guard, safety on, and wait for further instruction.

#### **EVERYONE HELPS**

In order to keep the match moving smoothly competitors are expected to assist in pasting targets and resetting steel as directed by the stage RO's.

#### **LOST BRASS**

All brass will be collected by the range officers at the conclusion of each days shooting in consideration for their hard work.

#### **SCHEDULING**

All competitors are expected to compete for score according to the published match squadding schedule. A competitor who is not present at the scheduled time for any stage may not attempt that stage without prior approval of the Match Director without which the competitors score will be zero. Competitors may not "skip ahead" to shoot on an empty stage unless specifically directed to do so by the Match Director.

#### STAGE BRIEFINGS AND INSPECTIONS

At the scheduled time the entire squad will be assembled and a brief stage walk-through will be given followed by a 5-minute inspection and question/answer period. Shooters may negotiate obstacles only during the 5-minute inspection period. Only the on-deck competitor may negotiate obstacles while the previous competitor's targets are being scored. Early inspection is permitted only if a squad is not currently on the course of fire. Targets or activators may not be operated during an early inspection. If the RO staff is present on an empty stage please extend them the courtesy of asking permission before inspecting the course of fire.

#### **SHOOTER READINESS**

Competitors are expected to be ready to load and make ready quickly when called to the line. Shooters not ready within a 30 second prep time may be asked to move aside for the next competitor. Any shooter not ready when their name is called will be moved to the bottom of the shooting order.

#### **EYE & EAR PROTECTION**

All competitors must wear eye and ear protection while on the firing line. Eye protection is required to be worn by everyone while on the range. A hat with a brim is recommended to be worn at all times.

#### **CHRONOGRAPH**

Competitors sample ammunition will be pulled at their first stage. The chronograph station will be after Stage 8. Please remain on Stage 8 to help reset the stage until your squad is complete unless directed otherwise by then CRO.

#### **MATCH SCORING**

PractiScore will be used for electronic collection of competitor scores. After the competitor has completed a stage the competitor will review the scoring summary provided on the scoring device. The competitor will then "sign" the score sheet by pressing the "Accept" button on the scoring device. If for any reason a competitor refuses to accept the score the matter will be referred to the Range Master as required by rule 9.7.3. Competitors can take a photograph of the scoring summary page as their personal record as this will be a paperless match. Scores will be posted to the <a href="https://www.practiscore.com">www.practiscore.com</a> website multiple times per day.

#### **RANGE FACILITIES**

#### **Rest Room**

Portable toilets are located around the outside range. There are also facilities in the shotgun range building as well as the clubhouse where registration is located.

#### **Food Service**

Lunch is included with your match fee and will be served at the range and is scheduled to start at 12:45 PM or after the squad shoots their fifth stage.

### **Parking**

Competitor parking will be on the south side of Juengel Road. (see facility map). GUN HANDLING IN THE PARKING AREA IS A MATCH DISQUALIFICATION PER 10.5.1

### **Spectators**

Spectators are welcome and must wear eye and ear protection while on the range. Climbing on berms is not allowed.

# **Squad/Stage Scheduling**

Stage - Squad Assign	ment Chart										
Chrono next to new											
Stage Assignment											
Bay Start Position F	RIDAY										
	Stage	Stage	Stage	Stage	Stage	Stage	Stage	Stage	Chrono	Stage	Stage
Start Time	1	2	3	4	<u>5</u>	<u>6</u>	7	8		9	10
9:00 AM	Squad 91	_	Squad 92		Squad 93	_	Squad 94	_			
9:45 AM		Squad 91		Squad 92		Squad 93		Squad 94			
10:30 AM			Squad 91		Squad 92		Squad 93		Squad 94		
11:15 AM				Squad 91		Squad 92		Squad 93		Squad 94	
12:00 Noon					Squad 91		Squad 92		Squad 93		Squad 94
Lunch 12:45-1:30											
1:30 PM	Squad 94					Squad 91		Squad 92		Squad 93	
2:15 PM	oquad 54	Squad 94				oquuu 51	Squad 91	oquuu 32	Squad 92	oquuu 35	Squad 93
3:00 PM	Squad 93	oquad 54	Squad 94				oquuu 51	Squad 91	oquuu 52	Squad 92	oquad 35
3:45 PM	oquad 55	Squad 93	oquuu 54	Squad 94				oquuu 51	Squad 91	oquuu 32	Squad 92
4:30 PM	Squad 92	oquau 55	Squad 93	Jquuu J4	Squad 94				Squau SI	Squad 91	oquad 52
5:15 PM	Squau 32	Squad 92	Squau 55	Squad 93	Squau 54	Squad 94				Squau 31	Squad 91
2:12 LIMI		Squau 32		Squau 93		Squau 54					Squau 51
Bay Start Position S	ATUDDAY										
bay start Position 3		Cenna	Ctnon	Cenna	Ctnan	Ctnoo	Ctnoo	Ctnoo	Chrono	Ctnan	Ctnan
Start Time	Stage	Stage	Stage	Stage	Stage	Stage	Stage	Stage	Chrono	Stage	Stage
Start Time	1 Sound 11	2 Saurad 12	<u>3</u>	<u>4</u>	<u>5</u>	6 Saved 15	<u>7</u>	8 Cound 16		9 Saund 17	<u>10</u>
9:00 AM	Squad 11	Squad 12	0	Squad 13	Squad 14	Squad 15	0	Squad 16	0	Squad 17	0107
9:45 AM	0	Squad 11	Squad 12	0	Squad 13			0145	Squad 16	0145	Squad 17
10:30 AM	Squad 17	0	Squad 11	Squad 12	0143	Squad 13	Squad 14		0145	Squad 16	0105
11:15 AM		Squad 17		Squad 11	Squad 12		Squad 13	Squad 14			Squad 16
12:00 Noon	Squad 16		Squad 17		Squad 11	Squad 12		Squad 13	Squad 14	Squad 15	
Lunch 12:45-1:30											
1:30 PM		Squad 16		Squad 17		Squad 11	Squad 12		Squad 13	Squad 14	Squad 15
2:15 PM	Squad 15		Squad 16		Squad 17		Squad 11	Squad 12		Squad 13	
3:00 PM	Squad 14			Squad 16		Squad 17		Squad 11			Squad 13
3:45 PM	Squad 13	Squad 14	Squad 15		Squad 16		Squad 17		Squad 11		
4:30 PM		Squad 13	Squad 14	Squad 15		Squad 16		Squad 17		Squad 11	Squad 12
5:15 PM	Squad 12		Squad 13	Squad 14	Squad 15		Squad 16		Squad 17		Squad 11
Bay Start Position S											
	Stage	Stage	Stage	Stage	Stage	Stage	Stage	Stage	Chrono	Stage	Stage
Start Time	1	2	<u>3</u>	4	<u>5</u>	<u>6</u>	7	<u>8</u>		9	<u>10</u>
Start Time	Squad										
9:00 AM	Squad 21	Squad 22		Squad 23	Squad 24			Squad 26		Squad 27	
9:45 AM		Squad 21	Squad 22				Squad 25		Squad 26		Squad 27
10:30 AM	Squad 27		Squad 21	Squad 22		Squad 23	Squad 24	Squad 25		Squad 26	
11:15 AM		Squad 27		Squad 21	Squad 22		Squad 23	Squad 24	Squad 25		Squad 26
12:00 Noon	Squad 26		Squad 27		Squad 21	Squad 22		Squad 23	Squad 24	Squad 25	
Lunch 12:45-1:30											
1:30 PM		Squad 26		Squad 27		Squad 21			Squad 23	Squad 24	Squad 25
2:15 PM	Squad 25		Squad 26		Squad 27		Squad 21	Squad 22		Squad 23	Squad 24
3:00 PM	Squad 24	Squad 25		Squad 26		Squad 27		Squad 21	Squad 22		Squad 23
3:45 PM	Squad 23		Squad 25		Squad 26		Squad 27		Squad 21	Squad 22	
4:30 PM		Squad 23	Squad 24	Squad 25		Squad 26		Squad 27		Squad 21	Squad 22
5:15 PM	Squad 22		Squad 23		Squad 25		Squad 26		Squad 27		Squad 21

# **Detroit Sportsmen Congress**Parking and Registration



## **Around The Block**

RULES: Practical Shooting Handbook, Latest Edition COURSE DESIGNER: MCSS Design Team

**START POSITION:** Standing with toes touching either marks, handgun is loaded and holstered, hand below belt. PCC standing with toes touching either marks, carbine loaded with safety on, top of stock touching belt, barrel pointed at cone.

#### STAGE PROCEDURE

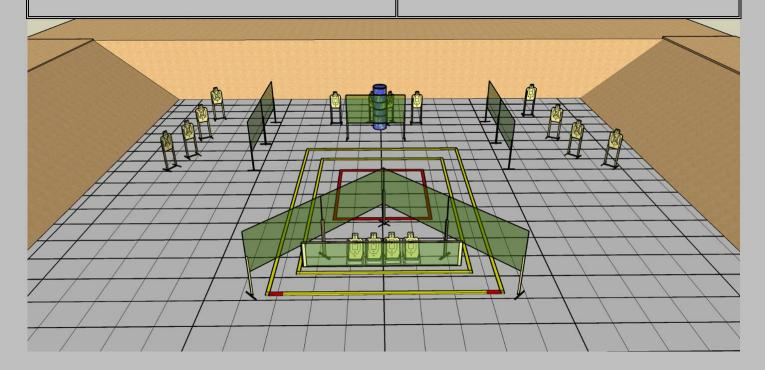
At start signal, engage targets as they become visible from within the Free Fire Zone.

Off-Limits area marked by the red box. Any opening within that box are considered RO pass throughs.

#### **SCORING**

**SCORING:** Comstock, 32rounds, 160points

TARGETS: 16 USPSA
SCORED HITS: Best 2 per target
START-STOP: Audible - Last shot
PENALTIES: Procedural. -10





# **Swing Away**

RULES: Practical Shooting Handbook, Latest Edition COURSE DESIGNER: MCSS Design Team

**START POSITION:** Standing with hands touching marks, handgun is unloaded and holstered. PCC: Standing with barrel touching lower mark, carbine is unloaded with safety on, top of stock touching belt.

#### STAGE PROCEDURE

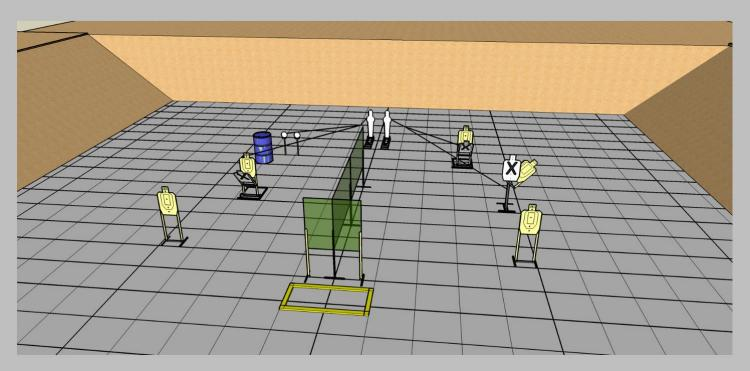
At the start signal engage targets as they become visible from within the fault lines.

Popper 1 engages plate swinger and max trap 1 Popper 2 engages max trap 2 and peeking target

#### SCORING

SCORING: Comstock, 14 rounds, 70 points
TARGETS: 5 USPSA 2 poppers 2 plates
SCORED HITS: Best 2 per target steel down=1A

**START-STOP:** Audible - Last shot **PENALTIES:** Procedural. -10







Stage 3 Lone Star

RULES: Practical Shooting Handbook, Latest Edition COURSE DESIGNER: MCSS Design Team

**START POSITION:** Standing with toes touching mark, hands holding on to bottles, firearm is loaded with trigger guard over mark and the barrel pointed down range.

#### STAGE PROCEDURE

At start signal, engage targets as they become visible from within the fault lines.

#### **SCORING**

**SCORING:** Comstock, 35 rounds, 175 points

**TARGETS:** 15 USPSA 5 Plates

**SCORED HITS:** Best 2 per target Steel Down = 1A

**START-STOP:** Audible - Last shot **PENALTIES:** Procedural. -10





RULES: Practical Shooting Handbook, Latest Edition COURSE DESIGNER: MCSS Design Team

START POSITION: Standing with toes touching marks, handgun is loaded and holstered, and hands below belt. PCC: standing with toes touching marks, carbine is loaded with safety on, top of stock touching belt, and barrel pointed at the

#### STAGE PROCEDURE

At start signal engage targets as they become visible from within the fault lines.

PP1 releases opening 1. PP2 releases opening 2

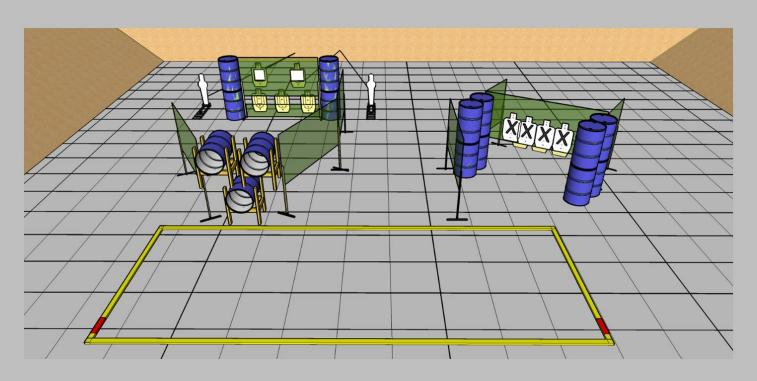
#### SCORING

**SCORING:** Comstock, 20 rounds, 100 points

**TARGETS:** 9 USPSA 2 Steel

**SCORED HITS:** Best 2 per target, Steel down=1A

Audible - Last shot **START-STOP:** Procedural. -10 PENALTIES:





Stage 5 Lunker

RULES: Practical Shooting Handbook, Latest Edition COURSE DESIGNER: MCSS Design Team

**START POSITION:** Standing in the boat, handgun is loaded and holstered, hands below belt, feet on marks. PCC: standing in the boat, carbine is loaded with safety on, top of stock touching belt, feet on marks, and barrel pointed at the cone

#### STAGE PROCEDURE

At start signal, engage targets as they become visible from within the Free Fire Zone.

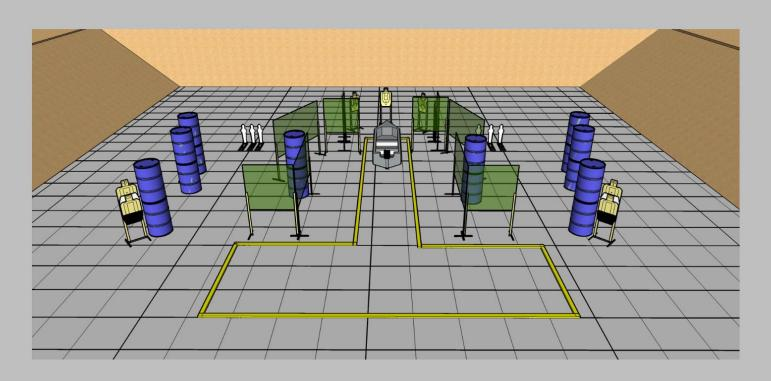
#### SCORING

**SCORING:** Comstock, 32 rounds, 160 points

**TARGETS:** 13 USPSA 6 poppers

**SCORED HITS:** Best 2 per target Steel down = 1A

START-STOP: Audible - Last shot PENALTIES: Procedural. -10





# Stage 6 Twisted Metal

RULES: Practical Shooting Handbook, Latest Edition COURSE DESIGNER: MCSS Design Team

**START POSITION:** Standing with heels touching mark, hands below belt, handgun is loaded and holstered. PCC: Standing with heels touching mark, top of stock touching belt, carbine is loaded with safety on, and barrel pointed at cone.

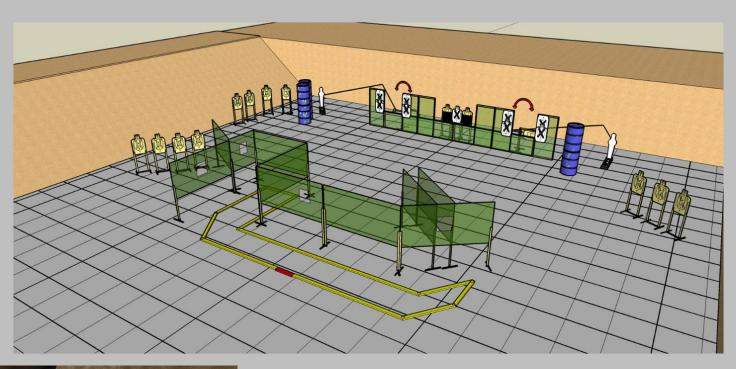
#### STAGE PROCEDURE

At start signal, engage targets as they become visible from within the Free Fire Zone. P1 engages S1 and P2 engages S2

#### SCORING

**SCORING:** Comstock, 32 rounds, 160 points

TARGETS: 15 USPSA 2 Poppers
SCORED HITS: Best 2 per target
START-STOP: Audible - Last shot
PENALTIES: Procedural. -10







# **Steel Waiting**

RULES: Practical Shooting Handbook, Latest Edition COURSE DESIGNER: MCSS Design Team

**START POSITION:** Standing with heels touching mark on barrel, handgun is loaded and holstered, and hands are below belt. PCC: Standing with heels touching mark on barrel, carbine is loaded with safety on, top of stock touching belt, barrel pointed at the cone.

#### STAGE PROCEDURE

At start signal, engage targets as they become visible from within the fault lines.


#### SCORING

**SCORING:** Comstock, 32 rounds, 160 points

TARGETS: 12 USPSA 8 plates

**SCORED HITS:** Best 2 per target Steel down=1A

START-STOP: Audible - Last shot PENALTIES: Procedural. -10





# Stage 8 Ramen

RULES: Practical Shooting Handbook, Latest Edition COURSE DESIGNER: MCSS Design Team

**START POSITION:** Standing with toes touching marks, handgun is loaded and holstered, hand below belt. PCC: Standing with toes touching marks, carbine is loaded with safety on, top of stock touching belt, barrel pointing at cone.

#### STAGE PROCEDURE

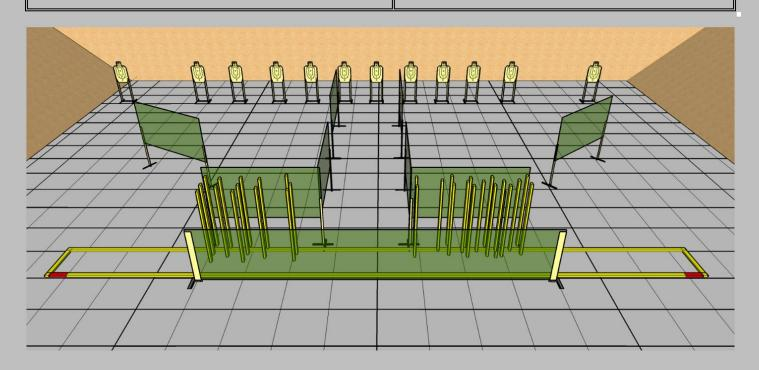
At start signal engage targets as they become visible.

SCORING

**SCORING:** Comstock, 24 rounds, 120 points

TARGETS: 12 USPSA
SCORED HITS: Best 2 per target
START-STOP: Audible - Last shot
PENALTIES: Procedural. -10

Miss. -10 No Shoot -10







The Flower Peddler

### **Spartan Race**

RULES: Practical Shooting Handbook, Latest Edition COURSE DESIGNER: MCSS Design Team

**START POSITION:** Pistol: Standing with heels touching mark on barrel, hands below belt, handgun is loaded and holstered. PCC: standing with heels touching mark on barrel, top of stock touching belt, carbine is loaded with safety on, and barrel pointed at cone.

#### STAGE PROCEDURE

At start signal, engage targets as they become visible from within the Free Fire Zone

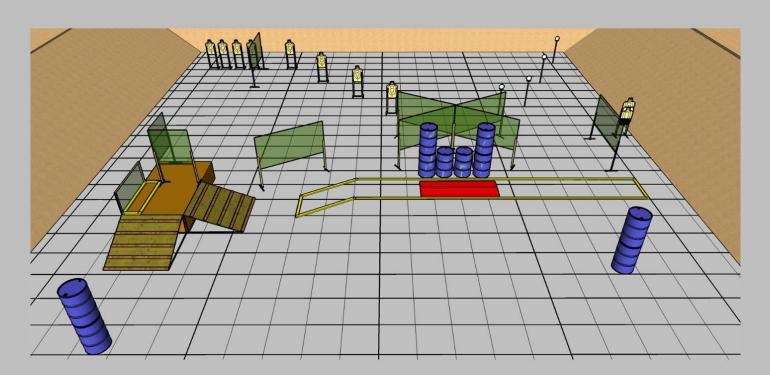
#### SCORING

**SCORING:** Comstock, 32 rounds, 160 points

TARGETS: 14 USPSA 4 Plates

**SCORED HITS:** Best 2 per target Steel Down = 1A

START-STOP: Audible - Last shot PENALTIES: Procedural. -10







## **Long Road Home**

RULES: Practical Shooting Handbook, Latest Edition

COURSE DESIGNER: Michael Scheid, L4320

START POSITION: Standing outside the Free Fire Zone toes touching black mark, facing downrange, hands below belt, gun loaded and holstered per current rulebook. PCC start is standing outside the Free Fire Zone toes touching black mark, loaded gun in both hands, safety on, buttstock on belt, muzzle pointed at orange cone.

#### STAGE PROCEDURE

At the start signal, engage the targets T1 through T12 with two rounds each from within the Free Fire Zone.

#### SCORING

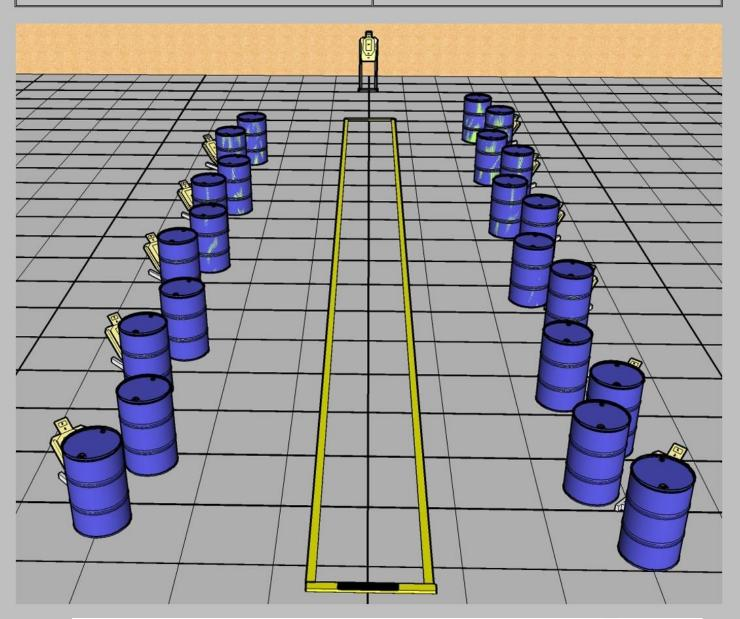
SCORING: Comstock, 24 rounds, 120 points

TARGETS: 12 USPSA

SCORED HITS: Best 2 per USPSA START-STOP: Audible - Last shot PENALTIES: Procedural. -10

No-shoot hit. -10

Miss. -10






# Chronograph









### IN LOVING MEMORY

# Eugene R. Adam

April 17, 1930 - May 2, 2019



IN LOVING MEMORY

# Eugene R. Adam

April 17, 1930 -May 2, 2019

### Lord's Prayer

Our Father, who art in heaven,
Hallowed be thy Name.
Thy kingdom come.
Thy will be done,
On earth as it is in heaven.
Give us this day our daily bread.
And forgive us our trespasses,
As we forgive those who trespass against us.
And lead us not into temptation,
But deliver us from evil.
For thine is the kingdom,
and the power, and the glory
for ever and ever.
Amen

Pixley Funeral Home | (248) 651-9641