

SCOBEY SCHOOL DISTRICT #1 2023-2024 ANNUAL BUDGET BOOK

With the involvement of the entire community, the mission of Scobey Schools is to develop responsible individuals who will respect themselves and the rights of others and to insure educational opportunities for all students which will enable them to achieve success in an ever changing society and to become lifelong learners



205 2ND Avenue, East PO Box 10 Scobey, MT 59263 406-487-2202 ~ 406-487-2204 www.scobeyschools.com

TABLE OF CONTENTS

PART 1: About Scobey School	page 2
~Board of Directors	page 3
~Administration & Staff	page 4
~Scobey School Stats	page 5
~2023-2024 School Calendar	page 6
PART 2: Review of Prior Year 2022-2023	page 7
~Final Budget v Actual	page 8
~Expenditures by Fund	page 9
~ Expenditures by Type	page 10
~Where did we go wrong?	page 11
~What about all the COVID money	page 13
PART 3: 2023-2024 Plan	page 15
~Budgeted v Non-Budgeted Funds	page 16
~Budgeted Funds Expenditures & Trends	page 17
~Non-Budgeted Funds Expenditures	page 26
~2023-2024 OPI Proposed Budget	page 36
~Budgeted Fund Breakdown	page 52
PART 4: How does this affect Daniels County	page 53
~SB307 let's Review our Estimates	page 54
~Historical Budgets &Taxable Values	page 55
~OPI Budget Prior Years' Summary	page 56
PART 5: All the Jargon	page 60
~Fund Definitions	page 61
~Common Acronyms	page 63
~Glossary of Terms	page 64

PART 1

About Scobey Schools

Board of Directors

Administration & Staff

Salary and Benefit Breakdown

Scobey School Stats

SCOBEY SCHOOL DISTRICT #1 BOARD OF DIRECTORS

Elected **Term Expires BOARD CHAIR:** Jesse Cole 2012 2024 Tim Tande VICE-CHAIR: 2016 2025 **TRUSTEE:** Leif Handran 2017 2026 TRUSTEE: **DuWayne Wilson** 2020 2026 TRUSTEE: Logan Olson 2022 appointed 2023 elected to fill term 2024

COMMITTEES

NEGOTIATIONS: Tim Tande & DuWayne Wilson

TRANSPORTATION: Jesse Cole & Leif Handran

BUILDING & GROUNDS: Tim Tande & Leif Handran

OPERATIONS/ACTIVITIES/PERSONNEL: Jesse Cole & Leif Handran

FINANCE: Logan Olson & DuWayne Wilson

POLICY: Logan Olson & DuWayne Wilson

SCOBEY SCHOOL DISTRICT #1 ADMINISTRATION & SUPERVISORS

Greg Hardy.....Superintendent

Caitlin BuerK-12 Principal

Colleen Drury ~ Business Manager/Clerk ~ 12 Years Scott Farris ~ Plant Supervisor/Head Custodian ~ 30 Years Sean Cromwell ~ Transportation Supervisor ~ 27 Years Shiralee Girard ~ Food Services Manager ~ 12 Years

OFFICE STAFF:

Judy States ~ Attendance/Records Clerk/Secretary ~ 23 Years Jonna Handran ~ Administrative Bookkeeper/Secretary ~ 13 Years

KITCHEN STAFF:

Kris Rush ~ 4 Years Vada Henderson ~ 5 Years

JANITORIAL STAFF:

Kourtney Voorhees ~ 7 Years

BUS DRIVERS:

Tammy Nelson ~ 27 Years Dorothy Holum ~ 34 Years Eva Erstad ~ 7 Years Ken Erstad ~ 1st year

ELEMENTARY STAFF: (years of experience)

Dawn Backman ~ 18 Years Kyla Cromwell ~ 25 Years Paula Ferguson ~ 26 Years Jamie Green ~ 16 Years Jasmine Johnsrud ~ 12 Years Amanda Manternach ~ 11 Years

Amanda Manternach ~ 11 Year Tami Nelson ~ 18 Years Lawren Olson ~ 11 Years Valita Nelson ~ 15 Years BriAnn Heidel ~ 6 Years Shalice Maldonado ~ 1st Year HIGH SCHOOL STAFF: (years of experience)

Brock Berryhill ~ 19 Years Mike Eukin ~ 11 Years Kendra Kimball ~ 16 Years Walt Reller ~ 22 Years John States ~ 31 Years Annette Thievin ~ 26 Years Connie Wittak ~ 36 Years Melissa Holum ~ 10 Years

**Karla Leibrand ~ 39 Years **Kim Torgerson ~ 20 Years **Raelee Rask 13 Years

**Del Henderson ~ 17 Years **Nicole Euken – 1st Year

**K-12 duties

PARAPROFESSIONAL STAFF:

Nancy Linnell ~ 14 years Amber Holum ~ 6 Years

OTHER STAFF:

Larry Henderson ~ Activities Director ~ 2nd Year

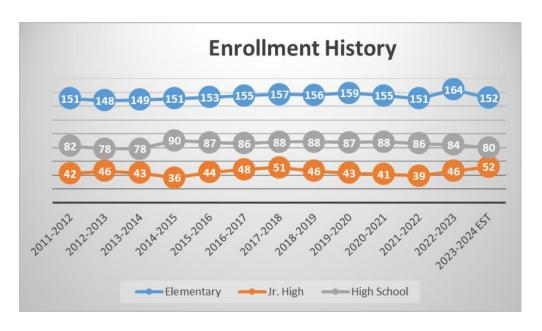
Scobey School District #1 Stats

Enrollment:

Scobey Schools has seen a steady increase in enrollment for the past several years. The 2023-2024 school year will have two (2) Kindergarten classes and (2) 5th grade classes.

Smallest Class Size – 15 Students Largest Class Size – 32 Students

Enrollment His	story		
	Elementary	Jr. High	High School
2011-2012	151	42	82
2012-2013	148	46	78
2013-2014	149	43	78
2014-2015	151	36	90
2015-2016	153	44	87
2016-2017	155	48	86
2017-2018	157	51	88
2018-2019	156	46	88
2019-2020	159	43	87
2020-2021	155	41	88
2021-2022	151	39	86
2022-2023	164	46	84
2023-2024 est	152	52	80



2023-2024 SCOBEY PUBLIC SCHOOLS CALENDAR

Blue – Regular School Day, 8:15 a.m. - 4:05 p.m.

Orange – No Students; PIR Day for Teachers, 6 hours

Red - No School

Yellow - No Students; Teacher Work Days, 9:00 a.m.-2:00 p.m.

Pink – 12:20 pm Release Day

Dark Blue – Friday School – Regular Day 8:15 – 4:05

	A	UGI	JST				
S	М	T	W	Th	F	S	
		1	2	3	4	5	
6	7	8	9	10	11	12	
13	14	15	16	17	18	19	16-17 -Teacher PIR
20	21	22	23	24	25	26	21 – First Student Day
2.7	2.8	29	30	31			

	SEP	TE	MBI	CR 2	023		
S	Μ	Τ	W	Th	F	S	
					1	2	
3	4	5	6	7	8	9	4 – Labor Day
10	11	12	13	14	15	16	
17	18	19	20	21	22	23	
24	25	26	27	28	29	30	29 - Homecoming

	O	CTO	DBE	R 20	23		
S	M	Τ	W	Th	F	S	
1	2	3	4	5	6	7	
8	9	10	11	12	13	14	
15	16	17	18	19	20	21	19 & 20 – MEA days
22	23	24	25	26	27	28	26 – End of 1 st Qtr.
29	30	31					27-Teacher Work Day-no school

	NO	VE	MBI	CR 2	023		
S	Μ	Т	W	Th	F	S	
			1	2	3	4	
5	6	7	8	9	10	11	10 - Parent/Teacher Conf.
12	13	14	15	16	17	18	
19	20	21	22	23	24	25	23-24 - Thanksgiving
26	27	28	29	30			

	DE	CE	MBF	ER 2	023		
S	M	Т	W	Th	F	S	
					1	2	
3	4	5	6	7	8	9	
10	11	12	13	14	15	16	15 – Teacher PIR
17	18	19	20	21	22	23	
24	25	26	27	28	29	30	25-31-Christmas Vacation
31							



	JA	NU	AR	Y 20:	24		
S	Μ	T	W	Th	F	S	1 - New Year's Vacation
	1	2	3	4	5	6	2 – School Resumes
7	8	9	10	11	12	13	11 – End of 2 nd Qtr.
14	15	16	17	18	19	20	12-Teacher Work Day-no school
21	22	23	24	25	26	27	
28	29	30	31				

	FE	BRU	JAR	Y 20			
S	Μ	Т	W	Th	F	S	
				1	2	3	
4	5	6	7	8	9	10	9-Teacher Work Day – no school
11	12	13	14	15	16	17	
18	19	20	21	22	23	24	
25	26	27	28	29			

	N	MAI	RCH	202	4		
S	Μ	Τ	W	Th	F	S	
					1	2	
3	4	5	6	7	8	9	
10	11	12	13	14	15	16	20 - End of 3rd Qtr.
17	18	19	20	21	22	23	22-Teacher Work Day-no school
24	25	26	27	28	29	30	29 – Easter Break
31							

	71	API	RIL	2024			
S	Μ	Τ	W	Th	F	S	
	1	2	3	4	5	6	1 – Easter Vacation
7	8	9	10	11	12	13	
14	15	16	17	18	19	20	19 – PIR ½ day
21	22	23	24	25	26	27	•
28	29	30					

		MA	Y 2	024			
S	Μ	T	W	Th	F	S	
			1	2	3	4	
5	6	7	8	9	10	11	
12	13	14	15	16	17	18	27 – Memorial Day
19	20	21	22	23	24	25	29 – End of 4th Qtr.
26	27	28	29	30	31		30 - 12:20 Last Day of
							School/1/2 day PIR

This will be the first year of a 4-day school week for the Scobey School District. The Board of Trustees approved the move to the 4-day on January 5, 2023.

PART 2

Review of Prior Year 2022-2023

Final Budget v Actual

How Did We Spend Funds

Where Did We Go Wrong

What About all the COVID Money?

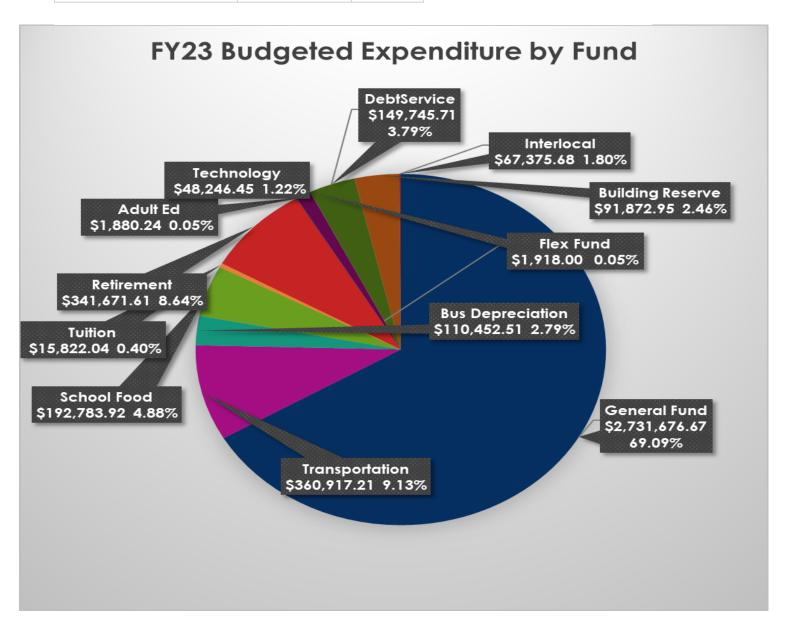
Fund	Committe Current Month	ed Committ	-		t Available Appropriation Co	
201 GENERAL	173,236.67	2,648,930.53	2,650,541.74	2,650,541.74	1,611.21	100 %
210 TRANSPORTATION	28,569.27	339,436.49	339,501.57	339,501.57	65.08	100 %
211 BUS DEPRECIATION	0.00	42,323.88	146,543.88	146,543.88	104,220.00	29 %
212 SCHOOL FOOD SERVICES	9,421.38	159,994.63	132,814.13	172,814.13	12,819.50	93 %
213 TUITION	-2,589.16	21,848.88	21,879.05	21,879.05	30.17	100 %
214 RETIREMENT	11,500.31	328,137.65	386,273.49	386,273.49	58,135.84	85 %
215 MISCELLANEOUS	59,114.00	481,593.17	1,040,606.60	1,028,221.41	546,628.24	47 %
217 ADULT EDUCATION	142.76	2,988.94	10,050.00	10,050.00	7,061.06	30 %
218 TRAFFIC EDUCATION	51.68	140.27	6,771.60	6,771.60	6,631.33	2 %
228 STATE TECH GRANT	2,268.31	39,432.14	95,296.42	95,296.42	55,864.28	41 %
229 SCHOOL FLEXIBILITY FUND	0.00	1,918.00	46,381.11	46,381.11	44,463.11	4 %
250 DEBT SERVICE	118,670.00	152,395.71	156,000.00	156,000.00	3,604.29	98 %
261 BUILDING RESERVE FUND	0.00	91,872.95	186,073.98	186,073.98	94,201.03	49 %
281 ENDOWMENT	0.00	500.00	1,000.00	1,000.00	500.00	50 %
282 INTERLOCAL	39,997.50	107,373.08	461,850.00	461,850.00	354,476.92	23 %

440,382.72 4,418,886.32 5,681,583.57 5,709,198.38 1,290,312.06 77 %

Grand Total:

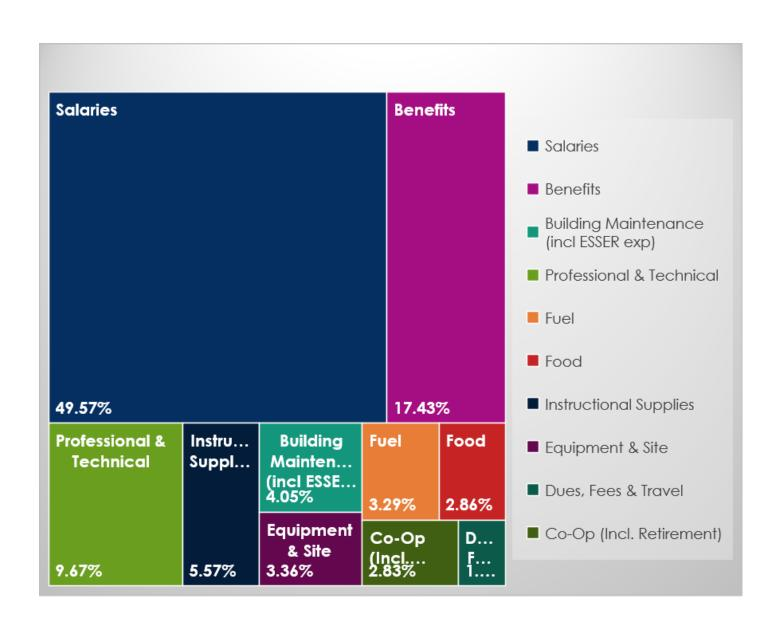
Expenditures By Fund FY23

General Fund	\$ 2,731,676.67	69.09%
Transportation	\$ 360,917.21	9.13%
Bus Depreciation	\$ 110,452.51	2.79%
School Food	\$ 192,783.92	4.88%
Tuition	\$ 15,822.04	0.40%
Retirement	\$ 341,671.61	8.64%
Adult Education	\$ 1,880.24	0.05%
Technology	\$ 48,246.45	1.22%
Flex Fund	\$ 403.74	0.01%
Debt Service	\$ 149,745.71	3.79%
Building Reserve	\$ 144,446.94	3.65%
Interlocal	\$ 4,299.65	0.11%
	3,953,600.10	100.00%



Expenditures By Type FY23

Salaries	2,073,644.46	49.57%
Benefits	728,992.35	17.43%
Building Maintenance (incl ESSER exp)	169,486.77	4.05%
Professional & Technical	404,547.77	9.67%
Fuel	137,612.46	3.29%
Food	119,609.10	2.86%
Instructional Supplies	232,823.83	5.57%
Equipment & Site	140,407.23	3.36%
Dues, Fees & Travel	57,580.46	1.38%
Co-Op (Incl. Retirement)	118,194.02	2.83%
	4,182,898.45	100.00%



SCOBEY PUBLIC SCHOOLS Budget vs. Actual Exceptions For the Accounting Period: 6 / 23

Page: 1 of 2 Report ID: B121

For Expenditures in excess of 250% of Budgeted Amount

ogram-Function-Object-Project	Committed Current Month	Committed YTD	Original Appropriation	Current Appropriation	Available Appropriation	% Committe
201 GENERAL						
100 REGULAR EDUCATION						
1000 INSTRUCTION				0.000	101 01010 1012	*** 9
280 OTHER EMPLOYEE BNFTS	0.00	8,320.95		0.00	50	
532 POSTAGE	44.27	44.27	0.00	0.00		***
682 TECHNOLOGY SUPPLIES	14,766.92	14,903.36	1,500.00	1,500.00		993
810 DUES AND FEES	139.00	616.50	150.00	150.00	-466.50	411
2120 GUIDANCE SERVICES	0.00	100.00	2.00	2.22	100.00	***
681 COMPUTER SOFTWARE	0.00	199.99	0.00	0.00	-199.99	
810 DUES AND FEES	342.00	1,112.00	400.00	400.00	-712.00	278
2220 EDUCATIONAL MEDIA	2 202 22	101 00012 000		201 101	222 122	
610 SUPPLIES	1,183.96	1,315.21	500.00	500.00	-815.21	263
2310 BD OF TRUSTEES SERV						
330 OTHER PROF SERVICES	1,716.00	1,977.67	500.00	500.00	-1,477.67	395
2400 SUPP SERV/SCH ADMIN			10 7000		THE SECURE AND A	1000000000000
280 OTHER EMPLOYEE BNFTS	524.00	3,044.00	0.00	0.00	20	***
810 DUES AND FEES	125.00	1,670.00	0.00	0.00	-1,670.00	***
2500 SUPP SERV - BUSINESS						
280 OTHER EMPLOYEE BNFTS	500.00	3,000.00	0.00	0.00	- 20	***
330 OTHER PROF SERVICES	0.00	1,570.00	0.00	0.00		***
532 POSTAGE	0.00	332.76	0.00	0.00		***
610 SUPPLIES	0.00	1,535.06	250.00	250.00	-1,285.06	614
2600 OPER/MAINT OF PLANT						
440 REPAIR & MAINT SERV	0.00	41,652.26	5,000.00	5,000.00	-36,652.26	833
670 MINOR EQUIP-REPLACE	0.00	10,644.36	0.00	0.00	-10,644.36	* * *
2700 STUDENT TRANSP SERV						
624 VEHICLE/EQUIP. FUEL	0.00	120.42	0.00	0.00	-120.42	***
280 SPECIAL EDUCATION						
1000 INSTRUCTION						
681 COMPUTER SOFTWARE	195.00	390.00	125.00	125.00	-265.00	312
392 Business CTE						
1000 INSTRUCTION						
280 OTHER EMPLOYEE BNFTS	0.00	568.42	0.00	0.00	-568.42	* * *
610 SUPPLIES	2,245.78	5,003.04	250.00	250.00	-4,753.04	* * *
394 Home Economics						
1000 INSTRUCTION						
280 OTHER EMPLOYEE BNFTS	0.00	1,983.77	0.00	0.00	-1,983.77	* * *
395 Technology Education/Industrial Arts						
1000 INSTRUCTION						
610 SUPPLIES	2,580.91	9,581.52	3,000.00	3,000.00	-6,581.52	319
396 Office Occupations (Inactive account)						
1000 INSTRUCTION						
610 SUPPLIES	0.00	1,201.59	0.00	0.00	-1,201.59	* * *
710 XTRACURR ACTIVITY						
2700 STUDENT TRANSP SERV						
250 WORKERS COMPENSATION	10.50	66.12	23.28	23.28	-42.84	284
260 HEALTH INSURANCE	0.00	88.26	0.00	0.00	-88.26	***
280 OTHER EMPLOYEE BNFTS	0.00	28.92	0.00	0.00	-28.92	***

SCOBEY PUBLIC SCHOOLS Budget vs. Actual Exceptions For the Accounting Period: 6 / 23

Page: 2 of 2 Report ID: B121

For Expenditures in excess of 250% of Budgeted Amount

Program-Functi	on-Object-Project	Committed Current Month	Committed YTD	Original Appropriation	Current Appropriation	Available Appropriation	% Committed
3400 XTRACL	JRR ACTIVITIES						
540	ADVERTISING	0.00	108.00	0.00	0.00	-108.00	*** %
624	VEHICLE/EQUIP. FUEL	0.00	352.32	0.00	0.00	-352.32	*** %
720 XTRACURE	RATHLETICS						
3500 XTRACU	URR ATHLETICS						
154	TECHNICAL STIPEND	0.00	280.00	0.00	0.00	-280.00	*** %
340	TECHNICAL SERVICES	0.00	2,002.48	0.00	0.00	-2,002.48	*** %
624	VEHICLE/EQUIP. FUEL	154.93	1,515.07	0.00	0.00	-1,515.07	*** %
999 Operating	g Transfers Out to Other Funds						
6100 OPER E	rund transfers						
910	FUND TRANSFERS	45,000.00	45,000.00	0.00	0.00	-45,000.00	*** %
210 TRANSPORT	CATION						
100 REGULAR	EDUCATION						
2700 STUDEN	IT TRANSP SERV						
615	REPLACEMENT SUPP/PART	474.52	40,595.65	0.00	0.00	-40,595.65	*** %
211 BUS DEPRE	CCIATION						
100 REGULAR							
	IT TRANSP SERV						
732	NEW VEHICLES	0.00	68,000.00	0.00	0.00	-68,000.00	*** %
212 SCHOOL FO							
	FOOD SERVICES						
3100 FOOD S							
624	VEHICLE/EQUIP. FUEL	0.00	195.59		0.00	-195.59	*** %
810	DUES AND FEES	178.03	1,932.59	500.00	500.00	-1,432.59	386 %
213 TUITION							
280 SPECIAL	EDUCATION						
1000 INSTRU	JCTION						
250	WORKERS COMPENSATION	49.26	642.02	74.99	74.99	-567.03	856 %
228 STATE TECH							
100 REGULAR							
1000 INSTRU							
340	TECHNICAL SERVICES	2,400.00	27,600.00		0.00	-27,600.00	*** %
610	SUPPLIES	0.00	35.88	0.00	0.00	-35.88	*** %

WHAT ABOUT ALL THE COVID MONEY?

Scobey schools was awarded the following in COVID money during the 2021-2022 school year.

ESSER II Base – \$126,238 used for preparing/preventing Covid ESSER II Supplemental - \$9,427 used for cleaning services ESSER II Special Needs - \$3,317 for Special Needs students/services **Must be spent by 9/30/2023

ESSER III Base - \$226,810 used for preparing/preventing COVID ESSER III Supplemental - \$9,427 used for cleaning services ESSER III Lost Instruction – software/hardware to address learning loss **Must be spent by 6/30/2024

WHAT DID WE SPEND IT ON

ESSER II

200LK II	OO ECCER	R II - BASE-OPER/MAINT OF PLANT		
440 REPA				
		1 PO:17442 94687 Mileage HOLMLUND MOBILE LOCK & KEY	10/22	877.50
		2 PO:17442 94687 Labor HOLMLUND MOBILE LOCK & KEY	10/22	5,760.00
		3 PO:17442 94687 Hotel HOLMLUND MOBILE LOCK & KEY		480.00
		1 PO:17468 Io36680 Doors, hardware, la TRIPLE A GLASS, INC	10/22	56,256.00
CL		2 PO:17469 36963 Power to east door SAND ELECTRIC, INC	10/22	237.50
JV	101320	2 Reclass ESSER III expense	10/22	11,494.14
JV	101321	2 Reclass Bldg Reserve expenditu	11/22	8,589.75
		Object Total:		83,694.89
660 MINO	R EQUIPM	MENT-NEW		
CL	18218	1 PO:17443 64627 SC351 14" walk behin QUAD K SUPPLY	10/22	4,569.75
		Object Total:		4,569.75
730 MAJO	R EQUIPM	MENT-NEW		
CL	18218	2 PO:17443 64627 SC3000 Advanced 25D QUAD K SUPPLY	10/22	22,910.00
		Object Total:		22,910.00
		Program-Function Total		
		R II - SUPPLEMENTAL-OPER/MAINT OF PLANT		
330 OTHE				
		1 PO:17405 August Cleaning Hours ERIKA RIGHI	9/22	225.00
		1 PO:17440 September Cleaning hours ERIKA RIGHI	10/22	950.00
		1 PO:17490 Cleaning hours - October ERIKA RIGHI	11/22	950.00
JV	101331	1 Reclass ESSER II to III	11/22	-135.50
		Object Total: Program-Function Total		1,989.50 1,989.50
		Program-Function Total		1,909.50
		Project Total:		113,164.14
		rioject lotar.		113,104.14
ESSEF	R III			
E 785-26	00 ESSER	R III Base-OPER/MAINT OF PLANT		
440 REPA				
CL	18060	1 PO:17321 Labor Expenses to date HANDRAN'S HOME CENTER	7/22	33,500.00
CL		1 PO:17382 SHS Final base HANDRAN'S HOME CENTER	9/22	312.50
CL	18143	2 PO:17382 SHS Final Hours for stairs HANDRAN'S HOME CENTER	9/22	300.00
CL	18143	3 PO:17382 SHS Final Final payment du HANDRAN'S HOME CENTER	9/22	5,000.00
JV	101320	1 Relass ESSER III expense	10/22	-11,494.14
		Program-Function Total		27,618.36
E 786-26	00 ESSER	R III - Supplemental-OPER/MAINT OF PLANT		
330 OTHE	R PROF S	SERVICES		
		2 Reclass ESSER II to III	11/22	135.50
		1 PO:17546 Cleaning hours - November ERIKA RIGHI	12/22	950.00
	18331	1 PO:17598 Cleaning hours - December ERIKA RIGHI	1/23	550.00
	18369	1 PO:17645 Cleaning hours - January ERIKA RIGHI	2/23	1,000.00
	18398	1 Cleaning hours - February ERIKA RIGHI	3/23	1,000.00
		1 Cleaning hours - February - Ap ERIKA RIGHI	5/23	1,325.00
CL	18551	1 PO:17900 May Cleaning hours May ERIKA RIGHI	6/23	1,425.00 6,385.50
F 797_10	00 Feebu	Program-Function Total R III Learning Loss-INSTRUCTION		0,383.30
681 COMP		-		
	18092	1 PO:17335 INV5258992 Freckle ELA Add RENAISSANCE LEARNING, INC	8/22	2,250.00
	18092	2 PO:17335 INV5258992 FIECKIE ELA AGG RENAISSANCE LEARNING, INC	8/22	3,722.50
	18092	3 PO:17335 INV5258992 Freckle Math RENAISSANCE LEARNING, INC	8/22	3,750.00
		4 PO:17335 INV5258992 Accelerated Rea RENAISSANCE LEARNING, INC	8/22	1,764.00
	18092	5 PO:17335 INV5258992 Annual All Plat RENAISSANCE LEARNING, INC	8/22	750.00
	18550	1 PO:17855 INV5285461 Freckle ELA Add RENAISSANCE LEARNING, INC	6/23	1,890.00
	18550	2 PO:17855 INV5285461 STAR 360 RENAISSANCE LEARNING, INC	6/23	4,094.75
	18550	3 PO:17855 INV5285461 Freckle Math RENAISSANCE LEARNING, INC	6/23	3,150.00
	18550	4 PO:17855 INV5285461 Accelerated Rea RENAISSANCE LEARNING, INC	6/23	1,848.00
	18550	5 PO:17855 INV5285461 Annual All Plat RENAISSANCE LEARNING, INC	6/23	750.00
		Program-Function Total		23,969.25
681 C	OMPUTER	SOFTWARE		
CL	18544	1 PO:17824 INV182664 Annual Subscript FRONTLINE TECHNOLOGIES	6/23	6,795.08
		Program-Function Total		6,795.08
		Project Total:		64,768.19

14

PART 3

2023-2024 Plan

Fund Summaries 2023-2024 Line Item Budget 2023-2024 OPI Proposed Budget Budget Breakdown OPI Budget Prior Years' Summary

BUDGETED vs NON-BUDGETED FUNDS

Section 20-9-201, Montana Code Annotated (MCA), provides that a formal budget be adopted for the following "budgeted funds" to expend any money from these funds:

- 201 General Fund
- 210 Transportation Fund
- 211 Bus Depreciation Reserve Fund
- 213 Tuition Fund
- 214 Retirement Fund
- 217 Adult Education Fund
- 228 Technology Fund
- 229 Flexibility Fund
- 250 Debt Service Fund
- 261 Building Reserve Fund

All other funds are classified as "nonbudgeted funds". Section 20-9-210, MCA, limits expenditures from these funds to the amount of the **cash balance** in a fund.

The following are Non-Budgeted funds for Scobey Schools:

- 212 School Food
- 215 Miscellaneous
- 218 Drivers Education
- 221 Compensated Absences
- 260 Building Fund
- 281 Endowment Fund
- 282 Interlocal/Multi-District Fund
- 284 Student Accounts
- 260 Building Fund

These funds still have a line-item budget, however it is based solely on the cash on hand and the amount that is projected to come in as revenue for the upcoming year.

BUDGETED FUNDS



GENERAL FUND - 201

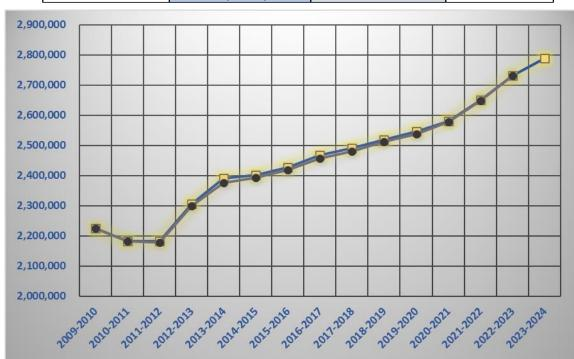
201 GENERAL FUND - The General Fund is authorized by Section 20-9-301, MCA, for the purpose of financing general maintenance and operational costs of a district not financed by other funds.

The General Fund is a budgeted fund that requires a *voted levy* to increase the budget until the District reaches the maximum budget allowed.



GENERAL FUND LEVY

Year	Budgeted	Actual Spent	Ending Cash
2009-2010	2,225,000	2,224,717	489,871
2010-2011	2,182,243	2,181,687	366,417
2011-2012	2,182,243	2,176,918	349,083
2012-2013	2,305,949	2,298,201	302,760
2013-2014	2,390,588	2,374,913	334,297
2014-2015	2,401,834	2,393,069	312,483
2015-2016	2,427,173	2,417,629	303,838
2016-2017	2,466,494	2,455,710	331,153
2017-2018	2,491,405	2,480,675	316,381
2018-2019	2,518,061	2,511,089	315,539
2019-2020	2,546,978	2,536,688	326,803
2020-2021	2,579,202	2,578,197	301,045
2021-2022	2,650,541	2,648,931	321,862
2022-2023	2,731,909	2,731,677	350,530
2023-2024	2,788,051		



TRANSPORTATION FUND – 210

210 TRANSPORTATION FUND - Authorized by Section 20-10-143, MCA, for the purpose of:

- ** financing the maintenance and operation of district owned school buses
- ** contracts with private carriers for school bus service
- ** individual transportation contracts; and
- ** any amount necessary for the purchase, rental, or insurance of yellow school buses or operation of the transportation program.



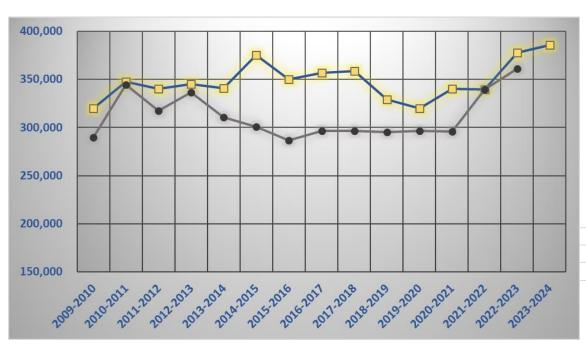
The fund may be used *only* to support costs of home-to-school transportation. Costs of field trips, travel costs related to extracurricular activities and athletics, and staff travel costs are *NOTALLOWABLE* costs of the fund

The State and County share in funding "on-schedule costs" that are based on:

*number of eligible students riding * bus route miles Additional funding is provided by a district transportation fund levy. * rated capacity(size) of the bus

TRANSPORTATON FUND LEVY

Year	Budgeted	Acutal Spent	Ending Cash Balan
2009-2010	320,000	289,845	95,784.36
2010-2011	347,589	344,164	32,517.91
2011-2012	340,000	317,086	17,993.37
2012-2013	345,000	336,255	13,973.97
2013-2014	340,588	310,353	8 <i>,</i> 978.50
2014-2015	374,982	300,718	121,532.11
2015-2016	350,000	286,398	94,396.10
2016-2017	357,046	296,711	82,351.94
2017-2018	358,780	296,243	74,996.62
2018-2019	329,114	295,436	47,925.35
2019-2020	320,000	296,663	48,304.58
2020-2021	340,000	296,064	67,794.78
2021-2022	339,502	339,436	36,151.61
2022-2023	377,465	360,917	41,721.18
2023-2024	385,670		



BUS DEPRECIATION FUND –211

211 BUS DEPRECIATION RESERVE FUND - Authorized by Section 20-10-147, MCA, for the purpose of financing the replacement of buses and two-way radio equipment owned by a school district. Fund may be used to replace route buses or athletics/activities buses and to purchase additional yellow school buses and E Buses (suburban style) for routes.

However, the Bus Depreciation Fund MAY NOT be used to purchase additional athletics/activities buses. Districts wishing to purchase these buses can do so from their General Fund, Extracurricular Fund, or Impact Aid Fund, if applicable

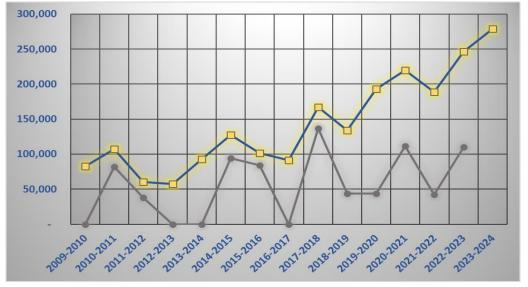
CURRENT FLEET:	Year Purchase	Original cost	Max Dpn	Allow budget	Rem Depn		Current Miles
2016 IHC 54 Passenger #4DRBUC8P4GB013263	2016	95,000.00	142,500.00	19,000.00	12,700.00	54 PASS	204,933
2013 Chev Bluebird Microbus #1GB6G5BG8D1175341	2015	35,900.00	53,850.00	4,770.00	ı	18 PASS	134,468
2015 Thomas Minotour #1GB6G5BG7E1174442	2015	63,647.00	95,470.50	7,482.30	ı	16 PASS	177,665
2012 Bluebird Vision #1BAKCCPH6CF282620	2011	82,000.00	123,000.00	-	ı	54 PASS	152,342
2007 MCI J4500 Cruiser	2018	275,000.00	412,500.00	55,000.00	267,500.00	ACTIVITY	679,875
2013 Ford Diamond Shuttle	2018	32,400.00	48,600.00	6,480.00	17,580.00	ACTIVITY	108,291
2017 Thomas 051MS #1HA6GUBGXHN005207	2018	70,444.00	105,666.00	14,088.80	34,311.60	16 PASS	96,601
2021 Thomas Mintour DRW 1HA6GUBGXLN009606	2021	71,005.00	106,507.50	14,201.00	63,904.50	27 PASS	35,783
2013 Ford E350 Mini	2022	40,000.00	60,000.00	8,000.00	36,000.00	ACTIVITY	75,853
2022 Ford Expedition	2023	68,000.00	102,000.00	13,600.00	88,400.00	ACTIVITY/RTE	5,093
2001 LTC 48 Passenger Cruiser	2013	34,000.00				54 PASS	259,928
2000 Bluebird 42 pass #1GBG7T1C5XJ108899	2000	52,310.00				42 PASS	353,988
2004 InternationAL 48 pass #4DRBRAAM74B961531	2003	56,030.00		-		48 PASS	218,647
2007 Dodge Caravan	2011					7 PASS	135,607
2013 Ford Fusion	2013					4 PASS	141,184
2001 Baseball van	2023					16 PASS	47,584

BUS DEPRECIATION FUND LEVY





Year	Budgeted	Actual Spent	Ending Cash E
2009-2010	82,765	ı	72,353
2010-2011	107,353	82,000	25,350
2011-2012	60,350	38,000	22,014
2012-2013	57,350	ı	57,942
2013-2014	92,942	ı	92,763
2014-2015	127,763	93,900	34,455
2015-2016	101,743	84,500	16,676
2016-2017	91,268	ı	94,318
2017-2018	166,800	137,000	30,646
2018-2019	133,796	43,586	90,052
2019-2020	193,191	43,920	149,836
2020-2021	220,036	111,440	178,594
2021-2022	188,750	42,324	106,243
2022-2023	246,470	110,453	136,700
2023-2024	279,322		



TUITION FUND –213

213 TUITION FUND - Authorized by Section 20-5-323 and 324, MCA, to finance tuition costs for elementary and high school district pupils attending schools or detention centers outside their district.

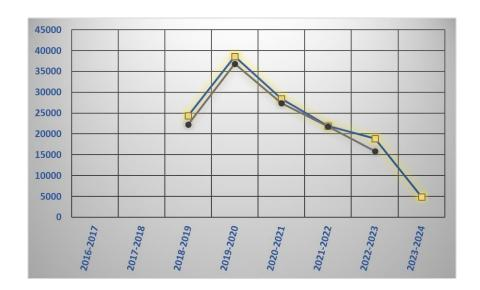
Effective July 1, 2013 a district may include in its tuition levy an amount necessary to pay for the full costs of providing FAPE (free and appropriate Public Education) to any child with a disability who lives in the district, and the amount of the levy imposed is limited to the actual cost of service under each child's IEP, less applicable state and federal special education funding.



We use this specifically for 1:1 paraprofessionals. We exceed the allowable amount in 2022-2023 that we could levy – so this amount is reduced for the 2023-2024 school year.

TUITION FUND LEVY

Year	Budgeted	Actual Spen	Ending Cas
2016-2017			
2017-2018			
2018-2019	24,379	22,299	1,614
2019-2020	38,606	36,813	1,535
2020-2021	28,452	27,411	887
2021-2022	21,879	21,849	353
2022-2023	18,928	15,822	3,130
2023-2024	4,849		



TECHNOLOGY FUND – 228

228 TECHNOLOGY FUND - Authorized by Section 20-9-533, MCA to purchase, rent, repair, and maintain technological equipment and to provide technical training for district personnel.

Funded solely by a voted levy.

Levies approved prior to July 1, 2013

- Can be permanent or durational
- Annual levy cannot exceed 20% of the original cost of equipment owned by the district
- Amount levied over time cannot exceed 150% of the original cost of the equipment
- \$\$ can be used for equipment, network access and training of school personnel

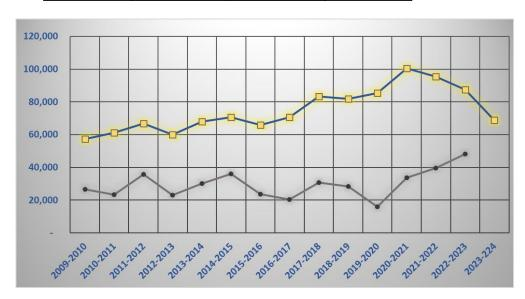


Levies approved after July 1, 2013

- May not exceed 10 years
- Can be based on all allowable costs listed in the statute (equipment, cloud storage, training, etc.)
- Districts with an existing perpetual levy can
 - 4 Ask for an increase in the amount of the levy to cover cloud computing and training, and/or
 - Seek relief from tracking depreciation under existing levy
 - Can propose a duration for each, not to exceed 10 years

TECHNOLOGY FUND LEVY

Year	Budgeted	Actual Spent	Ending Cash B
2009-2010	57,368	26,468	37,139
2010-2011	61,136	23,282	40,150
2011-2012	66,645	35,867	35,827
2012-2013	59,921	23,165	42,873
2013-2014	67,873	30,105	43,313
2014-2015	70,554	36,025	38,835
2015-2016	65,954	23,645	45,738
2016-2017	70,537	20,458	58,238
2017-2018	83,178	30,839	57,282
2018-2019	81,865	28,255	58,224
2019-2020	85,367	15,946	73,628
2020-2021	100,572	33,669	68,682
2021-2022	95,296	39,432	61,810
2022-2023	87,531	48,246	41,811
2023-224	68,939		



DEBT SERVICE FUND - 250

250 DEBT SERVICE FUND - Authorized by Section 20-9-438, MCA, for the purpose of paying interest and principal on outstanding bonds and special improvement district (SID) assessments. This fund is also used to account for the proceeds of bonds sold for the purposes provided in Section 20-9-403 (c) and (d), MCA. The Debt Service Fund is a budgeted fund.

Scobey Schools current outstanding principal balance on the 2014 bond debt is \$1,275,000.00

BOND DEBT SERVICE

K-12 SCHOOL DISTRICT NO. 1 (SCOBEY)

DANIELS COUNTY, MONTANA

GENERAL OBLIGATION SCHOOL BUILDING BONDS, SERIES 2014A

GENERAL OBLIGATION REFUNDING BONDS, SERIES 2014B

\$2M Project, Partial 1997 Current Refunding, Assumes Non-Rated, BQ, 7/1/25 Par Call

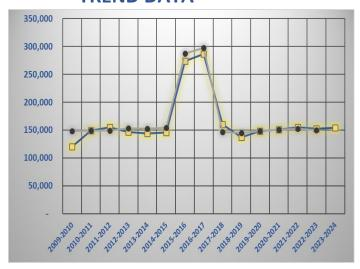
FINAL PRICING

Dated Date Delivery Date 11/25/2014 11/25/2014

Period Ending	Principal	Coupon	Interest	Debt Service	Annual Debt Service	Outstanding Balance	l
07/01/2015 01/01/2016	135,000	1.000%	2,520 73,035	137,520 73,035	137,520	\$2,280,000	PAID
07/01/2016 01/01/2017	180,000	1.000%	33,975 33,075	213,975 33,075	287,010	\$2,105,000	PAID
07/01/2017 01/01/2018	225,000	1.000%	33,075 31,950	258,075 31,950	291,150	\$1,880,000	PAID
07/01/2018 01/01/2019	80,000	2.000%	31,950 31,150	111,950 31,150	143,900	\$1,800,000	PAID
07/01/2019 01/01/2020	80,000	2.000%	31,150 30,350	111,150 30,350	142,300	\$1,720,000	PAID
07/01/2020 01/01/2021	85,000	2.000%	30,350 29,500	115,350 29,500	145,700	\$1,635,000	PAID PAID
07/01/2021 01/01/2022	85,000	2.000%	29,500 28,650	114,500 28,650	144,000	\$1,550,000	PAID PAID
07/01/2022 01/01/2023	90,000	3.000%	28,650 27,300	118,650 27,300	147,300	\$1,460,000	PAID PAID
07/01/2023 01/01/2024	90,000	3.000%	27,300 25,950	117,300 25,950	144,600	\$1,370,000	PAID
07/01/2024 01/01/2025	95,000	3.000%	25,950 24,525	120,950 24,525	146,900	\$1,275,000	
07/01/2025 01/01/2026	95,000	3.000%	24,525 23,100	119,525 23,100	144,050	\$1,180,000	
07/01/2026 01/01/2027	100,000	3.000%	23,100 21,600	123,100 21,600	146,200	\$1,080,000	
07/01/2027 01/01/2028	100,000	4.000%	21,600 19,600	121,600 19,600	143,200	\$ 980,000	
07/01/2028 01/01/2029	105,000	4.000%	19,600 17,500	124,600 17,500	144,200	\$ 875,000	
07/01/2029 01/01/2030	110,000	4.000%	17,500 15,300	127,500 15,300	145,000	\$ 765,000	
07/01/2030 01/01/2031	115,000	4.000%	15,300 13,000	130,300 13,000	145,600	\$ 650,000	
07/01/2031 01/01/2032	120,000	4.000%	13,000 10,600	133,000 10,600	146,000	\$ 530,000	
07/01/2032 01/01/2033 07/01/2033	125,000 130,000	4.000%	10,600 8,100 8,100	135,600 8,100 138,100	146,200 146,200	\$ 405,000 \$ 275,000	
07/01/2033 01/01/2034 07/01/2034	135,000	4.000%	5,500 5,500	5,500 140,500	146,200	\$ 275,000	
01/01/2034 01/01/2035 07/01/2035	140,000	4.000%	2,800 2,800 2,800	2,800 142,800	145,600	\$ 140,000	
07/01/2033	2,420,000	4.00076	908,630	3,328,630	3,328,630	Ψ	

DEBT SERVICE FUND LEVY

Year	Budgeted	Actual Spent	Ending Cash Bala
2009-2010	119,948	148,713	4,120
2010-2011	149,460	148,949	408
2011-2012	154,714	148,749	12,928
2012-2013	146,340	153,503	9,793
2013-2014	143,863	152,293	11,627
2014-2015	145,978	154,591	13,725
2015-2016	273,985	287,241	5,536
2016-2017	286,314	297,766	464
2017-2018	160,240	146,666	10,845
2018-2019	137,195	144,964	4,506
2019-2020	148,440	148,217	562
2020-2021	150,700	150,517	795
2021-2022	155,205	152,396	8,197
2022-2023	152,800	149,746	7,171
2023-2024	153,900		



BUILDING RESERVE FUND - 261

261 BUILDING RESERVE FUND - The Building Reserve Fund is authorized by Section 20-9-502, MCA, for the purpose of financing voter approved building or construction projects funded with district mill levies. The Building Reserve Fund is a budgeted fund.

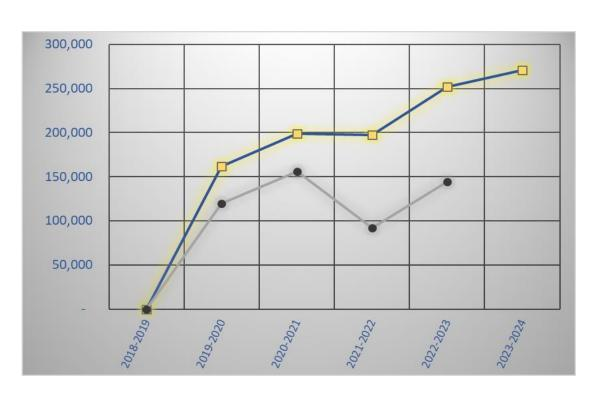
LEVYLIMITS AND VOTING REQUIREMENTS—Taxlevies are limited by:

- Voted Levy Tax payers must vote to Approve a levy of dollars to be used for building maintenance &/or upgrades. Can be a multiple year levy & project.
- **The Building Reserve Levy election held in 2020 will expire June 30, 2025
- School Safety Transfer allows transfers from any budgeted or nonbudgeted fund (except Retirement and Debt Service) to Building Reserve
- Permissive Levy Permissive levy not to exceed 10 mills (or 20 mills for K-12 district) in a fiscal year for school facility maintenance and repair. Also allows for deposits and transfers to the sub-fund, and limit these to the defined school facility maintenance amount per SB307



DEBT SERVICE FUND LEVY

Year	Budgeted	Actual Spent	Ending Cash Ba
2018-2019	-	-	100,000
2019-2020	161,615	119,302	39,299
2020-2021	198,598	155,648	38,390
2021-2022	197,290	91,873	
2022-2023	252,159	144,447	132,421
2023-2024	270,667		



What did we use these fund for this past year?

BUILDING RESERVE EXPENDITURES	
PROJECTS COMPLETED OR IN PROCESS	
UPDATE WI-FI & CAMERA SYSTEM IN SCHOOL	16,520.29
LABOR FOR FLOORING REPLACEMENT - ELEMENTARY	6,689.00
	23,209.29

What we are planning on using these funds for

BUILDING RESEF	RVE PROJECTS	
DOIEDING RESEL	(VETROJECIS	
REVENUE SOURCES:		
2023-2024 BUILDING RESERVE PERMISSIVE LEVY		25,000.00
2023-2024 BUILDING RESERVE STATE MATCH		37,780.00
2022-2023 BUILDING RESERVE VOTED LEVY		100,000.00
FUND 215:		
PEERLESS		131,659.57
FLAXVILLE		196,513.75
FUND 282 INTERLOCAL		70,827.51
ESSER II FUNDS		15,060.11
		576,840.94
PROJECT:	ESTIMATED COSTS	
REPLACE ROOF ON ELEMENTARY & GYM	300,000.00	
REMAINING FOBS FOR INTERIOR ROOM KEYS	15,000.00	
LOCKERS IN JR. HIGH HALL	20,000.00	
WINDOWS THROUGH-OUT SCHOOL	100,000.00	
OPEN WALL TO HS COMPUTER LAB	10,000.00	
REDO JR. HIGH LOCKERROOMS	100,000.00	
REPLACE AVAYA PHONES	30,000.00	
REPLACE WALKING TRACK LIGHTS	5,000.00	
REPLACE SIDING ON BUS BARN	20,000.00	
REPLACE ROOF ON BUS BARN	20,000.00	
	620,000.00	

NON-BUDGETED FUNDS



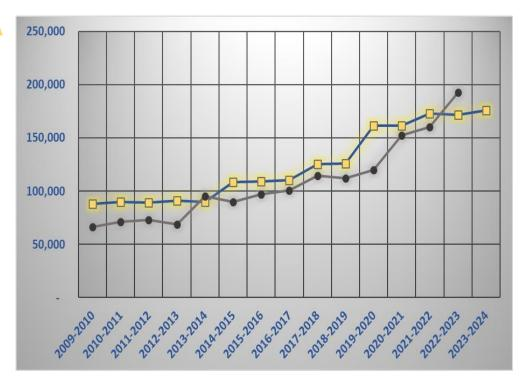
SCHOOL FOOD FUND – 212

212 FOOD SERVICES FUND - Authorized by Section 20-10-201, MCA, for the purpose of accounting for school food service operations, including state and federal reimbursements.

We had additional cash in the fund after the "free breakfast and lunch" years. With the extra funds we were able to update equipment in the kitchen including a new dishwasher, storage units, double ovens, warming cabinet, stovetop and milk cooler.

SCHOOL FOOD FUND

Year	Budgeted	Actual Spent	Ending Cash E
2009-2010	88,000	66,411	4,716
2010-2011	90,000	70,998	2,288
2011-2012	89,346	72,816	619
2012-2013	90,772	68,907	64
2013-2014	89,618	95,469	1,629
2014-2015	108,289	89,728	82
2015-2016	109,400	97,162	3,913
2016-2017	110,537	100,571	6,584
2017-2018	125,304	114,683	4,292
2018-2019	125,962	112,329	2,770
2019-2020	161,598	120,207	1,752
2020-2021	161,250	152,451	47,967
2021-2022	172,814	159,995	119,952
2022-2023	171,867	192,784	150,009
2023-2024	175,935		



MISCELLANEOUS FUND – 215

215 MISCELLANEOUS PROGRAMS FUND - Authorized by Section 20-9-507, MCA, for the purpose of accounting for local, state or federal grants and reimbursements. Donations that allow the expenditure of both principal and interest for support of district programs are deposited in this fund.

Salaries for our Title I, IDEA and IDEA Preschool are partially paid for by funds in project #1, 3 and 8. Title funds are determined by free and reduced students served in the school.

						Scobe	ey Schools L	District #1								
						Project Ba	lances as of	June 30, 20	23							
							Expenses									
Fund 215																
			Award													Award
Project #	Description		Amount	July	August	September	October	November	December	January	February	March	April	May	June	Remaining
1	Title I = Award = \$39,869	\$	65,403.00			5,402.71	5,402.71	5,402.72	5,402.70	5,402.71	5,402.71	5,402.71	5,402.71	21,624.04	557.28	\$ 0.00
2	Title IV (moved to Title I) Award \$10,119	\$	-													\$ -
3	IDEA B Spec. Ed = Award = \$77,453	\$	77,453.00			6,368.00	6,759.69	6,667.06	6,686.84	6,561.41	6,663.46	6,660.38	6,703.67	25,759.12	(1,376.63)	\$ -
	IDEA ARP (extra money)	\$	15,070.00		5,729.00									1,134.20	8,206.80	\$ -
4	Carl Perkin Grant	S	-													\$ -
5	Title IV, Drug Free Schools	\$	10.40													\$ 10.40
6	Family & Consumer Sciences	S	6.060.37		1.011.78			103.99	575.00							\$ 4,369,60
7	Technology Education	S	4.879.82										50.00			\$ 4.829.82
8	IDEA B Preschool - \$2.895 award	\$	2.895.00												2.895.00	S -
	IDEA B Preschool - ARP \$1,512,00 award	S	1.512.00												1,512.00	S -
9	Ruby Hanson	Š	32,209,72	1.086.00											1,012.00	\$ 31,123,72
	Missoula Children's Theater	\$	512.53													\$ 512.53
10	Business/Office	\$	7,696.39					185.96					768.10	1,345.44		\$ 5,396.89
11	Sheridan Electric Donation	S	35,417,39					5.172.13								\$ 30,245,26
12	Insurance Proceeds	S	27.785.09													\$ 27,785.09
14	Title II Part A (moved Title I) Award \$15,080	\$	-													\$ -
15	Title II Part D -	S	201.00													\$ 201.00
17	Jobs for Montana Graduates	\$	6,446.14		149.82		574.67	898.75	674.28	541.68	444.26	1,361.22		2,843.09		\$ (1,041.63)
18	Vocational Rehab - PETS	S	246.61													\$ 246.61
25	District #3 Funds (includes Interest Income)	S	196.513.75													\$ 196,513.75
26	Tutor Program	\$	987.05													\$ 987.05
28	One Time Only Energy Relief	\$	189.03													\$ 189.03
31	KEDS (FY08 \$801.35 & FY09 \$845.15)	S	1.646.50													\$ 1.646.50
32	District #2 Funds (Peerless)	Š	131,659,57													\$ 131,659,57
38	ACT Plus Writing	\$	-													S -
39	Facility Access	\$	8,676.90													\$ 8,676.90
40	Occupational Therapist Co-Op	S	-				474.80	280.56	323.73	107.91	366.89	237.40	302.15	755.36		\$ (2.848.80)
41	Donations (Renamed 10/1/18)	\$	58,183.59							2,500.00	15,000.00				20,485.61	\$ 20,197.98
42	FLEX spending fund	\$	3,500.00													\$ 3,500.00
44	REAP FY20 (2019-2021) \$26,329	\$	-													\$ -
46	REAP FY21 (2020-2022) \$22,902	\$	-													\$ -
51	ESSER II - \$138,982 Award	\$	128,138.67			225.00	103,534.89	9,404.25								\$ 14,974.53
52	ESSER III - \$196,545 Award	\$	67,209.03	33,500.00	12,236.50	5,612.50	(11,494.14)	135.50	950.00	550.00	1,000.00	1,000.00		1,325.00	19,952.83	\$ 2,440.84
53	REAP FY22 (2021-2024) \$21,908	\$	18,497.99	1,872.77	4,994.00	10,223.08	,		1,408.14							\$ 0.00
54	REAP FY23 (2022-2023) \$23,537.00	\$	23,537.00		1,821.43				(1,408.14)							\$ 23,123.71
55	Closing the Gap Grant \$25,000	\$	25,000.00					4,709.94	11,724.94		2,706.54	814.81	3,495.02	754.49		\$ 794.26
	Grant Total	\$	947,537.54	\$ 36,458.77	\$ 25,942.53	\$ 27,831.29	\$ 105,252.62	\$ 32,960.86	\$ 26,337.49	\$ 15,663.71	\$ 31,583.86	\$ 15,476.52	\$ 16,721.65	\$ 55,540.74	\$ 52,232.89	\$ 505,534.61

It Takes A Village....

During the 2022-2023 school year, we received donations from various organizations and individuals to complete projects for the improvement of the school and for our students. With the help of these individuals and businesses, projects were able to be realized without having to utilize tax dollars which can be put to use in other projects.

Shot Clocks for Big Gym: Pro-Coop

> Independence Bank Farmers Elevator

Upgrade to LED lights in gyms: **Scobey Lions**

> **DSFCU** SAFI

Re-furbish the Old Gym Floor: Nemont

ProCoop

Independence Bank

SAFI Plainsmen Lions

3rd Grade Classroom furniture: **DSFCU**

Air Design

Vincent Gaffney Foundation

Woody's

Morgan Lekvold **Body Building** Scobey Dental Silver Star

Puckett Insurance

Library Donation: Montana Masonic Foundation

Playground Equipment: Sheridan Electric

Basin Electric

CoBank



TRAFFIC EDUCATION FUND – 218

218 TRAFFIC EDUCATION FUND - Authorized by Section 20-7-507 and 20-9-510, MCA, for the purpose of accounting for traffic education activities.

Due to the employment of a new drivers education instructor, we had two classes in the 2022-2023 school year. We charged students \$250.00 to take the class and raised the instructor hourly wage to \$35.00/hour. We started the year with a balance of \$8,944.90 in Fund 218 (Traffic Education). The state provides approximately \$100 per student. Due to timing of the class end date, we didn't receive funds from the state in 2022, but we did offer two classes in FY23. We will be reimbursed for these in 2023 along with the state reimbursement for 2023 if the class is completed by June 30, 2023.

	Actual revenue:
\$ 8,944.90	\$11,015.08
\$ 6,250.00	5,750.00
\$ 2,500.00	0.00
\$ 3,772.00	
\$21,466.90	\$16,765.00
	Actual Expenditures:
\$ 6,700.00	\$ 6,681.92
\$ 1,200.00	\$ 1,149.00
\$ 1,000.00	\$ 1,176.73
\$ 200.00	\$ 0.00
\$ 9,100.00	\$ 9,007.65
	\$ 6,250.00 \$ 2,500.00 \$ 3,772.00 \$21,466.90 \$ 6,700.00 \$ 1,200.00 \$ 1,000.00 \$ 200.00

Fee history: 2000-2004 - \$150

2005-2013 - \$175 2014-2021 - \$200 2022 - Present \$250

2022 - Present \$250.00

COMPENSATED ABSCENSE FUND – 221

221 COMPENSATED ABSENCE FUND - Authorized by Section 20-9-512, MCA, for the purpose of financing the accumulated sick leave and vacation pay that a non-teaching or administrative school district employee is entitled to upon termination of employment. Funded using budgeted General Fund transfers. Funds in excess of limit must be returned to General Fund.

For FY23 – the ending cash balance in the account was \$17,248.94 so we were fully funded in that account and no transfers had to be made at year end.

School District Name/No.	Scobey K-12 School District									
For Fiscal Year Ended:	June 30, 2023	June 30, 2023								
COMPENSATED ABSENCES WORKSHEET - RECAP	Total Vacation and Sick Leave Liability	Employer FICA	Employer PERS	Employer TRS	Employer Unemploy- ment	Employer Workers Comp	Total Compensated Absence Liability			
Administrative & Non-Teaching Staff	67,732.09	5,181.51	4,994.37	967.51	176.12	2,681.36	81,732.96			
Teaching Staff	118,091.24	9,033.98	0.00	11,065.14	307.04	590.44	139,087.84			
TOTALS	185,823.33	14,215.49	4,994.37	12,032.65	483.16	3,271.80	220,820.80			

COMPENSATED ABS	SENCE LIABILITY FUND	D LIMIT (see	MCA 20-9-512 below)	:			
Total Liability for Administ	rative & Non-Teaching Staff						81,732.96
							X 30%
Maximum amount allowed	I in Compensated Absences L	iability Fund (2	:1)				24,519.89
Enter Cash Balance in F	und 21 as of June 30						17,248.94
Amount allowed to transfe	r (if negative, must transfer ba	ck to General I	und; if positive, may transfer	r up to this amou	ınt from General Fu	und)	7,270.95
Accounting Entries:							
To move money from C	ompensated Absence Liability	Fund (21) to	General Fund (01)				
Debit: X21-999-6100-	910 Operating Transfer to Oth	er Funds	(Compensated Absence	Liability Fund)			
Credit: X21-101	Cash		(Compensated Absence	Liability Fund)			
Debit: X01-101	Cash		(General Fund)				
Credit: X01-5300	Operating Transfer from C	Other Funds	(General Fund)				
	OR						
To move money from G	eneral Fund (01) to Compens	ated Absence I	Liaiblity Fund (21)				
Debit: X01-999-6100-910 Operating Transfer to Other Funds (General Fund)							
Credit: X01-101	Cash		(General Fund)				
Debit: X21-101	Cash		(Compensated Absence	Liability Fund)			
Credit: X21-5300	Operating Transfer from C	Other Funds	(Compensated Absence	Liability Fund)			

MCA 20-9-512. Compensated absence liability fund. (1) The trustees of a school district may establish a compensated absence liability fund for the purpose of paying: (a) any accumulated amount of sick leave that a nonteaching or administrative school district employee is entitled to upon termination of employment with the district in accordance with the provisions of 2-18-618; and (b) any accumulated amount of vacation leave that a nonteaching or administrative school district employee is entitled to upon termination of employment with the district. (2) The compensated absence liability fund may be used only for the stated purpose of this section. (3) The trustees may transfer money from the general fund, within the adopted budget, to establish and maintain the compensated absence liability fund.

(4) The maximum amount in a reserve fund established under the provisions of subsections (1) and (3) may not exceed 30% of: (a) the total school district liability for accumulated sick leave of nonteaching and administrative school district employees on June 30 of the current school fiscal year; and (b) the total school district liability for accumulated vacation leave of nonteaching and administrative school district employees on June 30 of the current school fiscal year. (5) For the purposes of this section, "administrative school district employee" means a school district employee who is employed in an administrative position and who accrues vacation

leave as part of the employee's contract with the school district.

BUILDING FUND – 260

260 BUILDING FUND - The Building Fund is authorized by Section 20-9-508, MCA. It is used primarily to account for the proceeds of bonds sold for the purposes provided in Section 20-9-403, MCA. The fund is also used to account for insurance proceeds for damaged property as provided in 20-6-608, MCA, or the sale or rental of property as provided by 20-6-604 and 607, MCA

As the fund was only used during the actual boiler replacement project – there has been no activity since 2016 and the fund balance of \$56.98 needs to be closed out and the fund balance set to \$0.00

ENDOWMENT FUND – 281

281 PRIVATE PURPOSE TRUST FUND - (Non-expendable trusts benefitting non-district operations). This fund is used to account for gifts, legacies, and devises received by the school district when the trust agreement specifies that funds (interest only) may be expended for non-district operating purposes, primarily student scholarships.

		Drury	McGovern	Simonson	Brennan	Stannebein	Ben Lien	Dave Roos	Balance
						\$2,000	\$1,419.74	\$5,100.00	
		12/20/1989	4/3/1990	8/18/1989	4/15/1993	7/1/2009	11/19/2010	9/21/2017	in Fund
			\$50/year of accrued		70% or \$150.00				
		50%	interest	70%	minimum				281
Balance 6/30/13		16,230.45	2,352.71	7,407.93	7,148.06	2,105.05	1,799.61		33,197.94
Paid Out		-	-	-	-	-			
Interest Earned 7/1/13 - 6/30/14	217.39	106.28	15.41	48.51	46.81	15.00	77.80		232.39
Total Accrued Interest		2,072.41	391.55	1,149.19	934.73	120.05			
Balance 6/30/14		16,336.73	2,368.11	7,456.44	7,194.87	2,120.05	1,959.66		33,430.33
Paid Out		-	-	-	-	-			
Interest Earned 7/1/14 - 6/30/15	222.93	108.94	15.79	49.72	47.98	13.00	32.63		235.93
Total Accrued Interest Balance 6/30/15		2,181.36 16,445.67	407.34 2,383.91	1,198.91 7,506.16	982.70 7,242.85	133.05 2,133.05	1.969.11		33,666.26
				· ·		, i	,		
Paid Out 1/5/2016		(208.08)	-	-	-	-	-		(208.08)
Interest Earned 7/1/15 - 6/30/16	184.56	90.16	13.07	41.15	39.71	13.00	58.85		197.56
Total Accrued Interest Balance 6/30/16		2,063.43 16,327.75	420.41 2,396.97	1,240.06 7,547.31	1,022.41 7,282.55	2,146.05	1,971.44		33,655.74
Paid Out 3/1/17		(45.00)	_	-	-	·			(45.00)
		(45.00)				-			(45.00)
Interest Earned 7/1/16 - 6/30/17 Total Accrued Interest	185.33	89.91 2,108.34	13.20 433.60	41.56 1,281.62	40.10 1,062.51	15.04 161.09	102.62		200.37
Balance 6/30/17		16,372.66	2,410.17	7,588.87	7,322.66	2,161.09	2142.87	-	33,811.11
Paid Out		-	_		_	_		0	
Paid In								5,100.00	
Interest Earned 7/1/17 - 6/30/18 Total Accrued Interest	222.83	107.90 2,216.25	15.88 449.49	50.01 1,331.64	48.26 1,110.77	15.00 176.09	65.7	29.21	237.83
Balance 6/30/18	_	16,480.56	2,426.06	7,638.88	7,370.91	2,176.09		5,100.00	39,148.94
Paid Out		-	-	-	-	-		(500.00)	(500.00)
Paid In Interest Earned 7/1/18 - 6/30/19	299.3	126.00	18.55	58.40	56.35	21.00	121.4	1,893.46 38.99	320.30
Total Accrued Interest	299.3	2,342.24	468.04	1,390.04	1,167.12	197.09	121.4	68.20	320.30
Balance 6/30/19		16,606.56	2,444.60	7,697.28	7,427.27	2,197.09		6,532.45	40,862.70
Paid Out		-	-	-	-	-		(500.00)	(500.00)
Paid In Interest Earned 7/1/19 - 6/30/20	299.61	121.76	17.92	56.44	54.46		78.85	2,641.96 47.90	299.61
Total Accrued Interest		2,464.00	485.96	1,446.47	1,221.58	197.09		116.10	
Balance 6/30/20		16,728.32	2,462.53	7,753.72	7,481.72	2,197.09		8,722.31	43,304.27
Paid Out		-	-	-	-	-		4 000 00	
Paid In Interest Earned 7/1/20 - 6/30/21	130.53	50.42	7.42	23.37	22.55	30.08	55.89	1,869.63 26.29	160.61
Total Accrued Interest Balance 6/30/21	_	2,514.43 16,778.74	493.38 2,469.95	1,469.85 7,777.09	1,244.13 7,504.28	227.17 2,227.17		142.39 10,618.23	45 004 54
		10,770.74	2,469.95	7,777.09	7,504.26	2,227.17		10,616.23	45,334.51
Paid Out = \$495.99 x 50% = \$248.00		(248.00)	-	-	-	-		(500.00)	(500.00)
Paid In								2,076.25	
Interest Earned 7/1/21 - 6/30/22	102.17	37.81	5.57	17.53	16.91	9.00	114.35	2,076.25	111.17
Total Accrued Interest	_	2,304.24	498.95	1,487.37	1,261.05	236.17		166.32	47 001 0
Balance 6/30/22		16,568.56	2,475.52	7,794.62	7,521.19	2,236.17		12,218.41	47,021.93
Paid Out Paid In			-	-	-	-		2.055.05	
Interest Earned 7/1/22 - 6/30/23		-	-	-	-	6.00		2,055.27	6.00
Total Accrued Interest	_	2,304.24	498.95	1,487.37	1,261.05	242.17		166.32	47.007.5
Balance 6/30/23		16,568.56	2,475.52	7,794.62	7,521.19	2,242.17		14,273.68	47,027.93

INTERLOCAL/MULTI-DISTRICT FUND - 282

282 INTERLOCAL AGREEMENT FUND - The Interlocal Agreement Fund is authorized by Sections 20-7-457, 20-9-511, 20-7-801, and 20-9-701, MCA, for the purpose of accounting for revenues and expenditures related to an interlocal agreement between two or more school districts or other local governments.

Our agreement with Glasgow & Kircher School will expire June 30, 2024. Preliminary conversation indicates they would like to continue with the agreement. Other schools have also expressed interest should the board agree to their joining our interlocal.

Scobey				
6/2/2021	Transfer			\$92,000.00
6/30/2021	Payroll Expenses		1,297.26	\$90,702.74
7/30/2021	Expenses		24,408.87	\$66,293.87
8/30/2021	Supplies		7,319.85	\$58,974.02
	Supplies		165.30	\$58,808.72
	Supplies		23.54	\$58,785.18
	Supplies		523.72	\$58,261.46
			-	\$58,261.46
	Sheridan Electric - Lights		31,927.52	\$26,333.94
			-	\$26,333.94
	Expenses		3,006.78	\$23,327.16
6/30/2022	Transfer	5,000.00	-	\$28,327.16
7/31/2022	Supplies		70.97	\$28,256.19
8/30/2022	Supplies		3,450.54	\$24,805.65
9/30/2022	Supplies		778.14	\$24,027.51
6/30/2023	Transfer	46,800.00		\$70,827.51

Glasgow		Tfr in	Tfr out	
6/30/2021	Deposit			\$370,000.00
6/27/2022	Gym refinish - Glasgow School		39,997.50	\$330,002.50
7/1/2022	Tranfer in	106,000.00		\$436,002.50
8/30/2022	Gym refinish - Glasgow School		39,997.50	\$396,005.00

Kircher		Tfr in	Tfr out	
7/1/2021	Deposit			\$ 10,000.00
7/1/2022	Transfer in	20,000.00		\$ 30,000.00

STUDENT ACCOUNTS – 284

84 STUDENT EXTRACURRICULAR ACTIVITIES FUND - The Student Extracurricular Activities Fund is authorized by Section 20-9-504, MCA, to account for various student activities, such as athletics, clubs, classes, student government organizations, student publications and other such activities. Separate fund accounts within the Extracurricular Fund are maintained to account for these various activities. Unlike other district funds, the money for these activities may be maintained in bank accounts outside the control of the County Treasurer. The fund is administered by school district administrators, faculty members, and student organizations under the guidelines and policies established by the Board of Trustees and in accordance with the "Student Activity Fund Accounting" guidelines. Required guidelines are available from the Montana Association of School Business Officials (MASBO) or from OPI. If appropriate, this fund may be classified as a special revenue fund for GASB 34 purposes.

221 AFR 221 AF	ACCOUNT T CLUB - SAVINGS HLETICS - SAVINGS ND/CHORUS ND/CHORUS - SAVINGS S. PROF. OF AMERICA IS. PROF. OF AMERICA SAVING EERLEADER		Opening Balance	Disbursed	Receipts in Transit		Transfers	Invest	Misc. Earnings	Misc. Charges	Closica
221 AFR 221 AF	TT CLUB STATEMENT OF THE STATEMENT OF TH		Balance	(-)	in Transit	Deposits	Transfers	Invest			Closina
221 AFR 221 AF	TT CLUB STATEMENT OF THE STATEMENT OF TH		Balance	(-)	in Transit	Deposits	Transfers	Invest			Closina
221 AFR 221 AF	TT CLUB STATEMENT OF THE STATEMENT OF TH		Balance	(-)		Deposits	Transfers	Invest	Earnings	Charges	Closina
221 AFR 221 AF	TT CLUB STATEMENT OF THE STATEMENT OF TH				4.13				Durningo	onarges	Closing
221 AFR 221 AF	T CLUB - SAVINGS HILETICS - SAVINGS HILETICS - SAVINGS ND/CHORUS ND/CHORUS - SAVINGS IS. PROF. OF AMERICA IS. PROF. OF AMERICA IS. PROF. OF AMERICA SAVING				(+)	(+)	(+)	(+)	(+)	(-)	Balance
221 AR 01 AT 01 AT 12 BA 75 BU 02 CH 04 CI 44 CI 44 CI 44 CI 44 CI 50 CI 50 CI 51 CI 51 CI 52 CI 53 CI 53 CI	THETICS - SAVINGS CHLETICS - SAVINGS CHLETICS - SAVINGS CHLORUS -										
221 AR 01 AT 01 AT 12 BA 75 BU 02 CH 04 CI 44 CI 44 CI 44 CI 44 CI 50 CI 50 CI 51 CI 51 CI 52 CI 53 CI 53 CI	THETICS - SAVINGS CHLETICS - SAVINGS CHLETICS - SAVINGS CHLORUS -										
01 AT 01 AT 12 BA 13 BB 14 BB 15 BB 16 BB 17 BB 17 BB 18 BB	HLETICS HLETICS - SAVINGS ND/CHORUS ND/CHORUS - SAVINGS SS. PROF. OF AMERICA SS. PROF. OF AMERICA SAVING HEERLEADER			4490.31	0.00	6453.75	-1699.00		0.00	0.00	3498.75
01 AT 12 BA 12 BA 12 BA 13 BB 16 BB 175 BU 02 CB 02 CB 04 CI 48 CI 48 CI 49 CI 50 CI 51 CI 551 CI 552 CI 552 CI 553 CI	HLETICS - SAVINGS IND/CHORUS - SAVINGS IS. PROF. OF AMERICA IS. PROF. OF AMERICA SAVING		3312.26		0.00	0.00	2000.00		35.27	0.00	5347.53
12 BAR 12	IND/CHORUS IND/CHORUS - SAVINGS IS. PROF. OF AMERICA IS. PROF. OF AMERICA SAVING IEERLEADER		23147.17	74868.82	-120.00	76748.39	-4782.60		0.00	0.00	20124.14
12 BAA CI 75 BU 02 CH 02 CH 47 CI 48 CI 49 CI 550 CI 551 CI 552 CI 553 CI 553 CI	ND/CHORUS - SAVINGS S. PROF. OF AMERICA S. PROF. OF AMERICA SAVINGEERLEADER		4303.86	0.00	0.00	0.00	4000.00		46.82	0.00	8350.68
75 BU 75 BU 75 BU 75 BU 75 BU 76 CH 77 CH 77 CH 78 CH	S. PROF. OF AMERICA S. PROF. OF AMERICA SAVING		2015.28	843.46	0.00	6382.70	-2950.00		0.00	0.00	4604.52
75 BU 02 CH 02 CH 047 CL 48 CL 48 CL 49 CL 50 CL 51 CL 52 CL 53 CL 53 CL 53 CL	S. PROF. OF AMERICA SAVIN		1022.08	0.00	0.00	0.00	3000.00		12.39	0.00	4034.47
02 CH 02 CH 02 CH 47 CI 48 CI 48 CI 49 CI 50 CI 51 CI 52 CI 53 CI 53 CI 53 CI	EERLEADER		1661.63	10984.64	0.00	14379.00	-3000.00		0.00	0.00	2055.99
002 CH 447 CL 448 CL 448 CL 449 CL 50 CL 50 CL 51 CL 52 CL 52 CL 53 CL 53 CL		SS	1028.16	0.00	0.00	0.00	3000.00		12.46	0.00	4040.62
47 CI 48 CI 48 CI 49 CI 50 CI 50 CI 51 CI 52 CI 53 CI 55 CI 55 CI 55 CI 55 CI 55 CI			1781.95	1727.99	0.00	4535.00	-2000.00		0.00	0.00	2588.96
48 CL 49 CL 49 CL 50 CL 51 CL 52 CL 53 CL 53 CL 53 CL	EERLEADER - SAVINGS		3041.34	0.00	0.00	0.00	2000.00		32.50	0.00	5073.84
48 CL 49 CL 49 CL 50 CL 51 CL 51 CL 52 CL 53 CL 53 CL	ASS OF 2022		1119.13	919.13	0.00	0.00	-200.00		0.00	0.00	0.00
49 CI 49 CI 50 CI 50 CI 51 CI 51 CI 52 CI 52 CI 53 CI 53 CI	ASS OF 2023		2368.13	6286.69	0.00	499.25	3419.31		0.00	0.00	0.00
49 CI 50 CI 50 CI 51 CI 51 CI 52 CI 52 CI 53 CI	ASS OF 2023 SAVINGS		2021.10	0.00	0.00	0.00	-2032.60		11.50	0.00	0.00
50 CI 50 CI 51 CI 51 CI 52 CI 52 CI 53 CI	ASS OF 2024		3214.90	3483.88	0.00	1760.50	2473.61		0.00	0.00	3965.13
50 CI 51 CI 51 CI 52 CI 52 CI 53 CI 53 CI	ASS OF 2024 SAVINGS		1914.37	0.00	0.00	0.00	0.00		19.65	0.00	1934.02
51 CI 51 CI 52 CI 52 CI 53 CI	ASS OF 2025		1862.91	29.53	0.00	363.00	1586.71		0.00	0.00	3783.09
51 CI 52 CI 52 CI 53 CI 53 CI	ASS OF 2025 SAVINGS		1004.20	0.00	0.00	0.00	0.00		10.31	0.00	1014.51
52 CI 52 CI 53 CI 53 CI	ASS OF 2026		2173.70	40.26	0.00	113.00	86.71		0.00	0.00	2333.15
52 CI 53 CI 53 CI	ASS OF 2026 SAVINGS		0.00	0.00	0.00	0.00	1500.00		0.95	0.00	1500.95
53 CI	ASS OF 2027		3440.22	288.49	0.00	0.00	-992.19		0.00	0.00	2159.54
53 CI	ASS OF 2027 SAVINGS		0.00	0.00	0.00	0.00	1500.00		0.95	0.00	1500.95
	ASS OF 2028		0.00	3731.24	0.00	5969.00	86.71		0.00	0.00	2324.47
76 01	ASS OF 2028 SAVINGS		0.00	0.00	0.00	0.00	1500.00		0.95	0.00	1500.95
	OSE-UP 2		6757.86	0.00	0.00	0.00	-4000.00		0.00	0.00	2757.86
76 CI	OSE-UP 2 SAVINGS		2378.92	0.00	0.00	0.00	4000.00		26.96	0.00	6405.88
	C.C.L.A.			11512.07	-224.35	11730.71	100.00		0.00	0.00	2029.97
	C.C.L.A SAVINGS		177.20		0.00	0.00	0.00		1.82	0.00	179.02
23 FF				17684.28	0.00	24475.00	-2500.00		0.00	0.00	4290.72
-	A SAVINGS			0.00	0.00	0.00	2500.00		1.58	0.00	2501.58
	OOTBALL			2200.76	0.00	3930.00	-2000.00		0.00	0.00	4232.78
	OOTBALL - SAVINGS		2188.31		0.00	0.00	2000.00		23.74	0.00	4212.05
	BRARY			3756.68	0.00	3940.15	0.00		0.00	0.00	834.29
	RQUEE/FB BOOTH		20.43		0.00	0.00	0.00		0.00	0.00	20.43
	TIONAL HONOR SOCIETY			546.54	0.00	1012.00	-201.00		0.00	0.00	894.37
-	P BAND STATE BASKETBALL		216.94		0.00	0.00	0.00		0.00	0.00	216.94
	P BAND STATE BASKETBALL S.	VINGS	4025.98		0.00	0.00	0.00	+	41.34	0.00	4067.32
	ARTAN IMAGING / JMG			2111.56	-150.00	1450.75	0.00	+-	0.00	0.00	1548.57
	ARTAN IMAGING / JMG - SAV	NGS	254.67		0.00	0.00	0.00		2.61	0.00	257.28
	ARTAN YEARBOOK		1154.99		0.00	2837.09	-1000.00		0.00	0.00	2005.73
	ARTAN YEARBOOK - SAVINGS			0.00	0.00	0.00	1000.00	+-	0.63	0.00	1000.73
	PEECH & DRAMA			1243.76	0.00	1188.25	528.90		0.00	0.00	908.41
	UDENT COUNCIL			20324.95	0.00	29722.69	-12687.97		0.00	0.00	3139.19
	UDENT COUNCIL - SAVINGS		136.18		0.00	0.00	4000.00	-	3.92	0.00	4140.10
_	UDENT COUNCIL - SAVINGS	DOV.	6344.40		-2395.00	4560.00	0.00	+-	0.00	0.00	8509.40
	UDENT COUNCIL PEPSI KICK :	SACA		-236.59	0.00	0.00	-236.59		0.00	0.00	0.00
	OPHY CABINET - SAVINGS CL	'05 & '07		0.00	0.00	0.00	-236.59		0.00	0.00	0.00
_	Total for Student Acco	ints	104266.90	167824.80	-2889.35	202050.23			286.35	5	135889.
	Bank Acc	ount Totals	104266.90	167824.80	-2889.35	202050.23	0.00		286.35	0.00	
	Bank Acc	ount Totals	104266.90	167824.80	-2889.35	202050.23	0.00		286.35	0.00	



10 Daniels

Submit ID:

0194 Scobey K-12 Schools

Fund [A]	Adopted Budget [B]	Total Reserves (961-966) [C]	Reserve Limit [D]	% of Adopted Budget Reserved (C/B) x 100 [E]	Unreserved Fund Balance Reappropriated (970) [F	Other Revenue [G]	District Property Tax Requirements (B - F - G = H) If < 0, enter 0 [H]	District Mill Levies H / (TV x .001) [I]
01 General	2,788,015.54	278,801.55	10%	10.00%	20,766.12	1,902,801.49	864,447.93	125.18
10 Transportation	385,670.16	40,406.77	20%	10.48%	1,314.41	149,265.35	235,090.40	34.05
11 Bus Depreciation Reserve	279,322.46	0.00	N/A	0.00%	136,700.36	0.00	142,622.10	20.65
13 Tuition	4,849.13		N/A		3,130.03	0.00	1,719.10	0.25
14 Retirement	388,997.99	58,349.70	20%	15.00%	236,941.76	152,056.23		
17 Adult Education	10,000.00	0.00	35%	0.00%	7,673.41	0.00	2,326.59	0.34
19 Non-Operating	0.00	0.00	N/A	0.00%	0.00	0.00	0.00	0.00
28 Technology	68,938.64	0.00	N/A	0.00%	41,810.88	2,127.76	25,000.00	3.62
29 Flexibility	47,145.56	0.00	N/A	0.00%	47,145.56	0.00	0.00	0.00
61 Building Reserve	270,667.18	0.00	N/A	0.00%	107,887.18	37,780.00	125,000.00	18.10
Total of All Funds	4,243,606.66	377,558.02			603,369.71	2,244,030.83	1,396,206.12	202.19

50 Debt Service								
Tax Jurisdiction								
Daniels Jurisdiction	153,900.00	0.00	20-9-438	0.00%	7,170.91	0.00	146,729.09	21.25



10 Daniels

Submit ID:

0194 Scobey K-12 Schools

General Fund Limits And Reserves Worksheet

PART I. Certified Budget Data

AND	By Budget Unit:					
AND	by budget offit.	E1	SCOBEY K-6	163		
		M1	SCOBEY 7-8	46		
		H1	SCOBEY HS 9-12	88 *		
Α.	Direct State Aid	* indicates	that the 3 year average ANB was used to cale	culate the budget limitations	(I-A)	1,143,765.23
					898 5	
В.	Mandatory Non-isola	ited Levy			(I-B)	0.00
C.	Quality Educator				(I-C)	89,150.00
D.	At Risk Student				(I-D)	4,854.22
E.	Indian Education For				(I-E)	7,101.27
F.	American Indian Ach	ievement (Gap		(I-F)	6,815.00
G.	Data For Achieveme	nt			(I-G)	6,798.33
H.	State Special Educat	tion Allowa	ble Cost Payment to Districts		(I-H)	49,738.81
L.	State Special Education	tion Relate	d-Services Payment To Coop		(1-1)	15,060.20
J.	District GTB Subsidy	Per Eleme	entary Base Mill		(I-J)	11,504.00
K.	District GTB Subsidy	Per High S	School Base Mill		(I-K)	15,823.00
PART	II. General F	und Bud	lget Limits			
	Year Budget Data	:				
Α.	ANB				(II-A)	298
B.	BASE Budget Limit				(II-B)	2,187,385.41
C.	Maximum Budget Lir	nit			(II-C)	2,731,909.30
D.	Over-BASE Levy As	Submitted	on Budget		(II-D)	544,523.89
E.	Adopted Budget				(II-E)	2,731,909.30
Curre	ent Year Budget D	ata:				
F.	% Special Education	in Maximu	m Budget		(II-F)	100%
G.	BASE Budget (Minin	num Budge	t Amount Required)		(II-G)	2,237,384.36
Н.	Maximum Budget Lir	nit			(II-H)	2,788,015.54
I.	Highest Budget With	out a Vote			(11-1)	2,781,908.25
J.	Highest Budget				(II-J)	2,788,015.54
K.	Highest Voted Amou	nt			(II-K)	6,107.29
L.	Amount Approved or		Voters		(II-L)	6,107.29
M.	Adopted Budget				(II-M)	2,788,015.54



10 Daniels Submit ID:

0194 Scobey K-12 Schools

PART	III.	General Fund Balance For Budget As Of June 30			
A.	Opera	ating Reserve (961)	(III-A)		278,801.55
B.	TIF C	Operating Reserve (962)	(III-B)		0.00
C.	Exce	Excess Reserves			0.00
	1.	Reserve For Protested/Delinquent Taxes (963)	(III-C1)	0.00	
	2.	Reserve For Tax Audit Receipts (964)	(III-C2)	0.00	
D.	Unres	served Fund Balance Reappropriated (970)	(III-D)		20,766.12
	1.	Prior Year Excess Reserves Funding Over-BASE (970a)	(III-D1)	0.00	
	2.	Remaining Fund Balance Available (970b)	(III-D2)	20,766.12	
	3.	TIF Fund Balance Reappropriated (970c)	(III-D3)	0.00	
E.	TOTA	AL GENERAL FUND BALANCE FOR BUDGET (TFS48)	(III-E)		299,567.67

PART IV. District GTB Subsidy Worksheet For K-12 Districts

Spe	ecial Education:	Ele	ementary	Hig	h School		K-12
Α.	Special Education Allowable Costs	2	35,336.02		14,402.79		49,738.81
B.	Special Education RSBG to Coop		10,742.60		4,317.60		15,060.20
C.	Percent Special Education in BASE		40%		40%		40%
D.	Special Education Allowable Costs		18,431.45		7,488.16		25,919.60
	oration of BASE Budget to Elementary and High nool Programs:	Ele	ementary	Hig	h School		K-12
E.	100% Of Basic Entitlement	•	171,739.00		343,483.00		515,222.00
F.	100% Of Per Student Entitlement		1,355,530.90		688,006.00		2,043,536.90
		3	1,527,269.90		1,031,489.00		2,558,758.90
		X	0.353	X	0.353	X	0.353
G.	GTB Aid Budget Area	-	539,126.28	-	364,115.62		903,241.89
Н.	Special Education in BASE@40%		18,431.45		7,488.16		25,919.60
1.	Subsidized BASE Amount	-	557,557.73		371,603.78		929,161.49
J.	Subsidized BASE Ratio	_	60%		40%	20	100%
PA	RT V. General Fund Worksheet						
Gei	neral Fund Budget:						
Α.	Adopted General Fund Budget		(V-A)				2,788,015.54
	BASE Budget Limit		(V-A1)		2,237,38	4.36	
	2. Over-BASE Budget		(V-A2)		550,63	1.18	
Fur	nding The BASE Budget:						
B.	Direct State Aid		(V-B)				1,143,765.23
	Direct State Aid Paid By State		(V-B1)		1,143,76	5.23	
	2. Direct State Aid Paid By Non-Isolated District		(V-B2)			0.00	
C.	Quality Educator		(V-C)				89,150.00
D.	At Risk Student		(V-D)				4,854.22
E.	Indian Education For All		(V-E)				7,101.27
F.	American Indian Achievement Gap		(V-F)				6,815.00
G.	Data For Achievement		(V-G)				6,798.33
	ana Automated Education Financial and Information Reporting System 123 2:32:32 PM PRD rptBudget						Page 4 of 17



10 Daniels Submit ID:

0194 Scobey K-12 Schools

11	Cn	esial Education Allewahle Cost Dayment	(V-H)		40.720.01
Н.		ecial Education Allowable Cost Payment	DANCE STORY		49,738.81
l.		maining Fund Balance Available	(V-I)		20,766.12
J.		n-Levy Revenue and Funding Sources	(V-J)	910997001	3,035.20
	1.	Actual Non-Levy Revenue	(V-J1)	3,035.20	
	2.	Anticipated Non-Levy Revenue	(V-J2)	0.00	
	3.	TIF Applied To BASE Budget	(A-13)	0.00	
	4.	Excess Levy BASE	(V-J4)	0.00	
K.	Oth	ner Non-Levy Revenue and Funding Sources	(V-K)		0.00
L.	BA	SE Levy Requirements	(V-L)		905,360.18
	1.	State - Guaranteed Tax Base Aid	(V-L1)	591,543.43	
	2.*	District Property Tax Levy To Fund BASE (BASE Levy)	(V-L2)	313,816.75	
M.	**S	ubtotal of BASE Budget Revenue	(V-M)		2,237,384.36
Fur	din	g The Over-BASE Budget:			
N.	Fur	nd Balance & Non-Levy Revenue Available To Fund Over-BASE	(V-N)		0.00
Ο.	Ove	er-BASE Only Revenues and Funding Sources	(V-O)		0.00
	1.	Prior Year Excess Reserves Reappropriated (Over-BASE Only)	(V-O1)	0.00	
	2.	Tuition	(V-O2)	0.00	
	3.	Flexible Non-Voted Levy Authority Transferred from Other Funds	(V-O3)	0.00	
	4.	Oil & Gas Revenues	(V-O4)	0.00	
	5.	TIF Applied To Over-BASE Budget	(V-O5)	0.00	
	6.	Excess Levy Over-BASE	(V-O6)	0.00	
P.	Dis	trict Property Tax Levy To Fund Over-BASE Budget (Over-BASE Levy)(GF)	(V-P)		550,631.18
Q.	Sul	btotal of Over-BASE Revenue and Funding Sources	(V-Q)		550,631.18
Mill	Lev	vies:			
R.	Dis	trict Non-Isolated Mills	(V-R)		0.00
S.	BA	SE Mills - Elementary	(V-S)		29.51
Τ.	BA	SE Mills - High School	(V-T)		15.93
U.	Ove	er-BASE Mills	(V-U)		79.74
	1.	District Property Tax Levy Mills	(V-U1)	79.74	
	2.	Flexible Non-Voted Levy Authority	(V-U2)	0.00	
V.	Tot	al General Fund Mills	(V-V)		125.18

^{*} Should be approximately equal to (Taxable Value X .001) X BASE Mills
** BASE Budget Revenue cannot exceed BASE Budget Limit. Excess BASE Budget Revenue is reported on line V-O and is applied to the Over-BASE Budget



10 Daniels

Submit ID:

0194 Scobey K-12 Schools

01 General Fund

Adopted Budget	0001	2,788,015.54
Budget Uses		
Expenditure Budget	0002	2,788,015.54
Add To Fund Balance	0003	0.00
TIF Fund Balance for Budget	TFS47	0.00
Estimated Funding Sources		
Unreserved Fund Balance Reappropriated	0970	20,766.12
Direct State Aid	3110	1,143,765.23
Quality Educator	3111	89,150.00
At Risk Student	3112	4,854.22
Indian Education For All	3113	7,101.27
American Indian Achievement Gap	3114	6,815.00
State Special Education Allowable Cost Payment to Districts	3115	49,738.81
Data For Achievement	3116	6,798.33
State - Guaranteed Tax Base Aid	3120	591,543.43
Actual Non-levy Revenue and Funding Sources		
Tax Title and Property Sales	1130	0.00
Interest Earnings	1510	3,035.20
Revenue from Community Services Activities	1800	0.00
Other Revenue from Local Sources	1900	0.00
Rentals	1910	0.00
Dormitory Charges	1915	0.00
Contributions/Donations from Private Sources	1920	0.00
Textbook Sales and Rentals	1940	0.00
Fees - Users/Resale of Supplies	1945	0.00
Services Provided Other School Districts or Coops	1950	0.00
Services Provided Other Local Governmental Units	1960	0.00
Summer School Fees	1981	0.00
State - Payment in Lieu of Taxes - FWP	3302	0.00
Anticipated Non-levy Revenue and Funding Sources - BASE		
Oil & Gas Revenues - BASE Budget	0171	0.00
TIF Applied To BASE Budget	0174	0.00
Coal Gross Proceeds	1123	0.00
School Block Grant Coal Mitigation	3449	0.00
Federal Revenue in Lieu of Taxes	4800	0.00

Montana Automated Education Financial and Information Reporting System 8/8/2023 2:32:32 PM PRD rptBudget

Page 6 of 17



10 Daniels

Submit ID:

0194 Scobey K-12 Schools

Anticipated Non-levy Revenue and Funding Sources - Over-BASE

Oil & Gas Revenues - Over-BASE Budget		0172	0.00
TIF Applied To Over-BASE Budget		0175	0.00
Individual Tuition		1310	0.00
Tuition from School Districts Within State		1320	0.00
Tuition from School Districts Outside State		1330	0.00
State - Tuition for State Placement		3117	0.00
Other Non-levy Revenue			
District Levy - Distribution of Prior Year Protested/Delinquent Taxes		1117	0.00
District Levy - Dept. or Revenue Tax Audit Receipts		1118	0.00
Penalties and Interest on Taxes		1190	0.00
Other Revenue		9100	0.00
Residual Equity Transfers In		9710	0.00
Levies			
Mandatory Non-isolated Levy	1110(a)	0.00	
BASE Levy	1110(b)	313,816.75	
Over-BASE Levy	1110(c)	550,631.18	
District Tax Levy		1110	864,447.93
Total Estimated Revenues to Fund Adopted Budget		0004	2,788,015.54
Estimated Revenues Exceeding Adopted Budget		0004a	0.00



10 Daniels

Submit ID:

0194 Scobey K-12 Schools

10 Transportation Fund

10 Transportation Fund		
Adopted Budget	0001	385,670.16
Budget Uses		
Expenditure Budget	0002	385,670.16
Add To Fund Balance	0003	0.00
Transportation Schedule Data		
On-Schedule	0005	135,695.77
Contingency	0006	13,569.58
Over-Schedule	0011	236,404.81
Fund Balance for Budget	TFS48	41,721.18
Operating Reserve	0961	40,406.77
Unreserved Fund Balance Reappropriated	0970	1,314.41
Estimated Funding Sources		
Coal Gross Proceeds	1123	0.00
Individual Transportation Fees	1410	0.00
Transportation Fees from Other School Districts Within State	1420	0.00
Transportation Fees from Other School Districts Outside State	1430	0.00
Other Transportation Fees	1440	0.00
Interest Earnings	1510	0.00
Other Revenue from Local Sources	1900	0.00
State - Tuition for State Placement	3117	0.00
State - Payment in Lieu of Taxes - FWP	3302	0.00
Montana Oil and Gas Tax	3460	0.00
Other Revenue	9100	0.00
Residual Equity Transfers In	9710	0.00
Reimbursements		
County On-Schedule Transportation Reimbursement	2220	74,632.67
State - On-Schedule Transportation Reimbursement	3210	74,632.68
District Tax Levy	1110	235,090.40
District Mills	999	34.05
Total Estimated Revenues to Fund Adopted Budget	0004	385,670.16
Estimated Revenues Exceeding Adopted Budget	0004a	0.00



10 Daniels

Submit ID:

0194 Scobey K-12 Schools

11 Bus Depreciation Reserve Fund

Adopted Budget	0001	279,322.46
Budget Uses		
Expenditure Budget	0002	279,322.46
Add To Fund Balance	0003	0.00
TIF Fund Balance for Budget	TFS47	0.00
Fund Balance for Budget	TFS48	136,700.36
Operating Reserve	0961	0.00
Unreserved Fund Balance Reappropriated	0970	136,700.36
TIF Fund Balance Reappropriated	0973	0.00
Estimated Funding Sources		
Coal Gross Proceeds	1123	0.00
Interest Earnings	1510	0.00
Other Revenue from Local Sources	1900	0.00
State - Payment in Lieu of Taxes - FWP	3302	0.00
Montana Oil and Gas Tax	3460	0.00
Other Revenue	9100	0.00
Residual Equity Transfers In	9710	0.00
Use Estimated Non-levy Revenue to Lower Levies? (Yes or No)		No
District Tax Levy	1110	142,622.10
District Mills	999	20.65
Total Estimated Revenues to Fund Adopted Budget	0004	279,322.46

Asset Information

Asset ID	Year Of Purchase	Original Cost	Depreciated Thru Last Year	20% Limit	Amount Depreciated
2022 Ford Expedition	2023	68,000.00	0.00	13,600.00	13,600.00
2013 Ford FE350	2022	40,000.00	8,000.00	8,000.00	8,000.00
2022 Thomas Minotour O51MS	2022	71,005.00	14,201.00	14,201.00	14,201.00
2007 MCI J4500 Activity	2018	275,000.00	90,000.00	55,000.00	55,000.00
2013 Ford Diamond Shuttle	2018	32,400.00	25,440.00	6,480.00	6,480.00
2017 Thomas 051MS	2018	70,444.00	57,265.60	14,088.80	14,088.80
2016 International 54 pass IC	2016	95,000.00	110,800.00	19,000.00	19,000.00
2013 Chevrolet Bluebird Microbus	2015	35,900.00	49,080.00	7,180.00	4,770.00
2015 Thomas Minotour Bus	2015	63,647.00	87,988.20	12,729.40	7,482.30
2001 LTC 48 Passenger Cruiser	2013	34,000.00	51,000.00	N/A	NA
2012 Bluebird Vision	2011	82,000.00	123,000.00	N/A	NA
2004 International 48 Passenger	2003	56,030.00	84,045.00	N/A	NA
2000 Bluebird 42 Passenger	2000	52,310.00	87,389.00	N/A	0.00
Total					142,622.10

Montana Automated Education Financial and Information Reporting System 8/8/2023 2:32:32 PM PRD rptBudget

Page 9 of 17



10 Daniels

Submit ID:

0194 Scobey K-12 Schools

13 Tuition Fund

Adopted Budget	0001	4,849.13
Budget Uses		
Expenditure Budget	0002	4,849.13
Add To Fund Balance	0003	0.00
Fund Balance for Budget	TFS48	3,130.03
Unreserved Fund Balance Reappropriated	0970	3,130.03
Estimated Funding Sources		
Coal Gross Proceeds	1123	0.00
Interest Earnings	1510	0.00
Other Revenue from Local Sources	1900	0.00
Direct State Aid	3110	0.00
State - Payment in Lieu of Taxes - FWP	3302	0.00
Montana Oil and Gas Tax	3460	0.00
Other Revenue	9100	0.00
Residual Equity Transfers In	9710	0.00
District Tax Levy	1110	1,719.10
District Mills	999	0.25
Total Estimated Revenues to Fund Adopted Budget	0004	4,849.13
Estimated Revenues Exceeding Adopted Budget	0004a	0.00



10 Daniels

Submit ID:

0194 Scobey K-12 Schools

14 Retirement Fund

Adopted Budget	0001	388,997.99
Budget Uses		
Expenditure Budget	0002	388,997.99
Add To Fund Balance	0003	0.00
Fund Balance for Budget	TFS48	295,291.46
Operating Reserve	0961	58,349.70
Unreserved Fund Balance Reappropriated	0970	236,941.76
Estimated Funding Sources		
Interest Earnings	1510	0.00
Other Revenue from Local Sources	1900	0.00
Other Revenue	9100	0.00
Residual Equity Transfers In	9710	0.00
County Retirement Distribution	2240	152,056.23
Total Estimated Revenues to Fund Adopted Budget	0004	388,997.99
Estimated Revenues Exceeding Adopted Budget	0004a	0.00



10 Daniels

Submit ID:

0194 Scobey K-12 Schools

17 Adult Education Fund

Adopted Budget	0001	10,000.00
Budget Uses		
Expenditure Budget	0002	10,000.00
Add To Fund Balance	0003	0.00
Fund Balance for Budget	TFS48	7,673.41
Operating Reserve	0961	0.00
Unreserved Fund Balance Reappropriated	0970	7,673.41
Estimated Funding Sources		
Coal Gross Proceeds	1123	0.00
Fees for Adult Education	1340	0.00
Interest Earnings	1510	0.00
Other Revenue from Local Sources	1900	0.00
State - Payment in Lieu of Taxes - FWP	3302	0.00
Montana Oil and Gas Tax	3460	0.00
Other Revenue	9100	0.00
Residual Equity Transfers In	9710	0.00
District Tax Levy	1110	2,326.59
District Mills	999	0.34
Total Estimated Revenues to Fund Adopted Budget	0004	10,000.00
Estimated Revenues Exceeding Adopted Budget	0004a	0.00



10 Daniels

Submit ID:

0194 Scobey K-12 Schools

19 Non-Operating Fund

io iioiiio poi attiig i		
Adopted Budget	0001	0.00
Budget Uses		
Expenditure Budget	0002	0.00
Add To Fund Balance	0003	0.00
Transportation Schedule Data		
On-Schedule	0005	0.00
Contingency	0006	0.00
Over-Schedule	0011	0.00
Fund Balance for Budget	TFS48	0.00
Operating Reserve	0961	0.00
Unreserved Fund Balance Reappropriated	0970	0.00
Estimated Funding Sources		
Coal Gross Proceeds	1123	0.00
Interest Earnings	1510	0.00
Other Revenue from Local Sources	1900	0.00
State - Payment in Lieu of Taxes - FWP	3302	0.00
Montana Oil and Gas Tax	3460	0.00
Other Revenue	9100	0.00
Residual Equity Transfers In	9710	0.00
Reimbursements		
County On-Schedule Transportation Reimbursement	2220	0.00
State - On-Schedule Transportation Reimbursement	3210	0.00
District Tax Levy	1110	0.00
District Mills	999	0.00
Total Estimated Revenues to Fund Adopted Budget	0004	0.00
Estimated Revenues Exceeding Adopted Budget	0004a	0.00



10 Daniels

Submit ID:

0194 Scobey K-12 Schools

28 Technology Fund

Adopted Budget	0001	68,938.64
Budget Uses		
Expenditure Budget	0002	68,938.64
Add To Fund Balance	0003	0.00
TIF Fund Balance for Budget	TFS47	0.00
Fund Balance for Budget	TFS48	41,810.88
Operating Reserve	0961	0.00
Unreserved Fund Balance Reappropriated	0970	41,810.88
TIF Fund Balance Reappropriated	0973	0.00
Estimated Funding Sources		
Coal Gross Proceeds	1123	0.00
Interest Earnings	1510	0.00
Other Revenue from Local Sources	1900	0.00
State - Payment in Lieu of Taxes - FWP	3302	0.00
Montana Oil and Gas Tax	3460	0.00
Other Revenue	9100	0.00
Residual Equity Transfers In	9710	0.00
State - Technology Aid	3281	2,127.76
District Tax Levy	1110	25,000.00
District Mills	999	3.62
Total Estimated Revenues to Fund Adopted Budget	0004	68,938.64
Estimated Revenues Exceeding Adopted Budget	0004a	0.00



10 Daniels

Submit ID:

0194 Scobey K-12 Schools

29 Flexibility Fund

Adopted Budget	0001	47,145.56
Budget Uses		
Expenditure Budget	0002	47,145.56
Add To Fund Balance	0003	0.00
Fund Balance for Budget	TFS48	47,145.56
Operating Reserve	0961	0.00
Unreserved Fund Balance Reappropriated	0970	47,145.56
Estimated Funding Sources		
Coal Gross Proceeds	1123	0.00
Interest Earnings	1510	0.00
Other Revenue from Local Sources	1900	0.00
State - Payment in Lieu of Taxes - FWP	3302	0.00
Montana Oil and Gas Tax	3460	0.00
Other Revenue	9100	0.00
Residual Equity Transfers In	9710	0.00
State - Transformational Learning Aid	3760	0.00
State - Advanced Opportunity Aid	3770	0.00
Transfers for Transformational Learning	5304	0.00
District Tax Levy	1110	0.00
District Mills	999	0.00
Total Estimated Revenues to Fund Adopted Budget	0004	47,145.56
Estimated Revenues Exceeding Adopted Budget	0004a	0.00



10 Daniels

Submit ID:

0194 Scobey K-12 Schools

50 Debt Service Fund

Daniels Jurisdiction

Taxable Value		6,905,051.00
Adopted Budget	0001	153,900.00
Budget Uses		
Expenditure Budget	0002	153,900.00
Add To Fund Balance	0003	0.00
TIF Fund Balance for Budget	TFS47	0.00
Fund Balance for Budget	TFS48	7,170.91
Fund Balance In Sinking Fund	0960	0.00
Operating Reserve	0961	0.00
Unreserved Fund Balance Reappropriated	0970	7,170.91
TIF Fund Balance Reappropriated	0973	0.00
Estimated Funding Sources		
Coal Gross Proceeds	1123	0.00
Interest Earnings	1510	0.00
Other Revenue from Local Sources	1900	0.00
State - Payment in Lieu of Taxes - FWP	3302	0.00
Montana Oil and Gas Tax	3460	0.00
Other Revenue	9100	0.00
Residual Equity Transfers In	9710	0.00
District Tax Levy	1110	146,729.09
Jurisdiction Mills	999	21.25
Total Estimated Revenues to Fund Adopted Budget	0004	153,900.00
Estimated Revenues Exceeding Adopted Budget	0004a	0.00

Bond Issues

Issue Type	Issue Date	Maturity Date	Issue Amount	Outstanding 6/30/24	Principal	Interest	Agent Fees
Elementary Bond	11/13/2014	06/30/2035	1,000,000.00	637,500.00	47,500.00	25,950.00	350.00
High School Bond	11/14/2014	06/30/2035	1,000,000.00	637,500.00	47,500.00	25,950.00	350.00
Total Bond Requ	uirements						147,600.00

SIDs

Issue Type		Amount
Elementary		3,150.00
High School		3,150.00
Total SID Requirements		6,300.00
Total Debt Service Requirements	0002	153,900.00

Montana Automated Education Financial and Information Reporting System 8/8/2023 2:32:32 PM PRD rptBudget

Page 16 of 17



10 Daniels

Submit ID:

0194 Scobey K-12 Schools

61 Building Reserve Fund

Budget Uses 00000 Add To Fund Balance 00000 Add To Fund Balance for Budget 175 Fund Balance for Budget 775 Operating Reserve 967 Unreserved Fund Balance Reappropriated 967 Tis Fund Balance Reappropriated 967 Estimated Funding Sources Estimated Funding Sources Coal Gross Proceeds 112 BR Permissive Revenues - Coal Gross Proceeds 112 Tax Title and Property Sales 113 BR Permissive Revenues - Tax Title and Property Sales 113 Interest Earnings 151 BR Permissive Revenues - Interest Earnings 151 Other Revenue from Local Sources 190 BR Permissive Revenues - Other Revenue from Local Sources 190 BR Permissive Revenues - State Payment in Lieu of Taxes - FWP 300 Montana Oil and Gas Tax 360 BR Permissive Revenues - Montana Oil and Gas Tax 360 BR Permissive Revenues - Other Revenue 90 BR Permissive Revenues - Other Revenue 1110(a) 100 Breath	270,667.18
Add To Fund Balance 0003 TIF Fund Balance for Budget TFS Fund Balance For Budget 175 Operating Reserve 0963 Unreserved Fund Balance Reappropriated 9973 TIF Fund Balance Reappropriated 9973 Estimated Funding Sources Estimated Funding Sources Coal Gross Proceeds 1125 BR Permissive Revenues - Coal Gross Proceeds 1125 Tax Title and Property Sales 1131 BR Permissive Revenues - Tax Title and Property Sales 1131 Interest Earnings 1516 BR Permissive Revenues - Interest Earnings 1516 Other Revenue from Local Sources 1900 BR Permissive Revenues - Other Revenue from Local Sources 1900 State - School Major Maintenance Aid (SMMA) 328 State - Payment in Lieu of Taxes - FWP 330 Montana Oil and Gas Tax 346 Other Revenue 910 BR Permissive Revenues - Montana Oil and Gas Tax 346 Other Revenue 910 BR Permissive Revenues - Other Revenue 910 Residual Equity Transfers In 910	
TIF Fund Balance for Budget TFS Fund Balance for Budget 1FS Operating Reserve 0961 Unreserved Fund Balance Reappropriated 0973 TIF Fund Balance Reappropriated 0973 Estimated Funding Sources Coal Gross Proceeds 1123 BR Permissive Revenues - Coal Gross Proceeds 1123 BR Permissive Revenues - Tax Title and Property Sales 1131 Interest Earnings 1511 BR Permissive Revenues - Interest Earnings 1511 Other Revenue from Local Sources 1900 BR Permissive Revenues - Other Revenue from Local Sources 1901 State - School Major Maintenance Aid (SMMA) 328 State - Payment in Lieu of Taxes - FWP 330 Montana Oil and Gas Tax 346 BR Permissive Revenues - Montana Oil and Gas Tax 346 Other Revenue 910 BR Permissive Revenues - Other Revenue 910 BR Permissive Revenues - Other Revenue 910 BR Permissive Revenues - Other Revenue 910 Building Reserve Voted Levy 1110(a) 20,00 <td>270,667.18</td>	270,667.18
Fund Balance for Budget 1FS Operating Reserve 0961 Unreserved Fund Balance Reappropriated 0973 TIF Fund Balance Reappropriated 0973 Estimated Funding Sources Coal Gross Proceeds 1125 BR Permissive Revenues - Coal Gross Proceeds 1125 Tax Title and Property Sales 1131 BR Permissive Revenues - Tax Title and Property Sales 1131 Interest Earnings 1511 BR Permissive Revenues - Interest Earnings 1511 Other Revenue from Local Sources 1900 BR Permissive Revenues - Other Revenue from Local Sources 1901 State - School Major Maintenance Aid (SMMA) 328 State - Payment in Lieu of Taxes - FWP 3302 BR Permissive Revenues - State Payment in Lieu of Taxes-FWP 3302 Montana Oil and Gas Tax 346 BR Permissive Revenues - Montana Oil and Gas Tax 346 Other Revenue 910 BR Permissive Revenues - Other Revenue 910 Residual Equity Transfers In 910 Use Estimated Non-Ivey Revenue to Lower Levies? (Yes or No)	0.00
Operating Reserve 9861 Unreserved Fund Balance Reappropriated 9970 TIF Fund Balance Reappropriated 9973 Estimated Funding Sources 1123 Coal Gross Proceeds 1123 BR Permissive Revenues - Coal Gross Proceeds 1125 Tax Title and Property Sales 1131 BR Permissive Revenues - Tax Title and Property Sales 1131 Interest Earnings 1516 BR Permissive Revenues - Interest Earnings 1517 Other Revenue from Local Sources 1900 BR Permissive Revenues - Other Revenue from Local Sources 1900 State - School Major Maintenance Aid (SMMA) 328 State - Payment in Lieu of Taxes - FWP 330 Montana Oil and Gas Tax 346 BR Permissive Revenues - Montana Oil and Gas Tax 346 Other Revenue 910 BR Permissive Revenues - Other Revenue 910 Breatmissive Revenues - Other Revenue 910	7 0.00
Unreserved Fund Balance Reappropriated 0970 TIF Fund Balance Reappropriated 0973 Estimated Funding Sources 1123 Coal Gross Proceeds 1125 BR Permissive Revenues - Coal Gross Proceeds 1125 Tax Title and Property Sales 1131 BR Permissive Revenues - Tax Title and Property Sales 1131 Interest Earnings 1510 BR Permissive Revenues - Interest Earnings 1511 Other Revenue from Local Sources 1900 BR Permissive Revenues - Other Revenue from Local Sources 1900 State - School Major Maintenance Aid (SMMA) 3283 State - Payment in Lieu of Taxes - FWP 3303 BR Permissive Revenues - State Payment in Lieu of Taxes-FWP 3303 Montana Oil and Gas Tax 3461 BR Permissive Revenues - Montana Oil and Gas Tax 3461 Other Revenue 910 BR seitmiated Non-levy Revenue to Lower Levies? (Yes or No) 1110(a) Building Reserve Voted Levy 1110(a) 100,00 Building Reserve Permissive Levy 1110(b) 25,00 District Tax Levy 1110 25,	8 107,887.18
TIF Fund Balance Reappropriated 9976	0.00
Estimated Funding Sources 1123 Coal Gross Proceeds 1125 BR Permissive Revenues - Coal Gross Proceeds 1125 Tax Title and Property Sales 1131 BR Permissive Revenues - Tax Title and Property Sales 1131 Interest Earnings 1510 BR Permissive Revenues - Interest Earnings 1511 Other Revenue from Local Sources 1900 BR Permissive Revenues - Other Revenue from Local Sources 1901 State - School Major Maintenance Aid (SMMA) 3283 State - Payment in Lieu of Taxes - FWP 3302 BR Permissive Revenues - State Payment in Lieu of Taxes-FWP 3303 Montana Oil and Gas Tax 3461 Other Revenue 9100 BR Permissive Revenues - Other Revenue 910 Residual Equity Transfers In 907 Use Estimated Non-levy Revenue to Lower Levies? (Yes or No) 1110(a) 100,00 Building Reserve Voted Levy 1110(b) 25,00 District Tax Levy 1110(b) 25,00 District Mills 998 Building Reserve Voted Mills 0136 Buil	107,887.18
Coal Gross Proceeds 1123 BR Permissive Revenues - Coal Gross Proceeds 1125 Tax Title and Property Sales 1130 BR Permissive Revenues - Tax Title and Property Sales 1131 Interest Earnings 1510 BR Permissive Revenues - Interest Earnings 1510 Other Revenue from Local Sources 1900 BR Permissive Revenues - Other Revenue from Local Sources 1900 State - School Major Maintenance Aid (SMMA) 3283 State - Payment in Lieu of Taxes - FWP 3302 BR Permissive Revenues - State Payment in Lieu of Taxes-FWP 3303 Montana Oil and Gas Tax 3467 BR Permissive Revenues - Montana Oil and Gas Tax 3467 Other Revenue 9100 BR Permissive Revenues - Other Revenue 9100 BR Permissive Revenues - Other Revenue 9100 Be stimated Non-levy Revenue to Lower Levies? (Yes or No) 1110(a) 100,00 Building Reserve Permissive Levy 1110(b) 25,00 District Tax Levy 1110 00,00 District Mills 995 Building Reserve Permissive Mills 913 </td <td>0.00</td>	0.00
Coal Gross Proceeds 1123 BR Permissive Revenues - Coal Gross Proceeds 1125 Tax Title and Property Sales 1130 BR Permissive Revenues - Tax Title and Property Sales 1131 Interest Earnings 1510 BR Permissive Revenues - Interest Earnings 1510 Other Revenue from Local Sources 1900 BR Permissive Revenues - Other Revenue from Local Sources 1900 State - School Major Maintenance Aid (SMMA) 3283 State - Payment in Lieu of Taxes - FWP 3302 BR Permissive Revenues - State Payment in Lieu of Taxes-FWP 3303 Montana Oil and Gas Tax 3467 BR Permissive Revenues - Montana Oil and Gas Tax 3467 Other Revenue 9100 BR Permissive Revenues - Other Revenue 9100 BR Permissive Revenues - Other Revenue 9100 Be stimated Non-levy Revenue to Lower Levies? (Yes or No) 1110(a) 100,00 Building Reserve Permissive Levy 1110(b) 25,00 District Tax Levy 1110 00,00 District Mills 995 Building Reserve Permissive Mills 913 </td <td></td>	
Tax Title and Property Sales 1130 BR Permissive Revenues - Tax Title and Property Sales 1131 Interest Earnings 1510 BR Permissive Revenues - Interest Earnings 1511 Other Revenue from Local Sources 1900 BR Permissive Revenues - Other Revenue from Local Sources 1901 State - School Major Maintenance Aid (SMMA) 3283 State - Payment in Lieu of Taxes - FWP 3302 BR Permissive Revenues - State Payment in Lieu of Taxes-FWP 3303 Montana Oil and Gas Tax 3460 BR Permissive Revenues - Montana Oil and Gas Tax 3461 Other Revenue 9100 BR Permissive Revenues - Other Revenue 9101 Residual Equity Transfers In 9710 Use Estimated Non-levy Revenue to Lower Levies? (Yes or No) 1110(a) 100,00 Building Reserve Voted Levy 1110(b) 25,00 District Tax Levy 1110 913 District Mills 995 Building Reserve Voted Mills 0136 Building Reserve Permissive Mills 0136	0.00
BR Permissive Revenues - Tax Title and Property Sales 1131 Interest Earnings 1510 BR Permissive Revenues - Interest Earnings 1511 Other Revenue from Local Sources 1900 BR Permissive Revenues - Other Revenue from Local Sources 1901 State - School Major Maintenance Aid (SMMA) 3283 State - Payment in Lieu of Taxes - FWP 3302 BR Permissive Revenues - State Payment in Lieu of Taxes-FWP 3303 Montana Oil and Gas Tax 3460 Dermissive Revenues - Montana Oil and Gas Tax 3461 Other Revenue 9100 BR Permissive Revenues - Other Revenue 9100 Residual Equity Transfers In 9710 Use Estimated Non-levy Revenue to Lower Levies? (Yes or No) 1110(a) 100,00 Building Reserve Voted Levy 1110(a) 100,00 Building Reserve Permissive Levy 1110 25,00 District Tax Levy 1110 995 Building Reserve Voted Mills 998 Building Reserve Permissive Mills 0136 Building Reserve Permissive Mills 0136	0.00
Interest Earnings	0.00
BR Permissive Revenues - Interest Earnings 1511 Other Revenue from Local Sources 1900 BR Permissive Revenues - Other Revenue from Local Sources 1900 State - School Major Maintenance Aid (SMMA) 3283 State - Payment in Lieu of Taxes - FWP 3302 BR Permissive Revenues - State Payment in Lieu of Taxes-FWP 3303 Montana Oil and Gas Tax 3460 BR Permissive Revenues - Montana Oil and Gas Tax 3461 Other Revenue 9100 BR Permissive Revenues - Other Revenue 9100 Residual Equity Transfers In 9710 Use Estimated Non-levy Revenue to Lower Levies? (Yes or No) 1110(a) 100,00 Building Reserve Voted Levy 1110(b) 25,00 District Tax Levy 1110 25,00 District Mills 995 Building Reserve Voted Mills 0134 Building Reserve Permissive Mills 0136	0.00
Other Revenue from Local Sources 1900 BR Permissive Revenues - Other Revenue from Local Sources 1901 State - School Major Maintenance Aid (SMMA) 3283 State - Payment in Lieu of Taxes - FWP 3302 BR Permissive Revenues - State Payment in Lieu of Taxes-FWP 3303 Montana Oil and Gas Tax 3460 BR Permissive Revenues - Montana Oil and Gas Tax 3461 Other Revenue 9100 BR Permissive Revenues - Other Revenue 9101 Residual Equity Transfers In 9710 Use Estimated Non-levy Revenue to Lower Levies? (Yes or No) 1110(a) 100,00 Building Reserve Voted Levy 1110(b) 25,00 District Tax Levy 1110 995 Building Reserve Voted Mills 995 Building Reserve Permissive Mills 0134 Building Reserve Permissive Mills 0135	0.00
BR Permissive Revenues - Other Revenue from Local Sources 1901 State - School Major Maintenance Aid (SMMA) 3283 State - Payment in Lieu of Taxes - FWP 3302 BR Permissive Revenues - State Payment in Lieu of Taxes-FWP 3303 Montana Oil and Gas Tax 3460 BR Permissive Revenues - Montana Oil and Gas Tax 3461 Other Revenue 9100 BR Permissive Revenues - Other Revenue 9101 Residual Equity Transfers In 9710 Use Estimated Non-levy Revenue to Lower Levies? (Yes or No) 1110(a) 100,00 Building Reserve Voted Levy 1110(b) 25,00 District Tax Levy 1110 995 Building Reserve Voted Mills 995 Building Reserve Permissive Mills 0135 Building Reserve Permissive Mills 0135	0.00
State - School Major Maintenance Aid (SMMA) 3283 State - Payment in Lieu of Taxes - FWP 3302 BR Permissive Revenues - State Payment in Lieu of Taxes-FWP 3303 Montana Oil and Gas Tax 3460 BR Permissive Revenues - Montana Oil and Gas Tax 3461 Other Revenue 9100 BR Permissive Revenues - Other Revenue 9100 Residual Equity Transfers In 9710 Use Estimated Non-levy Revenue to Lower Levies? (Yes or No) 1110(a) 100,00 Building Reserve Voted Levy 1110(b) 25,00 District Tax Levy 1110 995 Building Reserve Voted Mills 995 Building Reserve Permissive Mills 0135	0.00
State - Payment in Lieu of Taxes - FWP BR Permissive Revenues - State Payment in Lieu of Taxes-FWP 3303 Montana Oil and Gas Tax 3466 BR Permissive Revenues - Montana Oil and Gas Tax 3467 Other Revenue 9100 BR Permissive Revenues - Other Revenue 9101 Residual Equity Transfers In Use Estimated Non-levy Revenue to Lower Levies? (Yes or No) Building Reserve Voted Levy 1110(a) 1110(b) 25,000 District Tax Levy 1110 District Mills 999 Building Reserve Voted Mills 0134 Building Reserve Permissive Mills	0.00
BR Permissive Revenues - State Payment in Lieu of Taxes-FWP Montana Oil and Gas Tax 3460 BR Permissive Revenues - Montana Oil and Gas Tax 3461 Other Revenue 9100 BR Permissive Revenues - Other Revenue 9101 Residual Equity Transfers In Use Estimated Non-levy Revenue to Lower Levies? (Yes or No) Building Reserve Voted Levy 1110(a) 100,00 Building Reserve Permissive Levy 1110(b) 25,00 District Tax Levy 1110 District Mills 999 Building Reserve Voted Mills 0134 Building Reserve Permissive Mills	37,780.00
Montana Oil and Gas Tax 3466 BR Permissive Revenues - Montana Oil and Gas Tax 3461 Other Revenue 9100 BR Permissive Revenues - Other Revenue 9101 Residual Equity Transfers In 9710 Use Estimated Non-levy Revenue to Lower Levies? (Yes or No) 1110(a) 100,00 Building Reserve Voted Levy 1110(b) 25,00 District Tax Levy 1110 999 Building Reserve Voted Mills 999 Building Reserve Permissive Mills 0134 Building Reserve Permissive Mills 0135	0.00
BR Permissive Revenues - Montana Oil and Gas Tax 3461 Other Revenue 9100 BR Permissive Revenues - Other Revenue 9101 Residual Equity Transfers In 9710 Use Estimated Non-levy Revenue to Lower Levies? (Yes or No) 1110(a) 100,00 Building Reserve Voted Levy 1110(b) 25,00 District Tax Levy 1110 1110 District Mills 999 Building Reserve Voted Mills 0134 Building Reserve Permissive Mills 0135	0.00
Other Revenue 9100 BR Permissive Revenues - Other Revenue 9101 Residual Equity Transfers In 9710 Use Estimated Non-levy Revenue to Lower Levies? (Yes or No) 1110(a) 100,00 Building Reserve Voted Levy 1110(b) 25,00 District Tax Levy 1110 1110 District Mills 998 998 Building Reserve Voted Mills 0134 Building Reserve Permissive Mills 0135	0.00
BR Permissive Revenues - Other Revenue 9101 Residual Equity Transfers In 9710 Use Estimated Non-levy Revenue to Lower Levies? (Yes or No) 1110(a) 100,00 Building Reserve Voted Levy 1110(b) 25,00 District Tax Levy 1110 995 Building Reserve Voted Mills 995 Building Reserve Permissive Mills 0134 Building Reserve Permissive Mills 0135	0.00
Residual Equity Transfers In 9710 Use Estimated Non-levy Revenue to Lower Levies? (Yes or No) 1110(a) 100,00 Building Reserve Voted Levy 1110(b) 25,00 District Tax Levy 1110 1110 District Mills 995 995 Building Reserve Voted Mills 0134 Building Reserve Permissive Mills 0135	0.00
Use Estimated Non-levy Revenue to Lower Levies? (Yes or No) Building Reserve Voted Levy 1110(a) 100,00 Building Reserve Permissive Levy 1110(b) 25,00 District Tax Levy 1110 District Mills 999 Building Reserve Voted Mills 0134 Building Reserve Permissive Mills 0135	0.00
Building Reserve Voted Levy1110(a)100,00Building Reserve Permissive Levy1110(b)25,00District Tax Levy1110District Mills998Building Reserve Voted Mills0134Building Reserve Permissive Mills0135	0.00
Building Reserve Permissive Levy 1110(b) 25,00 District Tax Levy 1110 District Mills 999 Building Reserve Voted Mills 0134 Building Reserve Permissive Mills 0135	No
District Tax Levy1110District Mills998Building Reserve Voted Mills0134Building Reserve Permissive Mills0135).00
District Mills999Building Reserve Voted Mills0134Building Reserve Permissive Mills0135	0.00
Building Reserve Voted Mills Building Reserve Permissive Mills 0134 0135	125,000.00
Building Reserve Permissive Mills 0135	18.10
-	14.48
Total Estimated Revenues to Fund Adopted Budget 0004	3.62
	270,667.18
Voted Reserve Authorities	
Election Total Years Levy Levied Thru Maximum Date Authorized Authorized Type Last Year Levy	Levy Amount
05/05/2020 500,000.00 5 612 300,000.00 100,000.0	100,000.00

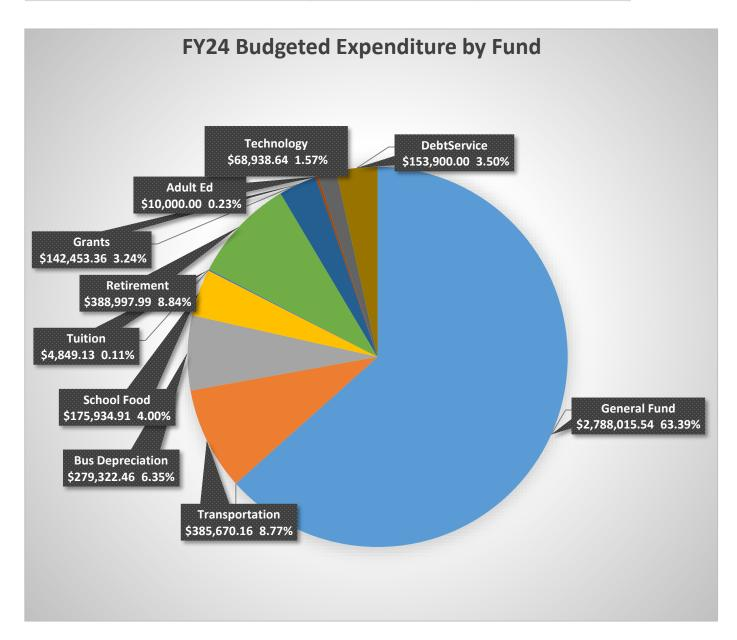
Montana Automated Education Financial and Information Reporting System 8/8/2023 2:32:32 PM PRD rptBudget

Total

Page 17 of 17

100,000.00

Expenditure	B	y Fund	d FY24
General Fund	\$	2,788,015.54	63.39%
Transportation	\$	385,670.16	8.77%
Bus Depreciation	\$	279,322.46	6.35%
School Food	\$	175,934.91	4.00%
Tuition	\$	4,849.13	0.11%
Retirement	\$	388,997.99	8.84%
Title & IDEA	\$	142,453.36	3.24%
Adult Education	\$	10,000.00	0.23%
Technology	\$	68,938.64	1.57%
Debt Service	\$	153,900.00	3.50%
Building Reserve	\$	270,667.18	6.15%
	\$	4,398,082.19	100.00%



PART 4

How Does This Affect Daniels County Taxpayers

307 Resolution Recap
Historical Budgets & Taxable Values
Historical Taxable Values
OPI Budget Prior Years' Summary

WHAT IS SB 307 AND WHY DO WE HAVE IT

**Transparency in the levying process

Trustees must adopt a resolution in the Spring each year, estimating the increase/decrease in revenue and mills from permissive (non-voted) levies

**New Permissive (non-voted) levy authority to address school facilities maintenance & repair

In March we set these amounts based on last year's taxable values.

SCOBEY PUBLIC SCHOOLS BOARD OF TRUSTEES

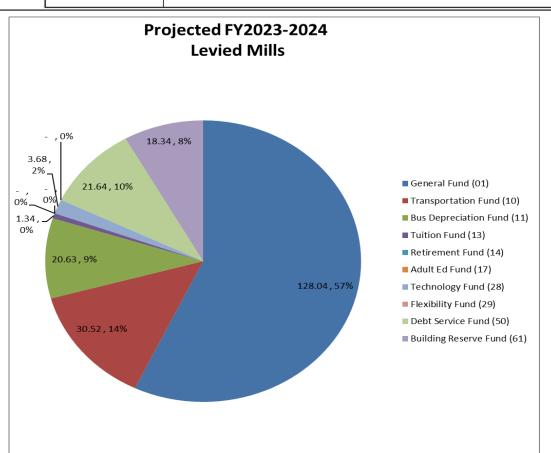
RESOLUTION UNDER SENATE BILL 307

RESOLUTION OF INTENT TO IMPOSE AN INCREASE IN LEVIES FOR FISCAL YEAR 2024

As an essential part of its budgeting process, the Scobey School District Board of Trustees is authorized by law to impose levies to support its budget. The Scobey School District Board of Trustees estimates the following increases/decreases in revenues and mills for the funds noted below for the next school fiscal year beginning July 1, 2023, using certified taxable valuations from the current school fiscal year as provided to the district:

TOTAL - ALL FUNDS USING PRIOR YEAR TAXABLE VALUE:

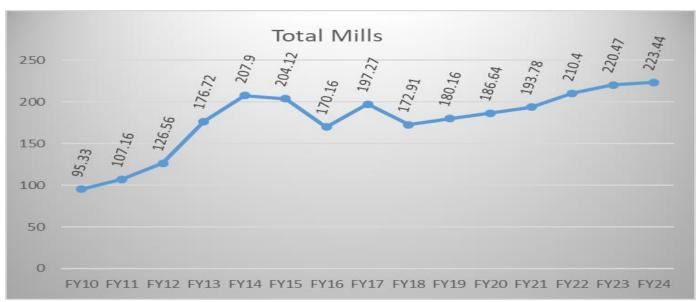
		2022-2023 Actual	Levies					8	2023-2024 Proj	ections				
												Est Annual Ta	х Е	st Annual Tax
										Change		Impact \$100K	lr	npact \$200K
Fund		\$	Mills		\$	Mills		Change \$		Mills		home		home
General	\$	848,656	125.02	\$	869,021	128.04	\$	20,365	increase	3.02	increase	\$ 4.0	8 \$	8.16
Transportation	\$	193,126	28.45	\$	207,148	30.52	\$	14,021	increase	2.07	increase	\$ 2.7	9 \$	5.58
Bus Depreciation	\$	140,226	20.66	\$	140,000	20.63	\$	(226)	decrease	(0.03)	decrease	\$ (0.04) \$	(0.08)
Tuition	\$	18,576	2.74	\$	9,075	1.34	\$	(9,500)	decrease	(1.40)	decrease	\$ (1.89) \$	(3.78)
Adult Ed	\$	1,400	0.21	\$	-	-	\$	(1,400)	decrease	(0.21)	decrease	\$ (0.28) \$	(0.56)
Technology	\$	25,000	3.68	\$	25,000	3.68	\$	-	none	-	none	\$ -	. 9	-
Flexibility	\$	-	0.00	\$		-	\$		none		none	\$ -	9	-
Debt Service	\$	144,603	21.30	\$	146,900	21.64	\$	2,297	increase	0.34	increase	\$ 0.4	6 \$	0.92
Building Reserve Permissive	\$	25,000	3.68	\$	24,506	3.61	\$	(494)	decrease	(0.07)	decrease	\$ (0.09) \$	(0.18)
Building Reserve Voted	\$	100,000	14.73	\$	100,000	14.73	\$		none		none	\$ -	9	-
Grand Total	\$	1,496,587	220.47	\$	1,521,649	224.19	\$	25,062	increase	3.72	increase	\$ 5.03	\$	10.06
	87			Ar.		50	10		7	5 - 0		-	80, 30	90



^{**}Track Building Reserve Fund & School facility maintenance amount

Historical budget, mills & taxable value									
Budget Year	ar Total School Budget Total Mills Taxable								
FY10	\$ 3,114,158.73	95.33	5,669,467.00						
FY11	\$ 3,130,670.60	107.16	5,625,018.00						
FY12	\$ 3,100,931.89	126.56	5,796,506.00						
FY13	\$ 3,234,307.6	176.72	5,445,536.00						
FY14	\$ 3,394,827.4	207.9	5,549,449.00						
FY15	\$ 3,465,919.9	204.12	5,497,646.00						
FY16	\$ 3,574,812.63	170.16	7,196,910.00						
FY17	\$ 3,630,493.73	197.27	7,257,064.00						
FY18	\$ 3,702,997.5	172.91	7,705,351.00						
FY19	\$ 3,655,930.7	180.16	7,629,092.00						
FY20	\$ 3,932,223.13	186.64	7,386,175.00						
FY21	\$ 3,942,321.2	193.78	7,561,179.00						
FY22	\$ 4,076,601.6	210.4	7,242,312.00						
FY23	\$ 4,327,705.2	220.47	6,787,318.00						
FY24	\$ 4,397,506.6	223.44	6,905,051.00						







10 Daniels

Submit ID:

0194 Scobey K-12 Schools

Fund [A]	Adopted Budget [B]	Total Reserves (961-966) [C]	Reserve Limit [D]	% of Adopted Budget Reserved (C/B) x 100 [E]	Unreserved Fund Balance Reappropriated (970) [F	Other Revenue [G]	District Property Tax Requirements (B - F - G = H) If < 0, enter 0 [H]	District Mill Levies H / (TV x .001) [i]
01 General	2,731,909.30	273,190.93	10%	10.00%	2,259.86	1,880,993.36	848,656.08	125.02
10 Transportation	377,465.24	36,151.61	20%	9.58%	0.00	184,338.79	193,126.45	28.45
11 Bus Depreciation Reserve	246,469.55	0.00	N/A	0.00%	106,243.35	0.00	140,226.20	20.66
13 Tuition	18,928.44		N/A		352.89	0.00	18,575.55	2.74
14 Retirement	404,770.35	60,715.56	20%	15.00%	56,849.28	347,921.07		
17 Adult Education	10,000.00	0.00	35%	0.00%	8,099.14	500.00	1,400.86	0.21
19 Non-Operating	0.00	0.00	N/A	0.00%	0.00	0.00	0.00	0.00
28 Technology	87,531.34	0.00	N/A	0.00%	60,395.96	2,135.38	25,000.00	3.68
29 Flexibility	45,672.20	0.00	N/A	0.00%	45,672.20	0.00	0.00	0.00
61 Building Reserve	252,158.86	0.00	N/A	0.00%	94,194.06	32,964.80	125,000.00	18.41
Total of All Funds	4,174,905.28	370,058.10			374,066.74	2,448,853.40	1,351,985.14	199.17

50 Debt Service								
Tax Jurisdiction								
Daniels Jurisdiction	152,800.00	0.00	20-9-438	0.00%	8,197.43	0.00	144,602.57	21.30



10 Daniels

Submit ID:

0194 Scobey K-12 Schools

Fund [A]	Adopted Budget [B]	Total Reserves (961-966) [C]	Reserve Limit [D]	% of Adopted Budget Reserved (C/B) x 100 [E]	Unreserved Fund Balance Reappropriated (970) [F	Other Revenue [G]	District Property Tax Requirements (B - F - G = H) If < 0, enter 0 [H]	District Mill Levies H / (TV x .001) [I]
01 General	2,579,202.20	257,920.22	10%	10.00%	10,044.45	1,698,843.88	870,313.87	115.10
10 Transportation	340,000.00	34,000.00	20%	10.00%	12,548.08	175,823.01	151,628.91	20.05
11 Bus Depreciation	253,513.18	0.00	N/A	0.00%	149,836.18	0.00	103,677.00	13.71
13 Tuition	28,451.77		N/A		1,534.89	0.00	26,916.88	3.56
14 Retirement	362,267.18	54,340.07	20%	15.00%	58,011.79	304,255.39		
17 Adult Education	10,000.00	0.00	35%	0.00%	11,247.49	0.00	0.00	0.00
19 Non-Operating	0.00	0.00	N/A	0.00%	0.00	0.00	0.00	0.00
28 Technology	100,572.55	0.00	N/A	0.00%	73,463.02	2,109.53	25,000.00	3.31
29 Flexibility	69,715.50	0.00	N/A	0.00%	69,715.50	0.00	0.00	0.00
61 Building Reserve	198,598.89	0.00	N/A	0.00%	39,298.89	23,800.00	135,500.00	17.93
Total of All Funds	3,942,321.27	346,260.29			425,700.29	2,204,831.81	1,313,036.66	173.66

50 Debt Service								
Tax Jurisdiction								
Daniels Jurisdiction	152,700.00	0.00	20-9-438	0.00%	561.85	0.00	152,138.15	20.12



Submitted Budget Report FY 2020

10 Daniels

Submit ID: 0194-40043025

0194 Scobey K-12 Schools

Fund [A]	Adopted Budget [B]	Total Reserves (961-966) [C]	Reserve Limit [D]	% of Adopted Budget Reserved (C/B) x 100 [E]	Unreserved Fund Balance Reappropriated (970) [F	Other Revenue [G]	District Property Tax Requirements (B - F - G = H) If < 0, enter 0 [H]	District Mill Levies H / (TV x .001) [i]
01 General	2,546,978.46	254,697.85	10%	10.00%	5,255.34	1,640,901.57	900,821.55	121.96
10 Transportation	320,000.00	32,000.00	20%	10.00%	14,925.35	171,098.73	133,975.92	18.14
11 Bus Depreciation	193,191.31	0.00	N/A	0.00%	90,051.91	0.00	103,139.40	13.96
13 Tuition	38,606.16		N/A		1,613.71	0.00	36,992.45	5.01
14 Retirement	362,483.20	54,372.48	20%	15.00%	38,509.36	323,973.84		
17 Adult Education	10,000.00	0.00	35%	0.00%	11,167.92	0.00	0.00	0.00
19 Non-Operating	0.00	0.00	N/A	0.00%	0.00	0.00	0.00	0.00
28 Technology	85,366.60	0.00	N/A	0.00%	58,223.80	2,142.80	25,000.00	3.38
29 Flexibility	67,857.45	0.00	N/A	0.00%	67,857.45	0.00	0.00	0.00
61 Building Reserve	159,300.00	0.00	N/A	0.00%	100,000.00	24,526.00	34,774.00	4.71
Total of All Funds	3,783,783.18	341,070.33			387,604.84	2,162,642.94	1,234,703.32	167.16

50 Debt Service								
Tax Jurisdiction								
Daniels Jurisdiction	148,440.00	0.00	20-9-438	0.00%	4,506.45	0.00	143,933.55	19.49



Submitted Budget Report FY 2019

10 Daniels

Submit ID: 0194-68466071

0194 Scobey K-12 Schools

Fund [A]	Adopted Budget [B]	Total Reserves (961-966) [C]	Reserve Limit [D]	% of Adopted Budget Reserved (C/B) x 100 [E]	Unreserved Fund Balance Reappropriated (970) [F	Other Revenue [G]	District Property Tax Requirements (B - F - G = H) If < 0, enter 0 [H]	District Mill Levies H / (TV x .001) [I]
01 General	2,518,061.37	251,806.14	10%	10.00%	9,462.33	1,543,946.07	964,652.97	126.43
10 Transportation	329,114.05	32,911.40	20%	10.00%	41,610.83	167,310.72	120,192.50	15.75
11 Bus Depreciation	133,786.25	0.00	N/A	0.00%	30,646.05	0.00	103,140.20	13.52
13 Tuition	24,379.11		N/A		0.00	0.00	24,379.11	3.20
14 Retirement	359,529.74	53,927.27	20%	15.00%	43,914.40	315,615.34		
17 Adult Education	10,000.00	1,000.00	35%	10.00%	10,057.62	0.00	0.00	0.00
19 Non-Operating	0.00	0.00	N/A	0.00%	0.00	0.00	0.00	0.00
28 Technology	81,865.48	0.00	N/A	0.00%	56,865.48	0.00	25,000.00	3.28
29 Flexibility	51,154.75	0.00	N/A	0.00%	51,154.75	0.00	0.00	0.00
61 Building Reserve	0.00	0.00	N/A	0.00%	0.00	0.00	0.00	0.00
Total of All Funds	3,507,890.75	339,644.81			243,711.46	2,026,872.13	1,237,364.78	162.18

50 Debt Service								
Tax Jurisdiction								
Daniels Jurisdiction	148,040.00	0.00	20-9-438	0.00%	10,844.75	0.00	137,195.25	17.98

PART 5

Fund Definitions,
Acronyms & Terminology

Chart of Accounts
Common Acronyms
Glossary of Terms

CHART OF ACCOUNTS GOVERNMENTAL FUNDS

201 GENERAL FUND - The General Fund is authorized by Section 20-9-301, MCA, for the purpose of financing general maintenance and operational costs of a district not financed by other funds. The General Fund is a budgeted fund.

BUDGETED SPECIAL REVENUE FUNDS*

210 TRANSPORTATION FUND - Authorized by Section 20-10-143, MCA, for the purpose Of financing the maintenance and operation of district owned school buses, contracts with private carriers for school bus service, individual transportation contracts, and any amount necessary for the purchase, rental, or insurance of yellow school buses or operation of the transportation program. The fund may be used only to support costs of

home-to-school transportation.

211 BUS DEPRECIATION RESERVE FUND - Authorized by Section 20-10-147, MCA, for the purpose of financing the replacement of buses and two-way radio equipment owned by a school district. Fund may be used to replace route buses or athletics/activities buses and to purchase additional yellow school buses for routes. However, the Bus Depreciation Fund MAY NOT be used to purchase additional athletics/activities buses. Districts wishing to purchase these buses can do so from their General Fund, Extracurricular Fund, or Impact Aid Fund, if applicable.

213 TUITION FUND - Authorized by Section 20-5-323 and 324, MCA, to finance tuition costs for elementary and high school district pupils attending schools or detention centers outside their district.

214 RETIREMENT FUND - Authorized by Section 20-9-501, MCA, for the purpose of financing the employer's contribution to the Teachers' Retirement System (TRS), the Public Employees' Retirement System (PERS), Unemployment Compensation, Social Security and Medicare. Funded by a countywide levy for retirement.

School districts may only charge the Retirement Fund for retirement benefits associated with employees whose salaries and health-related benefits, if any, are paid from state and local funds, the Food Services Fund (12) or Impact Aid Fund (26). Cooperatives may only charge the Retirement Fund for retirement benefits associated with employees whose salaries are paid from the cooperative's Interlocal Agreement Fund (82) if the interlocal agreement fund is supported solely from districts' general fund and state special education allowable cost payments.

217 ADULT EDUCATION FUND - Authorized by Section 20-7-705, MCA, for the purpose of financing adult education with student fees and district mill levies. Activities related to adult basic education programs financed by state appropriations and federal grants must be accounted for in Miscellaneous Programs Fund.

228 TECHNOLOGY FUND - Authorized by Section 20-9-533, MCA to purchase, rent, repair, and maintain technological equipment and to provide technical training for district personnel. Funded by a state grant authorized by Section 20-9-534, MCA, and a voted levy.

229 FLEXIBILITY FUND - Authorized by Section 20-9-543, MCA, for the purpose of paying salaries, operating expenses, building expenses, and purchasing supplies and equipment. Funded by a state grant and voted levy.

NON-BUDGETED SPECIAL REVENUE FUNDS*

212 FOOD SERVICES FUND - Authorized by Section 20-10-201, MCA, for the purpose of accounting for school food service operations, including state and federal reimbursements.

215 MISCELLANEOUS PROGRAMS FUND - Authorized by Section 20-9-507, MCA, for the purpose of accounting for local, state or federal grants and reimbursements. Donations that allow the expenditure of both principal and interest for support of district programs are deposited in this fund.

218 TRAFFIC EDUCATION FUND - Authorized by Section 20-7-507 and 20-9-510, MCA, for the purpose of accounting for traffic education activities.

221 COMPENSATED ABSENCE FUND - Authorized by Section 20-9-512, MCA, for the purpose of financing the accumulated sick leave and vacation pay that a non-teaching or administrative school district employee is entitled to upon termination of employment. Funded using budgeted General Fund transfers. Funds in excess of limit must be returned to General Fund.

DEBT SERVICE FUNDS

250 DEBT SERVICE FUND - Authorized by Section 20-9-438, MCA, for the purpose of paying interest and principal on outstanding bonds and special improvement district (SID) assessments. This fund is also used to account for the proceeds of bonds sold for the purposes provided in Section 20-9-403 (c) and (d), MCA. The Debt Service Fund is a budgeted fund.

260 BUILDING FUND - The Building Fund is authorized by Section 20-9-508, MCA. It is used primarily to account for the proceeds of bonds sold for the purposes provided in Section 20-9-403, MCA. The fund is also used to account for insurance proceeds for damaged property as provided in 20-6-608, MCA, or the sale or rental of property as provided by 20-6-604 and 607, MCA.

261 BUILDING RESERVE FUND - The Building Reserve Fund is authorized by Section20-9-502, MCA, for the purpose of financing voter approved building or construction projects funded with district mill levies. The Building Reserve Fund is a budgeted fund.

PROPRIETARY FUNDS

TRUST FUNDS

281 PRIVATE PURPOSE TRUST FUND - (Non-expendable trusts benefitting non-district Operations). This fund is used to account for gifts, legacies, and devises received by the school district when the trust agreement specifies that funds (interest only) may be expended for non-district operating purposes, primarily student scholarships.

282 INTERLOCAL AGREEMENT FUND - The Interlocal Agreement Fund is authorized by Sections 20-7-457, 20-9-511, 20-7-801, and 20-9-701, MCA, for the purpose of accounting for revenues and expenditures related to an interlocal agreement between two or more school districts or other local governments.

284 STUDENT EXTRACURRICULAR ACTIVITIES FUND - The Student Extracurricular Activities Fund is authorized by Section 20-9-504, MCA, to account for various student activities, such as athletics, clubs, classes, student government organizations, student publications and other such activities. Separate fund accounts within the Extracurricular Fund are maintained to account for these various activities. Unlike other district funds, the money for these activities may be maintained in bank accounts outside the control of the County Treasurer. The fund is administered by school district administrators, faculty members, and student organizations under the guidelines and policies established by the Board of Trustees and in accordance with the "Student Activity Fund Accounting" guidelines. Required guidelines are available from the Montana Association of School Business Officials (MASBO) or from OPI. If appropriate, this fund may be classified as a special revenue fund for GASB 34 purposes.

AGENCY FUNDS

286 PAYROLL CLEARING FUND - The Payroll Fund is an agency fund authorized by Section 20-9-220, MCA, for the purpose of reducing bookkeeping requirements associated with the issuing of warrants. Rather than issuing several warrants on a fund by fund basis to a single payee and maintaining a separate list of unpaid outstanding warrants for each fund, a school district may issue one warrant from the Payroll Fund to a

single payee and maintain only one list of unpaid outstanding warrants a cash transfer letter is prepared monthly to the County Treasurer which transfers cash from the various operating funds for the appropriate amount to the Payroll Fund in an amount equal to unremitted payroll liabilities (if the "gross pay method" is used in the Payroll Fund) and warrants issued against the Payroll Fund. Fund is optional and may be discontinued by the County Treasurer.

287 CLAIMS CLEARING FUND - The Claims Fund is an agency fund authorized by Section 20-9-220, MCA, for the purpose of reducing bookkeeping requirements associated with the issuing of warrants. Rather than issuing several warrants on a fund by fund basis to a single payee and maintaining a separate list of unpaid outstanding warrants for each fund, a school district may issue one warrant from the Claims Fund to a single payee and maintain only one list of unpaid outstanding warrants. A cash transfer letter is prepared monthly to the County Treasurer which transfers cash from the various operating funds for the appropriate amount to the Claims Fund in an amount equal to unremitted payroll liabilities (if the "net pay method" is used in the Payroll Fund) and warrants issued against the Claims Fund. Fund is optional and may be discontinued by the County Treasurer.

COMMON ACRONYMS USED IN K-12 EDUCATION

ADA - Americans With Disabilities Act

ADD/ADHD - Attention Deficit Disorder/ Attention Deficit

Hyperactivity Disorder

AFS - American Field Service (Intercultural Program)

AFT - American Federation of Teachers

AHERA – Asbestos Hazard Emergency Response Act

AIDS - Auto Immune Deficiency Syndrome

AIFS - American Institute for Foreign Study

ANB – Average Number Belonging

AP Program – Advanced Placement Program

ARM - Administrative Rules of Montana

ARRA - American Recovery and Reinvestment Act

AYP - Adequate Yearly Progress

BPE - Board of Public Education

CBA – Collective Bargaining Agreement

CFR - Code of Federal Regulations

CIPA - Children's Internet Protection Act

CLIA – Clinical Laboratory Improvement Act

CRT - Criterion-Referenced Test

CSPAC - Certification Standards and Practices Advisory Council

CST - Child Study Team

CPA - Certified Public Accountant

DAP – District Action Plan

DARE – Drug Abuse Resistance Education

ED – Education Department

E.D. - Emotionally Disturbed

EF – European Field (International Language Program)

EOE – Education Opportunity and Equity

ESEA - Elementary and Secondary Education Act

ESSA - Every Student Succeeds Act

ESSER – Elementary & Secondary School Emergency Relief

FAPE - Free Appropriate Public Education

FERPA - Family Educational Rights and Privacy Act

FLSA – Fair Labor Standards Act - Governs conditions of employment for certain school employees.

FMLA - Family Medical Leave Act

FTE - Full-Time Equivalent

GASB - Governmental Accounting Standards Board

GED – General Education Diploma

GPA – Grade Point Average

GTB - Guaranteed Tax Base

HBV – Hepatitis B Virus

HIPAA - Health Insurance Portability and Accountability Act

HIV - Human Immunodeficiency Virus

HPHP – High-Poverty High-Performing

IDEA - Individuals with Disabilities Education Act

IEP - Individualized Education Program

IISM – Indian Impact Schools of Montana

ISBC - Indian School Business Caucus

ISLLC - Interstate School Leaders Licensure Consortium

JCAHO – Joint Commission of Accreditation of Healthcare

Organizations

LEA – Local Education Agency

LEP - Limited English Proficiency

LRE - Law-Related Education; Least Restrictive Environment

MAPS - Measures of Academic Progress

MASBO - Montana Association of School Business Officials

MCA – Montana Code Annotated

MDR - Manifestation Determination Review

MEA/MFT – Montana Education Association/Montana Federation of Teachers

METNET – Montana's publicly-funded Education

Telecommunications Network

MHSA - Montana High School Association

MOU - Memorandum of Understanding

MQEC - Montana Quality Education Coalition

MREA – Montana Rural Education Association

MSELC - Montana Schools E-Learning Consortium

MSGIA - Montana Schools Group Insurance Authority

MT-PEC - Montana Public Education Center

MTSBA - Montana School Boards Association

MTSUIP – Montana Schools Unemployment Insurance Program

NAEP - National Assessment of Educational Progress

NAFIS - National Association of Federal Impact Schools

NCE - Normal Curve Equivalency

NCLB - No Child Left Behind Act

NCES - National Center for Education Statistics

MTCRR - Montana Commissioner's Rules and Regulations

OCHE - Office of Commissioner of Higher Education

OPI – Office of Public Instruction

OSHA – Occupational Safety and Health Act

PAC - Political Action Committee

PEP - Pupil Evaluation Program Test

PET – Program Evaluation Test

PHI - Protected Health Information

PI - Pupil Instruction

PILT - Payment In Lieu of Taxes

PINS - Persons In Need of Supervision

PIR - Pupil Instruction Related

PLA – Project Labor Agreement

Project SAVE - Safe Schools Against Violence in Education

PSAT - Pre-Scholastic Aptitude Test

RCT – Regents Competency Test

SAM - School Administrators of Montana

SARA – State Archives & Records Administration

SAT - Standardized Assessment Test

SASS - System of Accountability of Student Success

SEA – State Education Agency

SIGI - School Improvement Grant

SINI - School in Need of Improvement

SRO - School Resource (Police) Officer

STD - Sexually Transmitted Disease

STW - School-to-Work

USC - United States Code

WCRRP – Workers Compensation Risk Retention Plan



Translating the Jargon and Acronyms

There are a lot of abbreviations and acronyms for educational terms. For jargon or acronyms that are not included consider asking your superintendent, other board members or contact the staff at MTSBA.

A Glossary of Education Terms

Academic intervention – Services required of the school district to provide extra help to students who are not yet meeting the learning standards, as mandated under the federal No Child Left Behind Act.

Accountability – The obligation of states, school districts and individuals to ensure that students meet performance standards, and the obligation of school boards to fulfill their stewardship responsibilities.

Adequate yearly progress – The measure each state must establish to determine the progress of all students and students in certain specified accountability groups in each public school, school district and charter school within the state toward attaining proficiency in state assessments, as specified under the federal No Child Left Behind Act.

Appropriation – An authorization from the board of trustees or voters to make expenditures and to incur obligations for specific purposes.

Assessed valuation – The monetary worth of all property in the district.

Assessment – Measuring or judging the learning and performance of students, teachers, administrators and the board itself.

Average number belonging – The aggregate days of attendance during a given reporting period divided by the number of days school is in session during that period.

BASE – The minimum budget that all public school districts must adopt in Montana.

Block grants – Federal or state funding distributed in a lump sum directly to states or localities to administer and direct programs.

Categorical aid – State or federal aid which is intended to finance or reimburse a specific category of instructional or supporting program or to aid a particular target group of pupils.

Cohort – A group of students who share the same statistical or demographic characteristics, such as grade level.

Core curriculum – The body of knowledge that all students are expected to learn.

Criterion-referenced tests – Tests designed to determine whether students have acquired predefined knowledge or mastered specific skills; measures how well students perform in relation to established criteria, rather than how students compare with each other.

Data-based decision making – Analyzing quantitative information from varied sources to make decisions about the school or district.

Distance learning – A course taken and/or taught simultaneously in two or more locations using video and computer technology.

Executive session – A portion of the school board meeting that is not open to the public.

Fund balance – The reserves districts have to protect education programs and avoid property tax spikes when state aid is reduced or unexpected contingencies occur.

Guaranteed Tax Base - A legislative method by which BASE funding of school districts with a small tax base is supplemented with taxes from school districts with a larger tax base.

Individualized education program (IEP) – A written statement outlining the plan for providing an educational program for a disabled student based on the unique needs of that student.

Norm-referenced tests – Tests designed to compare student performance to a representative sample of students known as the norm group. Focus is on comparing a student's score to performance of other students at the national, state or local level.

Section 504 – That portion of the Rehabilitation Act of 1973, which prohibits discrimination on the basis of disability.

Title I – Federal law providing funding for a variety of programs designed to assist children from low-income families.

Value-added assessment – Using test scores to measure the gains made by individual students – as well as their school districts – from year to year, providing a snapshot of student achievement.