The Perfect Balance of Beauty and Strength

HARMONY RAILING^M



HARMONY RAILING[™] PRODUCT GUIDE







Aluminum Picket and Glass Railing Systems

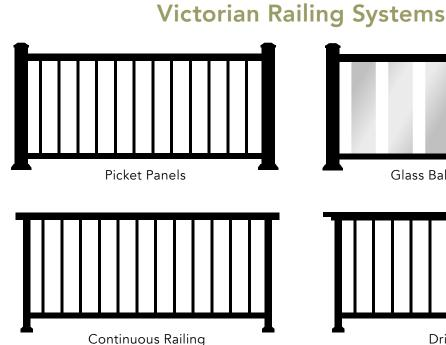
Overview

Harmony Railing[™] manufactures premium powder-coated aluminum picket and glass railing systems for decks, patios and swimming pools with low-maintenance living in mind. Our dedication to research and development ensures a uniquely engineered railing system that meets commercial and residential codes throughout North America.

Harmony's high-performance railings are made of durable aluminum and coated with an Akzo Nobel custom-blended Interpon D Series AAMA 2604 textured powder coating. Harmony Railing[™] products are backed by a 20-year limited warranty against manufacturing defects, cracking, chipping, blistering or peeling under normal use and weather conditions.

Through our growing dealer network, Harmony Railing[™] is positioned to offer cost-effective railing products throughout North America.



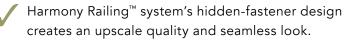


Glass Baluster Panels



Advantages

Premium Design



Fast and Easy Installation


 Railing panels are preassembled for ease and speed of installation.

Harmony Railing[™] systems can be installed in 50% less time than competitive products, and no special tools are required.

Durability and Strength

Durable aluminum construction with an Akzo Nobel AAMA 2604 powder coat applied.

Engineered, tested and approved to ICC-ES AC273 and is IBC/IRC-compliant.



Textured Color Options




Aluminum Railing Specifications

- 8' Panels Actual Sizes: 33.5"H X 91.31" or 39"H X 91.31"
- 6' Panels Actual Sizes: 33.5"H X 69.43" or 39"H X 69.43"
- Balustrade Dimensions = 1/2" x 3/4" (.050" wall)
- Balustrade Spacing = 3.875"
- Top Rail 2.5" x 2.25" (.055" wall)
- Bottom Rail 1.5" x 1.5" (.055" wall)
- 3" x 3" Posts Actual Lengths = 38.25", 43.5" and 48" (.065" wall)
- 2" x 2" Posts Actual Lengths = 34.06", 39.625" and 48" (.09" wall)
- Gate Kits Actual Sizes: 33.9"H X 48"W or 39.5"H X 48"W

Wood Grain Top Rails



Top Rail Profile



PICKET PANEL SYSTEM



Railing Panels

Textured Black

8' x 36" P/N HR362308B 6' x 36" P/N HR362306B 8' x 42" P/N HR362408B 6' x 42" P/N HR362406B

Textured White

8' x 36" P/N HR362308W 6' x 36" P/N HR362306W 8' x 42" P/N HR362408W 6' x 42" P/N HR362406W

Textured Bronze

8' x 36" P/N HR362308Z 6' x 36" P/N HR362306Z 8' x 42" P/N HR362408Z 6' x 42" P/N HR362406Z

ALUMINUM PREASSEMBLED PANELS



Textured Bronze

8' x 36" P/N HS352308Z

6' x 36" P/N HS352306Z

8' x 42" P/N HS352408Z

6' x 42" P/N HS352406Z

Stair Railing Panels

Textured Black

8' x 36" P/N HS352308B 6' x 36" P/N HS352306B 8' x 42" P/N HS352408B 6' x 42" P/N HS352406B

Textured White

8' x 36" P/N HS352308W 6' x 36" P/N HS352306W 8' x 42" P/N HS352408W 6' x 42" P/N HS352408W

CONTINUOUS RAILING SYSTEM



Railing Panels

8' x 36" P/N HR062308 6' x 36" P/N HR062306 8' x 42" P/N HR062408 6' x 42" P/N HR062406 B=Black, W=White, Z=Bronze, M=Mahogany, O=Oak

NOTE: Top rails sold separately with continuous railing system




Stair Railing Panels

8' x 36" P/N HS052308 6' x 36" P/N HS052306 8' x 42" P/N HS052408 6' x 42" P/N HS052406 B=Black, W=White, Z=Bronze, M=Mahogany, O=Oak

NOTE: Top rails sold separately with continuous railing system

GLASS BALUSTER RAILING SYSTEM



6' x 36" Glass Baluster Rail Section Actual panel length = 72"

Textured Black– P/N HG381536BTextured White– P/N HG381536WTextured Bronze– P/N HG381536Z




CAUTION: THERE MUST BE AN EVEN NUMBER OF HOLES ON CHANNELS IN ORDER TO ACCEPT GLASS BALUSTRADE HOLDERS.



5" x 36" Glass Balusters

- 1 box equals 8 5" x 29" x 8mm tempered glass balusters
- 8 glass balusters complete a 6' rail section
- Available for 36" railing systems only P/N HS081536
- * Glass balusters are not available for stairs.

DRINK RAIL SYSTEM



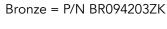
Includes 4 Drink Rail Brackets and 8 #8 x 3/4" colored tek screws. Bracket to top rail screws not included.



Railing Panels (Same as Continuous Rail System)

8' x 36" P/N HR062308 6' x 36" P/N HR062306 8' x 42" P/N HR062408 6' x 42" P/N HR062406 B=Black, W=White, Z=Bronze **NOTE:** The Drink Rail System is not offered for stair panels.





Drink Rail Kits

Bottom Rail Snaps

6' Snap P/N SH093106 8' Snap P/N SH093108 B=Black, W=White, Z=Bronze

Black = P/N BR094203BK White = P/N BR094203WK

Choose your own top rail – typically a deck board to match the deck surface.

Each 8' Section Requires: one Railing Panel, one Drink Rail Kit and one Bottom Rail Snap. For 6' sections, only 3 Drink Rail Brackets are required.

NOTE: For the Drink Rail System, the Bottom Rail Snap (SH093106 or SH093108) is used as the Top Rail Snap which supports the bracket and the Drink Rail. The panels to order are the continuous top rail panels (they do not include a top rail snap).



ALUMINUM POSTS, BASE PLATE, CAP & SKIRT





Includes: assembled post and base plate, post cap and post base plate vinyl skirt.

Textured Black

3" x 36" P/N HK441336B 3" x 42" P/N HK441342B 3" x 48" P/N HK441348B

Textured White

3" x 36" P/N HK441336W 3" x 42" P/N HK441342W 3" x 48" P/N HK441348W

Textured Bronze

3" x 36" P/N HK441336Z 3" x 42" P/N HK441342Z 3" x 48" P/N HK441348Z

Post-to-deck mount screws/anchors sold separately 3" x 3" Posts - Actual Lengths = 38.25", 43.5" and 48"

2" Aluminum Post Kits

For use with continuous top rail system. Not for use as an end post. Includes: assembled post and base plate, post base plate vinyl skirt, straight cross-over bracket and two #8 x 1.5" tek screws.

Textured Black

2" x 36" P/N HK341236B 2" x 42" P/N HK341242B 2" x 48" P/N HK341248B

Textured White

2" x 36" P/N HK341236W 2" x 42" P/N HK341242W 2" x 48" P/N HK341248W

Textured Bronze

2" x 36" P/N HK341236Z 2" x 42" P/N HK341242Z 2" x 48" P/N HK341248Z

Post-to-deck mount screws/anchors sold separately 2" x 2" Posts – Actual Lengths = 34.06", 39.625" and 48"

GATE KITS

7





Gate Kits

Kits include gate, self-closing hinges and keyed latching hardware. Trim to fit openings up to 50" wide. Actual heights: 33.9" and 39.5", actual width: 48".

Textured Black

36" x 48" – HG07518B 42" x 48" - HG07520B

Textured White

36" x 48" – HG07518W 42" x 48" - HG07520W

Textured Bronze 36" x 48" - HG07518Z 42" x 48" - HG07520Z

HARDWARE



Rail Clip Jig/Touch-Up Paint Kit

Ensures proper placement of the lower rail clips when attaching to posts. Touch-up paint is included for use when cutting extrusions.

P/N HJ39700 B=Black, W=White, Z=Bronze



Continuous Top Rail Snap

For use with continuous rail panels and 2" posts. 18' Length.

P/N VT393118

B=Black, W=White, Z=Bronze, M=Mahogany, O=Oak



Deck & Stair Panel Attach Kit Required when deck or stair panel is cut and attaching more than one section.

P/N HC39500





22.5° Panel Attach Kit Required for 45° deck corners. Refer to installation instructions for proper post placement. P/N HC06422

- **





Straight Wall Mount Kit for

B=Black, W=White, Z=Bronze

LIGHTING AND ACCESSORIES



3" LED Post Cap Perimeter Light P/N: LE045310 B=Black, W=White, Z=Bronze



3" LED Post Cap Indirect Light P/N: LE045311 B=Black, W=White, Z=Bronze



Solar 3" LED Post Cap Perimeter Light P/N: LS045310 B=Black, W=White, Z=Bronze



3" Low Profile Post Cap (without light) P/N CC025303 B=Black, W=White, Z=Bronze



HARMONY ADA HANDRAIL KITS



ADA Pipe Rail and 90° Return Kit

Kit includes:

- 1 94" Pipe
- 2 90° Returns
- 2 90° Return Covers
- 2 Post Backer Plates
- 2 Joiner Rings
- 6 #10 x 1½" Tek Screws 4 – #8 x ¾" Color Matched

Tek Screws Installation Instructions

P/N: AD901102 B=Black, W=White, Z=Bronze



ADA Pipe Rail Extension Kit

Kit includes:

- 1 94" Pipe
- 2 6" Joiners
- 2 Joiner Rings
- 2 Rail Support Brackets with adapters
- 2 Post Backer Plates
- 2 Support Bracket Caps
- 2 #14 x 1½" Tek Screws
- 8 #8 x ¾" Color Matched Tek Screws

Installation Instructions

P/N: AD901103 B=Black, W=White, Z=Bronze



ADA 90° Return Kit

Required when ADA Pipe Rail is cut into two pieces and installed. Does not include 94" pipe rail. Kit includes:

- 2 90° Returns
- 2 90° Return Covers
- 2 Post Backer Plates
- 2 Joiner Rings
- 6 #10 x 1.5" Tek Screws
- 4 #8 x ³/₄" Color Matched Tek Screws

Installation Instructions

P/N: AD901101 B=Black, W=White, Z=Bronze



ADA Handicap Loop Kit

Kit includes:

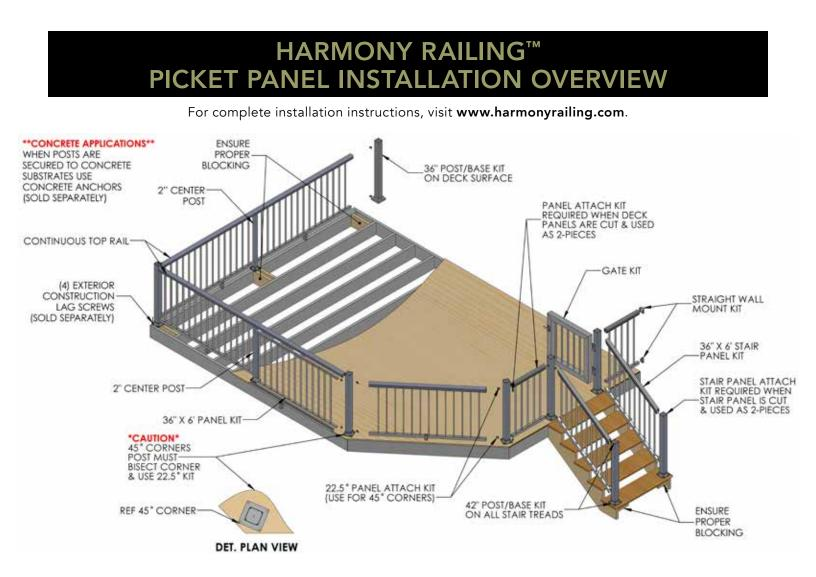
- 2 Handicap Loops
- 2 Rail Support Brackets with adapters
- 2 Adjustable Elbows
- 2 Post Backer Plates
- 12 #8 x ¾" Tek Screws
- 2 #14 x 1½" Tek Screws Installation Instructions

P/N: AD901104 B=Black, W=White, Z=Bronze



ADA handrails can be installed using various design applications such as those for stairs, ramps, and horizontal applications. Designs include options for straight and 90° wall returns, 90° corners, and adjustable angles. Choose which is best for your needs before installing.

FIND INSTRUCTIONS AND INSTALL VIDEOS AT WWW.HARMONYRAILING.COM.



Prior to construction, check with your local regulatory agency for special code requirements in your area. Common railing height is 36" or 42". Never span posts more than 8' on center for picket railing systems and 6' on center for glass railing systems. Always ensure there is proper blocking under each post as per installation instructions. Read installation instructions and view installation videos to get a complete understanding of how the Harmony Railing[™] products assemble.

Written installation instructions and videos can be found online at **www.harmonyrailing.com**.



HARMONY RAILING[™] PICKET PANEL PLANNER

WHAT YOU WILL NEED	P/N	QTY
PREASSEMBLED ALUMINUM PIC	KET PA	NELS
36" x 6' Picket Panel (actual length 69.43")	HR362306	
36" x 8' Picket Panel (actual length 91.31")	HR362308	
42" x 6' Picket Panel (actual length 69.43")	HR362406	
42" x 8' Picket Panel (actual length 91.31")	HR362408	
36" x 6' Continuous Rail (act. Igth 69.43")*	HR062306	
36" x 8' Continuous Rail (act. Igth 91.31")*	HR062308	
42" x 6' Continuous Rail (act. lgth 69.43")*	HR062406	
42" x 8' Continuous Rail (act. lgth 91.31")*	HR062408	
PREASSEMBLED ALUMINUM ST		IELS
36" x 6' Stair Panel (actual length 69.43")	HS352306	
36" x 8' Stair Panel (actual length 91.31")	HS352308	
36" x 6' Continuous Stair Panel (69.43")*	HS052306	
36" x 8' Continuous Stair Panel (91.31")*	HS052308	
42" x 6' Continuous Stair Panel (69.43")*	HS052406	
42" x 8' Continuous Stair Panel (91.31")*	HS052408	
ALUMINUM POST KITS Includes: post and base plate, post cap, and p	oost base vir	nyl skirt.
36" x 3" Post Kit (actual length 38.25")	HK441336	
42" x 3" Post Kit (actual length 43.5")	HK441342	
48" x 3" Post Kit (actual length 48")	HK441348	
36" x 2" Post Kit (actual length 34.06")	HK341236	
42" x 2" Post Kit (actual length 39.625")	HK341242	
48" x 2" Post Kit (actual length 48")	HK341248	
ADDITIONAL KITS		
Continuous Top Rail – 18' (B,W,Z)	VT393118	
Wood Grain Continuous Top Rail – 18' (M,O)	VT393118	
Wood Grain Top Rail – 8' ' (M,O)	VT393108	
Deck & Stair Panel Attach Kit	HC39500	
22.5° Panel Attach Kit	HC06422	
45° Wall Mount Kit	HC06445	
Straight Wall Mount Kit	HC39100	
Rail Clip Jig/Touch-Up Paint	HJ39700	
	HJ39700 HG07518	

* Top rails sold separately with Continuous Rail and Continuous Stair Panels.

HELPFUL ORDERING INFORMATION:

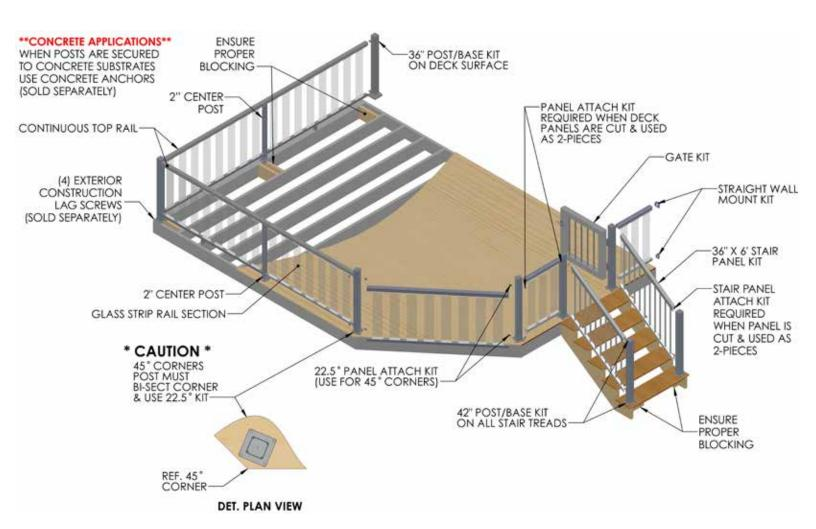
- 1. Picket section kits include attachment clips and screws. If panels are cut and two pieces are used for installation, a separate attachment kit must be purchased.
- 3. Anchors and fasteners to secure posts to concrete or wood are **NOT INCLUDED** in kits.
- Maximum post spacing on deck for picket railing is
 8' on center and glass railing is 6' on center.

Part Number Plus Color Identifier: B=Black, W=White, Z=Bronze, M=Mahogany, O=Oak



GLASS BALUSTER RAILING INSTALLATION OVERVIEW

For complete installation instructions, visit www.harmonyrailing.com.



Prior to construction, check with your local regulatory agency for special code requirements in your area. Common railing height is 36" or 42". Never span posts more than 8' on center for picket railing systems and 6' on center for glass railing systems. Always ensure there is proper blocking under each post as per installation instructions. Read installation instructions and view installation videos to get a complete understanding of how the Harmony Railing[™] products assemble.

Written installation instructions and videos can be found online at **www.harmonyrailing.com**.



HARMONY RAILING[™] GLASS BALUSTER RAILING PLANNER

WHAT YOU WILL NEED	P/N	QTY	
GLASS BALUSTER RAIL SECTIONS			
6' x 36" Glass Baluster Rail Sections (actual length 72") CAUTION! An even number of holes must remain after cutting.	HG381536		
5" Wide Glass Balusters – box of 8 glass balusters fills a 6' opening	G\$081536		
PREASSEMBLED ALUMINUM ST	AIR PAN	NELS	
36" x 6' Stair Panel (actual length 69.43")	HS352306		
36" x 8' Stair Panel (actual length 91.31")	HS352308		
36" x 6' Continuous Stair Panel (69.43")*	HS052306		
36" x 8' Continuous Stair Panel (91.31")*	HS052308		
42" x 6' Continuous Stair Panel (69.43")*	HS052406		
42" x 8' Continuous Stair Panel (91.31")*	HS052408		
ALUMINUM POST KITS Includes: post and base plate, post cap, and p	post base vi	nyl skirt.	
36" x 3" Post Kit (actual length 38.25")	HK441336		
42" x 3" Post Kit (actual length 43.5")	HK441342		
48" x 3" Post Kit (actual length 48")	HK441348		
36" x 2" Post Kit (actual length 34.06")	HK341236		
42" x 2" Post Kit (actual length 39.625")	HK341242		
48" x 2" Post Kit (actual length 48")	HK341248		
ADDITIONAL KITS			
Continuous Top Rail – 18' (B,W,Z)	VT393118		
Wood Grain Continuous Top Rail – 18' (M,O)	VT393118		
Wood Grain Top Rail – 8' (M,O)	VT393108		
Glass Panel Attach Kit	HC03400		
22.5° Glass Panel Attach Kit	HC03422		
45° Wall Mount Kit	HC06445		
Straight Wall Mount Kit	HC39100		
Rail Clip Jig/Touch-Up Paint	HJ39700		
36" Gate Kit (adjustable up to 50" wide)	HG07518		
42" Gate Kit (adjustable up to 50" wide)	HG07520		

* Top rails sold separately with Continuous Rail and Continuous Stair Panels.

HELPFUL ORDERING INFORMATION:

- 1. Glass section kits include attachment clips and screws. If panels are cut and two pieces are used for installation, a separate attachment kit must be purchased.
- 3. Anchors and fasteners to secure posts to concrete or wood are **NOT INCLUDED** in kits.
- 4. Maximum post spacing on deck for picket railing is 8' on center and glass railing is 6' on center.

Part Number Plus Color Identifier: B=Black, W=White, Z=Bronze, M=Mahogany, O=Oak



FREQUENTLY ASKED QUESTIONS

What kind of railing systems does Harmony Railing[™] offer?

Harmony Railing[™] systems consist of preassembled aluminum balustrade panels made at 69.43" and 91.31" in length.

These two sizes finish off at 6' & 8' when installed with Harmony Railing[™] 3" posts. 2" posts may be used between 3" posts for a continuous top rail system. Harmony Railing has one (1) glass option consisting of 5" wide glass balusters. Eight (8) glass balusters are supplied to infill a 6' opening.

The drink rail system combines the continuous top rail panels with a deck board and mounting brackets. It is the homeowner's responsibility to choose and purchase the top rails.

What colors are available?

Harmony Railing[™] features a durable AAMA 2604 textured powder-coated finish available in Black, White & Bronze. Top Rails are also available in Oak and Mahogony wood grains.

Is the hardware to install the railing inside the deck and stair panels?

Yes, there is one (1) set of attachment clips to attach each end to a Harmony Railing[™] post. If the deck or stair panels are cut into two (2) pieces, then an additional attachment kit would be necessary.

What if my deck has a 45° corner?

A 22.5° kit must be purchased separately. The 3" post must be turned so that the top/bottom rails attach to the post at a 22.5° angle.

Can I cut the top rail at 45° angle?

Only if coming directly off the building at 45°, then a separate 45° angle kit must be purchased. The standard 3" posts will not accommodate a 45° cut top/ bottom rail.

What type of saw do I use to cut the metal?

The best saw is a 10" miter saw with a 10" 84-tooth (or more) nonferrous saw blade. If a nonferrous blade is not available, a high-tooth-count carbide saw blade will suffice. The most important thing is to use a sharp saw blade!

Why don't you supply the fasteners to secure the posts to the deck surface?

We have no way of knowing what type of deck surface to which the railing will be mounted. Therefore, we sell the fasteners separately.

Are gates available?

We offer gates to match our aluminum railings. Our gates are packaged in knockdown kits with self-closing hinges and lockable latches. Out of the box, gates fill an opening up to 50". Sizes smaller than 50" will require cutting and assembly.

Where can I buy Harmony Railing[™] Products?

Harmony Railings[™] are available at select lumberyards and specialty centers. For more information, visit the dealer locator section of our website at www.harmonyrailing.com or call 844-724-5001.

SYSTEM EVALUATION

Harmony Railing[™] (Harmony) aluminum picket systems have been evaluated for structural integrity by an independent laboratory as per ICC-ES AC273 acceptance criteria (approved/revised June 2017) for handrails and guards. The Harmony aluminum railing systems have been evaluated with 1/2" x 3/4" aluminum balusters (6063-T5) assembled using the patented Ultralox Interlocking[™] assembly process by which guardrail infill components are press-locked together. Harmony's ¼" tempered glass panel system (ANSI Z97.1 tempered glass) has been evaluated with a total railing span of 72" with a Harmony 3" post attached at each end and secured to a concrete substrate with 4-Hilti KH-EZ ¼" x 3" concrete anchors. When the guardrail is installed in configurations other than described in the installation instructions, the installation configuration and fastening detail must be specified by a licensed engineer.

When Harmony aluminum railing systems are assembled under the conditions described above, the railings meet the guardrail requirements of 1607.7.1.1 of the 2012 International Building Code (IBC).

When the Harmony guardrail is installed in configurations other than described above, each installation shall be designed using numerical calculation methods by a registered professional engineer licensed in the state in which the project is constructed. Sealed shop drawings shall be made available to interceded parties to demonstrate compliance with application in which the project is constructed. If Harmony railings are installed contrary to the specific assembly described above and sealed engineering drawings are not available, then the railing is intended for decorative purposes only and cannot be used in applications where structural railing systems are required by local or international building code.

The diagrams and instructions provided with each system are for illustration purposes only and are not meant to replace a licensed professional. Any construction or use of the product must be in accordance with all local zoning and/or building codes. The consumer assumes all risks and liability associated with the construction or use of this product. The consumer or contractor should take all necessary steps to ensure the safety of everyone involved in the project, including, but not limited to, wearing the appropriate safety equipment. Except as contained in the written limited warranty. Harmony does not provide any other warranty; either expressed or implied, and shall not be liable for any damages, including consequential damages.

© 2019, Harmony Railing[™] is a WES LLC Company www.harmonyrailing.com

HARMONY RAILING[™] 20-YEAR LIMITED WARRANTY

Harmony Railing[™] warrants its railing products to be free from manufacturing defects in material and workmanship to the original consumer purchaser. In addition to manufacturing defects, this warranty covers cracking, peeling and blistering of the finish of our products.

This warranty does not cover damage caused by abnormal or improper use, improper product installation, accidents, alterations, welding, neglect, damage by lawn care equipment, abrasion, harsh chemicals, pool chemicals, snow and ice removal chemicals, air pollutants, improper service or lack of and damage caused by fire, flood or acts of God. This warranty does not cover corrosion from cuts, scratches, dents or nicks. Products located 1 mile or less from any coast line shall have a 3-year Limited Warranty from the date of purchase. Products in direct contact with salt water do not qualify for any Harmony Railing[™] warranty.

Claim Procedure

To make a claim under this Warranty to receive replacement product, the original consumer must, within 90 days of actual or constructive notice of any covered defect in the product, do the following:

- (1) Prepare a letter that includes the following:
 - a. A list of the number of pieces and the size of each piece for which the claim is made.
 - b. Proof of Purchase of the products, as shown on the original invoice.
 - c. Proof of Warranty Original purchaser or homeowner must have registered their product online at www. harmonyrailing.com within 60 days of purchase date.
- (2) Mail the above to:

Harmony Railing 2955 Lone Oak Drive, Suite 180 Eagan, MN 55121

(3) Email to: warranty@harmonyrailing.com

Conditions and Exclusions of this Warranty:

CLEANING AND CARE INSTRUCTION AS PER EXHIBIT A MUST BE FOLLOWED.

THIS WARRANTY IS NOT TRANSFERABLE. THE AMOUNT OF YOUR RESTITUTION, IF ELIGIBLE, WILL NOT INCLUDE LABOR TO REMOVE THE EXISTING PRODUCT OR INSTALL ANY REPLACEMENT COMPONENTS, SHIPPING CHARGES, SALES TAX OR ANY OTHER CHARGES, NOR WILL HARMONY RAILING[™] PROVIDE SUCH LABOR OR SERVICE.

THIS LIMITED WARRANTY IS IN LIEU OF ALL OTHER EXPRESS WARRANTIES. HARMONY RAILING[™] MAKES NO OTHER EXPRESS WARRANTIES AND DOES NOT AUTHORIZE ANY OTHER PERSON OR AGENT TO MAKE ANY OTHER EXPRESS WARRANTIES. HARMONY RAILING[™] NEITHER ASSUMES NOR AUTHORIZES ANY OTHER LIABILITY OR OBLIGATION IN WARRANTY, INCLUDING WITHOUT LIMITATION, THE IMPLIED WARRANTIES OF MERCHANTABILITY AND FITNESS FOR A PARTICULAR PURPOSE WITH REPSPECT TO THEIR PRODUCTS. IN NO EVENT SHALL HARMONY RAILING[™] BE LIABLE FOR ANY CONSEQUENTIAL, SPECIAL OR INCIDENTAL DAMAGES ARISING OUT OF OR CONNECTED WITH THE PURCHASE OR USE OF THEIR PRODUCTS OR FOR ANY BREACH OF WARRANTY.

SOME STATES DO NOT ALLOW LIMITATIONS ON HOW LONG AN IMPLIED WARRANTY LASTS OR THE EXCLUSION OR LIMITATION OF INCIDENTAL OR CONSEQUENTIAL DAMAGES, SO THE ABOVE LIMITATIONS OR EXCLUSIONS MAY NOT APPLY TO YOU. THIS WARRANTY GIVES YOU SPECIFIC LEGAL RIGHTS, AND YOU MAY HAVE OTHER RIGHTS THAT VARY FROM STATE TO STATE. THIS WARRANTY IS APPLICABLE ONLY TO SYSTEMS INSTALLED WITHIN THE CONTINENTAL UNITED STATES AND CANADA.

HARMONY RAILING[™] PRODUCTS CLEANING AND MAINTENANCE GUIDE

Background

Harmony Railing[™] architectural powder coatings are organic coatings that must be regularly cleaned and maintained in order to ensure the decorative and protective properties of the coatings are retained. Records of all cleaning schedules and frequencies shall be kept and maintained by the customer according to the process outlined below and shall be available to Harmony Railing[™] upon request.

Cleaning Method

Usual maintenance of Products must adhere to the following steps:

- Clean using an appropriate cleaning product, as defined below.
- Rinse with clear water.
- Wipe with a soft cloth.
- All surfaces shall be cleaned using a soft cloth or sponge, and no cloth shall be harsher than natural bristle brushes.

If the Product is subject to any hazardous and unusual environmental factors or is located within one (1) mile of the seashore, an estuary or marine environment, Harmony Railing[™] must be consulted on an individual project basis for best maintenance practices.

Cleaning Products

Before cleaning, the customer must consult and adhere to the underlying instructions contained within the Product Data Sheet available online at www.harmonyrailing.com.

Usual maintenance cleaning may be done using water with a mild detergent (pH 5 to 8).

If atmospheric pollution has resulted in heavy soiling of the coating, some stains or marks may require stronger domestic products, such as alcohol, petroleum spirits, white spirits or bleach diluted to five percent (5%). In this instance, the customer must rinse the coating immediately after using the cleaning product.

In no circumstance shall any abrasive cleaner, polish or cleaners containing ketones or ether be used.

Frequency

Customer shall clean the Product according to the following frequencies:

- Six (6) times per year for all Products located within one (1) mile of the seashore.
- The cleaning cycle shall commence within two (2) months of installation.
- Cleaning shall be conducted in intervals not to exceed two (2) months.
- Customer shall maintain fully documented records throughout the Warranty term.
- Four (4) times per year for all Products located more than one (1) mile from the seashore.
- The cleaning cycle shall commence within three (3) months of installation.
- Cleaning shall be conducted in intervals not to exceed three (3) months.
- Customer shall maintain fully documented records throughout the Warranty term.

Additional Factors

Damage from installation, mechanical processes, jig marks and other related defects must be repaired immediately in order for the Warranty to remain in effect.

Protective tapes used in installation must be a "low-tack" quality and must not be left in contact with the surface for more than one (1) month.

Harmony Railing[™] must approve all sealants and mastics prior to installation in order for Warranty to remain in effect.



www.harmonyrailing.com 1-844-724-5001

©2019 Harmony Railing™. All Rights Reserved. Version 1.0