

The Official Publication of the G.T.D.P.

August 2020

Volume 37 Issue 4



Let's Keep in Touch NEWSLETTER EDITOR

Hope you like this "special newsletter", I think it is my favorite of ALLLLL the Newsletters I have produced. I am so proud of all of you and really want to thank you for sharing. We even have 2 unique projects that I think you'll like.

I also hope this Newsletter finds all of you are healthy, physically and mentally. Our having to stay home and practice social distancing was a whole different life than we are accustomed to and it's not completely over yet. We may now be in the "Green" phase but we still have restrictions. We must still wear facial masks, keep six feet apart and groups of 250 or less can meet. As I said in our last newsletter, I think we are luckier than most having our art to help us get through our home confinement so I wanted to show all of you not just how talented our membership is but to highlight the healing power or our art

We had a schedule set for this year and two of our classes have already been cancelled and we don't know when all restrictions will be lifted. The only thing we are sure of is that we are under a State Mandate restricting group gatherings so any activities listed are tentative and subject to change. I will notify all of you of any changes/additions as soon as I get them.

I hope all of you have found ways to keep in touch with family and friends. Personally, I am looking forward to seeing my son and extended family for the big hugs they give,

Thank you.


Rosemary Habers 2020 Newsletter Editor habersr1@aol.com

PRESIDENT'S MESSAGE

Hello Painting friends-- I hope all of you are safe and well as we navigate this global pandemic. It is hard to believe we are still under so many restrictions. The board did a first the other day-- we had a zoom meeting to discuss the proper way to handle the coming election . I am sure by now you have received Rosemary's email. Please reply, this is your organization. The board would like to thank you for your patience and understanding as we travel through these unprecedented times. I hope painting has been keeping you busy, I know it has been a salvation for me at least breaking up the time. I wish all of you well, I miss you and hope that we will be able to get together soon. Sending all of you a hug--stay safe and well.


Happy painting, Rosann 2020 GTDP President

Eileen Bogacz





Eileen Bogacz (Cont'd)



Eileen Bogacz (Cont'd)



Rosemary Habers




Rosemary Habers(Cont'd)





Bill Habers



Bill Habers (Cont'd)



Susan Jaap





Susan Jaap (Cont'd)





Kelly Jasko



Pat Jenkins



Pat Jenkins(Cont'd)




Marjorie Morris





Monica Schallenberger



Rosann Wagner



Mary Ann Yurus





Mary Ann Yurus (Cont'd)





Mary Ann Yurus (Cont'd)



SPECIAL NEWS

One of our long-time members, Dot Hoffman, is Town & Country's Newsletter Editor. Below is an article she published in their Newsletter and though we would enjoy it as well. Any questions you can contact: Dot Hoffman, Editor 2020, tolebrush@aol.com So, here printed with her permission is the article.

Check out some online videos for classes and projects while you are social distancing. During the pandemic, teachers found that offering online classes and tutorials was easy for them and appreciated by us students. So why not look for some classes that you can do while in the comfort of your own home?

Are you getting a little bit of cabin fever? Looking for something different to do? Would you like to practice your painting or learn some new techniques from the comfort of your home? Many of our favorite artists are offering free classes online during the pandemic!

Ø Chris Haughey has been one of the many artists giving free lessons online! She has several free patterns and is also demonstrating some of her projects on Facebook. Go to https://www.cdwood.com/collections/free-e-patterns for 28 free patterns!

Ø Tracy Moreau is teaching a new project on YouTube every Saturday! Just go to Youtube.com and search for her name.

Ø Several teachers are teaching in a Facebook group called CREATIVE INNOVATIONS in PAINTING. You can join the group or let me know and I will invite you into the group. Her most recent project is "Tuscan Flowers."

Ø Debbie Cole is also teaching in the CREATIVE INNOVATIONS in PAINTING Facebook group. She has the cutest gnomes. I got a free scarecrow packet from Laurie Speltz there.

Ø Donna Dewberry is also teaching free classes in that group. www.plumpurdy.com has several wonderful and free Renée Mullins designs.

Ø www.plumpurdy.com has several wonderful and free Renee Mullins designs.

Ø Some teachers will sell you an e-packet (just download it) and then you can paint with them in a video. Not everyone can see the videos, just those who purchase the e-packets.

Ø Deb Antonick also has some free patterns at www.paintingwithdeb.com

Ø Also on YouTube is Patricia Rawlinson with some beautiful free patterns and videos. I'm definitely checking this one out. Thanks, Carol Sexton, for suggesting Renee Mullins and Patricia Rawlinson. And for the next one.

Ø Also on YouTube is Wow Art, where the artist puts some dobs of paint on a canvas and makes a beautiful painting. The bougainvillea one is lovely. It's fun to watch.

Ø Louise Jackson teaches some free projects online including this one on painting tulips in watercolor. https://www.youtube.com/watch?v=KV7mqQLKtt4 She also has one on painting waterdrops in watercolor and blending with watercolor.

Ø Lydiasteeves.com has Lydia sharing some free colored pencil classes, including this one on basics for colored pencils at https://tinyurl.com/y9n75e6w . She has one on Beginner Basics 2 and others.

Ø Debbie Cole is sharing free classes on YouTube. Just search for Debbie Cole Designs. Here's a link to one she did on painting realistic water drops in acrylics: https://www.youtube.com/watch?v=4O2EB6XuaGs She has a video on painting birch trees, on floating techniques, and painting realistic fur.

Ø Do you like gnomes? See Sandy LeFlore demonstrate painting her design in this free tutorial at <u>https://tinyurl.com/yd4vqtfa</u>

Ø Here's a great free tutorial on upcycling old silver plated pieces.

Ø Just go to YouTube.com, type in decorative painting in the search box, and see what you find. Or type in the medium you want- acrylic, colored pencil, etc.

Ø Many teachers sell e-packets. These are pattern packets that you purchase and download to your own computer. You can then print them out and start painting! Some of the e-packets include access to videos, just like being in class with the teacher.

Ø Some teachers offer online classes that you can purchase, too.

Remember that when you watch the videos online, you can pause them at any time. Watch the teacher demonstrate, pause, do the steps yourself, restart.

Editor's 2¢ worth

BASKET LUNCHEON

Chairman – Karen Pagasky - See you next year

CORRESPONDING SECRETARY

Chairman – Pat Jinkens - Know someone who needs a card let Pat know

HOSPITALITY

Chairman - Susan Jaap - Will let you know before next meeting

MEMBERSHIP

Chairman – Rhonda Gillespie – A motion was made and passed that the dues paid in 2020 will be carried over to 2021. Also, will you please send Rosemary your 2020 Membership number we need them for the end of year report to National.

POINTS

Chairman – Karen Pagasky – A motion was made and passed by the Board that all points given out in January 2020 will be honored for 2021 classes.

RECORDING SECRETARY

Recording Secretary - Laura Angelo - No Meeting, no minutes

SERVICE

Chairman – Carol D'Abruzzo - Took a box home to paint? Return it to Carol at the next Meeting.

Please continue saving jars for me. Thank you

TREASURER

Rosemary Habers - I have NO checks to be deposited. Checks written for my canceled class will be returned next meeting.

WAYS & MEANS

Chairman – Jeanne Delbusso - No Meeting, no raffles.

BIRTHDAYS

JANUARY

01 Gail Bodkin 25 Ellen Belisle

FEBRUARY

04 Karen Pagasky 07 Gwen Bonomo 18 Mary Ann Dunbar 25 Marjorie Morris

APRIL

MAY

03 Sharon Henson 11 Eileen Bogacz 27 Debbie Miller 28 Gerry Dille

JULY

01 Marjorie Orlandini 10 Jennie Delbusso 31 Rosemarie Geer

08 MaryAnn Yurus

AUGUST

02 Debbie Shillingburg14 Linnea Ondick20 Val Vandenberghe26 Dolores Khalouf Miranda Scanlon

OCTOBER

12 Pat Diettrich 26 Virg Simmons

NOVEMBER

02 Debra Valentino09 Bill Habers16 Monica Schallenberger24 Ruby Dunlap28 Joan Schneider30 Rhonda Gillespie

MARCH

07 Carol D'Abruzzo
13 Mandy Steele
16 Dominique Nashed
17 Donetta Brunette
19 Pat Stepko
25 Laura Angelo

JUNE

08 Sandra Camarota 25 Rosalie Piccola 28 Linda Wyke

SEPTEMBER

16 Rosemary Habers22 Cindie Martincic23 Ciara Wagner25 Sharon Livingood28 Rosann Wagner

DECEMBER

07 Paulette Caldwell09 Pat Jenkins13 Susan Jaap23 Judy Shuba30 Carol Neth

2019 BOARD MEMBERS

E-V	President:	Rosann Wagner	724-745-4212
E-V	1 st VP/Program:	Cindie Martincic	724-222-7449
E-V	2 nd VP/Membership:		724-941-0188
E-V	Recording Secretary:	Laura Angelo	724-785-5592
E-V	Treasurer:	Rosemary Habers	412-741-5158
E-V	Ways and Means:	Jeanne Delbusso	724-941-2415
E-V	Publicity:	Mary Ann Yurus	724-745-8337
E-V	Newsletter Editor:	Rosemary Habers	412-741-5158
E-V	Corresponding Secretary:	Pat Jinkens	724-225-6399
A-V	Historian:	Delores Khalouf	412-292-1254
A-V	Hospitality:	Susan Japp	724-745-5873
A-V	Points System:	Karen Pagasky	724-947-5290

A-NV	Decorative Painting Month:	Rhonda Gillespie	724-941-0188
A-NV	Nominating:		
A-NV	Parliamentarian:	Mandy Steele	304-216-8683
A-NV	Service:	Carol D'Abruzzo	412-881-1208
A-NV	Spring Basket Luncheon:	Karen Pagasky	724-947-5290

 $\label{eq:constraint} \textbf{E} - \textbf{Elected} \qquad \textbf{A} - \textbf{Appointed} \quad \textbf{V} - \textbf{Voting} \qquad \textbf{NV} - \textbf{Non-Voting}$

2020 Calendar of Events

November 15

Make-It/Take-Its - Classes starts at 10:00 A.M. Elections Christmas Party November Meeting

Meetings are held at the: I.O.O.F Hall 3684 Finleyville-Elrama Rd. Finleyville, Pa. 15332

Doors open one half hour before the class start time.

Visit the Chapters website at GTDP.org