Carey Automatic Door, LLC OSX ALL AIR (EXPLOSION PROOF) OPERATOR PACKAGES

100% PNEUMATIC (ALL AIR) & EXPLOSION PROOF OPERATORS

100% Pneumatic (ALL AIR) Door Systems: pneumatically operated with no electronics.

Explosion Proof Door Systems: pneumatically operated with no electronics as well as all moving components are manufactured from non-sparking materials.

100% Pneumatic (ALL AIR) & Explosion Proof Operators:

Air Opening and Air Closing (no electricity involved) - pneumatically controlled from central air supply or separate compressor. Opening and closing action will be individually controlled by separate built-in pressure regulators and opening and closing valves, which are all adjustable for pressure and volume for required speed and power. All regulators and valves can be self-contained within a control box at the door location. The operator will be capable of operating doors against wind velocities (and equivalent stack pressures) up to 40 miles per hour. Built-in two-stage checking cylinders for both opening and closing limits. The operator will instantaneously recycle the door to the full open position from any point in closing cycle. The operator will be activated by two pneumatic push plate or pull cord assemblies. The entire system is driven by pneumatic cylinders and valves without the use of electrical or electronic components.

FACTORS TO CONSIDER BEFORE ORDERING:

OPENING: Determines size of operator required

HAND: Swinging Doors:

Specify Right Hand for clockwise, Left Hand for counterclockwise

Sliding Doors:

Specify Right Hand if door slides to the left to open, Left Hand if door slides to right

HEIGHT CLEARANCE: Distance required from top of door to ceiling or obstruction

SIDE CLEARANCE: Distance required between jamb and side wall for door bracket

REVEAL: Distance from back of operator case to inside surface of door in closed position.

Varies with door thickness and hanging.

AVAILABLE ACTIVATION OPTIONS:

Standard: Push palm button or pull cord to open, hold open with 0 - 30 second time delay, automatic close (single acting spring close or double acting power close depending on weight of door)

Optional: Push palm button or pull cord to open, stays open, push palm button or pull cord to close

Carey Automatic Door, LLC, its employees and associates are not architects, engineers or building code experts. Automatic doors if not installed or maintained properly can cause serious bodily injury. Always consult the proper experts before purchasing a system in a hazardous area.

Carey Automatic Door, LLC MAGIC-DOOR PNEUMATIC OPERATOR DESCRIPTION

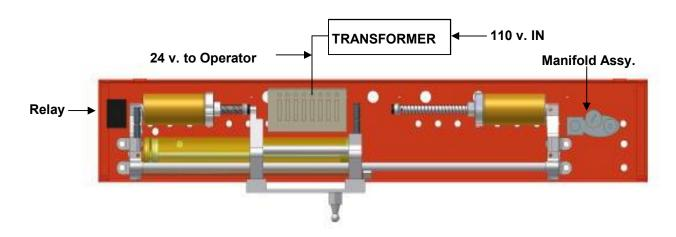
DESCRIPTION OF AN ELECTRO-PNEUMATIC DOOR OPERATOR:

- 1. An Operator powered from a central air supply or separate compressor.
 - a. This may be a single or double unit depending on the width and weight of door.
 - b. May be mounted to header above the door.
 - c. May be concealed either above or below the door with special pivots.
- Connecting Links from Operator to door which permit door movement when Operator is actuated.
 - a. Swinging and Bi-Folding doors.
 - 1. Door bracket on door.
 - Door rod which couples door bracket to Operator slide.
 - b. Sliding doors.
 - 1. Lever and connecting links coupling door to Operator and slide.
- 3. Opening and Closing Valves (electrically energized) mounted in Operator to control opening speed.
 - a. Closing may be by:
 - 1. Springs mounted in Operator.
 - 2. Pneumatically or electrically energized closing valve mounted in Operator.
- Controls to actuate Operator.
 - a. Infrared safety systems.
 - b. Motion sensors.
 - c. Carpets/mats for pedestrian traffic (or equivalent).
 - d. Photoelectric for fully automatic operation (or equivalent).
 - e. Manual switches or valves (pull cords, push buttons, etc.) for semi-automatic operations.

HOW AN ELECTRO-PNEUMATIC OPERATOR WORKS:

The Operator is an air powered cylinder which is plunger actuated when air is introduced into the power cylinder through controlling valves.

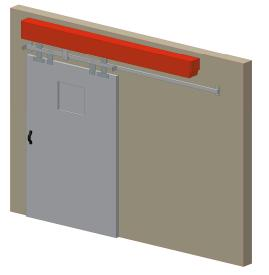
When a signal is sent to the Operator, the air valve is actuated and compressed air is admitted into the power cylinder. The compressed air drives the power cylinder piston which moves the slide assembly. A door rod and bracket attached to the slide assembly opens the door. As the door comes to a completely open position, a trip rod on the slide assembly actuates the holding Micro-Switch. When the door has reached the full open position and the signal is deactivated, the valve is de-energized - thus shutting off the air power to the cylinder. This action allows the air in the cylinder to exhaust through an adjustable port located on the air valve. The power springs or closing air then return the slide assembly to the closed position, closing the door. Checking cylinders are provided to smooth out the final opening and closing door motions.

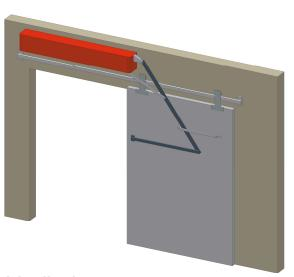


Carey Automatic Door, LLC PNEUMATIC OPERATOR FOR SINGLE SLIDING DOOR

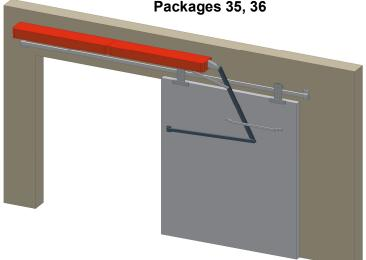
For Commercial Applications Cable Drive System Packages 30, 31, 32







For Heavy Industrial Applications Packages 35, 36



FACTORS TO CONSIDER BEFORE ORDERING:

HAND: Specify Right Hand if door opens toward the left when facing operator.

Specify Left Hand if door opens toward the right when facing operator.

OPENING: Determines size of operator required.

Safety Switch 408987 required when safety device is used. SAFETY SWITCH:

All operators shipped as single acting. Closing Valve Kit (307381, ALL AIR 940100) is available as extra for double acting.

FIRE DOOR APPLICATIONS: Refer to Page CP-10.

CONSIDER WHETHER YOU NEED ANY OR ALL OF THE FOLLOWING:

Closing Valve Kit 307381, 940100 for Double Acting Operation; Safety Switch 408987; Controls; Track and Hangers refer to Pages CPD-16 & CPD-17.

Carey Automatic Door, LLC PNEUMATIC OPERATOR FOR SINGLE SLIDING DOOR

FOR COMMERCIAL OR CONCEALED APPLICATIONS Not Available in ALL AIR

PKG NO.	PART NO.*	DESCRIPTION	SIZE OF OPENING
30	307725	18" 020 Spring Closing*	27" to 34"
31		24" 020 Spring Closing*	35" to 47"
32		36" 020 Power Closing*	48" to 71"

PKG NO. 30	PKG NO. 31	PKG NO. 32	ITEM DESCRIPTION
1 - 103159 (60) 1 - 307481 1 - 307854 1 - 515430	1 - 103159 (60) 1 - 307481 1 - 307856 1 - 515430	1 - 103161 (2) 1 - 307481 1 - 307857 1 - 515430	OPERATOR OS 24" RH (LH) OPERATOR OD 36" RH (LH) ACCESSORY PACKAGE - 020 COMMON ACCESSORY PACKAGE - 020 SIZED PLUG-IN RELAY

^{*}AVAILABLE FOR BI-PARTING DOORS.

FOR INDUSTRIAL APPLICATIONS For ALL AIR, See Page CP-7B

PKG NO.	PART NO.*	DESCRIPTION	SIZE OF OPENING
33	307727	14" - 07	Up to 60"
34	307728	24" - 07	61" to 96"

PKG NO. 33	PKG NO. 34	ITEM DESCRIPTION
1 - 103155 (6) 1 - 307664 1 - 402497	 1 - 103159 (60) 1 - 307665 1 - 402498	OPERATOR OS 14" RH (LH) OPERATOR OS 24" RH (LH) ACCESSORY PACKAGE - 07 OPERATING LEVER
1 - 409318 1 - 515430	1 - 409319 1 - 515430	DOOR ROD PLUG-IN RELAY

FOR HEAVY INDUSTRIAL APPLICATIONS For ALL AIR, See Page CP-7B

PKG NO.	PART NO.*	DESCRIPTION	SIZE OF OPENING
35	307729	14" - 07D	60" to 100"
36	307730	24" - 07D	101" to 144"

PKG NO. 35	PKG NO. 36	ITEM DESCRIPTION
1 - 103155 (6)		OPERATOR OS 14" RH (LH)
1 - 103164 (5)		OPERATOR OSS 14" RH (LH) SLAVE
	1 - 103159 (60)	OPERATOR OS 24" RH (LH)
	1 - 103168 (9)	OPERATOR OSS 24" RH (LH) SLAVE
1 - 307639	1 - 307640	ACCESSORY PACKAGE - 07D
1 - 402498	1 - 306584	OPERATING LEVER
1 - 409318		DOOR ROD
1 - 409319	2 - 409319	DOOR ROD
1 - 515430	1 - 515430	PLUG-IN RELAY

*Note: For LH Packages, change 2nd digit of part number to = 8

Carey Automatic Door, LLC PNEUMATIC OPERATOR FOR SINGLE SLIDING DOOR

ALL AIR INDUSTRIAL & HEAVY DUTY APPLICATIONS

PKG NO.	PART NO.*	DESCRIPTION	SIZE OF OPENING
33AA	347727	14" 07 - ALL AIR	Up to 60"
34AA	347728	24" 07 - ALL AIR	61" to 96"
35AA	347729	14" 07D - ALL AIR	60" to 100"
36AA	347730	24" 07D - ALL AIR	101" to 144"

PKG NO. 33AA	PKG NO. 34AA	PKG NO. 35AA	PKG NO. 36 AA	ITEM DESCRIPTION
1 - 103305 (6) 1 - 920100 1 - 307664 1 - 402497 1 - 409318	 1 - 103307 (8) 1 - 920100 1 - 307665 1 - 402498 1 - 409319	2 - 103305 (6) 1 - 920100 1 - 307639 1 - 402498 1 - 409318 1 - 409319	2 - 103307 (8) 1 - 920100 1 - 307640 1 - 306584 2 - 409319	OSX - 14" R.H. (LH) All Air Operator OSX - 24" RH (L.H) All Air Operator ALL AIR VALVE PACKAGE ACCESSORY PACKAGE - 07 ACCESSORY PACKAGE - 07D OPERATING LEVER DOOR ROD DOOR ROD
2 - 402839 2 - 409693	2 - 402839 2 - 409693	2 - 402839 2 - 409693	2 - 402839 2 - 409693	PULL CORD - MA-10 OR PALM BUTTON

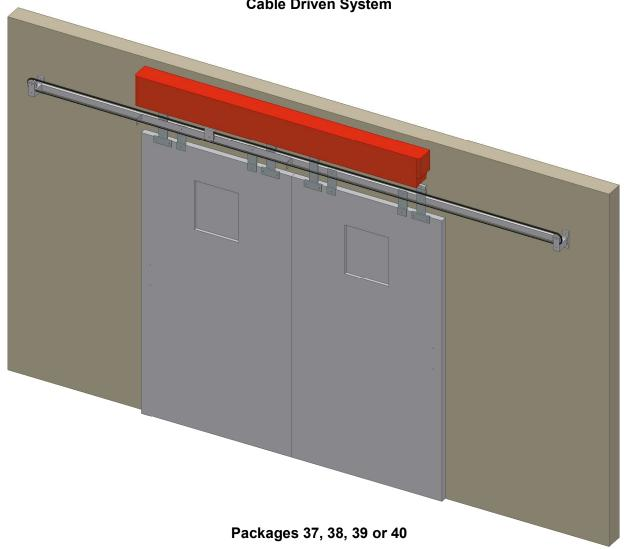
^{*}NOTE: For LH Packages, change 2nd digit of part number to = 5.

See Page C-3 for additional ALL AIR and Explosion Proof information.

PAGE: CP-7B

Carey Automatic Door, LLC 1 - PNEUMATIC OPERATOR FOR BI-PART SLIDING DOORS

FOR COMMERCIAL OR CONCEALED APPLICATIONS Cable Driven System



FACTORS TO CONSIDER BEFORE ORDERING:

OPENING: Determines size of operator required.

SAFETY SWITCH: Safety Switch 408987 required when safety device is used.

All operators shipped as single acting. Closing Valve Kit (307381) is available as extra for double acting. Recommended where windy conditions exists.

CONSIDER WHETHER YOU NEED ANY OR ALL OF THE FOLLOWING:

Closing Valve Kit 307381 for Double Acting Operation; Safety Switch 408987; Controls; Track and Hangers refer to Pages CPD-16 & CPD-17.

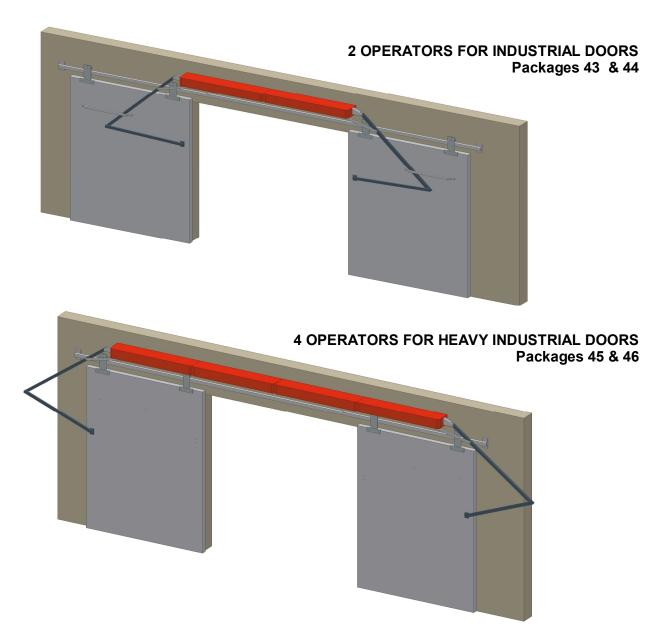
Carey Automatic Door, LLC 1 - PNEUMATIC OPERATOR FOR BI-PART SLIDING DOORS

FOR COMMERCIAL OR CONCEALED APPLICATIONS Not Available in ALL AIR

PKG NO.	PART NO.	DESCRIPTION	SIZE OF OPENING
37	307731	14" 021 - Spring Closing	48" to 55"
38	307732	18" 021 - Spring Closing	56" to 71"
39	307733	24" 021 - Spring Closing	72" to 97"
40	307734	36" 021 - Power Closing	98" to 144"

PKG NO. 37	PKG NO. 38	PKG NO. 39	PKG NO. 40	ITEM DESCRIPTION
1 - 103155 1 - 307482 1 - 307855 1 - 515430	1 - 103159 1 - 307482 1 - 307858 1 - 515430	 1 - 103159 - 1 - 307482 1 - 307859 1 - 515430	 1 - 103161 1 - 307482 1 - 307860 1 - 515430	OPERATOR OS 14" RH OPERATOR OS 24" RH OPERATOR OD 36" RH ACC. PACKAGE - 021 COMMON ACC. PACKAGE - 021 SIZED PLUG-IN RELAY

Carey Automatic Door, LLC PNEUMATIC OPERATOR FOR BI-PART SLIDING DOORS



FACTORS TO CONSIDER BEFORE ORDERING:

OPENING: Determines size of operator required. **SAFETY SWITCH**: Required when safety device is used.

All operators shipped as single acting. 307479 Closing Valve Kit is available as extra for double acting. Packages 43 & 44. Two Closing Valve Kits (307381, ALL AIR 940100) should be specified for Packages 45 & 46.

FIRE DOOR APPLICATIONS: Refer to Page CP-10.

CONSIDER WHETHER YOU NEED ANY OR ALL OF THE FOLLOWING:

Closing Valve Kit 307479, 307381 or 940100 for Double Acting Operation; Safety Switch 408987; Controls; Track and Hangers refer to Pages CPD-16 & CPD-17.

Carey Automatic Door, LLC PNEUMATIC OPERATOR FOR BI-PART SLIDING DOORS

2 OPERATORS FOR BI-PART INDUSTRIAL DOORS For ALL AIR, See Page CP-9B

PKG NO.	PART NO.	DESCRIPTION	SIZE OF OPENING
43	307737	14" - 09	Up to 120"
44	307738	24" - 09	121" to 192"

PACKAGE NO. 43	PACKAGE NO. 44	ITEM DESCRIPTION
1 - 103156 1 - 103164 2 - 307664 1- 307549	1 - 103160 1 - 103168 2 - 307665 1 - 307550	OPERATOR OS 14" LH OPERATOR OSS 14" RH SLAVE OPERATOR OS 24" LH OPERATOR OSS 24" RH SLAVE ACCESSORY PACKAGE - 07 SYNCH. CABLE ASSEMBLY
2 - 409318 1 - 515430	2 - 409318 1 - 515430	DOOR ROD PLUG-IN RELAY

4 OPERATORS FOR BI-PART HEAVY INDUSTRIAL DOORS For ALL AIR, See Page CP-9B

PKG NO.	PART NO.	DESCRIPTION	SIZE OF OPENING
45*	307739	14" - 09D	132" to 192"
46*	307740	24" - 09D	193" to 288"

PACKAGE NO. 45	PACKAGE NO. 46	ITEM DESCRIPTION
2 - 103155 (6) 2 - 103164 (5) 2 - 307639 4 - 409318 2 - 515430	 2 - 103159 (60) 2 - 103168 (9) 2 - 307640 4 - 409318 2 - 515430	OPERATOR OS 14" RH (LH) OPERATOR OSS 14" RH (LH) SLAVE OPERATOR OS 24" RH (LH) OPERATOR OSS 24" RH (LH) SLAVE ACCESSORY PACKAGE - 07D DOOR ROD PLUG-IN RELAY

^{*}NOTE: These units are not mechanically synchronized. A Closing Valve Kit and safety switches are required for each pair of operators where double acting operators are used.

Carey Automatic Door, LLC PNEUMATIC OPERATOR FOR BI-PART SLIDING DOORS

ALL AIR (2) & (4) OPERATORS FOR BI-PART (HEAVY) INDUSTRIAL DOOR

PKG NO.	PART NO.	DESCRIPTION	SIZE OF OPENING
43AA	347737	14" 09 - ALL AIR	Up to 120"
44AA	347738	24" 09 - ALL AIR	121" to 192"
45AA	347739	14" 09D - ALL AIR	132" to 192"
46AA	347740	24" 09D - ALL AIR	193" to 288"

PKG NO 43AA	PKG NO 44AA	PKG NO 45AA	PKG NO 46AA	ITEM DESCRIPTION
1 - 103305 1 - 103306 1 - 920100 2 - 307664	 1 - 103307 1 - 103308 1 - 920100 2 - 307665	2 - 103305 2 - 103306 2 - 920100 2 - 307639 	 2 - 103307 2 - 103308 2 - 920100 - 307640	OSX 14" RH ALL AIR OPERATOR OSX 14" LH ALL AIR OPERATOR OSX 24" RH ALL AIR OPERATOR OSX 24" LH ALL AIR OPERATOR ALL AIR VALVE PACKAGE ACCESSORY PACKAGE - 07D ACCESSORY PACKAGE - 07
1 - 970105 2 - 409318 2 - 402839 2 - 409693	1 - 970105 2 - 409319 2 - 402839 2 - 409693	1 - 970105 4 - 409318 2 - 402839 2 - 409693	1 - 970105 4 - 409319 2 - 402839 2 - 409693	SYNCHRONIZING FLOW CONTROL DOOR ROD PULL CORD MA-10 OR PALM BUTTON

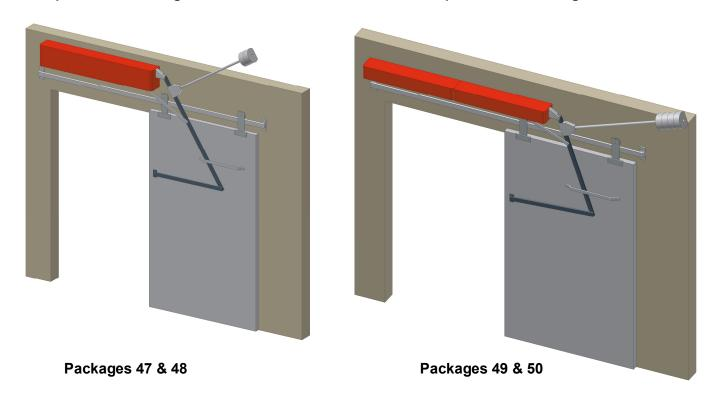
See Page C-3 for additional ALL AIR and Explosion Proof information.

PAGE: CP-9B

Carey Automatic Door, LLC PNEUMATIC OPERATOR FOR SINGLE SLIDING FIRE DOOR

1 - Operator for Sliding Fire Door

2 - Operators for Sliding Fire Door



FACTORS TO CONSIDER BEFORE ORDERING:

HAND: Specify Right Hand if door opens toward the left when facing operator.

Specify Left Hand if door opens toward the right when facing operator.

OPENING: Determines size of operator required.

SAFETY SWITCH: Safety Switch 408987 required when safety device is used.

COUNTERWEIGHTS: Additional 707047 weights may be required depending on weight of doors and head room

available.

COUNTERWEIGHT ARM MAY BE CUT TO A SHORTER LENGTH BY ADDING ANOTHER COUNTERWEIGHT OR WEIGHTS

DOOR WEIGHT	CUT-OFF DIMENSION	PKGS. 47 & 49 CLEARANCE FOR COUNTERWEIGHT ABOVE OPENING	PKGS. 48 & 50 CLEARANCE FOR COUNTERWEIGHT ABOVE OPENING	NUMBER OF COUNTERWEIGHTS REQUIRED
Up to 300 lbs.	14"	31" to 46"	38" to 46"	4 Weights
301 to 600 lbs.	12"	36" to 41"	43" to 48"	6 Weights
601 to 1000 lbs.	10"	40" to 43"	47" to 50"	8 Weights

NOTE: All operators must be single acting as shipped.

CONSIDER WHETHER YOU NEED ANY OR ALL OF THE FOLLOWING:

Counterweights 707047 Additional if required (see above chart); Safety Switch 408987; Controls; Track and Hangers refer to Pages CPD-16 & CPD-17.

Carey Automatic Door, LLC PNEUMATIC OPERATOR FOR SINGLE SLIDING FIRE DOOR

1 - OPERATOR FOR SINGLE SLIDING FIRE DOOR For ALL AIR, See Page CP-10B

PKG NO.	PART NO.*	DESCRIPTION	SIZE OF OPENING
47	307741	14" - 07 FIRE	Up to 60"
48	307742	24" - 07 FIRE	61" to 96"

PACKAGE NO. 47	PACKAGE NO. 48	ITEM DESCRIPTION
1 - 103155 (6) 1 - 307664 1 - 402497 1 - 409318 1 - 306774 1 - 707047 1 - 705967 1 - 515430	1 - 103159 (60) 1 - 307665 1 - 402498 1 - 409319 1 - 306774 1 - 707047 1 - 705967 1 - 515430	OPERATOR OS 14" RH (LH) OPERATOR OSS 24" RH (LH) ACCESSORY PACKAGE - 07 OPERATING LEVER DOOR ROD COUNTERWEIGHT ASSEMBLY WEIGHT ONLY SWITCH THERMAL PLUG-IN RELAY

2 - OPERATORS FOR SINGLE HEAVY SLIDING FIRE DOOR For ALL AIR, See Page CP-10B

PKG NO.	PART NO.*	DESCRIPTION	SIZE OF OPENING
49	307743	14" - 07D FIRE	60" to 100"
50	307744	24" - 07D FIRE	101" to 144"

PACKAGE NO. 49	PACKAGE NO. 50	ITEM DESCRIPTION
1 - 103155 (6)		OPERATOR OS 14" RH (LH)
1 - 103164 (5)		OPERATOR OSS 14" RH (LH) SLAVE
	1 - 103159 (60)	OPERATOR OS 24" RH (LH)
	1 - 103168 (69)	OPERATOR OSS 24" RH (LH) SLAVE
1 - 307639	1 - 307640	ACCESSORY PACKAGE - 07D
1 - 402498	1 - 402498	OPERATING LEVER
1 - 409318		DOOR ROD
1 - 409319	2 - 409319	DOOR ROD
1 - 306774	1 - 306774	COUNTERWEIGHT ASSEMBLY
2 - 707047	2 - 707047	WEIGHT ONLY
1 - 705967	1 - 705967	SWITCH THERMAL
1 - 515430	1 - 515430	PLUG-IN RELAY

*NOTE: For LH Packages, change 2nd digit of part number to = 8.

PAGE: CP-10A

Carey Automatic Door, LLC PNEUMATIC OPERATOR FOR SINGLE SLIDING FIRE DOOR

ALL AIR (1) OPERATOR FOR SINGLE SLIDING FIRE DOOR

PKG NO.	PART NO.*	DESCRIPTION	SIZE OF OPENING
47AA	347741	14" - 07 FIRE	Up to 60"
48AA	347742	24" - 07 FIRE	61" to 96"

PACKAGE NO. 47AA	PACKAGE NO. 48AA	ITEM DESCRIPTION
1 - 103305 (6)	 1 - 103307 (8)	OPERATOR OSX 14" RH (LH) OPERATOR OSX 24" RH (LH)
1 - 920100	1 - 92010Ò ´	ALL AIR VALVE PACKAGE
1 - 307664 1 - 402497	1 - 307665 1 - 402498	ACCESSORY PACKAGE - 07 OPERATING LEVER
1 - 409318	1 - 409319	DOOR ROD
1 - 306774 1 - 707047	1 - 306774 1 - 707047	COUNTERWEIGHT ASSEMBLY WEIGHT ONLY
1 - 306265 1 - 402839	1 - 306265 1 - 402839	FUSIBLE NOZZLE ASSEMBLY PULL CORD MA-10 OR
1 - 409693	1 - 409693	PALM BUTTON

ALL AIR (2) OPERATORS FOR SINGLE HEAVY SLIDING FIRE DOOR

PKG NO.	PART NO.*	DESCRIPTION	SIZE OF OPENING
49AA	347743	14" - 07D FIRE	60" to 100"
50AA	347744	24" - 07D FIRE	101" to 144"

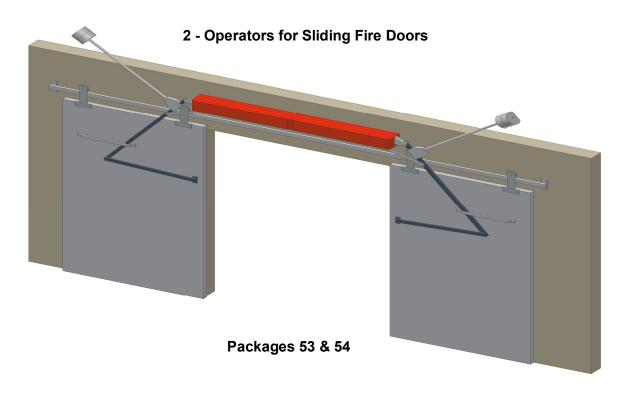
PACKAGE NO. 49AA	PACKAGE NO. 50AA	ITEM DESCRIPTION
1 - 103305 (6)		OPERATOR OSX 14" RH (LH)
1 - 103305 (6)		OPERATOR OSX 14" RH (LH) SLAVE
	1 - 103307 (8)	OPERATOR OSX 24" RH (LH)
	1 - 103307 (8)	OPERATOR OSX 24" RH (LH) SLAVE
1 - 920100	1 - 92010Ò ´	ALL AIR VALVE PACKAGÈ
1 - 307639	1 - 307640	ACCESSORY PACKAGE - 07D
1 - 402498	1 - 306584	OPERATING LEVER
1 - 409318		DOOR ROD
1 - 409319	2 - 409319	DOOR ROD
1 - 306774	1 - 306774	COUNTERWEIGHT ASSEMBLY
2 - 707047	2 - 707047	WEIGHT ONLY
1 - 306265	1 - 306265	FUSIBLE NOZZLE ASSEMBLY
1 - 402839	1 - 402839	PULL CORD MA-10 OR
1 - 409693	1 - 409693	PALM BUTTON

^{*}For LH Packages, change 2nd digit of part number to = 8.

See Page C-3 for additional ALL AIR and Explosion Proof information.

PAGE: CP-10B

Carey Automatic Door, LLC PNEUMATIC OPERATOR FOR BI-PART SLIDING FIRE DOORS



FACTORS TO CONSIDER BEFORE ORDERING:

HAND: Specify Right Hand if door opens toward the left when facing operator.

Specify Left Hand if door opens toward the right when facing operator.

OPENING: Determines size of operator required.

SAFETY SWITCH: Safety Switch 408987 required when safety device is used.

COUNTERWEIGHTS: Additional 707047 weights may be required depending on weight of doors and head room

available.

COUNTERWEIGHT ARM MAY BE CUT TO A SHORTER LENGTH BY ADDING ANOTHER COUNTERWEIGHT OR WEIGHTS

DOOR WEIGHT	CUT-OFF DIMENSION	PKG. 53 CLEARANCE FOR COUNTERWEIGHT ABOVE OPENING	PKG. 54 CLEARANCE FOR COUNTERWEIGHT ABOVE OPENING	NUMBER OF COUNTERWEIGHTS REQUIRED
Up to 300 lbs.	14"	31" to 39"	38" to 46"	4 Weights
301 to 600 lbs.	12"	36" to 41"	43" to 48"	6 Weights
601 to 1000 lbs.	10"	40" to 43"	47" to 50"	8 Weights

NOTE: All operators must be single acting as shipped.

FOR COMPLETE AUTOMATION, YOUR ORDER MUST CONSIST OF THE FOLLOWING:

Package No. 53 or 54, See Page CP-11A; Relay - included 515430; Controls.

CONSIDER WHETHER YOU NEED ANY OR ALL OF THE FOLLOWING:

Counterweights 707047 Additional if required (see above chart); Safety Switch 408987; Controls; Track and Hangers refer to Pages CPD-16 & CPD-17.

Carey Automatic Door, LLC PNEUMATIC OPERATOR FOR BI-PART SLIDING FIRE DOORS

2 - OPERATORS FOR SLIDING FIRE DOOR For ALL AIR, See Below

PKG NO.	PART NO.	DESCRIPTION	SIZE OF OPENING
53	307747	14" - 09 FIRE	Up to 120"
54	307748	24" - 09 FIRE	121" to 192"

PACKAGE NO. 53	PACKAGE NO. 54	ITEM DESCRIPTION
1 - 103156		OPERATOR OS 14" LH
1 - 103164		OPERATOR OSS 14" RH SLAVE
	1 - 103160	OPERATOR OS 24" LH
	1 - 103168	OPERATOR OSS 24" RH SLAVE
2 - 307664	2 - 307665	ACC. PACKAGE - 07
1 - 307549	1 - 307550	SYNCHRONIZING CABLE ASSEMBLY
2 - 409318	2 - 409319	DOOR ROD
2 - 306774	2 - 306774	COUNTERWEIGHT ASSEMBLY
2 - 707047	2 - 707047	WEIGHT ONLY
1 - 705967	1 - 705967	SWITCH THERMAL
1 - 515430	1 - 515430	PLUG-IN RELAY

ALL AIR (2) OPERATORS FOR SLIDING FIRE DOOR

PKG NO.	PART NO.	DESCRIPTION	SIZE OF OPENING
53AA	347747	14" - 09 FIRE	Up to 120"
54AA	347748	24" - 09 FIRE	121" to 192"

PACKAGE NO. 53AA	PACKAGE NO. 54AA	ITEM DESCRIPTION
1 - 103306		OPERATOR OSX 14" LH
1 - 103305		OPERATOR OSX 14" RH SLAVE
	1 - 103308	OPERATOR OSX 24" LH
	1 - 103307	OPERATOR OSX 24" RH SLAVE
1 - 920100	1 - 920100	ALL AIR VALVE PACKAGE
2 - 307664	2 - 307665	ACCESSORY PACKAGE - 07
1 - 970105	1 - 970105	SYNCHRONIZING FLOW CONTROL
2 - 409318	2 - 409319	DOOR ROD
2 - 306774	2 - 306774	COUNTERWEIGHT ASSEMBLY
2 - 707047	2 - 707047	WEIGHT ONLY
1 - 306265	1 - 306265	FUSIBLE NOZZLE ASSEMBLY
1 - 402839	1 - 402839	PULL CORD MA-10 OR
1 - 409693	1 - 409693	PALM BUTTON

See Page C-3 for additional ALL AIR and Explosion Proof information.