# Swampscott Active Shooter Drill August 23, 2018

Liisa Jackson Medical Reserve Corps Coordinator www.mrcvolunteer.org





Swampscott High School





### Briefing for volunteer victims



Setting up for the first scenario



### Casualties



Bystander assisting victim



Images of shooter that were posted on social media and sent to police responding to the incident



Officers securing room



Active shooter cuffed and EMS assessing injuries and casualties



EMS removing injured victims








### Victim transport to ambulances

## Interviewing bystanders






Moulage for scenario

#### Moulage Team




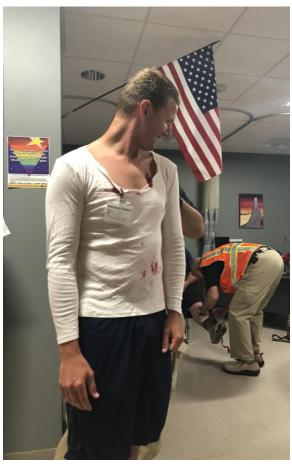




Volunteer prepping for next scenario


#### More moulage









Setting up scenario and action!



Police enter to secure room-bystander assisting another bystander



EMS arriving to triage and transport



Victims being triaged

## Securing room for investigators







EMS transporting victims to ambulances

### Moulage








### Moulage







### More moulage





Scene prep for scenario







### Police securing scene



Simulation for a intubation



### Police and EMS triaging and transporting victims



Casualty in hallway

### Thank you to all the volunteers!





We were so impressed with the drill and how the Police, EMS and Crime Scene investigators preformed during the drill.

Thank you to the MRC volunteers for giving their day to be victims!

By giving your time to participate in this drill you helped the active shooter response teams play out realistic scenarios that will prepare them to respond to a active shooter incident.

Liisa Jackson Medical Reserve Corps Coordinator www.mrcvolunteer.org

