

September 17, 2024 Memphis, TN



Overview

Payment Landscape

02 Memphis Claims

O3 Direct Pay

04 Wage Orders

05 Reports

06

07

YourSuccess Bank Account

Q & A



The Memphis Opportunity Claims Paid vs Claims Lost*

\$45,081,925

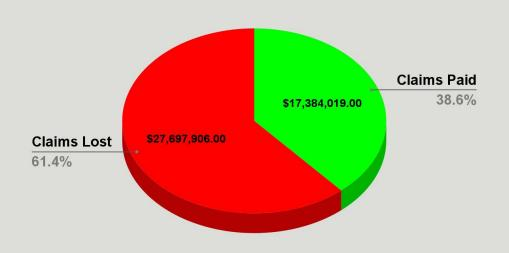
Total Attorney claims **FILED** From 2019 - 2023

\$17,384,019

Total Attorney claim **PAID** From 2019 - 2023

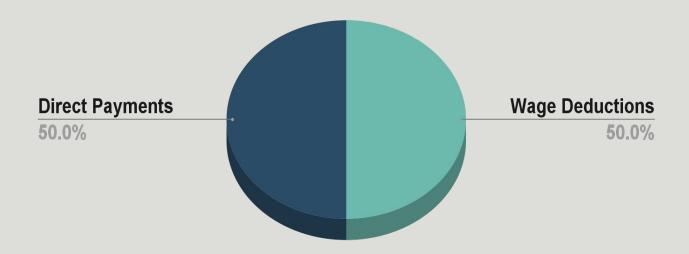
\$27,697,906

Total **UNPAID** Attorney claims from 2019 - 2023



*Data from National Data Center

Memphis Payment Landscape



TFS has developed a successful protocol for each payment group which we detail in our Attorney Action Plan.

Questions

In direct pay cases, how many of you assist your client in establishing a payment plan/strategy?



TFS Direct Pay Protocol

STEP 1: RETENTION

- Discuss their payment method ACH or Debit Card
- Either
 - Establish a TFS account username and password
 - Assign TFS account creation as a task to the client and monitor

STEP 2: MANDATORY DISCLOSURE

Add bank account or debit card details to the account

STEP 3: SIGNING APPOINTMENT

• Create payment schedule

STEP 4: FILING

• Activate account, adding case number



TAKES A
MAXIMUM
OF 10
MINUTES

A Platform Designed to Achieve Better Results

- **★** Flexibility
- **★** Automation
- ★ Payment Reminders
- **★** NSF Series
- ★ Customer Support



Questions

In wage order cases, how many of you help your clients communicate the obligation to the employers and assist the employers in complying?



TFS Wage Order Protocol

STEP 1: RETENTION

- Determine if eWage is an option
 - o if so, is it a better solution for this case?
 - If not, improve the traditional wage order process.

STEP 2: MANDATORY DISCLOSURE

- Obtain Payroll address and email
- Create TFS account for payment redundancy
 - Gap Payments
 - Tax Returns

STEP 3: SIGNING APPOINTMENT

- Discuss pay stub review process and gap payments
- If eWage: serve the Direct Deposit Authorization Form
- If traditional: Mail a wage order introduction letter

EACH STEP TAKES A MAXIMUM OF 10 MINUTES

Pay My Court Order

Use Case

When the debtor is subject to a ordered wage deduction



Getting Started

PayMyCourtOrder is initiated by the employer, who is responsible for the one-time setup

Mechanics

Employers can push payments through payroll or set aside funds that are pulled



Fees

\$1.99 per transaction fee, paid by the employer

Automatic Shut-Off

Payments stop when the plan ends. No overpayments



On-Going Support

Dedicated support team to help every step of the way

Use

When the debtor can choose payment option and want to through wages

Mecha

Privacy protected. Appears to employer to be simply spli wages between direct de accounts

Automatic Shut

payments stop when the plan (No overpayments

www.TFSBillPay.com

DIRECT DEPOSIT AUTHORIZATION FORM

For Employer/HR: Please deposit \$	to the routing and account
numbers on the check below.	
The remaining net payroll should be deposited into n	ny existing bank account.
Employee Name:	
NAME ADDRESS CITY STATE ZIP ONTE	0123 01-2345/6289
FAY TO THE CHOPPED F	\$
	DOLLARS
BANK NAME ADDRESS OTTV, STATE ZIP	
**************************************	123
Detai	
Account Number:	
Routing Number:	
Type of Account:	
Dollar Amount:	This is the amount per pay period.)
Detai	ls
Employer is hereby autorized to add a second account period into the above account and the net into my ex remain in effect until I modify or cancel it in writing	isting account. This authorization w
Employee Signature:	50 50
Date:	

g Started

ey assists in signing up for eWage through FS Attorney Portal

er transaction fee, paid by stor

ing Support

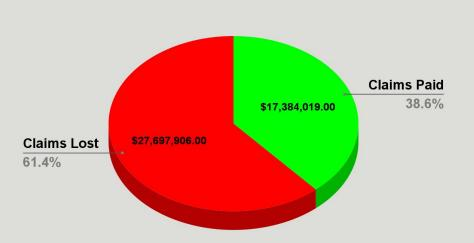
ted support team to help tep of the way

A Platform Designed to Achieve Better Results

- ★ Flexibility for employers
- **★** Automation
- ★ Case monitoring
- ★ Dedicated Employer Success hotline



TFS Attorney Portal: Revenue Cycle Management



Monitoring Equals Money

★Stumbes Report

★ 341 & HOC Report

★ 6 Month Report

★ 12 Month Report

★ Daily & Weekly Change Reports

YourSuccess Bank Account

TFS accepts Debit Mastercard.

Now we issue them too.













YourSuccess Bank Account is a demand deposit account established by, and the YourSuccess Debit Card is issued by, Pathward®, N.A., Member FDIC. Mastercard® and the circles design are registered trademarks of Mastercard International Incorporated. Card is only valid for use in the U.S.

¹ This optional Cash Back Rewards program is not a Pathward® product or service, nor is it endorsed or supported by Pathward® in any way.

² Faster access compared to standard payday electronic deposit and subject to your employer submitting paycheck information to the bank before payday. Your employer may not submit paycheck information early.

³ Use your debit card to make your Chapter 13 payment on TFSBillPay.com and your Trustee will receive the payment in two (2) days vs. five (5) days using a bank account for that payment.

Payment Assistant

Schedule Reminders

Your Bill Payment Reminder. It's time to pay a bill!

Pay Bills

Here is your reminder that the following bills need to be paid:

Mortgage Inc. Car Loan Co. ABC Insurance

Remember, you can always visit your dashboard at bank101.com to:

See the latest activity.

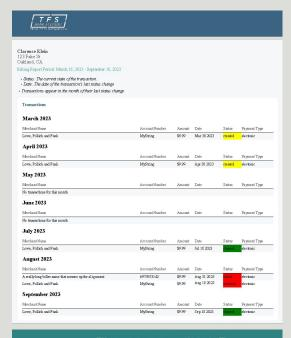
Create a report of payments you've made.

Pay Bills

TFS Bank Account is a demand deposit account established by, and the TFS Debit Card is issued by, Pathward, N.A., Member FDIC. Mastercard® and

the circles design are registered trademarks of Mastercard International Incorporated. Card is only valid for use in the U.S.

Superior Reporting



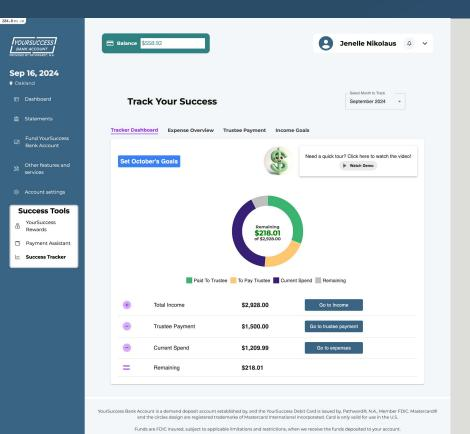
Built for Chapter 13 Success

Introducing the Success Tracker. Your debtors deserve a modern tool designed with one goal in mind - - never miss a trustee payment.

- Set expense goals
- Spending reminders
- Flexible



YourSuccess Dashboard



Cash Back: Money That Matters



If a family spends \$1,000 monthly on groceries, household goods, birthdays, etc.

They could be getting 3.9% Cash-Back at Walmart





Better serve your clients and increase your revenue



Reserve your firm's 1-on-1 training now!

