Student Module and Exam Directions

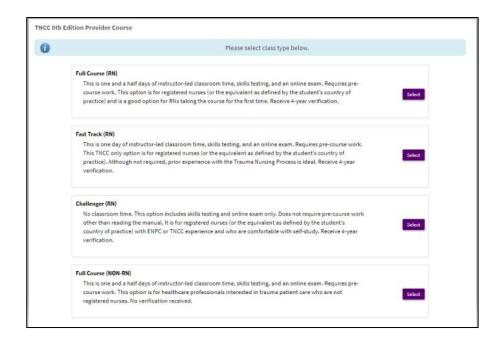
Below are screen shots and directions to help you through the features of ENA's new LMS. In this document, you are referred to as a *student*.

Let's get started!

Registering for the Course:

Hello Katie
TNCC Course Director, Michelle Test, has indicated that you are interested in attending an upcoming TNCC 8 th Edition Provider Course, starting on 08/20/2021 09:00 AM CST and ending on 08/20/2021 10:00 AM CST.
Please register for this course with ENA by clicking on the link below. Your course number is: TP20210820-14A. You will be prompted to log in or create an ENA account.
If you are unsure that you have an ENA account, please use "Lookup Your Email" or "Create ENA Account" to find your information. If you know that you already have an ENA account, and you know your information, please log in under "Existing Account Sign In".
TNCC Course Registration Link
If there are any questions or you need assistance, reach out to your course director at @gmail.com
Sincerely,
The ENA Course Management Team
courseops@ena.org
800.942.0011

Course Directors will send their students a course registration email to the email address the student provided. The email will be 'sent from' the email address ENAU@ENA.org. Students need to click the Course Registration Link in the email to log into their ENA account. If they do not have an ENA account, they will be asked to create one.



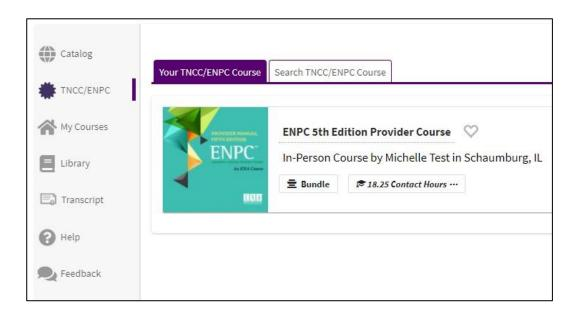
Students will be prompted to choose their class type. The options listed are Full Course RN, Fast Track RN (TNCC only), Challenger RN and Full Course Non-RN. We ask students to please check with their course director if they are unsure what class type to choose.

Logging Back in After Registration:

C HOME / LOGIN	
Login to ENA	
Email / Username	REQUIRED
Password	REQUIRED
	LOG IN 👳

If students would like to access their modules, evaluation, or exam, they can access their courses from their registration confirmation email, from the Access Your Courses link on our website, or by logging into their account at <u>enau.ena.org</u>.

TNCC/ENPC



After logging in, students should click on the TNCC/ENPC button located on the left side bar. This will show a list of their past or upcoming TNCC or ENPC courses. They can click on the course tile to access to their pre-course modules, course evaluation, and exam.

A Vy Courses				
E Christy	TNCC ath Edition Pre Course Modules			
🖆 Calendar 🖤 Achievements	NEC 21 Artist	2	8	
E3 Inexaid	TNCC 4th Edition - TP20210526-158 - Live			
@ 140	Instantiation and the second data second and second data se Second data second			
	TRACE oth Edition Provider Course Exam			

Each course consists of three tiles to illustrate course progression. Completion of all tiles is required to successfully complete the course.

- 1. Pre-course Modules
- 2. Skills Station in Live, in-person or virtual course
- 3. Course Evaluation Survey
- 4. Course Exam

Pre-Course Module Status:

TNC/EPNC	TNCC ath Edition contains 2 cour	erer You the access them below			
10 million 100 mil	TRUC ath Earbon contains 2 cour	rses. Tou can access them below,			
* By Courses				-	
BR Recommend	TNCC sth Edition Pre				
E Library	PRE-COURSE Completed	Course Modules		—	
Calendar	TRACE ATTA CONTINUE				
T Achievements					
ED transmit	TNCC sth Edition - TP	20210525-158 - Live			
O Help	Despine descentes and the bit of the set	121 or 14170 AM to May 27, 2021 or Divid PM (3	η.		
	TNCC 8th Edition Pro	nider Course Vanna			
	CHIEF FOR	ALTER AND A LOUGH			

As each of the pre-course modules are completed, the bar representing that module will turn green. When all of the pre-course modules have been completed, the full line will be green and the student will be eligible to attend the live in-person or virtual course led by the Course Director.

Please note: There is no evaluation to complete after the pre-course modules are finished, so students will not be able to print a pre-course module completion certificate. Instead, Course Directors will see the completion date populate to the student's name in the course roster.

Course Recommended Learning Material Image of a contract of a

Pre-Course Modules Selections:

To access their modules, students should click on the pre-course module tile, and all of the precourse modules will appear. Students will see a green check mark next to module once it is complete. When all of the modules are complete, click the 'Mark as Viewed' button at the bottom of the page. The downloadable documents are available for reference but are not required viewing.

Skills Station Scores:

THEODORE	TNCC #th Edition contains 3 courses. You can access them below.	
A Hy Courses		
the terrent		II II
Ubwy	TNCC 8th Edition Pre Course Modules Company	
🛗 Calendar	THE RY APPEN	
₽ Achievements		
E2 Tensing	SKUL STATION	
O Help	Instantion JUSI CE offered Part Event	
	TNCC ath Edition Provider Course Exam	

As skills station scores are entered by the Course Director, the first bar in the Skill Station tile will turn green indicating that the student has passed the skill testing with a score of 70% or higher. Once the bar is green, the student must click the Skill Station tile to access to the required course evaluation. This evaluation must be completed before the exam can be accessed.

Evaluation:

THECKPHE	TNCC at	h Edition contains 3 courses. You can access them below		
My Courses			18 11	
ta Reconnect	PRE-COURSE	TNCC 8th Edition Pre Course Modules		
Calandar	These area derived			
🖤 Achievements	SKELL STATION	TNCC 8th Edition - TP20210427-15A - Live Companie	_ (_	
O Help	THET AT LOTTER	18.25 CF Part Front		
	COURSE EXAM	TNCC 8th Edition Provider Course Exam		

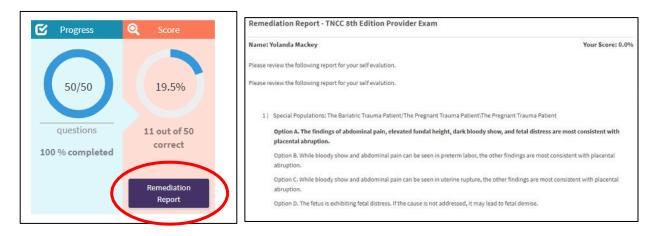
To reach the Course Evaluation, students should click on the Skill Station tile, then click the Start button. The names of the course instructors will automatically populate for the students to evaluate. When the Evaluation is complete, the second half of the bar will also turn green indicating that the exam can now be accessed. After completing the Evaluation, the student can print their CE certificate.

Exam:

🕀 Connig 😭 Phy Courses 📘	If families / TACC IIIs Edition	0	
sdr terreneter	TNCC Bith Edition contains 3 courses. You can access them below.		
D Transport		(H) = -	
() with	Free Canada International 中国の日本語の中国の日本語の中国の日本語の中国の日本語の日本語の日本語の日本語の日本語の日本語の日本語の日本語の日本語の日本語		
	Intel 111100 TheCe all diffuor. TP3035607-04-Live Interview Content Intel and diffuor. TP3035607-04-Live Intel and diffuor. TP303		
	COURT EXAM		

Students can access the exam by clicking on the Course Exam tile. Students have two attempts to pass the exam. The two halves of the exam bar represent each attempt. The exam bar is color coded. Red indicates that the exam was failed. Green indicates that the exam was passed with a score of 80% or higher.

Failed Exam, Next Steps:



If a student fails their first attempt, they will be able to view their Remediation Report. They will then have access to the 2nd attempt or 'make-up exam'. This 2nd attempt needs to be completed within the seven-day exam window. If the student fails their 2nd attempt, they will need to enroll in a new provider course if they require the verification.

Passed Exam, Next Steps:

Progress	Q Score
50/50 questions 100 % completed	100% 50 out of 50 correct
	Remediation Report

Once the student has passed the exam, they will again be able to view their Remediation Report. They can also print their provider card.

Accessing CE Certification and Provider Card:

Course Name	Contact Hours	Completion Date	Certificate
ENPC 5th Edition Provider Course - PP20210509-14A - Live	7.75	May 10, 2021	Download
Total Credits	7.75		

Students can access their CE Certification and Provider Card at any time. Click 'Transcript' on the left side toolbar and all past certificates and provider cards will be available for download.

Please contact ENA's Course Management Team at <u>ENAU@ENA.org</u> or 847-460-4120 if you have any questions.