

Setting the Standard for Automation™

# Fertilizer Symposium, 2017

Radar – 140 GHz and Nucleonic Level Switch/ Transmitters

- Dr. Abhishek Goyal
- Mr. Rajat Goyal

Standards Certification Education & Training Publishing Conferences & Exhibits

The International Society of Automation Delhi Section

# **Brief Introduction of EIP**

Started in 1983 : First indigenous manufacturer of RF Level Switch

ISA

3 Decades of Solid/ Liquid Level and Inventory Measurement Solutions

Key Features of Operations

- Most Advanced Technology
- Highly Customer Oriented
- Prompt Services

Industries : Power, Cement, Steel, Fertilizer, Food, Paint and others

Diversification

# **Topics**

 94 GHz/ 140 GHz Radar Level Transmitter – World's Highest Frequency Radar ISA

 Nucleonic Level and Density Meter without Atomic Energy Board Restrictions



# CASE STUDY INTRODUCTION TO THE 140 GHz AS A SOLUTION



# **Urea Bagging Hopper Level Measurement**

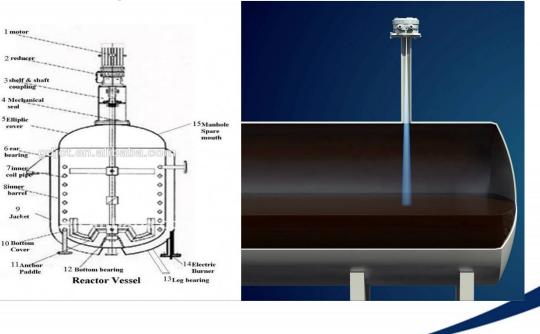
- Process Problems
  - Dusty
  - Very Fast Filling (in 1 or 2 minutes)
  - Small Bin





# **PBR Reactor Level Measurement**

- Process Problems
  - very low die-electric
  - agitator at the bottom (surface is very turbulent)
  - length of the nozzle is 600mm and the diameter is only 75mm.
  - The pressure 15 bar
  - The temperature is around 200 Degree C
  - ball valve in the nozzle



# **PTA Level Measurement**

- Process Problems
  - The long nozzle (1170mm) with small opening (150mm)
  - Very Low Di-electric constant of PTA Powder
  - Heavy dust inside the silo
  - Fumes in the silo
  - Correct level identification during the fluidizing process when nitrogen is passed into the silo.




# **Acid Level Measurement**

- Process Problems
  - Acid up to 98%
  - Fumes
  - High Temperature
  - Unfavorable installation Location



# **Product Silo Inventory Measurement**

- Process Problems
  - Large Area
  - Dust







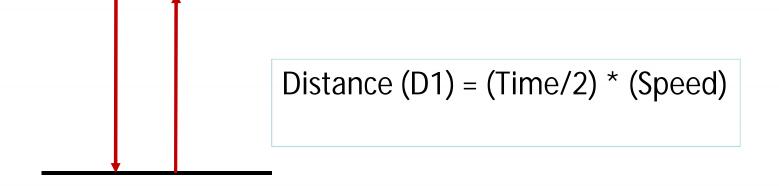


## Principle Continuous Solid Level Measuring (for Non Contact Instruments)

# - TOF (Time of Flight) Pulse - FMCW



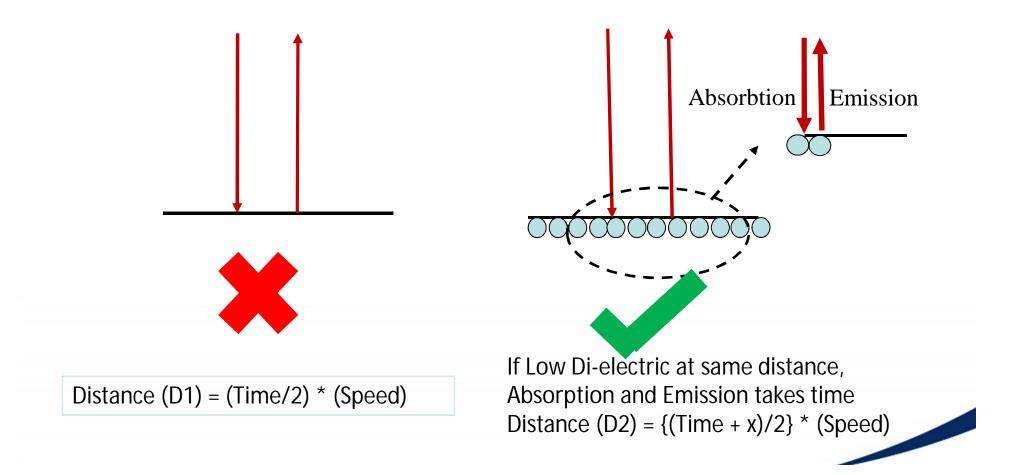
# **Explaining Time of Flight**



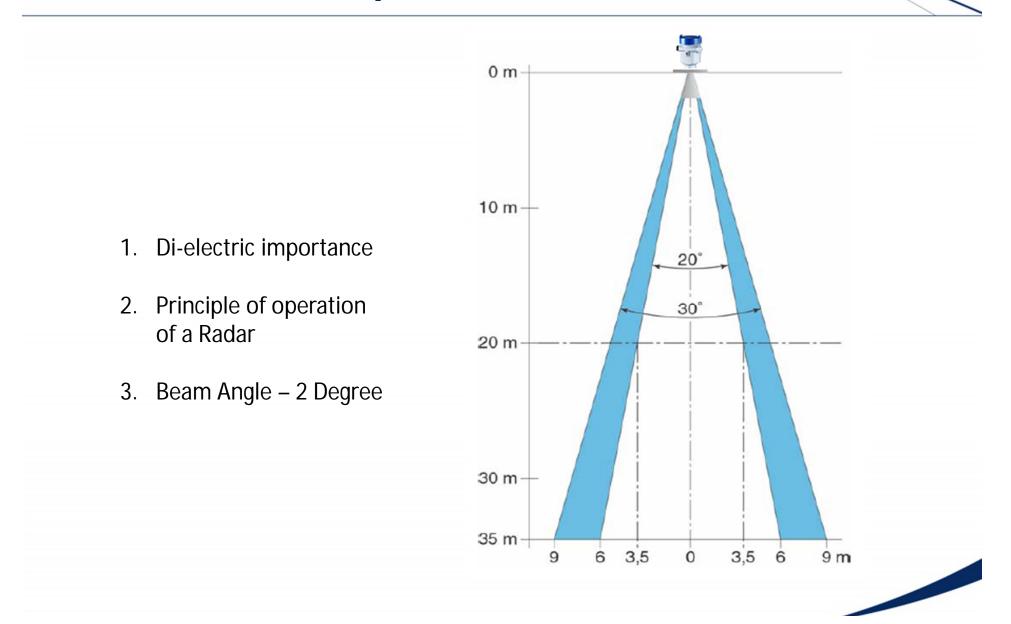


## **Die-electric and its importance**

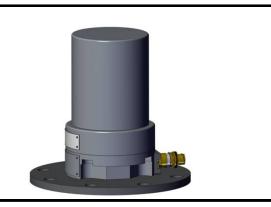
- Electromagnetic waves are effected
- D2 = D1 (however, appears D2>D1)

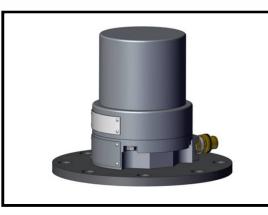


## **Solve Di-electric problem – Low Beam**



# 94 GHz/ 140 GHz Radar





ISA


Operating frequency – 94/ 140 GHz

Beam width – **1°-4°** 


Extremely high sensitivity – **0.05mm**.


Accuracy – ±1mm


140 GHz with Beam Angle of less than 1° to 2°



# 94/140 GHz Non Contact Radar





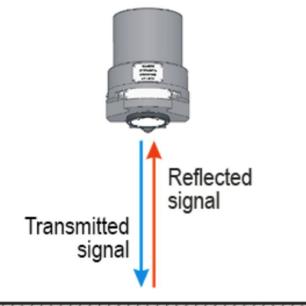


#### Main specifications:

- 1.Operating frequency 94/ 140 GHz.
- 2.Beam width 1°-4°.
- 3.Extremely high sensitivity 0.05mm.
- 4.Accuracy **±1mm**.
- 5. Working for Temperature
- 6.Explosion-proof embodiment 1ExdIIBT6.
- 7. Protected horn-lens antenna.
- 8. Highly reliable measurements.
- 9. Integrated antenna heating.
- 10.Standard interfaces (4-20mA, RS485-ModbusRTU).

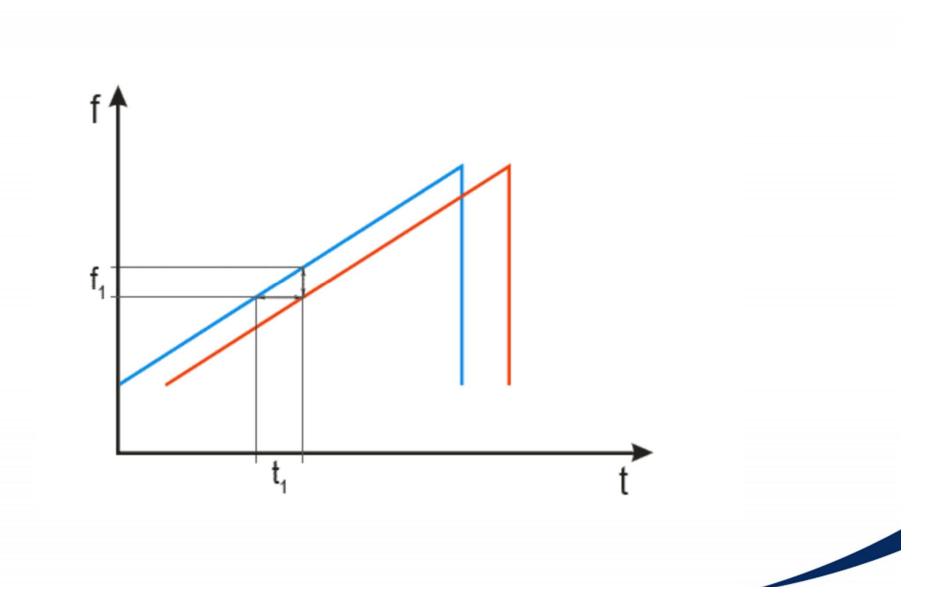
#### Launched

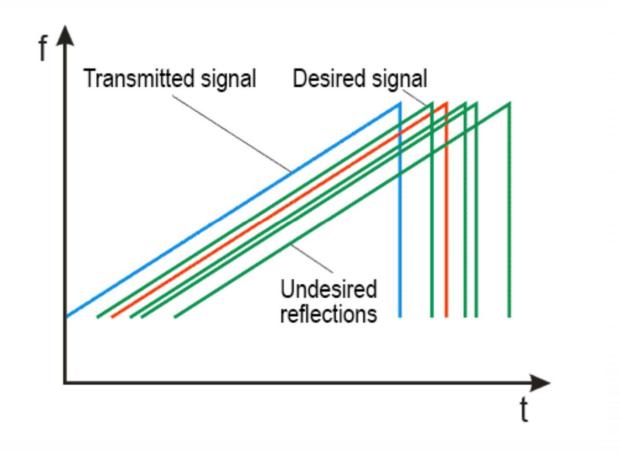
Level transmitter with the world's highest frequency! 140 GHz with Beam Angle of less than 2°

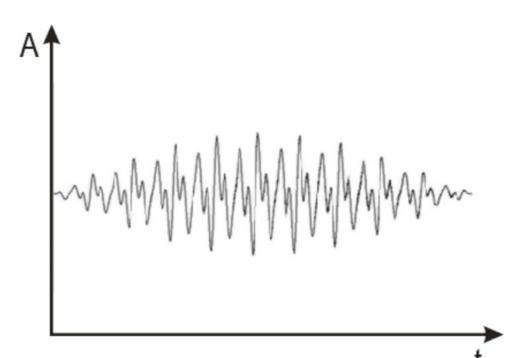


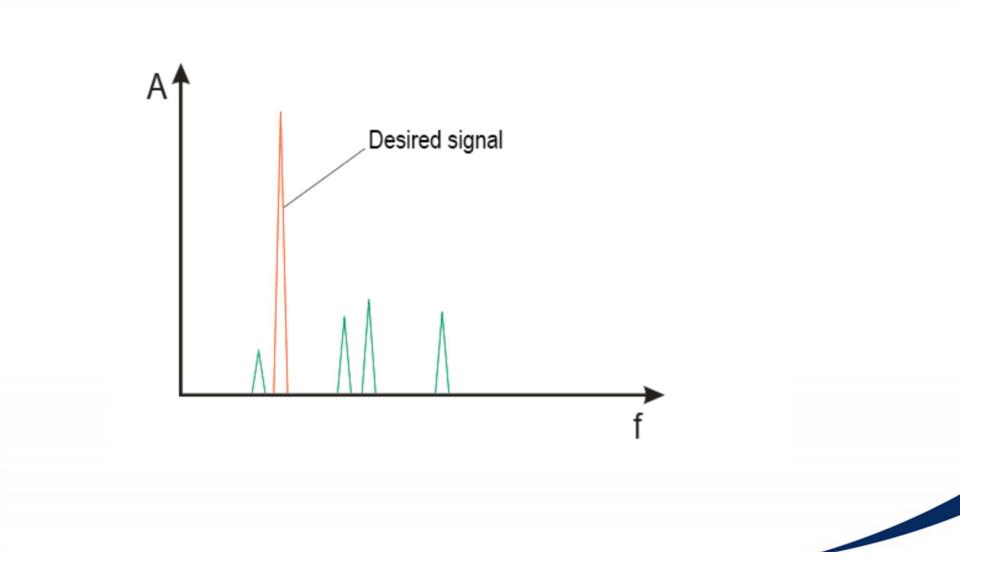
\_\_\_\_\_











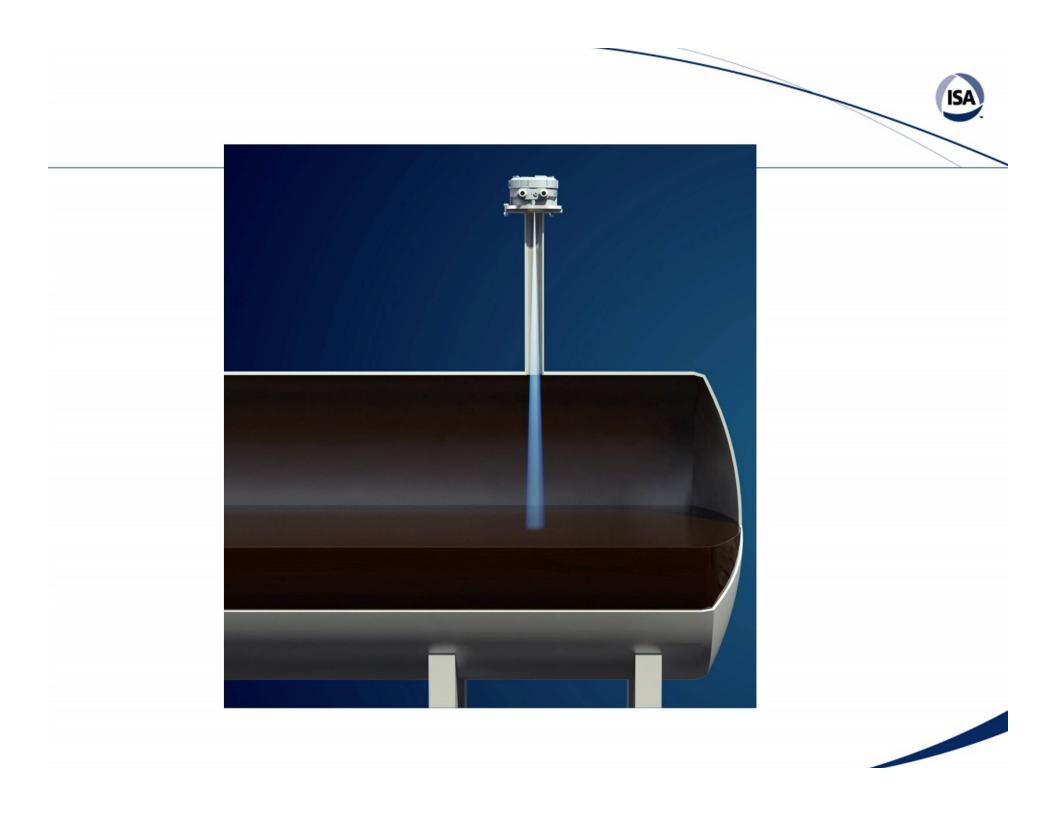
## **Some Advantages**

- FMCW Principle using the Adaptive Fast Fourier Theorem
- Beam angle of 2 Degree
- Accurate measurement (+/-1mm)
- Enhancement in precision, repeatability and sensitivity (0.05mm).
- Works is Very Low Die-electric Constant of material
- Does not require any air connection/ purge for cleaning.
- Instrument has a 2 Axis Inclination sensor to know the Angle of Mounting and detect any angular constraint
- Can pass through a 50mm Thick Ceramic / 80 mm Thick Teflon to provide accurate level measurement.
- Works for temperature up to 1600 Degree C and any Pressure

# Why select a 94/140 GHz

- Fast filling and empty process
  - 94 GHz FMCW Principle helps in instantaneous result without error
- High Temperature/ Pressure
  - Increased temperature leads to low reflectivity of the medium
- Compact Installation
  - The standard ULM 31A1 Radar sizes around 150 x 100mm
- Maintenance
  - The ULM Radar Level Transmitters require no Air for cleaning and work in the worst possible environment
- Turbulent Liquids
- Processes with Agitator
- Low Di-Electric







# NUCLEONIC DENSITY MEASUREMENT

# **EXEMPTED FROM AERB REGULATIONS**

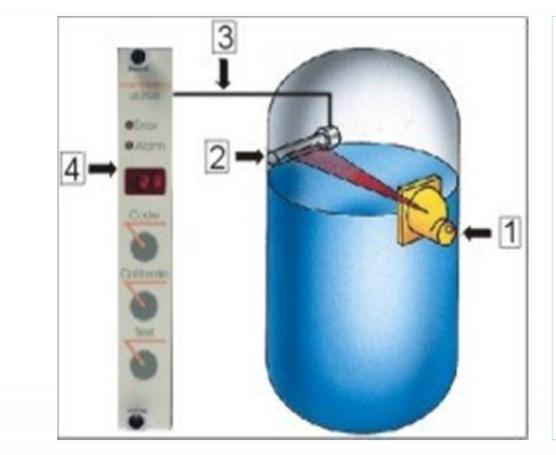


## **Principle : Nucleonic Density and Level Measurement**

- Degree of Attenuation of Gamma Rays when flowing through a media
- Advantage : absolute independence from the tank and media parameters.
- Measure density or level in extremely tough operating conditions.
- Radioisotope Nucleonic method : Only true nondestructive method of level or density measurement in the industry.



#### **Principle : Nucleonic Density and Level Measurement**



- 1. The source holder with radioactive source
- Radiation detector is located outside the tank on the opposite side to the source

ISA

- 3. Electrical signal is transmitted to the processing unit by the cables
- 4. The processing unit module of prosessing data with communication module with ACS and light indication

**VIDEO** 

### **BIG QUESTION**

Video just demonstrated how advanced the Nuclear Technology is for Density and Level Measurement

# Why is it not used UNIVERSALLY everywhere ?



## **Apprehensions for using Nucleonic Tech.**

#### COMMERCIAL STANDPOINT

- Strict Atomic Energy Board Regulations
- Approvals/ Certification required for each and every device imported to India
- Every Quarterly report to Atomic Energy Board (Renewal at times)
- Minimum 2 Trained Radiation Scientific Officers in the plant
- REASON FOR ABOVE :
  - Most Conventional devices use Cs-137 and Co-60 as the Gamma source
  - Radioactivity used (around 1.5 GBq) in the devices of the above isotopes is more than the recommended/ exempted limited (100 KBq for Cs-137 and Co-60 source)

## **Apprehensions for using Nucleonic Tech.**

#### • HEALTH/ SAFETY STANDPOINT

- Radio-isotopes are harmful for the human body
- Exposure may lead to many health defects starting from head to toe and may also cause infertility
- Disposal is a problem and source needs to returned to manufacturer
- REASON FOR ABOVE :
  - Most Conventional devices use Cs-137 and Co-60 as the Gamma source
  - Cs-137 and Co-60 are harmful isotopes (By product of Uranium and Thorium)



#### **EPT Nucleonic Density and Level Measurement**

- Solves the Problems/ Apprehensions of Conventional Devices
  - Uses Na-22 as the Gamma Source
  - Radioactivity is 350-950KBq which is around 0.027mCi (Less than the maximum Exempted by AERB that is 1000 KBq for Na-22 Source)
  - No AERB restrictions
  - Free Import and Usage of the device without any approvals/ certifications
  - Radiation Exposure at 1 meter distance from the device is less than 0.5 microSv/ hr (Yearly exposure is less than 4.5 milliSv)
    - Current exposure in presentation is around 0.2 microSv/hr (Background)
    - Maximum permissible for safety is 200 microSv/ hr
    - 1 CT Scan exposes to 10 milliSv of dose
    - To-Fro flight from Delhi-Kolkata exposes to 240 microSv dose
    - Coal Stockyard exposes to more radiation than this due to Thorium

### **EPT Nucleonic Density and Level Measurement**


#### CONCLUSION

- Advantages from the Commercial Standpoint
  - No Atomic Energy Board Regulations
  - No End User needs Approvals/ Certification for using the Device
  - No Approvals/ Certification required for each and every device imported to India
  - No Reporting or Renwals
  - No requirement of Radiation Scientific Officers in the plant

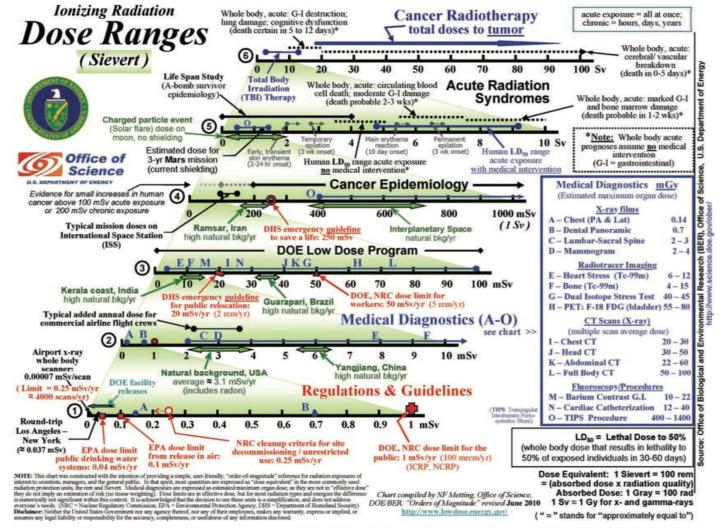
#### • Safe from the Health and Hazard Standpoint

- Completely safe
- No disposal concerns

# **Nuclear Exposure Safety Limity**



#### **Nuclear Exposure Safety Limity**



**FIGURE 17.4** This chart compiled by Dr. Noelle Metting, Office of Science of the U.S. Department of Energy, puts into perspective the different dose ranges relevant to radiation therapy, diagnostic radiology, and background radiation.

#### **Nuclear Exposure Safety Limity**

TABLE 17.5 Summary of Recommended Dose Limits		
	NCRP	ICRP (If Different)
Occupational Exposure:		
Stochastic effects: effective dose limits		
Cumulative	$10 \text{ mSv} \times \text{age}$	20 mSv/y averaged over 5 years
Annual	50 mSv/y	50 mSv/y
Deterministic effects: dose equivalent limits for tissues and organs (annual):		
Lens of eye	150 mSv/y	150 mSv/y
Skin, hands, and feet	500 mSv/y	500 mSv/y
Embryo/Fetus Exposure:		
Effective dose limit after pregnancy declared	0.5 mSv/month	Total of 1 mSv to abdomen surface
Public Exposure (annual):		
Effective dose limit, continuous or frequent exposure Effective dose limit, infrequent exposure	1 mSv/y 5 mSv/y	No distinction between frequent and infrequent— 1 mSv/y
Dose equivalent limits; lens of the eye	15 mSv/y	15 mSv/y
Skin and extremities	50 mSv/y	50 mSv/y
Education and Training Exposure (annual):		
Effective dose limit	1 mSv/y	No statement
Dose equivalent limit for lens of eye	15 mSv/y	No statement
Skin and extremities	50 mSv/y	No statement
Negligible Individual Dose (annual):	0.01 mSv/y	No statement

Based on National Council on Radiation Protection and Measurements: *Recommendations on Limits for Exposure to Ionizing Radiation*. NCRP Report No. 116. Bethesda, MD; 1993; and International Commission on Radiation Protection: *Recommendations of the ICRP*. ICRP Publication 103. New York, NY: Pergamon Press; 2007.



#### **Queries Still Pending**

- Why is the device being discussed by only one company. What is the patent/ algorithm :
  - HIGH RESOLUTION DETECTOR : Works with even smallest of radioactivity
- Then Why only Na-22 as a source and no other isotope
  - Na is a natural element in the body and excreted through urine, perspiration and sweating
  - Hence, Na-22 is excreted fully from the body and never stays inside to cause any damage



# AERB Safety Directive Exclusion, Exemption and Clearance of Radionuclides in Solid Materials

#### AERB Directive No. 01/2010

[Under Rule 3, 5 and 6 of the Atomic Energy (Radiation Protection) Rules 2004]

#### Ref.No. No.CH/AERB/OPSD/25125/2010 dated November 26, 2010 Subject: Exclusion, Exemption and Clearance of Radionuclides in Solid Materials

Radioactive practices in India are governed by the Atomic Energy (Radiation Protection) Rules 2004. As per sections 5 and 6 of the rules and the current IAEA strategy, some of the radioactive practices and sources within practices need not be subjected to regulatory control based on the principle of exclusion, exemption and clearance.

The terms exclusion, exemption and clearance are defined as;

- a. Exclusion means the deliberate exclusion of a particular category of exposure from the scope of an instrument of regulatory control on the grounds that it is not considered amenable to control through the regulatory instrument in question.
- b. Exemption is the determination by the regulatory body that a source or practice need not be subject to some or all aspects of regulatory control on the basis that the exposure (including potential exposure) due to the source or practice is too small to warrant the application of those aspects.
- c. Clearance is the removal of radioactive materials or radioactive objects within authorized practices from any further regulatory control by the regulatory body.

The criteria for exclusion, exemption and clearance of radionuclides in solid materials within radioactive practices have been examined by AERB from the consideration of regulatory control. Accordingly, the following directives are hereby issued:

- Solid materials containing unmodified concentrations of naturally occurring radionuclides in raw materials, except the radioactive materials / waste generated from operation of Uranium and Thorium mining and milling facilities, are excluded from the regulatory requirements. 40K in the human body and cosmic radiation on the surface of the earth also come under exclusion.
- 2. Exemption of artificial radionuclides in moderate amount of solid materials (upto one tonne) shall be based on the radionuclide levels prescribed in Table-1. For radionuclides of natural origin Table-1 applies if these radionuclides are incorporated into consumer products, or used either as a radioactive source (e.g. <sup>226</sup>Ra, <sup>210</sup>Po) or for their elemental properties (e.g. thorium, uranium).
- 3. Exemption / clearance of artificial radionuclides in bulk amount of solid materials shall be based on the radionuclide levels prescribed in Table-2.
- Clearance of naturally occurring radionuclides in bulk amount of solid materials from any authorized practice shall be based on the radionuclide levels prescribed in Table-3.
- 5. For exemption / clearance of a mixture of radionuclides in solid materials, the sum of the ratios of the concentration of individual radionuclides present in the solid material to the levels prescribed for the corresponding radionuclide in the respective table shall be less than unity.
- Exemption / clearance of radionuclides in solid materials in excess of the levels prescribed in the respective tables or those not prescribed shall be subject to the specific approval of AERB.

Radionuclide	Activity concentration (Bq/g)	Activity (Bq)	Radionuclide	Activity concentration (Bq/g)	Activity (Bq)
H-3	1x10 <sup>6</sup>	1x10 <sup>°</sup>	Ru-106	1x10 <sup>2</sup>	1x10 <sup>5</sup>
Be-7	1x10 <sup>3</sup>	1x10 <sup>7</sup>	Rh-105	1x10 <sup>2</sup>	1x10 <sup>7</sup>
C-14	1x10⁴	1x10 <sup>7</sup>	Ag-110m	1x10 <sup>1</sup>	1x10 <sup>6</sup>
Na-22	1x10 <sup>1</sup>	1x10 <sup>6</sup>	In-115m	1x10 <sup>2</sup>	1x10 <sup>6</sup>
Na-24	1x10 <sup>1</sup>	1x10 <sup>5</sup>	Sb-122	1x10 <sup>2</sup>	1x10 <sup>4</sup>
P-32	1x10 <sup>3</sup>	1x10 <sup>5</sup>	Sb-124	1x10 <sup>1</sup>	1x10 <sup>6</sup>
6.95	1 105	1 108	T 100	1 102	1 100

#### TABLE-1: EXEMPT CONCENTRATION AND ACTIVITIES FOR NATURAL AND ARTIFICAL RADIONUCLIDES IN MODERATE AMOUNTS (1 TONNE) OF MATERIAL



दूरभाष / TELEPHONE : 91-22-2599 0100 / 0101 फैक्स / FAX : 91-22-2599 0650, 2558 3230 येबसाइट / WEBSITE : www.aerb.gov.in



नियामक भवन / NIYAMAK BHAVAN, अणुशक्तिनगर / ANUSHAKTINAGAR, मंबई / MUMBAI-400 094.



### **AERB** Letter





#### भारत सरकार GOVERNMENT OF INDIA परमाणु ऊर्जा नियामक परिषद ATOMIC ENERGY REGULATORY BOARD

RADIOLOGICAL SAFETY DIVISION

Dr. P.K. Dash Sharma Head, Industrial Applications, Transport and Waste Management Section Tel No. 25990 663

Fax. No. 25990650 dashsharma@aerb.gov.in

#### Ref: AERB/RSD/TRCPG/CP/Adv/2016/2833

August 22, 2016

#### Sub: No Objection Certificate for import of radioactive material

This has reference to your letter No. EIP/RG/AERB/16/505/ dated 20/08/2016, regarding the issuance of no objection certificate for the import of radioactive material as mentioned below:

Radioisotope	: Na-22
Activity in each device	: 0.7 MBq
Make	: EPT Ltd., Russia
Model	: IPB-1K
Quantity	: 04 Nos.
Validity	: One year from the date of issue of this letter

In exercise of powers conferred under section 16 of the Atomic Energy Act, 1962 read in conjunction with Rule 3 of the Atomic Energy (Radiation Protection) Rules, 2004, promulgated under the said Act, the Atomic Energy Regulatory Board (AERB) has no objection from radiological safety stand point to the import of the above-specified radioactive material by you. This NOC is subject to the following conditions:

Even though the end users of the aforementioned equipment are not required to obtain consent from AERB; however, M/s EIP Enviro Level Controls Pvt. Ltd., Noida-201 301, shall submit periodic reports, in the months of January and July every year, to AERB with the following:

(a) The number of units supplied and installed with contact details of the auyers.(b) Servicing and maintenance details highlighting the major problems, if any.

(P.K. Dash Sharma)

### **Some Technical Parameters of the device**


Range of measured density, kg/m3	From 300 to 2500
Outer pipe diameter, m	From 0,05 to 0,7
The limit of the absolute error, kg/m3	From 6 to 20
Standart current output	0-5 mA or 4-20 mA
Digital indication on a front p	anel of data processing block
Power consumption, W	Not more than 10
Range of working temperatures, °C	
- for a detection block	from – 40 up to + 70
-for a block of data handling	from 0 up to +50
Versions of detection blocks: •hermetically sealed •explosion proof (PB Exdl/IExdlICT6) •Mechanical protection - IP65	

## **Applications**

Radioisotope methods of control are generally **essential** in extremely tough operating environment

- 1. toxic, aggressive and biologically hazard materials;
- 2. corrosive and abrasive substances;
- 3. molten and cryogenic materials;
- 4. radioactive substances with high or/and alternative activity;
- 5. foams, slurries and sludge;
- 6. powder and other high suspended solids;
- 7. pulp, ore and other dry bulk materials;
- 8. vessels without pressure restrictions;
- 9. vessels without temperature restrictions
- 10. In the conditions of buildup of the controlled media to the sides and constructions of the process tank
- 11. opacity, the presence of vapor or mist above the controlled level.

## **Instrument Images**



## Installation Images








### **APPLICATION FOR PROCESS INDUSTRIES**

<u>PROBLEM:</u> Measurement of <u>Lead(Pb) Slurry density</u> in Pb-Zn Beneficiation Plant at pump discharge line of lead thickener for filter feed stock tank





#### SOLUTION: EPT Nucleonic Density and Level Measurement with Na-22 Source



RADIATION LEVEL-NOT HARMFUL TO HUMAN BODY Device do not generate a radiation background;
 Do not require a special radiation shield;
 Do not pollute the environment;
 Do not require specially prepared and certified premises and personnel;
 Do not create problems during dismantling of the equipment
 Do not require any special radiation control body approval;





# **PRODUCT SILOS**

# **REAL TIME INVENTORY MEASUREMENT**



## **Product Silos/ Warehouses**





## **Need for Inventory Measurement**

- Measure the Urea/ NPK Fertilizer Stocks at all time
- Identify the ullage
- Allocation of different products
- Plan inventory
  - Reduce the Safety Stock requirements
  - Increase the inventory turn overs for the same yearly requirement
    - Reduces Inventory Carrying Cost
    - Reduces cash invested in Inventory

- Example
  - 100 million tons of urea used from a warehouse/ product silo each year
  - Inventory turn over is 4 times, means at a time 25 million tons is stored and gets rotated 4 times in a year
  - Cash is blocked in 25 million tons stocked and the inventory carrying cost of 25 million tons of urea
  - If accurate inventory planning, the inventory turnover can be made 5 times, meaning at a time 20 million tons is stored and gets rotated 8 times in a year
  - Cash is blocked in only 20 million tons stocked and the inventory carrying cost of only 20 million tons of urea

All this is only possible by having an ACCURATE INVENTORY MEASUREMENT IN PLACE

#### • Example

100 Mil. Tons

25 Mil. Tons	25 Mil. Tons	
25 Mil. Tons	25 Mil. Tons	

Inventory Turnover is 100/25 = 4 Times in a Year

Total Urea Sold in a yearAverage Inventory at any Point in Timeis 25 Mil. Tons

#### ASSOCIATED COST

• Inventory Cost Hold Up =  $25 \times Rs. 1$  Crore = Rs. 25 Crores

(if 1 Mil. Ton Urea is Rs. 1 Crore)

• Inventory Carrying Cost = .25 x Rs 25 Crores = Rs. 6.25 Crores

(if Inventory Carrying Cost is 25%)



Example			20		
			20 Mil. Tons	[]	20 Mil. Tons
If we make Inventory Turnover = 5 Times in a Year,	100 Mil. Tons			20 Mil. Tons	
Then Average Inventory required is $100/5 = 20$ Mil. Tones			20 Mil. Tons		20 Mil. Tons
	Fotal Urea Sold in a year	•	Average Inv	ventory at an is 20 Mil. T	y Point in Time

#### ASSOCIATED COST

• Inventory Cost Hold Up =  $20 \times Rs. 1$  Crore = Rs. 20 Crores

(if 1 Mil. Ton Urea is Rs. 1 Crore)

ISA

• Inventory Carrying Cost = .25 x Rs 20 Crores = Rs. 5 Crores

(if Inventory Carrying Cost is 25%)

ISA

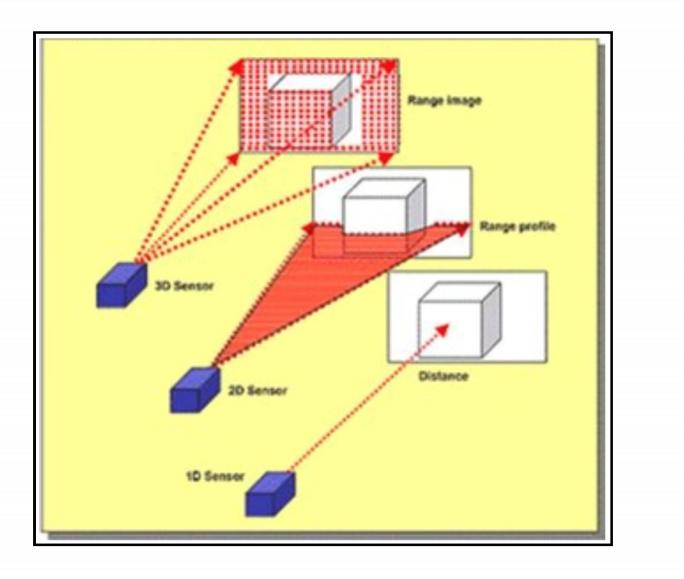
- Example
  - Total Cost with 4 Inventory Turnovers is Rs. 31.25 Crores
  - Total Cost with 5 Inventory Turnovers is Rs. 25 Crores
  - Total Savings is Rs. 6.25 Crores

All this is possible only by having an ACCURATE INVENTORY MEASUREMENT IN PLACE

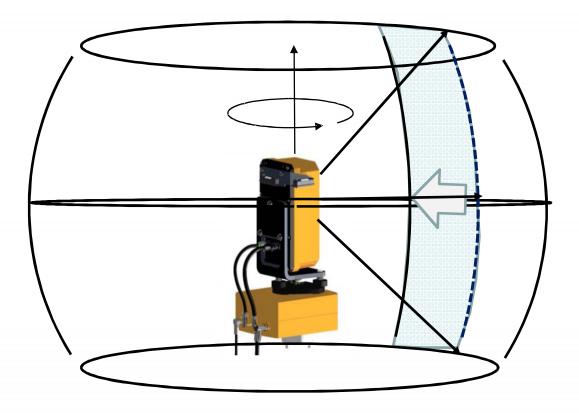
## **Drawback of Raw In and Out Calculations**

- Fertilizer Product brought in and out of a product silo are measured
- However, the quantity is small and that measurement has its own inaccuracies
- Those inaccuracies accumulate over time without an exact estimate as the Silo/ Warehouse does not get empty for a long period of time
- Hence : A REAL TIME INVENTORY MEASUREMENT IS
   REQUIRED TO GIVE BETTER PICTURE OF THE
   INVENTORY





3D Laser Scanner Moves 360 Degrees to Scan the whole Pile





Can be mounted on a moving tripper to take measurement with only 1 Scanner for the complete warehouse

