

THE JOURNEY TO THE PERFECT ROAST BEGINS HERE

Bringing together the craftsmanship of the past into the present and moving forward into the future. We introduce The Sedona Elite 5. Be it at home, in shop, or with todays rapidly growing Micro Roasters The Sedona Series will bring you to 'The Perfect Roast'. Are you ready to take micro fresh coffee to the next level? Are you prepared to reach the top? The journey to the perfect roast begins in The Sedona Elite...

START YOUR ENGINES... THE RACE TO PERFECTION IS ON



NEW! 3 MODELS NOW IN ALL ELECTRIC!



SEDONA: THE FAB 5

FROM THE ROASTMASTERS OF THE PAST...INTO & BEYOND THE PRESENT...

FROM THE DAYS WHEN CRAFTSMEN TOOK PRIDE IN THEIR WORK DESIGNING TOOLS AND EQUIPMENT THAT WENT FAR BEYOND JUST MEETING THE NEEDS OF THE ROASTMASTER. THIS IS NOT SIMPLY A TOOL OF THE TRADE. THE SEDONA ELITE IS A PRECISION TOOL DESIGNED FOR YEARS OF QUALITY ROASTING USING THE BEST IN TECHNOLOGY IN A BEAUTIFULLY CRAFTED MACHINE THAT IS A JOY TO WORK WITH. THE BEST OF THE PAST COMBINED WITH THE ADVANCEMENTS OF TODAY FOR GREAT TOMORROWS.

THE ARTISANS AND CRAFTSMAN OF YESTERYEAR MEET THE TECHNICIANS OF TOMORROW



BUCKEYECOFFEE.COM

INFO@BUCKEYECOFFEE.COM

Service File Contraction Contraction Contraction Contractions Contract

• **SEDONA 300**

PERFECT IN THE HOME LANDSCAPE. SMALL ENOUGH FOR YOUR KITCHEN COUNTER. ELEGANT LIKE GOLD. ALWAYS AT HOME AND EVER READY TO ROAST THE PERFECT CUP.

- + SHAFTLESS FAR INFRARED DRUM
- + CERAMIC COATED CARBON STEEL DRUM
- THE FINEST IN THE INDUSTRY ONLY
 FOR THOSE REQUIRING THE BEST AT
 HOME OR OFFICE



Elike 300 Paramekers

- Description:Semi-hot coffee roasting machines
- Source: liquefied petroleum gas (gas version) LPG
- Fuel Pressure: 0-2.8kp (LPG)
- Power: 220V 50-60Hz
- Electric power: 200W
- Roasting amount: 100-300G
- The inner pot Material: the far infrared coating coated carbon steel
- Dimensions: length 1.97'x 1.21' wide 2.13' high
- Shipping Weight: 121 lb. (including packaging)
- Delivery Package: wooden crate
- Transportation: UPS or Fedex





Sedona Elite 700


Makes the perfect sample or shop roaster. Capable of repeatable roasts as low as 3.5 oz. to 1.5 lb. Alive in a coffee shop. Excels at custom roasts and flawless as a sample roaster for all carbon steel drum roasters. All professional with Far infrared technology with inner pot coated in ceramic finish with window, sample spoon, computer profile system ability. Shaftless carbon steel drum with independent cooling motors and direct drive drum motor. LED light and attached chaff unit and chrome plated cooling tray.

IN LPG GAS, NATURAL GAS AND NOW ALL ELECTRIC!

Elile 700 Paramelers

- Machine Description: Semi-hot coffee roasting machines
- Heat source: liquefied petroleum gas (gas version) LPG
- Fuel pressure: 0-2.8kp (LPG)
- Power: 220V 50-60 Hz
- Electric Power: 300W / ALL NEW! 3300W (electric heating version)
- Roasting amount: 100-700G
- The inner pot Material: the far infrared coating coated carbon Steel
- Dimensions: length2.46'x 1.96' wide and 2.79' high
- Shipping Weight: 165 lb. (including packaging)
- Delivery Package: wooden crate
- Transportation: freight





Cafe or Coffee shop size. Roasts up to 1500 grams or 3.3 lb. per roast. Compact body for small spaces but still performs solid 4 to 5 roasts per hour. Eye catching design perfect for advertising your micro fresh roasted coffee. Able to make more than enough for shops and for selling coffee bagged. All the features of the 3200 & 700 in an easy to carry and easy to roast setup.

IN LPG GAS, NATURAL GAS AND

NEW! ALL ELECTRIC!

SEDONA ELITE 1500: Parameters

- Roasting Machine Type: Semi-hot coffee roasting machines
- Source: liquefied petroleum gas (gas version) LPG
- Working air pressure: 0-2.8kp (LPG)
- Power: 220V 50-60Hz
- Electric Power: 500W / NEW! 6500W (electric heating version)
- Roasting Range: 17 oz. to 3.3 lb.
- The inner pot Material: the far infrared coating coated carbon steel
- Dimensions: length 3.69'x 1.96' width x 4.26' height
- Shipping Weight: 308 lb. (including packaging)
- Delivery Package: wooden Crate
- Transportation: freight



Sedona Elite 3200

The Sedona Elite 3200 is the workhorse of the Elite line. It is also the most versatile roaster able to do repeatable roasts as small as 17 oz. as well as roasting 7-8 lb. per roast and as many as 5 roasts an hour. And The 3200 is simply beautiful! Choose between black or red with gold housing. The Sedona Elite 3200 comes standard with all the add on extras the competition charges a fortune for.

THE JOURNEY TO THE PERFECT ROAST BEGINS HERE!

SEDONA ELITE 3200 parameters:

- Source: liquefied petroleum gas (gas version)
- Gas pressure: 0-2.8kp (LPG)
- Power: 220V 50-60Hz
 - Electric Power: 500W /
- NEW! 6800W (electric heating version)
- Roasting range: 17 oz.-7 lb.
- The inner drum Material: the far infrared coating coated carbon steel. <u>OPTION*</u>: double wall carbon steel drum
- Dimensions:LxWxH 44x 26x44
- Weight: 330 lb. (including packaging)
- Delivery Package: wooden crate
- Transportation: freight
 - *Optional double wall drum add \$1000

SEDONA ELITE 6000 Winning the Race to perfection







MADE WITH THE BEST FOR THE BEST


Our Top line Brand now has the top line model. The Elite 6000 roasts mellow even roasts every time with it's double wall carbon steel drum ceramic coated to prevent sticking. The 6000 roasts over 13 lb. per batch and up to 5 batches per hour. That's over 520 lb. a day. Every option the 'big boys' offer at a premium comes standard: Chrome Stainless steel food grade components The highest quality Fuji electronic components Variable speed double wall drum Computer profiling with Artisan Software and so much more!!!

GET READY TO BE IMPRESSED WITH THE SEDONA ELITE 6000

SEDONA ELITE 6000 parameters:


Roasting Type: Natural gas or LPG Source: liquefied petroleum gas (gas version) gas pressure: 0-2.8kp (LPG) Power: 220V Electric Power: 1500W Roasting Range: 17 oz.-13.22 lb. (500-6000G) The inner drum design: double inner pot (carbon) steel) Dimensions: length 5.25' width 3.6' height 5.65' Weight: 1364lb. (including packaging) Delivery Package: wooden crate Transportation: freight

START YOUR ENGINES










ELITE 6000 WITH DOUBLE WALL CARBON DRUM CERAMIC COATED



| MODEL | ROAST RANGE | LIST PRICE | CURRENT SALE |
|------------|---------------------|------------|--------------|
| Elite 300 | 3.5 oz. to 10.5 oz. | \$4599 | Sale! |
| Elite 700 | 3.5 oz. to 1.5 lb. | \$5499 | Sale! |
| Elite 1500 | 10.5 oz. to 4 lb. | \$8999 | Sale! |
| Elite 3200 | 17 oz. to 7lb. | \$10,999 | Sale! |
| Elite 6000 | 17 oz. to 13.22lb. | \$19,999 | Sale! |

CALL YOUR REP FOR CURRENT SALE PRICES!

INTERNATIONAL SALES AT WORLD@BUCKEYECOFFEE.COM



SEDONA ROASTERS CAN BE CUSTOM MADE FOR ALL COUNTRIES BUCKEYE ARIZONA ROASTING COMPANY <u>BUCKEYECOFFEE.COM</u> 623.332.1360 <u>WORLD@BUCKEYECOFFEE.COM</u> START YOUR JOURNEY TO THE PERFECT ROAST IN SEDONA