Statewide Trends and Community Statistics

2018

Wyoming Youth and Alcohol



Wyoming Association of Sheriffs and Chiefs of Police

Wyoming Association of Sheriffs and Chiefs of Police

Wyoming Youth and Alcohol - 2018: Enforcing Underage Drinking Laws Grant Programs

Big Horn County, Carbon County, Casper, Cheyenne, Douglas, Evanston, Gillette, Greybull, Hot Springs County, Jackson, Lander, Laramie, Lincoln County, Moorcroft, Powell, Rawlins, Rock Springs, Sheridan, Teton County, Torrington, Uinta County and the University of Wyoming

This project was accomplished with grant funding provided by the Wyoming Department of Health – Mental Health and Substance Abuse Services Division (Strategic Prevention Framework Partnerships for Success program grant).

The Wyoming Association of Sheriffs and Chiefs of Police managed the program grant and collected the data contained in this report. Johnson and Associates developed the master database, assembled and analyzed the data. The report was authored by Ernest L. Johnson, Director of Services.

TABLE OF CONTENTS

INTRO	ODUCTION				2-3
COLL	ECTIVE COMMUNITY DATA –	SUMMARY			4
COLL	ECTIVE COMMUNITY DATA - 0	GRAPHS/CHAR	TS	5 -	14
INDIV	/IDUAL COMMUNITY DATA			15 -	-37
STAT	EWIDE TRENDS ANALYSIS - G	RAPHS		38 -	46
PART	ICIPATING COMMUNITIES/CO	UNTIES			
0	Big Horn County	0	Laramie		
0	Carbon County	0	Lincoln County		
0	Casper	0	Moorcroft		
0	Cheyenne	0	Powell		
0	Douglas	0	Rawlins		
0	Evanston	0	Rock Springs		
0	Gillette	0	Sheridan		
0	Greybull	0	Teton County		
0	Hot Springs County	0	Torrington		
0	Jackson	0	Uinta County		
0	Lander	0	University of Wyoming		
ACKN	NOWLEDGEMENTS			•••••	47
DDOI	ECT MANACED MTA			10	40

INTRODUCTION

Underage and binge drinking have become serious public health and safety concerns in every community in Wyoming - as they have throughout the rest of the country. Youth are beginning to drink at an earlier age and they are drinking greater quantities than ever before. The increasing risk to Wyoming youth and communities prompted the Wyoming Association of Sheriffs and Chiefs of Police to begin collecting youth and alcohol-related data to develop more effective long-term strategies for law enforcement agencies and underage drinking prevention coalitions in Wyoming.

This data collection effort has been funded primarily with the use of federal grant funds provided by the Wyoming Department of Health. The grant funds received from the Wyoming Department of Health originally came from the United States Department of Justice - Office of Juvenile Justice and Delinquency Prevention as part of an existing national grant program entitled Enforcing Underage Drinking Laws. These federal grant funds were provided to the state of Wyoming since 1998 and were administered by the Wyoming Department of Health - Mental Health and Substance Abuse Services Division. The OJJDP EUDL funding came to an end during 2013. The Wyoming Department of Health now provides grant funding to continue EUDL activities through a Substance Abuse and Mental Health Services Administration (SAMHSA) program entitled Strategic Prevention Framework Partnerships for Success.

Unlike other national prevention grant programs, these funds are specifically intended to be used for law enforcement initiatives which

focus on effective enforcement of underage drinking laws. Due to the law enforcement focus of these federal grant funds, the Division began contracting with the Wyoming Association of Sheriffs and Chiefs of Police in 2006 to administer the grant process and to direct the efforts of the law enforcement agencies that apply for grant funding.

In 2007, the Association decided to take a more strategic approach in the administration of these federal grant funds by implementing a statewide initiative that would involve multiple law enforcement agencies in a more directed manner. The Wyoming Communities in Action initiative was designed to recruit and involve more law enforcement agencies in efforts to reduce underage drinking in their communities. The initiative was also intended to be the means by which more effective strategies could be devised, implemented and evaluated – strategies which could then be shared, replicated and used by other agencies in the state.

An integral phase of this initiative involved devising a data collection process that would provide more complete, detailed information relative to incidents where law enforcement comes in contact with youth who are in possession of, or who have been drinking alcohol.

The process of identifying and selecting the data fields which would be useful for strategy development and evaluation purposes was a critical first step. Demographic information, location of law enforcement contact, time of day, arrests versus citations, blood alcohol concentration levels and determining the source

of the alcohol were all selected and included in the data collection process employed by all participating agencies.

The data is collected daily, then tabulated and uploaded monthly to an online project management site. This information is then added to a master database and monthly reports are created for every grant agency — as well as included in an aggregated year-end report for all communities.

This report is comprised of data collected by twenty-two law enforcement agencies in Wyoming that participated in the grant-funded program during calendar year 2018. Six counties, fifteen municipalities and the University of Wyoming now have a baseline of data relative to youth involvement with alcohol which can be used to assess and compare enforcement efforts and underage drinking prevention initiatives.

This report is divided into three sections. The first section entitled COLLECTIVE COMMUNITY DATA provides aggregated alcohol-related statistics involving youth which was submitted by the twenty-two agencies that participated in 2018.

The second section entitled INDIVIDUAL COMMUNITY DATA provides statistics for the following twenty-one agencies that participated in 2018: Casper, Big Horn County, Carbon County, Cheyenne, Douglas, Evanston, Gillette, Greybull, Hot Springs County, Jackson, Lander, Laramie, Lincoln County, Moorcroft, Powell, Rawlins, Rock Springs, Sheridan, Teton County, Torrington, Uinta County and the University of Wyoming.

The third section entitled TRENDS ANALYSIS: 2014 – 2018 provides a five-year analysis of the fifteen agencies that submitted data in each of those five years.

COLLECTIVE COMMUNITY DATA

Although this report presents data from only twenty-two communities or counties in the state, these communities comprise more than half of the state's population. The community statistics, when aggregated, provides detailed information relative to Wyoming incidents in which law enforcement officers encountered youth who were in possession of, or who had been drinking alcohol.

The data in this report was collected during a twelve-month period (January 1, 2018 through December 31, 2018).

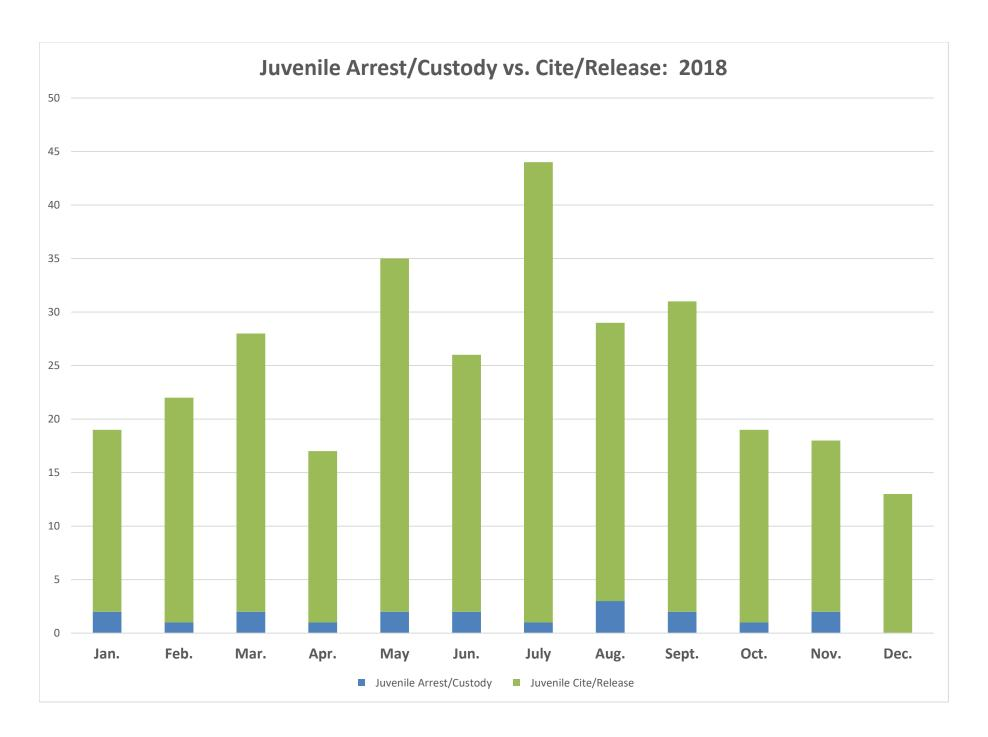
The statistics contained in this report provide a better understanding of alcohol use by youth in Wyoming than has been available before. Specific data regarding age, gender, time of day, charges, whether arrested or cited and released, location of offense and where the minor obtained alcohol is in this section of the report - information useful for prevention efforts, manpower deployment and strategy development.

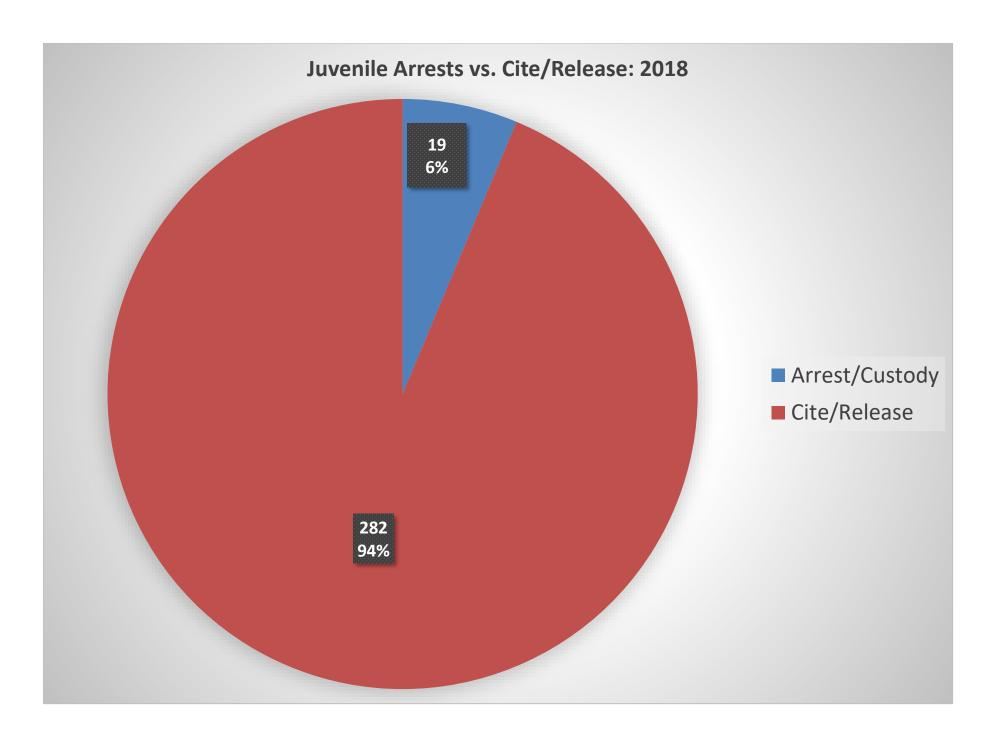
An assortment of charts and graphs of aggregated data collected in the twenty-one communities are included in this report. Highlighted below are some significant, useful statistics:

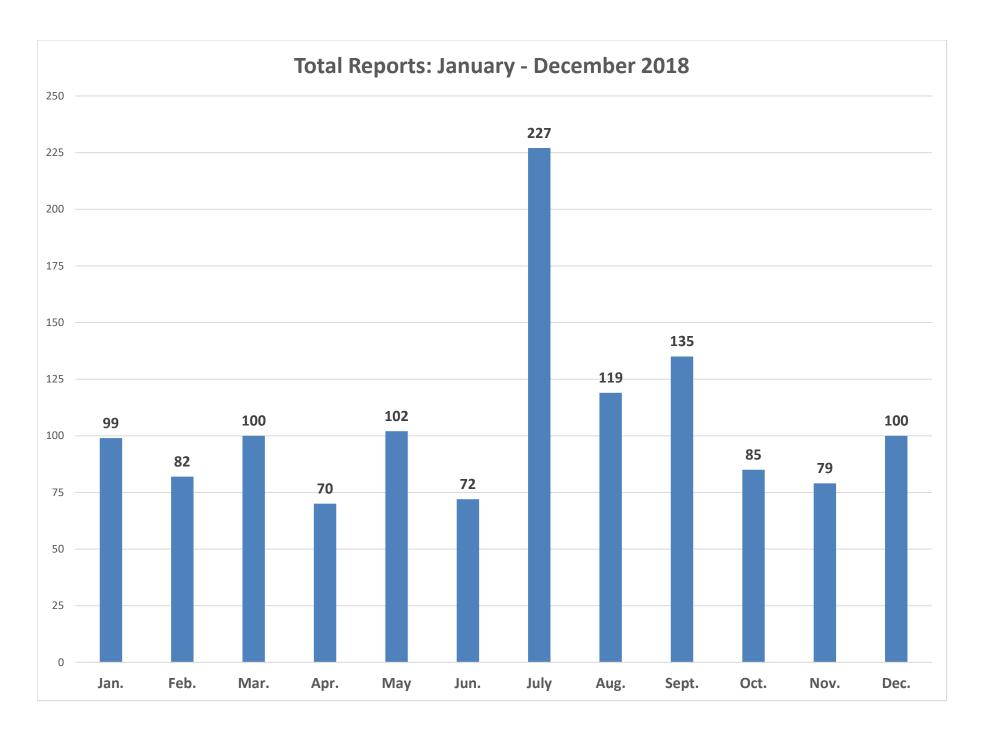
- ➤ 1,162 underage youth were arrested or cited for involvement with alcohol
- ➤ 108 adults over the age of 21 (male and female) were arrested during alcohol-involved incidents where underage drinkers were arrested
- > 19 juveniles were arrested and taken into custody 282 were cited and released
- ➤ Males age 18-20 accounted for the most arrests/citations 568 (49%)
- Females age 18-20 were second in arrests and citations 290 (25%)
- ➤ Males age 15-17 were third in arrests/citations 132 (11%)
- Females age 15-17 were fourth in arrests/citations 123 (10%)
- 22 males age 14 and under were cited or arrested
- 25 females age 14 and under were cited or arrested
- Average BAC: PBT 0.104 Intoximeter 0.083
- ➤ Law enforcement arrests involving youth and alcohol occurred more often between 10PM and 2AM 652 (56%)
- ➤ 371 of the 1,162 total arrests occurred between 10PM and Midnight, 281 occurred between Midnight and 2AM, and 177 occurred between 2AM and 4AM
- ➤ Minor in Possession was the most frequent charge 1,035 of the total 1,162 underage arrests
- There were numerous incidences of accompanying charges for Interference, possession of controlled substance, interference, assault, resisting arrest, disturbance
- 49 underage youth were arrested for DUI
- Private Residences were most often involved 514
- > 92% of the time minors reported they obtained alcohol from a Party (79%) or Home (13%)

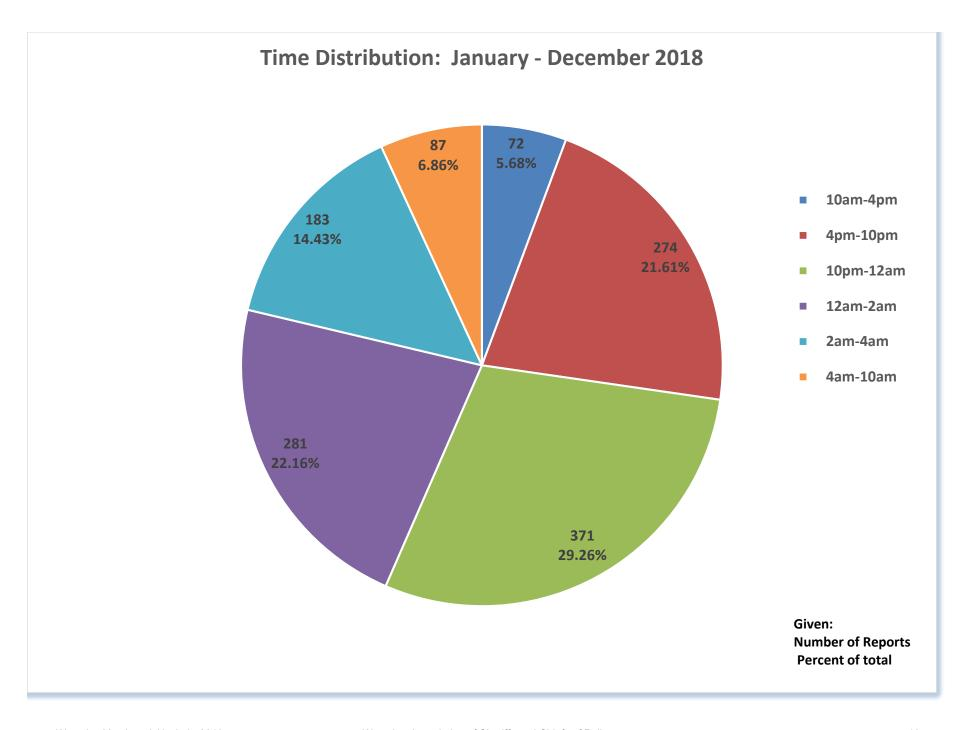
January - December													
													Totals
	Jan.	Feb.	Mar.	Apr.	May	Jun.	July	Aug.	Sept.	Oct.	Nov.	Dec.	& Ave.
Total Arrests	99	82	100	70	102	72	227	119	135	85	79	100	1270
Over 21	2	3	0	3	16	4	30	6	1	5	9	29	108
18-20	78	57	71	50	51	42	152	84	103	60	52	58	858
15-17	18	18	18	12	22	23	41	29	31	18	14	11	255
14 and Under	1	4	11	5	13	3	3	0	0	1	4	2	47
Age Unknown	0	0	0	0	0	0	1	0	0	1	0	0	2
Total Cite/Release	85	70	74	55	88	50	216	95	118	68	66	91	1076
Juvenile Cite/Release	17	21	26	16	33	24	43	26	29	18	16	13	282
Total Arrest/Custody	14	12	26	15	14	22	11	24	17	17	13	9	194
Juvenile Arrest/Custody	2	1	2	1	2	2	1	3	2	1	2	0	19
Day of Week													
Monday	3	5	16	7	1	11	11	10	6	8	4	5	87
Tuesday	6	4	6	10	9	5	12	12	14	4	4	14	100
Wednesday	30	7	8	3	9	6	19	6	3	6	0	11	108
Thursday	32	3	9	18	14	16	17	11	13	4	13	12	162
Friday	5	9	9	11	18	4	69	16	32	15	10	17	215
Saturday	18	28	30	13	23	20	70	35	39	22	31	25	354
Sunday	5	26	22	8	28	10	29	29	28	25	17	16	243
Time													
10am-4pm	2	3	15	6	10	3	1	5	10	4	9	4	72
4pm-10pm	7	22	12	9	23	12	87	16	17	14	13	42	274
10pm-12am	29	30	11	13	31	9	96	43	49	20	22	18	371
12am-2am	24	13	31	16	9	25	32	36	34	29	12	20	281
2am-4am	33	13	17	14	22	16	7	10	11	14	19	7	183
4am-10am	4	1	14	12	7	7	4	9	13	3	4	9	87
Age and Gender													
Female 14 and under	1	3	4	2	8	2	2	0	0	1	1	1	25
Female 15-17	6	8	11	7	11	8	26	13	11	9	7	6	123
Female 18-20	25	14	23	15	16	9	78	26	34	22	13	15	290
Female over 21	1	2	0	2	7	1	14	1	0	3	4	19	54
Female no age	0	0	0	0	0	0	1	0	0	0	0	0	1
Male 14 and under	0	1	7	3	5	1	1	0	0	0	3	1	22
Male 15-17	12	10	7	5	11	15	15	16	20	9	7	5	132
Male 18-20	53	43	48	35	35	33	74	58	69	38	39	43	568
Male over 21	1	1	0	1	9	3	16	5	1	2	5	10	54
Male no age	0	0	0	0	0	0	0	0	0	1	0	0	1
MIP	91	66	92	57	76	56	170	98	126	74	68	61	1035
17 and Under	17	17	27	15	32	24	36	27	28	19	18	13	273
18-20	74	49	65	42	44	32	134	71	98	55	50	48	762
14 and Under	1	4	11	5	13	3	2	0	0	1	4	2	46
15-17	16	13	16	10	19	21	34	27	28	18	14	11	227
DUI	4	4	3	3	4	9	4	6	5	3	1	3	49
17 and Under	1	1	1	0	2	1	2	1	2	0	0	0	11
18-20	3	3	2	3	2	8	2	5	3	3	1	2	37
21 and Over	0	0	0	0	0	0	0	0	0	0	0	1	1
Open Container	1	2	2	2	2	2	5	3	0	1	0	0	20
Youthful Offender	5	12	12	7	14	8	4	5	5	4	6	5	87
Public Intoxication	2	1	3	1	3	1	5	4	2	3	2	2	29
17 and Under	2	0	0	1	0	0	1	0	0	0	0	0	4
18-20	0	1	3	0	3	1	1	3	2	3	1	2	20
21 and Over	0	0	0	0	0	0	3	1	0	0	1	0	5
14 and Under	0	0	0	0	0	0	0	0	0	0	0	0	0
15-17	2	0	0	1	0	0	1	0	0	0	0	0	4
Minor in Establishment	0	0	0	1	0	0	0	1	1	2	0	1	6
Furnish to Minor	0	4	2	3	8	6	19	9	1	1	6	17	76
Sell to Minor	1	1	0	0	8	0	7	2	0	5	2	20	46
False ID	4	3	7	3	1	1	6	3	2	1	3	2	36

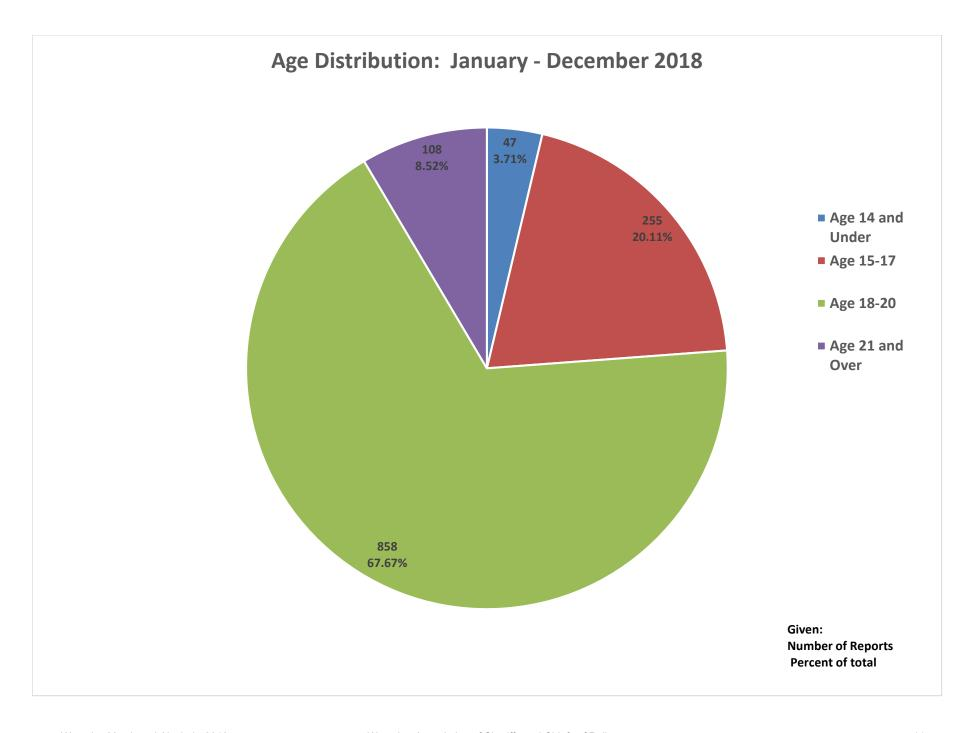
January - December													
													Totals
	Jan.	Feb.	Mar.	Apr.	May	Jun.	July	Aug.	Sept.	Oct.	Nov.	Dec.	& Ave.
BAC													
PBT	0.107	0.160	0.118	0.116	0.087	0.108	0.099	0.088	0.061	0.097	0.101	0.110	0.104
Intoximeter	0.000	0.169	0.186	0.060	0.153	0.069	0.080	0.045	0.000	0.105	0.000	0.133	0.083
Refused	1	15	6	5	2	2	8	6	22	9	13	8	97
Accident Related	0	0	0	0	0	0	0	0	0	0	0	0	0
Location of Offense													
Bar	3	2	3	1	8	0	1	4	3	6	1	20	52
Other	4	7	2	2	6	3	146	29	9	2	9	7	226
Park	0	0	3	0	1	0	2	1	0	0	1	0	8
Parking Lot	7	4	1	6	5	9	10	10	17	5	2	0	76
Residence	78	31	30	28	44	32	24	38	75	44	43	47	514
Restaurant	1	1	0	1	3	1	0	1	0	2	0	11	21
School	0	4	23	12	7	0	0	0	5	6	1	4	62
Street	5	27	31	8	20	15	34	32	20	13	16	3	224
Vehicle	1	6	6	11	2	8	6	2	4	7	4	5	62
Where Minor Obt. Alc.													
Bar	2	7	1	1	1	1	2	2	4	2	0	2	25
Home	5	2	3	5	6	3	5	8	11	2	2	3	55
Liquor Store	0	1	0	0	0	1	0	2	3	0	0	0	7
Party	34	27	8	12	25	17	7	36	77	38	31	15	327
Other Crimes Charged													
Felony	0	0	0	0	0	0	1	0	2	1	0	1	5
Misdemeanor	7	11	12	8	9	6	13	8	4	4	8	3	93
Assault	0	0	0	0	0	3	0	1	0	0	1	2	7
Resisting Arrest	0	0	0	0	1	0	1	1	1	2	0	0	6
Interference	1	2	2	1	1	0	4	2	3	5	2	0	23
Disturbance	1	0	0	0	0	0	0	1	1	0	1	0	4
Curfew	0	1	0	0	2	0	0	0	1	0	0	1	5
Possession of Controlled Substance	1	3	0	3	10	2	3	4	9	1	4	2	42

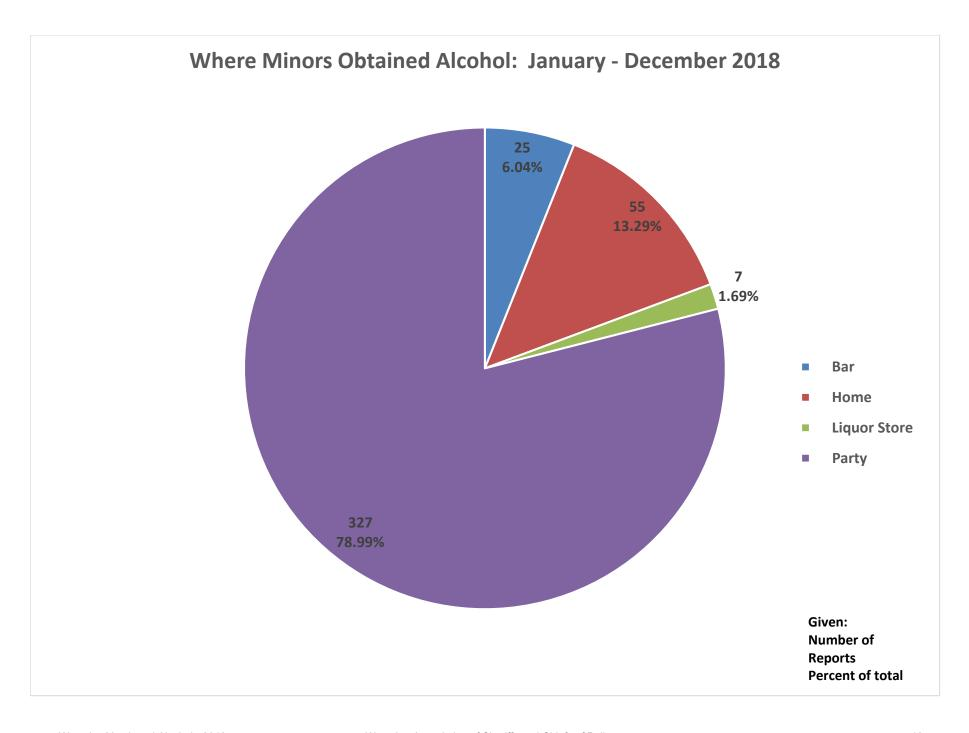


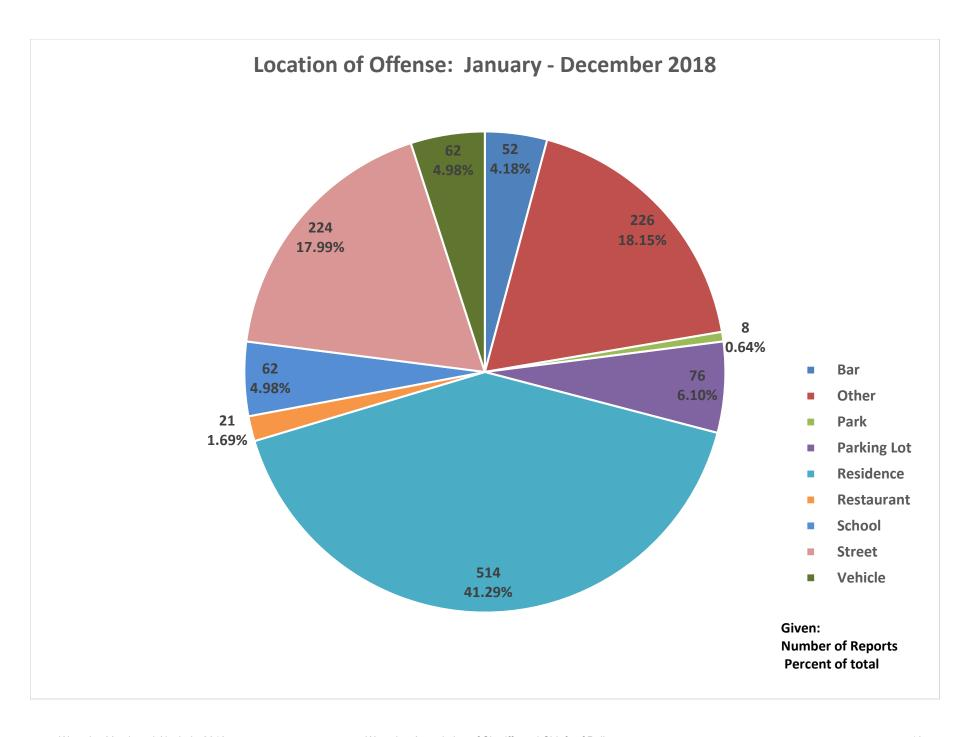


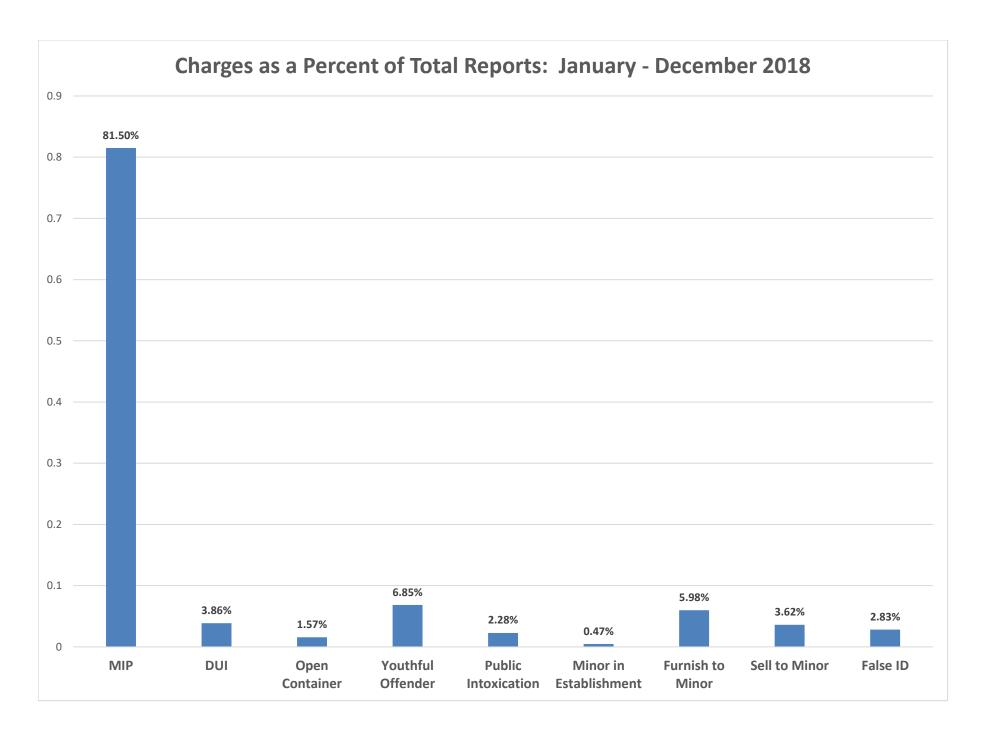












INDIVIDUAL COMMUNITY DATA

Law Enforcement agencies representing the following communities and counties submitted data relative to incidents in which law enforcement officers encountered youth who were in possession of, or who had been drinking alcohol during calendar year 2018. The data for each individual community is included in this section of the report.

- Casper
- ➢ Big Horn County
- Cheyenne
- Douglas
- Evanston
- ➢ Gillette
- Greybull
- ➢ Hot Springs County
- Jackson
- Kemmerer
- Lander
- > Laramie
- Laramie County
- ➤ Lincoln County
- Powell
- Rawlins
- Rock Springs
- > Sheridan
- > Teton County
- > Torrington
- Uinta County
- University of Wyoming

Big Horn County: January - Dec	ember 2018												
Jig Hom County Familiary Dec													Totals
	Jan.	Feb.	Mar.	Apr.	May	Jun.	July	Aug.	Sept.	Oct.	Nov.	Dec.	& Ave.
Total Arrests	0	0	0	0	4	1	0	0	0	0	0	5	10
Over 21	0	0	0	0	0	0	0	0	0	0	0	4	4
18-20	0	0	0	0	4	1	0	0	0	0	0	1	6
15-17	0	0	0	0	0	0	0	0	0	0	0	0	0
14 and Under	0	0	0	0	0	0	0	0	0	0	0	0	0
Age Unknown	0	0	0	0	0	0	0	0	0	0	0	0	0
Total Cite/Release Juvenile Cite/Release	0	0	0	0	0	0	0	0	0	0	0	5	10 0
Total Arrest/Custody	0	0	0	0	0	0	0	0	0	0	0	0	0
Juvenile Arrest/Custody	0	0	0	0	0	0	0	0	0	0	0	0	0
Day of Week	Ů	_	Ů		_						-		
Monday	0	0	0	0	0	0	0	0	0	0	0	0	0
Tuesday	0	0	0	0	0	0	0	0	0	0	0	0	0
Wednesday	0	0	0	0	0	0	0	0	0	0	0	0	0
Thursday	0	0	0	0	0	0	0	0	0	0	0	3	3
Friday	0	0	0	0	0	0	0	0	0	0	0	2	2
Saturday	0	0	0	0	4	1	0	0	0	0	0	0	5
Sunday	0	0	0	0	0	0	0	0	0	0	0	0	0
Time													
10am-4pm	0	0	0	0	1	0	0	0	0	0	0	0	1
4pm-10pm	0	0	0	0	0	1	0	0	0	0	0	3	4
10pm-12am	0	0	0	0	3	0	0	0	0	0	0	2	5
12am-2am	0	0	0	0	0	0	0	0	0	0	0	0	0
2am-4am	0	0	0	0	0	0	0	0	0	0	0	0	0
4am-10am	0	0	0	0	0	0	U	0	U	0	0	0	0
Age and Gender Female 14 and under	0	0	0	0	0	0	0	0	0	0	0	0	0
Female 14 and under Female 15-17	0	0	0	0	0	0	0	0	0	0	0	0	0
Female 15-17 Female 18-20	0	0	0	0	0	0	0	0	0	0	0	0	0
Female 16-20 Female over 21	0	0	0	0	0	0	0	0	0	0	0	3	3
Female no age	0	0	0	0	0	0	0	0	0	0	0	0	0
Male 14 and under	0	0	0	0	0	0	0	0	0	0	0	0	0
Male 15-17	0	0	0	0	0	0	0	0	0	0	0	0	0
Male 18-20	0	0	0	0	4	1	0	0	0	0	0	1	6
Male over 21	0	0	0	0	0	0	0	0	0	0	0	1	1
Male no age	0	0	0	0	0	0	0	0	0	0	0	0	0
MIP	0	0	0	0	4	1	0	0	0	0	0	1	6
17 and Under	0	0	0	0	0	0	0	0	0	0	0	0	0
18-20	0	0	0	0	4	1	0	0	0	0	0	1	6
14 and Under	0	0	0	0	0	0	0	0	0	0	0	0	0
15-17	0	0	0	0	0	0	0	0	0	0	0	0	0
DUI	0	0	0	0	0	0	0	0	0	0	0	0	0
17 and Under	0	0	0	0	0	0	0	0	0	0	0	0	0
18-20	0	0	0	0	0	0	0	0	0	0	0	0	0
21 and Over	0	0	0	0	0	0	0	0	0	0	0	0	0
Open Container	0	0	0	0	0	0	0	0	0	0	0	0	0
Youthful Offender Public Intoxication	0	0	0	0	0	0	0	0	0	0	0	0	0
17 and Under	0	0	0	0	0	0	0	0	0	0	0	0	0
18-20	0	0	0	0	0	0	0	0	0	0	0	0	0
21 and Over	0	0	0	0	0	0	0	0	0	0	0	0	0
14 and Under	0	0	0	0	0	0	0	0	0	0	0	0	0
15-17	0	0	0	0	0	0	0	0	0	0	0	0	0
Minor in Establishment	0	0	0	0	0	0	0	0	0	0	0	1	1
Furnish to Minor	0	0	0	0	0	0	0	0	0	0	0	1	1
Sell to Minor	0	0	0	0	0	0	0	0	0	0	0	4	4
False ID	0	0	0	0	0	0	0	0	0	0	0	0	0
BAC													
PBT	0	0	0	0	0	0	0	0	0	0	0	0	0.000
Intoximeter	0	0	0	0	0	0.016	0	0	0	0	0	0	0.016
Refused Accident Related	0	0	0	0	0	0	0	0	0	0	0	0	0
Accident Related Location of Offense	U	U	U	U	U	U	U	U	U	U	U	U	U
Bar	0	0	0	0	0	0	0	0	0	0	0	3	3
Other	0	0	0	0	0	0	0	0	0	0	0	1	1
Park	0	0	0	0	0	0	0	0	0	0	0	0	0
Parking Lot	0	0	0	0	0	0	0	0	0	0	0	0	0
Residence	0	0	0	0	4	0	0	0	0	0	0	0	4
Restaurant	0	0	0	0	0	0	0	0	0	0	0	1	1
School	0	0	0	0	0	0	0	0	0	0	0	0	0
Street	0	0	0	0	0	0	0	0	0	0	0	0	0
Vehicle	0	0	0	0	0	0	0	0	0	0	0	0	0
Where Minor Obt. Alc.													
Bar	0	0	0	0	0	0	0	0	0	0	0	2	2
Home	0	0	0	0	1	0	0	0	0	0	0	0	1
Liquor Store	0	0	0	0	0	0	0	0	0	0	0	0	0
Party	0	0	0	0	3	0	0	0	0	0	0	0	3
Other Crimes Charged		<u> </u>		_	-	_		_	_		_	_	
Felony	0	0	0	0	0	0	0	0	0	0	0	0	0
Misdemeanor	0	0	0	0	0	0	0	0	0	0	0	0	0
Assault	0	0	0	0	0	0	0	0	0	0	0	0	0
Resisting Arrest	0	0	0	0	0	0	0	0	0	0	0	0	0
Interference	0	0	0	0	0	0	0	0	0	0	0	0	0
Disturbance Curfew	0	0	0	0	0	0	0	0	0	0	0	0	0
	U	U											
Possession of Controlled Substance	0	0	0	0	0	0	0	0	0	0	0	0	0

Carbon County: January - Dece	mber 2018												
and a county samuely seed													Totals
	Jan.	Feb.	Mar.	Apr.	May	Jun.	July	Aug.	Sept.	Oct.	Nov.	Dec.	& Ave.
Total Arrests	0	0	0	0	0	1	1	0	0	0	0	0	2
Over 21 18-20	0	0	0	0	0	0	0	0	0	0	0	0	2
15-17	0	0	0	0	0	0	0	0	0	0	0	0	0
14 and Under	0	0	0	0	0	0	0	0	0	0	0	0	0
Age Unknown	0	0	0	0	0	0	0	0	0	0	0	0	0
Total Cite/Release	0	0	0	0	0	0	0	0	0	0	0	0	0
Juvenile Cite/Release	0	0	0	0	0	0	0	0	0	0	0	0	0
Total Arrest/Custody Juvenile Arrest/Custody	0	0	0	0	0	0	0	0	0	0	0	0	0
Day of Week	- 0	U	U	U	U	U	U	U	U	U	U	U	
Monday	0	0	0	0	0	1	0	0	0	0	0	0	1
Tuesday	0	0	0	0	0	0	0	0	0	0	0	0	0
Wednesday	0	0	0	0	0	0	0	0	0	0	0	0	0
Thursday	0	0	0	0	0	0	1	0	0	0	0	0	1
Friday Saturday	0	0	0	0	0	0	0	0	0	0	0	0	0
Sunday	0	0	0	0	0	0	0	0	0	0	0	0	0
Time								-		-			
10am-4pm	0	0	0	0	0	1	0	0	0	0	0	0	1
4pm-10pm	0	0	0	0	0	0	0	0	0	0	0	0	0
10pm-12am	0	0	0	0	0	0	0	0	0	0	0	0	0
12am-2am 2am-4am	0	0	0	0	0	0	0	0	0	0	0	0	0
4am-10am	0	0	0	0	0	0	0	0	0	0	0	0	0
Age and Gender													
Female 14 and under	0	0	0	0	0	0	0	0	0	0	0	0	0
Female 15-17	0	0	0	0	0	0	0	0	0	0	0	0	0
Female 18-20	0	0	0	0	0	0	0	0	0	0	0	0	0
Female over 21 Female no age	0	0	0	0	0	0	0	0	0	0	0	0	0
Male 14 and under	0	0	0	0	0	0	0	0	0	0	0	0	0
Male 15-17	0	0	0	0	0	0	0	0	0	0	0	0	0
Male 18-20	0	0	0	0	0	1	1	0	0	0	0	0	2
Male over 21	0	0	0	0	0	0	0	0	0	0	0	0	0
Male no age	0	0	0	0	0	0	0	0	0	0	0	0	0
MIP 17 and Under	0	0	0	0	0	0	0	0	0	0	0	0	0
18-20	0	0	0	0	0	0	0	0	0	0	0	0	0
14 and Under	0	0	0	0	0	0	0	0	0	0	0	0	0
15-17	0	0	0	0	0	0	0	0	0	0	0	0	0
DUI	0	0	0	0	0	1	1	0	0	0	0	0	2
17 and Under	0	0	0	0	0	0	0	0	0	0	0	0	0
18-20 21 and Over	0	0	0	0	0	0	0	0	0	0	0	0	0
Open Container	0	0	0	0	0	1	0	0	0	0	0	0	1
Youthful Offender	0	0	0	0	0	0	0	0	0	0	0	0	0
Public Intoxication	0	0	0	0	0	0	0	0	0	0	0	0	0
17 and Under	0	0	0	0	0	0	0	0	0	0	0	0	0
18-20	0	0	0	0	0	0	0	0	0	0	0	0	0
21 and Over 14 and Under	0	0	0	0	0	0	0	0	0	0	0	0	0
15-17	0	0	0	0	0	0	0	0	0	0	0	0	0
Minor in Establishment	0	0	0	0	0	0	0	0	0	0	0	0	0
Furnish to Minor	0	0	0	0	0	0	0	0	0	0	0	0	0
Sell to Minor	0	0	0	0	0	0	0	0	0	0	0	0	0
False ID	0	0	0	0	0	0	0	0	0	0	0	0	0
PBT	0	0	0	0	0	0.245	0	0	0	0	0	0	0.245
Intoximeter	0	0	0	0	0	0.245	0	0	0	0	0	0	0.245
Refused	0	0	0	0	0	0	0	0	0	0	0	0	0
Accident Related	0	0	0	0	0	0	0	0	0	0	0	0	0
Location of Offense													
Bar	0	0	0	0	0	0	0	0	0	0	0	0	0
Other Park	0	0	0	0	0	0	0	0	0	0	0	0	0
Park Parking Lot	0	0	0	0	0	0	0	0	0	0	0	0	0
Residence	0	0	0	0	0	0	0	0	0	0	0	0	0
Restaurant	0	0	0	0	0	0	0	0	0	0	0	0	0
School	0	0	0	0	0	0	0	0	0	0	0	0	0
Street	0	0	0	0	0	0	0	0	0	0	0	0	0
Vehicle Where Minor Obt. Alc.	0	0	0	0	0	0	0	0	0	0	0	0	0
Bar	0	0	0	0	0	0	0	0	0	0	0	0	0
Home	0	0	0	0	0	0	0	0	0	0	0	0	0
Liquor Store	0	0	0	0	0	1	0	0	0	0	0	0	1
Party	0	0	0	0	0	0	0	0	0	0	0	0	0
Other Crimes Charged			_	_	_	_		_	_		_	_	
Felony	0	0	0	0	0	0	0	0	0	0	0	0	0
Misdemeanor Assault	0	0	0	0	0	0	0	0	0	0	0	0	0
Resisting Arrest	0	0	0	0	0	0	0	0	0	0	0	0	0
Interference	0	0	0	0	0	0	0	0	0	0	0	0	0
Disturbance	0	0	0	0	0	0	0	0	0	0	0	0	0
Curfew	0	0	0	0	0	0	0	0	0	0	0	0	0
Possession of Controlled Substance	0	0	0	0	0	0	0	0	0	0	0	0	0

Casper: January - December 20	18												
cuspensanian, pecenser 20													Totals
	Jan.	Feb.	Mar.	Apr.	May	Jun.	July	Aug.	Sept.	Oct.	Nov.	Dec.	& Ave.
Total Arrests	14	10	8	7	13	3	1	9	4	3	6	3	81
Over 21	1	0	0	0	0	0	0	0	1	0	0	0	2
18-20 15-17	8	3 6	1	3 4	1 4	0 2	0	4 5	1	3 0	2	0	28 31
14 and Under	1	1	6	0	8	1	0	0	0	0	2	1	20
Age Unknown	0	0	0	0	0	0	0	0	0	0	0	0	0
Total Cite/Release	14	9	6	5	12	3	1	6	3	3	3	2	67
Juvenile Cite/Release	5	6	6	4	11	3	1	5	2	0	3	1	47
Total Arrest/Custody	0	1	2	2	1	0	0	3	1	0	3	1	14
Juvenile Arrest/Custody	0	1	1	0	1	0	0	0	0	0	1	0	4
Day of Week													
Monday	0	1	6	3	0	2	0	0	0	0	1	0	13
Tuesday	2	0	0	0	2	0	1	1	1	0	0	0	7
Wednesday	0	0	1	0	2	1	0	0	0	2	0	0	6
Thursday Friday	3	6	0	0 2	2	0	0	1	2	0	1	1	5 19
Saturday	9	1	1	0	2	0	0	1	0	0	0	1	15
Sunday	0	2	0	2	4	0	0	5	0	0	3	0	16
Time													
10am-4pm	1	0	0	0	7	0	0	0	0	0	1	0	9
4pm-10pm	1	1	0	2	2	2	0	1	3	0	1	1	14
10pm-12am	4	7	1	1	0	0	1	2	0	3	0	0	19
12am-2am	8	2	1	0	0	1	0	6	0	0	0	0	18
2am-4am	0	0	0	2	2	0	0	0	0	0	1	0	5
4am-10am	0	0	6	2	2	0	0	0	0	0	3	2	15
Age and Gender				_	_			^				4	
Female 14 and under	0	3	1	3	6	0	0	0 2	0	0	0	0	9
Female 15-17 Female 18-20	2	3	0	0	0	0	0	1	0	3	0	1	10
Female 18-20 Female over 21	0	0	0	0	0	0	0	0	0	0	0	0	0
Female no age	0	0	0	0	0	0	0	0	0	0	0	0	0
Male 14 and under	0	1	5	0	2	1	0	0	0	0	2	0	11
Male 15-17	4	3	0	1	1	1	1	3	2	0	1	0	17
Male 18-20	6	0	1	3	1	0	0	3	1	0	2	1	18
Male over 21	1	0	0	0	0	0	0	0	1	0	0	0	2
Male no age	0	0	0	0	0	0	0	0	0	0	0	0	0
MIP	13	9	8	7	13	3	1	7	3	3	6	2	75
17 and Under	5	7	7	4	12	3	1	5	2	0	4	1	51
18-20	8	2	1	3	1	0	0	2	1	3	2	1	24 20
14 and Under 15-17	4	6	6 1	0 4	8 4	2	0	5	0 2	0	2	0	31
DUI	0	1	0	0	0	1	0	2	0	0	0	1	5
17 and Under	0	0	0	0	0	1	0	0	0	0	0	0	1
18-20	0	1	0	0	0	0	0	2	0	0	0	1	4
21 and Over	0	0	0	0	0	0	0	0	0	0	0	0	0
Open Container	0	1	0	1	0	0	0	0	0	0	0	0	2
Youthful Offender	5	9	8	5	12	3	1	5	3	3	6	3	63
Public Intoxication	2	0	0	0	0	0	1	0	0	0	0	0	3
17 and Under	2	0	0	0	0	0	1	0	0	0	0	0	3
18-20	0	0	0	0	0	0	0	0	0	0	0	0	0
21 and Over 14 and Under	0	0	0	0	0	0	0	0	0	0	0	0	0
15-17	2	0	0	0	0	0	1	0	0	0	0	0	3
Minor in Establishment	0	0	0	0	0	0	0	0	0	0	0	0	0
Furnish to Minor	0	0	0	0	0	0	0	0	1	0	0	0	1
Sell to Minor	1	1	0	0	0	0	0	0	0	0	0	0	2
False ID	0	0	0	0	0	0	0	0	0	0	0	0	0
BAC													
PBT	0.094	0.060	0.041	0.154	0.068	0.125	0.082	0.082	0	0	0.075	0.170	0.095
Intoximeter	0	0	0	0	0	0	0	0	0	0	0	0	0.000
Refused	0	0	1	0	1	0	0	0	0	0	1	0	3
Accident Related Location of Offense	0	0	0	0	0	0	0	0	0	0	0	0	0
Bar	0	1	0	0	0	0	0	1	0	0	0	0	2
Other	1	0	0	0	0	0	0	1	0	0	0	0	2
Park	0	0	0	0	1	0	0	0	0	0	0	0	1
Parking Lot	0	0	0	2	1	0	0	0	0	0	1	0	4
Residence	12	0	2	1	5	2	0	5	1	0	2	1	31
Restaurant	1	0	0	1	0	0	0	0	0	0	0	0	2
School	0	0	6	2	4	0	0	0	2	0	0	1	15
Street	0	9	0	1	1	1	1	2	1	3	2	1	22
Vehicle	0	0	0	0	0	0	0	0	0	0	0	0	0
Where Minor Obt. Alc.	0		0	0	0	0	0	1	0	0	0	0	1
Bar Home	0	0	0	0	0	0 2	0	0	0	0	2	0	5
Liquor Store	0	0	0	0	0	0	0	0	1	0	0	0	1
Party	0	0	0	0	0	0	0	0	0	0	0	0	0
Other Crimes Charged	. ,		,		Ť					. ,			
Felony	0	0	0	0	0	0	0	0	1	0	0	0	1
Misdemeanor	0	0	0	0	0	0	0	3	0	1	3	0	7
Assault	0	0	0	0	0	0	0	0	0	0	0	0	0
Resisting Arrest	0	0	0	0	0	0	0	0	0	0	0	0	0
Interference	0	1	0	0	0	0	0	0	1	0	0	0	2
Disturbance	0	0	0	0	0	0	0	0	0	0	1	0	1
Curfew	0	0	0	0	0	0	0	0	0	0	0	0	0
Possession of Controlled Substance	0	1	0	0	4	0	0	0	1	0	0	0	6

	Cheyenne: January - December	r 2018												
Set Set	oneyemersandary becomes													Totals
Decomposition Decompositio		Jan.	Feb.	Mar.	Apr.	May	Jun.	July	Aug.	Sept.	Oct.	Nov.	Dec.	& Ave.
1920														
15-77 0														
Start Star														
Appendix Part Par														
Treatment Providences 0														
	-													
Manufact Manufact														
Appendix perspectation 0														
Part														
Montey			_		_	_			Ů			-		
Tecopy		0	1	0	0	0	0	6	2	0	1	1	0	11
Transfury	Tuesday	0	0	0	0	0	0	1	1	0	2	0	0	4
Fastery	Wednesday	0	1	0	0	1	0	11	0	0	0	0	0	13
Sendoy	Thursday		0	1	0	0	1	9		0	2	0	0	14
Strong														
Time														
Max-Spiral		0	0	0	0	1	0	10	0	0	0	0	0	11
Separation O					_									
Section Color Co														
Semi-chies 0 2 0 0 0 0 0 0 0 0														
Sem-sem														
Age-106m Color C														
Age and Confering														
Femore 14-77 0 0 0 0 0 0 0 0 0		Ť	l	, ,		l			,		-			-
Femore 16-77		0	0	0	0	0	0	0	0	0	1	0	0	1
Female 18-92														
Femene age	Female 18-20		0	0	0	0	0	56	0	0		0		56
Mee 14 and unifier 0 0 0 0 0 0 0 0 0 0 0 0 0 0 0 0 0 0 0						l								
Make 15-17														
Make 1-80														
Make over 2T														
Mailer 0														
MIP														
17 and Under														
18-20														
Hand Under														
15-17														
Description														
18-20														
21 and Over	17 and Under	0	0	0	0	0	0	0	0	0	0	0	0	0
Den Container	18-20	0	1	0	0	0	0	0	0	0	0	0	0	1
Youthful offender	21 and Over	0		0	0	0	0	0		0	0	0	0	0
Public Introductation 0			1		0							0		1
17 and Under														
18-20			l			l								
21 and Over														
14 and Under														
15-17														
Minor in Stablishment														
Furnish to Milmor 0 0 0 0 0 0 0 0 0 0 0 0 0 0 0 0 0 0 0														
Sell to Millor False ID O O O O O O O O O O O O O														
False ID			l			l								
BAC														
PBT														
Refused 0 0 0 0 0 0 0 0 0 0 0 0 0 0 0 0 0 0 0		0	0.151	0.037	0	0	0.084	0.103	0.160	0.031	0.104	0	0	0.096
Accident Related 0 0 0 0 0 0 0 0 0 0 0 0 0 0 0 0 0 0 0														
Location of Offense														
Bar		0	0	0	0	0	0	0	0	0	0	0	0	0
Other 0 0 0 2 0 134 0 0 0 0 136 Park 0 1 0 0 0 0 1 Residence 0 0 0 0 0 0 0 1 0 0 0 1 Residence 0 0 0 0 0 0 0 1 1 0 0 6 Residence 0 0 0 0 0 0 0 1 1 0 0 1 1 0 0 0 0 0 1 1 0 0 0 0 0 0 0 0 0 0 0		_			_				-				-	
Park 0 0 0 0 0 0 1 0 0 0 0 1 Parking Lot 0 1 0 0 0 1 0 0 0 1 0 0 0 1 0 0 0 0 1 1 0 0 0 0 1 1 0 0 0 0 0 0 0 0 0 0 0 0 0 0 0 0 0														
Parking Lot 0 0 0 0 0 0 0 0 0 0 0 0 1 0 0 0 0 1 1 0 0 0 1 1 0 0 0 1 1 0 0 1 1 0 0 1 1 0 0 1 1 0 0 1 1 0 0 1 1 0 0 1 1 0 0 1 1 0 0 1 1 0 0 1 1 0 0 0 1 1 0 0 0 0 1 1 0 0 0 0 1 0 <th< td=""><td></td><td></td><td></td><td></td><td></td><td></td><td></td><td></td><td></td><td></td><td></td><td></td><td></td><td></td></th<>														
Residence 0 0 0 0 0 1 3 0 1 1 0 6 Restaurant 0 0 0 0 0 0 0 0 0 0 0 0 0 0 0 0 1 0 0 0 1 0 0 1 0 0 1 0 0 0 1 0 0 0 1 0 0 0 0 1 0 0 0 0 0 1 0														
Restaurant 0 0 0 0 0 0 0 0 0 0 0 1 0 0 1 School 0 0 0 0 0 0 0 1 5 0 0 12 Street 0 2 0 0 0 1 0 0 0 1 0 4														
School 0 4 2 0 0 0 1 5 0 0 12 Street 0 2 0 0 0 1 0 0 0 1 0 4 Vehicle 0 0 3 0 0 1 1 0 0 0 0 4 Where Minor Obt. Alc. 1 0														
Street 0 2 0 0 0 1 0 0 0 1 0 0 1 0 4 Vehicle 0 0 3 0 0 1 1 0 0 0 0 0 5 Where Minor Obt. Alc. Image: Control of the Control														
Vehicle 0 0 3 0 0 1 1 0 0 0 0 5 Where Minor Obt. Alc. Company of the Minor Obt. Alc. </td <td></td>														
Where Minor Obt. Alc. Image: Control of the Control of t														
Home 0 0 0 0 0 0 0 0 0 0 0 0 0 0 0 0 0 0 0														
Liquor Store 0 <t< td=""><td></td><td></td><td></td><td></td><td></td><td></td><td></td><td></td><td></td><td></td><td></td><td></td><td></td><td></td></t<>														
Party 0 <td></td>														
Other Crimes Charged Image: Charged of the Crimes Charged of the Crimes Charged of the Crimes Charged or Crimes Char														
Felony 0 <td></td> <td>0</td>		0	0	0	0	0	0	0	0	0	0	0	0	0
Misdemeanor 0 1 1 0 1 0 4 1 0 0 0 0 8 Assault 0				_	_		_		-	_		_	•	_
Assault 0 </td <td></td> <td></td> <td>l</td> <td></td> <td></td> <td>l</td> <td></td> <td></td> <td></td> <td></td> <td></td> <td></td> <td></td> <td></td>			l			l								
Resisting Arrest 0														
Interference 0 0 0 0 0 2 0 0 0 0 2 Disturbance 0														
Disturbance 0 <th< td=""><td></td><td></td><td></td><td></td><td></td><td></td><td></td><td></td><td></td><td></td><td></td><td></td><td></td><td></td></th<>														
Curfew 0 0 0 0 0 0 0 0 0 0 0 0 0 0 0 0 0 0 0														
	Possession of Controlled Substance	0	0	0	0	0	1	0	0	0	0	1	0	2

Douglas: January - December 2	018												
													Totals
	Jan.	Feb.	Mar.	Apr.	May	Jun.	July	Aug.	Sept.	Oct.	Nov.	Dec.	& Ave.
Total Arrests	0	1	0	1	2	0	2	4	2	1	4	2	19
Over 21	0	0	0	0	2	0	0	2	0	1	1	2	8
18-20 15-17	0	0	0	0	0	0	0	1 1	0	0	1	0	6
14 and Under	0	0	0	1	0	0	0	0	0	0	1	0	2
Age Unknown	0	0	0	0	0	0	0	0	0	0	0	0	0
Total Cite/Release	0	1	0	1	2	0	2	3	1	1	4	2	17
Juvenile Cite/Release	0	1	0	1	0	0	0	0	0	0	2	0	4
Total Arrest/Custody	0	0	0	0	0	0	0	1	1	0	0	0	2
Juvenile Arrest/Custody	0	0	0	0	0	0	0	1	0	0	0	0	1
Day of Week Monday	0	1	0	0	0	0	0	0	0	1	0	2	4
Tuesday	0	0	0	0	0	0	0	0	0	0	0	0	0
Wednesday	0	0	0	0	0	0	0	0	1	0	0	0	1
Thursday	0	0	0	0	0	0	0	0	0	0	0	0	0
Friday	0	0	0	1	0	0	0	2	0	0	0	0	3
Saturday	0	0	0	0	2	0	2	0	0	0	4	0	8
Sunday Time	0	0	0	0	0	0	0	2	1	0	0	0	3
10am-4pm	0	0	0	0	0	0	0	0	0	0	0	0	0
4pm-10pm	0	0	0	0	2	0	0	2	1	1	0	2	8
10pm-12am	0	0	0	0	0	0	1	0	0	0	4	0	5
12am-2am	0	1	0	0	0	0	1	1	1	0	0	0	4
2am-4am	0	0	0	0	0	0	0	0	0	0	0	0	0
4am-10am	0	0	0	1	0	0	0	1	0	0	0	0	2
Age and Gender	_		^	1		_		_	_		1	_	-
Female 14 and under Female 15-17	0	0	0	0	0	0	0	0	0	0	0	0	0
Female 18-20	0	0	0	0	0	0	0	1	1	0	0	0	2
Female over 21	0	0	0	0	2	0	0	1	0	1	1	2	7
Female no age	0	0	0	0	0	0	0	0	0	0	0	0	0
Male 14 and under	0	0	0	0	0	0	0	0	0	0	0	0	0
Male 15-17	0	1	0	0	0	0	0	1	0	0	1	0	3
Male 18-20	0	0	0	0	0	0	2	0	1	0	1	0	4
Male over 21 Male no age	0	0	0	0	0	0	0	0	0	0	0	0	0
MIP	0	0	0	1	0	0	2	2	1	0	3	0	9
17 and Under	0	0	0	1	0	0	0	1	0	0	2	0	4
18-20	0	0	0	0	0	0	2	1	1	0	1	0	5
14 and Under	0	0	0	1	0	0	0	0	0	0	1	0	2
15-17	0	0	0	0	0	0	0	1	0	0	1	0	2
DUI	0	0	0	0	0	0	0	0	0	0	0	0	0
17 and Under 18-20	0	0	0	0	0	0	0	0	0	0	0	0	0
21 and Over	0	0	0	0	0	0	0	0	0	0	0	0	0
Open Container	0	0	0	0	0	0	0	0	0	0	0	0	0
Youthful Offender	0	1	0	0	0	0	0	0	1	0	0	0	2
Public Intoxication	0	0	0	0	0	0	0	0	0	0	0	0	0
17 and Under	0	0	0	0	0	0	0	0	0	0	0	0	0
18-20 21 and Over	0	0	0	0	0	0	0	0	0	0	0	0	0
14 and Under	0	0	0	0	0	0	0	0	0	0	0	0	0
15-17	0	0	0	0	0	0	0	0	0	0	0	0	0
Minor in Establishment	0	0	0	0	0	0	0	0	0	0	0	0	0
Furnish to Minor	0	0	0	0	0	0	0	0	0	0	1	0	1
Sell to Minor	0	0	0	0	2	0	0	2	0	1	0	2	7
False ID	0	0	0	0	0	0	0	0	0	0	0	0	0
PBT	0	0	0	0	0	0	0	0.041	0	0	0.077	0	0.059
Intoximeter	0	0	0	0	0	0	0	0.041	0	0	0.077	0	0.000
Refused	0	0	0	0	0	0	2	0	1	0	0	0	3
Accident Related	0	0	0	0	0	0	0	0	0	0	0	0	0
Location of Offense													
Bar	0	0	0	0	1	0	0	1	0	0	0	2	4
Other	0	0	0	0	0	0	0	0	0	0	0	0	0
Park Parking Lot	0	0	0	0	0	0	0	0	0	0	0	0	0
Residence	0	0	0	0	0	0	0	0	0	0	0	0	0
Restaurant	0	0	0	0	1	0	0	1	0	1	0	0	3
School	0	0	0	1	0	0	0	0	0	0	0	0	1
Street	0	0	0	0	0	0	2	2	2	0	4	0	10
Vehicle	0	1	0	0	0	0	0	0	0	0	0	0	1
Where Minor Obt. Alc.	_		^	_		_		_	_		_		
Bar Home	0	0	0	0	0	0	0	0	0	0	0	0	3
Liquor Store	0	0	0	0	0	0	0	0	0	0	0	0	0
Party	0	0	0	0	0	0	0	0	0	0	0	0	0
Other Crimes Charged	-		-	-			_			_	-	-	
Felony	0	0	0	0	0	0	0	0	0	0	0	0	0
Misdemeanor	0	0	0	0	0	0	0	0	0	0	0	0	0
Assault	0	0	0	0	0	0	0	0	0	0	0	0	0
Resisting Arrest	0	0	0	0	0	0	0	0	0	0	0	0	0
Interference Disturbance	0	0	0	0	0	0	0	0	0	0	0	0	0
Curfew	0	0	0	0	0	0	0	0	0	0	0	0	0
Possession of Controlled Substance	0	0	0	0	0	0	0	0	0	0	0	0	0

Evanston: January - December 2	2018												
Evalision: Junuary December 2	2010												Totals
	Jan.	Feb.	Mar.	Apr.	May	Jun.	July	Aug.	Sept.	Oct.	Nov.	Dec.	& Ave.
Total Arrests	3	0	9	0	11	2	0	7	4	3	5	0	7
Over 21 18-20	3	0	0	0	6	2	0	6	2	0 2	3 2	0	27
15-17	0	0	5	0	1	0	0	1	2	1	0	0	10
14 and Under	0	0	0	0	0	0	0	0	0	0	0	0	0
Age Unknown	0	0	0	0	0	0	0	0	0	0	0	0	0
Total Cite/Release	0	0	7 5	0	10 1	0	0	5	3 2	2 1	3	0	32 9
Juvenile Cite/Release Total Arrest/Custody	2	0	2	0	1	1	0	2	1	1	2	0	12
Juvenile Arrest/Custody	0	0	0	0	0	0	0	1	0	0	0	0	1
Day of Week													
Monday	2	0	0	0	0	0	0	0	0	1	0	0	3
Tuesday	0	0	0	0	3	0	0	3	0	0	0	0	8
Wednesday Thursday	0	0	2	0	3	0	0	1	0	0	0	0	4
Friday	0	0	0	0	0	1	0	0	3	0	3	0	7
Saturday	1	0	0	0	0	1	0	0	1	0	0	0	3
Sunday	0	0	4	0	4	0	0	1	0	2	0	0	11
Time	0	0	2		1	0	0	0	0		0	0	4
10am-4pm 4pm-10pm	0	0	3	0	6	0	0	0	0	0	0 2	0	10
10pm-12am	1	0	1	0	4	0	0	0	0	3	3	0	12
12am-2am	0	0	5	0	0	2	0	5	0	0	0	0	12
2am-4am	2	0	0	0	0	0	0	1	0	0	0	0	3
4am-10am	0	0	0	0	0	0	0	0	3	0	0	0	3
Age and Gender Female 14 and under	0	0	0	0	0	0	0	0	0	0	0	0	0
Female 14 and under Female 15-17	0	0	4	0	0	0	0	1	0	1	0	0	6
Female 18-20	2	0	2	0	3	2	0	4	1	2	2	0	18
Female over 21	0	0	0	0	3	0	0	0	0	0	2	0	5
Female no age	0	0	0	0	0	0	0	0	0	0	0	0	0
Male 14 and under Male 15-17	0	0	0	0	0	0	0	0	0 2	0	0	0	0 4
Male 18-20	1	0	2	0	3	0	0	2	1	0	0	0	9
Male over 21	0	0	0	0	1	0	0	0	0	0	1	0	2
Male no age	0	0	0	0	0	0	0	0	0	0	0	0	0
MIP	3	0	8	0	7	1	0	7	4	3	2	0	35
17 and Under 18-20	3	0	4	0	6	0 1	0	6	2	2	0 2	0	9 26
14 and Under	0	0	0	0	0	0	0	0	0	0	0	0	0
15-17	0	0	4	0	1	0	0	1	2	1	0	0	9
DUI	1	0	1	0	0	1	0	1	1	0	0	0	5
17 and Under	0	0	1	0	0	0	0	0	0	0	0	0	1
18-20	1	0	0	0	0	1	0	1	1	0	0	0	4
21 and Over Open Container	0	0	0	0	0	0	0	0	0	0	0	0	0
Youthful Offender	0	0	0	0	0	1	0	0	0	0	0	0	1
Public Intoxication	0	0	0	0	0	0	0	0	0	0	0	0	0
17 and Under	0	0	0	0	0	0	0	0	0	0	0	0	0
18-20 21 and Over	0	0	0	0	0	0	0	0	0	0	0	0	0
14 and Under	0	0	0	0	0	0	0	0	0	0	0	0	0
15-17	0	0	0	0	0	0	0	0	0	0	0	0	0
Minor in Establishment	0	0	0	0	0	0	0	0	0	0	0	0	0
Furnish to Minor	0	0	0	0	4	0	0	3	0	0	1	0	8
Sell to Minor	0	0	0	0	0	0	0	0	0	0	2	0	2
False ID BAC	0	0	0	0	0	0	0	0	0	0	0	0	0
PBT	0.070	0	0.118	0	0.098	0.300	0	0.090	0.095	0.143	0	0	0.130
Intoximeter	0	0	0	0	0	0.099	0	0.060	0	0	0	0	0.080
Refused	1	0	0	0	0	0	0	0	0	0	2	0	3
Accident Related Location of Offense	0	0	0	0	0	0	0	0	0	0	0	0	0
Bar	0	0	0	0	5	0	0	0	0	0	1	0	6
Other	0	0	0	0	2	0	0	3	0	0	1	0	6
Park	0	0	3	0	0	0	0	0	0	0	0	0	3
Parking Lot	0	0	1	0	1	0	0	0	0	2	0	0	4
Residence	1	0	0	0	2	0	0	3	3	1	3	0	13
Restaurant School	0	0	0 2	0	0	0	0	0	0	0	0	0	3
Street	2	0	3	0	0	1	0	1	1	0	0	0	8
Vehicle	0	0	0	0	0	1	0	0	0	0	0	0	1
Where Minor Obt. Alc.													
Bar	0	0	0	0	0	1	0	0	0	0	0	0	1
Home Liquor Store	3 0	0	0	0	0	0	0	3	0	0	0	0	9
Party	0	0	0	0	0	0	0	4	2	0	2	0	8
Other Crimes Charged	<u> </u>	J	J	, ,		,		-		. ,			
Felony	0	0	0	0	0	0	0	0	0	0	0	0	0
Misdemeanor	0	0	0	0	0	0	0	0	0	0	0	0	0
Assault	0	0	0	0	0	0	0	0	0	0	0	0	0
Resisting Arrest	0	0	0	0	0	0	0	0	0	0	0	0	0
Interference Disturbance	0	0	0	0	0	0	0	0	0	0	0	0	0
Curfew	0	0	0	0	0	0	0	0	0	0	0	0	0
Possession of Controlled Substance	0	0	0	0	0	0	0	0	0	0	0	0	0
	33.07	0	90.1175	0	97.098	20.399	0	78.15016667	46.09466667	30.143	46	0	440.2099762

Gillette: January - December 20	18												
,													Totals
	Jan.	Feb.	Mar.	Apr.	May	Jun.	July	Aug.	Sept.	Oct.	Nov.	Dec.	& Ave.
Total Arrests	5	19	6	7	11	8	9	13	18	1	11	22	130
Over 21 18-20	0 4	13	5	6	6	5	6	0 13	5	0	0 10	0 16	90
15-17	1	2	0	0	3	1	2	0	13	0	10	6	29
14 and Under	0	2	1	1	2	1	0	0	0	0	0	0	7
Age Unknown	0	0	0	0	0	0	0	0	0	0	0	0	0
Total Cite/Release	5	17	2	4	8	7	7	10	15	0	10	19	104
Juvenile Cite/Release	1	4	1	1	5	2	2	0	12	0	1	6	35
Total Arrest/Custody	0	2	4	3	3	1	2	3	3	1	1	3	26
Juvenile Arrest/Custody	0	0	0	0	0	0	0	0	1	0	0	0	1
Day of Week Monday	0	1	0	1	1	1	1	0	0	0	0	0	5
Tuesday	0	2	1	2	0	0	0	3	8	0	0	6	22
Wednesday	5	1	0	0	0	4	2	1	0	1	0	1	15
Thursday	0	1	1	0	0	3	1	0	0	0	3	1	10
Friday	0	1	1	1	3	0	3	0	0	0	1	0	10
Saturday	0	0	2	0	4	0	2	3	0	0	5	12	28
Sunday	0	13	1	3	3	0	0	6	10	0	2	2	40
Time	0	2	1	1	0	0	1	0	0	1	1	1	8
10am-4pm 4pm-10pm	0	12	1	2	0	0	2	0	0	0	5	5	27
10pm-12am	0	3	1	0	6	0	5	5	0	0	3	3	26
12am-2am	5	2	0	2	3	0	1	3	11	0	0	9	36
2am-4am	0	0	1	0	0	5	0	0	1	0	2	3	12
4am-10am	0	0	2	2	2	3	0	5	6	0	0	1	21
Age and Gender													
Female 14 and under	0	2	1	1	1	1	0	0	0	0	0	0	6
Female 15-17	0	0	0	0 4	2	0	1	5	0	0	0 2	4 5	10 22
Female 18-20 Female over 21	0	1	0	0	0	1 1	0	0	0	0	0	0	22
Female over 21 Female no age	0	0	0	0	0	0	0	0	0	0	0	0	0
Male 14 and under	0	0	0	0	1	0	0	0	0	0	0	0	1
Male 15-17	1	1	0	0	1	1	1	0	11	0	1	2	19
Male 18-20	4	13	5	2	2	4	5	8	5	1	8	11	68
Male over 21	0	1	0	0	0	0	1	0	0	0	0	0	2
Male no age	0	0	0	0	0	0	0	0	0	0	0	0	0
MIP	5	16	5	5	9	6	8	12	15	1	10	19	111
17 and Under 18-20	4	4 12	4	4	5 4	4	6	0 12	11 4	0	9	6 13	34 77
14 and Under	0	2	1	1	2	1	0	0	0	0	0	0	7
15-17	1	2	0	0	3	1	2	0	11	0	1	6	27
DUI	0	0	1	0	1	0	0	1	3	0	0	1	7
17 and Under	0	0	0	0	0	0	0	0	2	0	0	0	2
18-20	0	0	1	0	1	0	0	1	1	0	0	1	5
21 and Over	0	0	0	0	0	0	0	0	0	0	0	0	0
Open Container Youthful Offender	0	0	1	1 1	0 1	0	0	0	0	0	0	0	5
Public Intoxication	0	0	2	0	0	0	1	0	0	0	0	2	5
17 and Under	0	0	0	0	0	0	0	0	0	0	0	0	0
18-20	0	0	2	0	0	0	1	0	0	0	0	2	5
21 and Over	0	0	0	0	0	0	0	0	0	0	0	0	0
14 and Under	0	0	0	0	0	0	0	0	0	0	0	0	0
15-17	0	0	0	0	0	0	0	0	0	0	0	0	0
Minor in Establishment Furnish to Minor	0	3	0	0	0	0	0 1	0	0	0	0	0	6
Sell to Minor	0	0	0	0	0	0	0	0	0	0	0	0	0
False ID	0	0	0	0	0	0	0	0	0	0	2	0	2
BAC													
PBT	0.098	0.056	0.150	0.147	0.037	0.059	0.134	0.125	0.062	0.051	0.065	0.059	0.087
Intoximeter	0	0.197	0.125	0.060	0.090	0.050	0	0	0	0	0	0	0.104
Refused	0	0	2	0	0	0	2	1	2	0	0	5	12
Accident Related Location of Offense	0	0	0	0	0	0	0	0	0	0	0	0	0
Bar	0	0	0	1	0	0	0	0	0	0	0	0	1
Other	0	0	0	0	0	0	2	0	1	1	2	1	7
Park	0	0	0	0	0	0	0	0	0	0	0	0	0
Parking Lot	0	0	0	0	0	0	0	1	0	0	0	0	1
Residence	5	15	2	3	8	6	7	6	13	0	4	19	88
Restaurant	0	1	0	0	0	0	0	0	0	0	0	0	1
School Street	0	0	1	0	0	0	0	0 4	0 4	0	5	0	5 15
Vehicle	0	1	2	2	2	2	0	1	0	0	0	0	10
Where Minor Obt. Alc.	U	<u> </u>			<u> </u>								10
Bar	0	0	0	0	0	0	0	0	0	0	0	0	0
Home	0	0	0	0	1	0	4	0	0	0	0	0	5
Liquor Store	0	0	0	0	0	0	0	0	0	0	0	0	0
Party	5	12	0	0	0	2	0	5	9	0	0	0	33
Other Crimes Charged	0	0	0	0	0	0	4	0	1	4	0	4	4
Felony Misdemeanor	0	0	4	2	2	0	1 1	1	1	1 1	2	3	4 17
Assault	0	0	0	0	0	0	0	1	0	0	0	0	1
Resisting Arrest	0	0	0	0	0	0	0	0	1	0	0	0	1
Interference	0	0	0	0	0	0	0	0	0	0	1	0	1
Disturbance	0	0	0	0	0	0	0	1	0	0	0	0	1
Curfew	0	0	0	0	0	0	0	0	0	0	0	0	0
Possession of Controlled Substance	0	1	0	1	4	1	1	1	1	1	1	1	13

Greybull: January - December	r 2018												
Creyoum rundary December													Totals
	Jan.	Feb.	Mar.	Apr.	May	Jun.	July	Aug.	Sept.	Oct.	Nov.	Dec.	& Ave.
Total Arrests	0	0	0	0	0	0	0	0	1	0	0	0	1
Over 21	0	0	0	0	0	0	0	0	0	0	0	0	0
18-20 15-17	0	0	0	0	0	0	0	0	0	0	0	0	0
15-17 14 and Under	0	0	0	0	0	0	0	0	0	0	0	0	0
Age Unknown	0	0	0	0	0	0	0	0	0	0	0	0	0
Total Cite/Release	0	0	0	0	0	0	0	0	1	0	0	0	1
Juvenile Cite/Release	0	0	0	0	0	0	0	0	1	0	0	0	1
Total Arrest/Custody	0	0	0	0	0	0	0	0	0	0	0	0	0
Juvenile Arrest/Custody	0	0	0	0	0	0	0	0	0	0	0	0	0
Day of Week													
Monday	0	0	0	0	0	0	0	0	0	0	0	0	0
Tuesday	0	0	0	0	0	0	0	0	0	0	0	0	0
Wednesday Thursday	0	0	0	0	0	0	0	0	0	0	0	0	0
Friday	0	0	0	0	0	0	0	0	0	0	0	0	0
Saturday	0	0	0	0	0	0	0	0	0	0	0	0	0
Sunday	0	0	0	0	0	0	0	0	1	0	0	0	1
Time													
10am-4pm	0	0	0	0	0	0	0	0	0	0	0	0	0
4pm-10pm	0	0	0	0	0	0	0	0	0	0	0	0	0
10pm-12am	0	0	0	0	0	0	0	0	0	0	0	0	0
12am-2am	0	0	0	0	0	0	0	0	0	0	0	0	0
2am-4am	0	0	0	0	0	0	0	0	0	0	0	0	0
4am-10am Age and Gender	U U	U	U	U	U	U	U	U	1	U	U	U	1
Female 14 and under	0	0	0	0	0	0	0	0	0	0	0	0	0
Female 15-17	0	0	0	0	0	0	0	0	0	0	0	0	0
Female 18-20	0	0	0	0	0	0	0	0	0	0	0	0	0
Female over 21	0	0	0	0	0	0	0	0	0	0	0	0	0
Female no age	0	0	0	0	0	0	0	0	0	0	0	0	0
Male 14 and under	0	0	0	0	0	0	0	0	0	0	0	0	0
Male 15-17	0	0	0	0	0	0	0	0	1	0	0	0	1
Male 18-20	0	0	0	0	0	0	0	0	0	0	0	0	0
Male over 21	0	0	0	0	0	0	0	0	0	0	0	0	0
Male no age MIP	0	0	0	0	0	0	0	0	0	0	0	0	0
17 and Under	0	0	0	0	0	0	0	0	1	0	0	0	1
18-20	0	0	0	0	0	0	0	0	0	0	0	0	0
14 and Under	0	0	0	0	0	0	0	0	0	0	0	0	0
15-17	0	0	0	0	0	0	0	0	1	0	0	0	1
DUI	0	0	0	0	0	0	0	0	0	0	0	0	0
17 and Under	0	0	0	0	0	0	0	0	0	0	0	0	0
18-20	0	0	0	0	0	0	0	0	0	0	0	0	0
21 and Over	0	0	0	0	0	0	0	0	0	0	0	0	0
Open Container Youthful Offender	0	0	0	0	0	0	0	0	0	0	0	0	0
Public Intoxication	0	0	0	0	0	0	0	0	0	0	0	0	0
17 and Under	0	0	0	0	0	0	0	0	0	0	0	0	0
18-20	0	0	0	0	0	0	0	0	0	0	0	0	0
21 and Over	0	0	0	0	0	0	0	0	0	0	0	0	0
14 and Under	0	0	0	0	0	0	0	0	0	0	0	0	0
15-17	0	0	0	0	0	0	0	0	0	0	0	0	0
Minor in Establishment	0	0	0	0	0	0	0	0	0	0	0	0	0
Furnish to Minor Sell to Minor	0	0	0	0	0	0	0	0	0	0	0	0	0
False ID	0	0	0	0	0	0	0	0	0	0	0	0	0
BAC	+ -	_ <u> </u>	-			-			-		_ <u> </u>		
PBT	0	0	0	0	0	0	0	0	0.086	0	0	0	0.086
Intoximeter	0	0	0	0	0	0	0	0	0	0	0	0	0.000
Refused	0	0	0	0	0	0	0	0	0	0	0	0	0
Accident Related	0	0	0	0	0	0	0	0	0	0	0	0	0
Location of Offense	+ -		_	_		_	_	_	_			_	
Bar	0	0	0	0	0	0	0	0	0	0	0	0	0
Other Park	0	0	0	0	0	0	0	0	0	0	0	0	0
Park Parking Lot	0	0	0	0	0	0	0	0	0	0	0	0	0
Residence	0	0	0	0	0	0	0	0	1	0	0	0	1
Restaurant	0	0	0	0	0	0	0	0	0	0	0	0	0
School	0	0	0	0	0	0	0	0	0	0	0	0	0
Street	0	0	0	0	0	0	0	0	0	0	0	0	0
Vehicle	0	0	0	0	0	0	0	0	0	0	0	0	0
Where Minor Obt. Alc.													
Bar	0	0	0	0	0	0	0	0	0	0	0	0	0
Home	0	0	0	0	0	0	0	0	0	0	0	0	0
Liquor Store	0	0	0	0	0	0	0	0	0	0	0	0	0
Party Other Crimes Charged	U	U	U	U	U	U	U	U	1	U	U	U	1
Felony	0	0	0	0	0	0	0	0	0	0	0	0	0
Misdemeanor	0	0	0	0	0	0	0	0	0	0	0	0	0
Assault	0	0	0	0	0	0	0	0	0	0	0	0	0
Resisting Arrest	0	0	0	0	0	0	0	0	0	0	0	0	0
Interference	0	0	0	0	0	0	0	0	0	0	0	0	0
Disturbance	0	0	0	0	0	0	0	0	0	0	0	0	0
Curfew	0	0	0	0	0	0	0	0	0	0	0	0	0
Possession of Controlled Substance		0	0	0	0	0	0	0	0	0	0	0	0

Hot Springs County: January - D	December 20:	18											
, , ,													Totals
	Jan.	Feb.	Mar.	Apr.	May	Jun.	July	Aug.	Sept.	Oct.	Nov.	Dec.	& Ave.
Total Arrests	0	0	0	0	0	0	2	3	0	0	0	0	5
Over 21 18-20	0	0	0	0	0	0	0	2	0	0	0	0	2
15-17	0	0	0	0	0	0	2	1	0	0	0	0	3
14 and Under	0	0	0	0	0	0	0	0	0	0	0	0	0
Age Unknown	0	0	0	0	0	0	0	0	0	0	0	0	0
Total Cite/Release	0	0	0	0	0	0	2	3	0	0	0	0	5
Juvenile Cite/Release	0	0	0	0	0	0	2	1	0	0	0	0	3
Total Arrest/Custody	0	0	0	0	0	0	0	0	0	0	0	0	0
Juvenile Arrest/Custody	0	0	0	0	0	0	0	0	0	0	0	0	0
Day of Week Monday	0	0	0	0	0	0	0	0	0	0	0	0	0
Tuesday	0	0	0	0	0	0	0	1	0	0	0	0	1
Wednesday	0	0	0	0	0	0	0	0	0	0	0	0	0
Thursday	0	0	0	0	0	0	0	0	0	0	0	0	0
Friday	0	0	0	0	0	0	0	0	0	0	0	0	0
Saturday	0	0	0	0	0	0	0	1	0	0	0	0	1
Sunday	0	0	0	0	0	0	2	1	0	0	0	0	3
Time	0	0	0	0	0	0	0	0	0	0	0	0	0
10am-4pm 4pm-10pm	0	0	0	0	0	0	0	2	0	0	0	0	2
10pm-12am	0	0	0	0	0	0	0	1	0	0	0	0	1
12am-2am	0	0	0	0	0	0	0	0	0	0	0	0	0
2am-4am	0	0	0	0	0	0	2	0	0	0	0	0	2
4am-10am	0	0	0	0	0	0	0	0	0	0	0	0	0
Age and Gender													
Female 14 and under	0	0	0	0	0	0	0	0	0	0	0	0	0
Female 15-17	0	0	0	0	0	0	0	1	0	0	0	0	3
Female 18-20	0	0	0	0	0	0	0	0	0	0	0	0	0
Female over 21 Female no age	0	0	0	0	0	0	0	0	0	0	0	0	0
Male 14 and under	0	0	0	0	0	0	0	0	0	0	0	0	0
Male 15-17	0	0	0	0	0	0	0	0	0	0	0	0	0
Male 18-20	0	0	0	0	0	0	0	1	0	0	0	0	1
Male over 21	0	0	0	0	0	0	0	0	0	0	0	0	0
Male no age	0	0	0	0	0	0	0	0	0	0	0	0	0
MIP	0	0	0	0	0	0	1	2	0	0	0	0	3
17 and Under 18-20	0	0	0	0	0	0	0	1	0	0	0	0	1
14 and Under	0	0	0	0	0	0	0	0	0	0	0	0	0
15-17	0	0	0	0	0	0	1	1	0	0	0	0	2
DUI	0	0	0	0	0	0	0	0	0	0	0	0	0
17 and Under	0	0	0	0	0	0	0	0	0	0	0	0	0
18-20	0	0	0	0	0	0	0	0	0	0	0	0	0
21 and Over	0	0	0	0	0	0	0	0	0	0	0	0	0
Open Container	0	0	0	0	0	0	0	0	0	0	0	0	0
Youthful Offender Public Intoxication	0	0	0	0	0	0	0	0	0	0	0	0	0
17 and Under	0	0	0	0	0	0	0	0	0	0	0	0	0
18-20	0	0	0	0	0	0	0	0	0	0	0	0	0
21 and Over	0	0	0	0	0	0	0	0	0	0	0	0	0
14 and Under	0	0	0	0	0	0	0	0	0	0	0	0	0
15-17	0	0	0	0	0	0	0	0	0	0	0	0	0
Minor in Establishment	0	0	0	0	0	0	0	0	0	0	0	0	0
Furnish to Minor	0	0	0	0	0	0	0	0	0	0	0	0	0
Sell to Minor False ID	0	0	0	0	0	0	0	0	0	0	0	0	0
BAC			-			, , ,						, , ,	
PBT	0	0	0	0	0	0	0	0	0	0	0	0	0.000
Intoximeter	0	0	0	0	0	0	0	0	0	0	0	0	0.000
Refused	0	0	0	0	0	0	0	0	0	0	0	0	0
Accident Related	0	0	0	0	0	0	0	0	0	0	0	0	0
Location of Offense Bar	0	0	0	0	0	0	0	0	0	0	0	0	0
Other	0	0	0	0	0	0	2	0	0	0	0	0	2
Park	0	0	0	0	0	0	0	0	0	0	0	0	0
Parking Lot	0	0	0	0	0	0	0	0	0	0	0	0	0
Residence	0	0	0	0	0	0	0	0	0	0	0	0	0
Restaurant	0	0	0	0	0	0	0	0	0	0	0	0	0
School	0	0	0	0	0	0	0	0	0	0	0	0	0
Street	0	0	0	0	0	0	0	3	0	0	0	0	3
Vehicle	0	0	0	0	0	0	0	0	0	0	0	0	0
Where Minor Obt. Alc. Bar	0	0	0	0	0	0	0	0	0	0	0	0	0
Home	0	0	0	0	0	0	0	0	0	0	0	0	0
Liquor Store	0	0	0	0	0	0	0	0	0	0	0	0	0
Party	0	0	0	0	0	0	0	0	0	0	0	0	0
Other Crimes Charged													
Felony	0	0	0	0	0	0	0	0	0	0	0	0	0
Misdemeanor	0	0	0	0	0	0	0	0	0	0	0	0	0
Assault	0	0	0	0	0	0	0	0	0	0	0	0	0
Resisting Arrest	0	0	0	0	0	0	0	0	0	0	0	0	0
Interference Disturbance	0	0	0	0	0	0	0	0	0	0	0	0	0
Curfew	0	0	0	0	0	0	0	0	0	0	0	0	0
Possession of Controlled Substance	0	0	0	0	0	0	1	0	0	0	0	0	1
					•	•			•		•	•	

Jackson: January - December 20	018												
,													Totals
	Jan.	Feb.	Mar.	Apr.	May	Jun.	July	Aug.	Sept.	Oct.	Nov.	Dec.	& Ave.
Total Arrests	3	2	6	1	0	3	2	0	0	1	0	11	29
Over 21	0	0	0	0	0	0	0	0	0	0	0	10	10
18-20 15-17	3	0	6	0	0	2	0	0	0	0	0	0	18
14 and Under	0	0	0	0	0	0	0	0	0	0	0	0	0
Age Unknown	0	0	0	0	0	0	0	0	0	0	0	0	0
Total Cite/Release	2	0	2	0	0	0	1	0	0	1	0	10	16
Juvenile Cite/Release	0	0	0	0	0	0	0	0	0	0	0	0	0
Total Arrest/Custody	1	2	4	1	0	3	1	0	0	0	0	1	13
Juvenile Arrest/Custody	0	0	0	0	0	1	0	0	0	0	0	0	1
Day of Week Monday	0	0	1	0	0	1	0	0	0	0	0	0	2
Tuesday	0	0	0	0	0	0	1	0	0	0	0	0	1
Wednesday	1	1	1	1	0	0	0	0	0	0	0	1	5
Thursday	0	1	1	0	0	0	0	0	0	0	0	4	6
Friday	1	0	1	0	0	0	0	0	0	0	0	6	8
Saturday	1	0	0	0	0	0	1	0	0	0	0	0	2
Sunday	0	0	2	0	0	2	0	0	0	1	0	0	5
Time	0	0	1	0	0	0	0	0	0	0	0	0	1
10am-4pm 4pm-10pm	2	1	2	0	0	1	0	0	0	0	0	11	17
10pm-12am	0	1	0	0	0	0	0	0	0	0	0	0	1
12am-2am	1	0	1	1	0	0	2	0	0	1	0	0	6
2am-4am	0	0	0	0	0	2	0	0	0	0	0	0	2
4am-10am	0	0	2	0	0	0	0	0	0	0	0	0	2
Age and Gender													
Female 14 and under	0	0	0	0	0	0	0	0	0	0	0	0	0
Female 15-17	0	0	3	0	0	0	0	0	0	0	0	0	8
Female 18-20	0	0	0	0	0	0	0	0	0	0	0	4	4
Female over 21 Female no age	0	0	0	0	0	0	0	0	0	0	0	0	0
Male 14 and under	0	0	0	0	0	0	0	0	0	0	0	0	0
Male 15-17	0	0	0	0	0	0	0	0	0	0	0	0	0
Male 18-20	2	2	3	0	0	2	1	0	0	0	0	0	10
Male over 21	0	0	0	0	0	0	0	0	0	0	0	6	6
Male no age	0	0	0	0	0	0	0	0	0	0	0	0	0
MIP	0	2	4	1	0	2	2	0	0	1	0	1	13
17 and Under 18-20	0	0 2	0 4	0	0	1	0 2	0	0	0	0	0	1 12
14 and Under	0	0	0	0	0	0	0	0	0	0	0	0	0
15-17	0	0	0	0	0	1	0	0	0	0	0	0	1
DUI	1	0	0	0	0	0	1	0	0	0	0	0	2
17 and Under	0	0	0	0	0	0	0	0	0	0	0	0	0
18-20	1	0	0	0	0	0	1	0	0	0	0	0	2
21 and Over	0	0	0	0	0	0	0	0	0	0	0	0	0
Open Container	0	0	0	0	0	0	0	0	0	0	0	0	0
Youthful Offender Public Intoxication	0	0	0	0	0	0	0	0	0	0	0	0	0
17 and Under	0	0	0	0	0	0	0	0	0	0	0	0	0
18-20	0	0	0	0	0	0	0	0	0	0	0	0	0
21 and Over	0	0	0	0	0	0	0	0	0	0	0	0	0
14 and Under	0	0	0	0	0	0	0	0	0	0	0	0	0
15-17	0	0	0	0	0	0	0	0	0	0	0	0	0
Minor in Establishment	0	0	0	0	0	0	0	0	0	0	0	0	0
Furnish to Minor	0	0	0	0	0	0	0	0	0	0	0	0	0
Sell to Minor False ID	2	0	0 4	0	0	0	0	0	0	0	0	10	10 10
BAC			7		<u> </u>	<u> </u>							
PBT	0.140	0	0.228	0.170	0	0.002	0.077	0	0	0.107	0	0.171	0.128
Intoximeter	0	0	0	0	0	0	0	0	0	0	0	0	0.000
Refused	0	0	1	0	0	0	0	0	0	0	0	0	1
Accident Related	0	0	0	0	0	0	0	0	0	0	0	0	0
Location of Offense Bar	2	0	1	0	0	0	0	0	0	0	0	6	9
Other	0	1	0	1	0	0	0	0	0	0	0	3	5
Park	0	0	0	0	0	0	0	0	0	0	0	0	0
Parking Lot	0	0	0	0	0	0	0	0	0	0	0	0	0
Residence	0	0	0	0	0	0	0	0	0	0	0	0	0
Restaurant	0	0	0	0	0	0	0	0	0	0	0	2	2
School	0	0	0	0	0	0	0	0	0	0	0	0	0
Street	1	1	4	0	0	3	2	0	0	1	0	0	12
Vehicle Where Minor Obt. Alc.	0	0	0	0	0	0	0	0	0	0	0	0	0
Bar	0	0	1	0	0	0	0	0	0	0	0	0	1
Home	0	0	1	0	0	0	0	0	0	0	0	0	1
Liquor Store	0	0	0	0	0	0	0	0	0	0	0	0	0
Party	0	0	0	1	0	0	0	0	0	0	0	0	1
Other Crimes Charged													
Felony	0	0	0	0	0	0	0	0	0	0	0	0	0
Misdemeanor	1	0	1	0	0	3	1	0	0	0	0	0	6
Assault	0	0	0	0	0	0	0	0	0	0	0	0	0
Resisting Arrest	0	0	0	0	0	0	0	0	0	0	0	0	0
Interference Disturbance	0	0	0	0	0	0	0	0	0	0	0	0	0
Curfew	0	0	0	0	0	0	0	0	0	0	0	0	0
Possession of Controlled Substance	0	0	0	0	0	0	0	0	0	0	0	0	0

Lander: January - December 20:	18												
													Totals
Tabal Associa	Jan.	Feb.	Mar.	Apr.	May	Jun.	July	Aug.	Sept.	Oct.	Nov.	Dec.	& Ave.
Total Arrests Over 21	0	0	5	0	17 5	8	0	7	0	15 0	0	2	78 7
18-20	2	1	3	1	7	6	6	5	0	9	1	2	43
15-17	0	3	1	1	4	2	6	2	0	6	0	0	25
14 and Under	0	0	1	0	1	0	0	0	0	0	1	0	3
Age Unknown	0	0	0	0	0	0	0	0	0	0	0	0	0
Total Cite/Release	0	3	4	2	13	5	12	6	0	9	2	3	59
Juvenile Cite/Release	0	3	2	1	4	2	6	2	0	5	1	0	26
Total Arrest/Custody Juvenile Arrest/Custody	0	0	0	0	1	3	0	0	0	6	0	0	19 2
Day of Week		U	U	U	1	U	U	U	U	1	U	U	
Monday	1	0	0	0	0	0	2	1	0	0	0	0	4
Tuesday	1	0	2	0	0	0	2	0	0	1	0	1	7
Wednesday	0	4	1	2	0	0	1	0	0	0	0	0	8
Thursday	0	0	1	0	6	3	1	0	0	0	0	0	11
Friday	0	0	0	0	11	1	2	0	0	1	0	3	18
Saturday	0	0	0	0	0	4	4	5	0	4	0	0	17
Sunday Time	0	0	1	0	0	0	0	1	0	9	2	0	13
10am-4pm	0	0	0	1	0	0	0	1	0	0	1	0	3
4pm-10pm	0	0	2	0	4	7	0	1	0	1	0	2	17
10pm-12am	0	4	0	0	7	0	6	0	0	1	0	1	19
12am-2am	0	0	2	0	0	0	4	5	0	11	0	0	22
2am-4am	1	0	0	0	6	0	0	0	0	2	0	0	9
4am-10am	1	0	1	1	0	1	2	0	0	0	1	1	8
Age and Gender				_	_	_	_	_	_	_	_	_	
Female 14 and under	0	0	1	0	0	0	0	0	0	0	0	0	1 12
Female 15-17	0	0	1	0	0	2	1	0	0	3	0	0	13 8
Female 18-20 Female over 21	0	0	0	0	0	0	0	0	0	0	0	2	2
Female no age	0	0	0	0	0	0	0	0	0	0	0	0	0
Male 14 and under	0	0	0	0	1	0	0	0	0	0	1	0	2
Male 15-17	0	1	0	1	4	0	2	0	0	4	0	0	12
Male 18-20	2	1	2	0	7	4	5	5	0	6	1	2	35
Male over 21	0	0	0	0	5	0	0	0	0	0	0	0	5
Male no age	0	0	0	0	0	0	0	0	0	0	0	0	0
MIP	2	4	5	2	11	7	12	6	0	15	2	2	68
17 and Under 18-20	2	3	3	1	7	5	6	4	0	6 9	1	0 2	27 41
14 and Under	0	0	1	0	1	0	0	0	0	0	1	0	3
15-17	0	3	1	1	3	2	6	2	0	6	0	0	24
DUI	0	0	0	0	1	1	0	0	0	2	0	0	4
17 and Under	0	0	0	0	1	0	0	0	0	0	0	0	1
18-20	0	0	0	0	0	1	0	0	0	2	0	0	3
21 and Over	0	0	0	0	0	0	0	0	0	0	0	0	0
Open Container	0	0	0	0	0	0	1	1	0	1	0	0	3
Youthful Offender Public Intoxication	0	0	0	0	0 1	0	0	0	0	0	0	0	3
17 and Under	0	0	0	0	0	0	0	0	0	0	0	0	0
18-20	0	0	1	0	1	1	0	0	0	0	0	0	3
21 and Over	0	0	0	0	0	0	0	0	0	0	0	0	0
14 and Under	0	0	0	0	0	0	0	0	0	0	0	0	0
15-17	0	0	0	0	0	0	0	0	0	0	0	0	0
Minor in Establishment	0	0	0	0	0	0	0	0	0	0	0	0	0
Furnish to Minor	0	0	0	0	2	0	0	0	0	0	0	0	3
Sell to Minor False ID	0	0	0	0	3	0	0	0	0	0	0	0	5 0
BAC	U	"	U		-	U			U		-	U	-
PBT	0.139	0.185	0.135	0.103	0.115	0.143	0.093	0.139	0	0.135	0.142	0.112	0.131
Intoximeter	0	0	0	0	0	0	0	0	0	0.100	0	0	0.100
Refused	0	1	1	0	0	0	0	1	0	0	0	0	3
Accident Related	0	0	0	0	0	0	0	0	0	0	0	0	0
Location of Offense	-		_	_		_		_	_		_	_	
Bar Other	0 1	0	0 2	0	2	0	0	0	0	0	0	2	4
Other Park	0	0	0	0	0	0	0	0	0	0	0	0	6
Parking Lot	0	0	0	0	0	4	7	5	0	1	0	0	17
Residence	1	0	2	1	7	4	1	1	0	11	1	2	31
Restaurant	0	0	0	0	1	0	0	0	0	0	0	0	1
School	0	0	0	1	0	0	0	0	0	0	0	0	1
Street	0	0	1	0	7	0	0	1	0	2	0	0	11
Vehicle	0	4	0	0	0	0	2	0	0	1	0	0	7
Where Minor Obt. Alc.	^	_	0	_	_	_	_	^	_	_	_	0	_
Bar Home	0 1	0	0	0	0	0	0	0	0	0	0	0	0
Liquor Store	0	0	0	0	0	0	0	0	0	0	0	0	0
Party	1	0	2	0	7	0	0	0	0	11	0	0	21
Other Crimes Charged					<u> </u>			-				-	
Felony	0	0	0	0	0	0	0	0	0	0	0	0	0
Misdemeanor	1	2	0	0	1	1	0	2	0	0	0	0	7
Assault	0	0	0	0	0	2	0	0	0	0	0	0	2
Resisting Arrest	0	0	0	0	1	0	0	0	0	2	0	0	3
Interference	0	0	0	0	1	0	1	0	0	3	0	0	5
Disturbance	1 0	0	0	0	0	0	0	0	0	0	0	0	0
Curfew Possession of Controlled Substance	0	0	0	0	0	0	0	0	0	0	0	0	0
1 00000001011 OF CONTROLLED SUBSIGNEE	U		U			U	L U	U	U	U	U	U	U

Laramie PD : January - Decemb	er 2018												
,													Totals
	Jan.	Feb.	Mar.	Apr.	May	Jun.	July	Aug.	Sept.	Oct.	Nov.	Dec.	& Ave.
Total Arrests	1	2	26	10	7	6	1	9	11	8	6	20	107
Over 21	0	0	0	0	3	0	0	0	0	0	0	8	11
18-20	1	2	24	7	2	6	1	9	10	8	4	9	83
15-17 14 and Under	0	0	0 2	2	2	0	0	0	0	0	0	3	7 6
Age Unknown	0	0	0	0	0	0	0	0	0	0	0	0	0
Total Cite/Release	0	1	17	5	7	1	0	6	5	4	4	20	70
Juvenile Cite/Release	0	0	2	3	2	0	0	0	1	0	2	3	13
Total Arrest/Custody	1	1	9	5	0	5	1	3	6	4	2	0	37
Juvenile Arrest/Custody	0	0	0	0	0	0	0	0	0	0	0	0	0
Day of Week										-			
Monday	0	0	4	0	0	0	0	0	0	0	0	0	4
Tuesday	0	0	0	0	0	0	0	0	1	0	0	7	8
Wednesday	0	0	1	0	1	0	0	0	0	0	0	6	8
Thursday	0	0	0	3	4	0	0	0	0	1	3	0	11
Friday	1	0	2	3	0	0	0	3	1	2	0	2	14
Saturday	0	0	11	3	1	5	1	3	5	5	2	1	37
Sunday	0	2	8	1	1	1	0	3	4	0	1	4	25
Time	0	0	2	2	0	0	0	1	1	0	1	2	9
10am-4pm 4pm-10pm	0	0	3	0	4	0	0	2	1	0	2	11	23
4pm-10pm 10pm-12am	0	0	5	3	0	0	0	3	2	2	0	2	17
12am-2am	1	0	12	1	0	0	1	0	5	3	2	5	30
2am-4am	0	2	4	3	1	6	0	3	2	3	1	0	25
4am-10am	0	0	0	1	2	0	0	0	0	0	0	0	3
Age and Gender						-			-			-	
Female 14 and under	0	0	0	0	1	0	0	0	0	0	0	0	1
Female 15-17	0	0	0	1	0	0	0	0	0	0	2	2	5
Female 18-20	0	0	7	1	0	0	0	2	4	1	1	4	20
Female over 21	0	0	0	0	2	0	0	0	0	0	0	6	8
Female no age	0	0	0	0	0	0	0	0	0	0	0	0	0
Male 14 and under	0	0	2	2	1	0	0	0	0	0	0	0	5
Male 15-17	0	0	0	0	0	0	0	0	1	0	0	1	2
Male 18-20	1	2	17	6	2	6	1	7	6	7	3	5	63
Male over 21	0	0	0	0	1	0	0	0	0	0	0	2	3 0
Male no age MIP	0 1	0 2	25	10	0 4	6	1	6	10	6	6	0	85
17 and Under	0	0	2	3	2	0	0	0	10	0	2	3	13
18-20	1	2	23	7	2	6	1	6	9	6	4	5	72
14 and Under	0	0	2	2	2	0	0	0	0	0	0	0	6
15-17	0	0	0	1	0	0	0	0	1	0	2	3	7
DUI	0	0	0	0	0	1	0	0	0	0	0	0	1
17 and Under	0	0	0	0	0	0	0	0	0	0	0	0	0
18-20	0	0	0	0	0	1	0	0	0	0	0	0	1
21 and Over	0	0	0	0	0	0	0	0	0	0	0	0	0
Open Container	0	0	0	0	0	0	0	0	0	0	0	0	0
Youthful Offender	0	0	1	0	0	0	0	0	0	0	0	0	1
Public Intoxication	0	0	0	0	0	0	0	0	1	1	1	0	3
17 and Under	0	0	0	0	0	0	0	0	0	0	0	0	0
18-20	0	0	0	0	0	0	0	0	1	1	1	0	3
21 and Over	0	0	0	0	0	0	0	0	0	0	0	0	0
14 and Under 15-17	0	0	0	0	0	0	0	0	0	0	0	0	0
Minor in Establishment	0	0	0	0	0	0	0	1	1	2	0	0	4
Furnish to Minor	0	0	0	0	0	0	0	0	0	0	0	11	11
Sell to Minor	0	0	0	0	3	0	0	0	0	0	0	0	3
False ID	0	0	3	1	0	0	0	2	2	1	1	1	11
BAC													
PBT	0	0	0.154	0.172	0	0	0	0	0	0.161	0	0	0.162
Intoximeter	0	0	0	0	0	0.091	0	0	0	0	0	0	0.091
Refused	0	0	0	0	0	0	0	0	0	0	0	0	0
Accident Related	0	0	0	0	0	0	0	0	0	0	0	0	0
Location of Offense													
Bar	1	1	2	0	0	0	0	2	3	3	0	5	17
Other	0	0	0	0	1	0	0	0	0	1	2	2	6
Park Parking Lot	0	0	0	0	0	0 4	0	0	0	0	0	0	6
Parking Lot Residence	0	0	13	4	0	0	0	1	4	1	3	4	30
Restaurant	0	0	0	0	1	0	0	0	0	0	0	7	8
School	0	0	2	3	1	0	0	0	1	0	0	2	9
Street	0	1	9	3	1	2	1	5	2	3	0	0	27
Vehicle	0	0	0	0	0	0	0	0	0	0	0	0	0
Where Minor Obt. Alc.													
Bar	0	0	0	1	0	0	1	0	1	2	0	0	5
Home	0	0	0	1	2	0	0	1	0	0	0	2	6
Liquor Store	0	0	0	0	0	0	0	0	0	0	0	0	0
Party	0	0	0	0	0	0	0	1	0	4	0	4	9
Other Crimes Charged													
Felony	0	0	0	0	0	0	0	0	0	0	0	0	0
Misdemeanor	2	0	3	3	0	0	1	1	3	1	1	0	15
Assault	0	0	0	0	0	0	0	0	0	0	0	0	0
Resisting Arrest	0	0	0	0	0	0	0	1	0	0	0	0	1
Interference	0	0	2	0	0	0	0	0	1	2	1	0	6
Disturbance	0	0	0	0	0	0	0	0	0	0	0	0	0
Curfew Possession of Controlled Substance	0	0	0	0	0	0	0	0	0	0	0 2	0	3
I USSESSIUTI UI CUTILIUTIED SUDSTANCE	U	U	U	L U	L U	U	L	U	1	U		U	3

Lincoln PD : January - Decembe	er 2018												
,													Totals
	Jan.	Feb.	Mar.	Apr.	May	Jun.	July	Aug.	Sept.	Oct.	Nov.	Dec.	& Ave.
Total Arrests	0	0	0	1	1	8	2	3	0	0	0	0	15
Over 21 18-20	0	0	0	0	0	6	0 2	3	0	0	0	0	1 11
15-17	0	0	0	1	1	1	0	0	0	0	0	0	3
14 and Under	0	0	0	0	0	0	0	0	0	0	0	0	0
Age Unknown	0	0	0	0	0	0	0	0	0	0	0	0	0
Total Cite/Release	0	0	0	1	1	7	2	1	0	0	0	0	12
Juvenile Cite/Release	0	0	0	1	1	1	0	0	0	0	0	0	3
Total Arrest/Custody	0	0	0	0	0	1	0	2	0	0	0	0	3
Juvenile Arrest/Custody	0	0	0	0	0	0	0	0	0	0	0	0	0
Day of Week	0	0	0	1			0	0	0	0		0	7
Monday Tuesday	0	0	0	0	0	6 0	0	0	0	0	0	0	1
Wednesday	0	0	0	0	0	0	2	0	0	0	0	0	2
Thursday	0	0	0	0	0	0	0	0	0	0	0	0	0
Friday	0	0	0	0	0	0	0	2	0	0	0	0	2
Saturday	0	0	0	0	0	1	0	1	0	0	0	0	2
Sunday	0	0	0	0	0	1	0	0	0	0	0	0	1
Time	_		_	_		_	_	 _		_			
10am-4pm	0	0	0	0	1	0	0	2	0	0	0	0	3
4pm-10pm 10pm-12am	0	0	0	0	0	0	0 2	0	0	0	0	0	2
10pm-12am 12am-2am	0	0	0	0	0	6	0	0	0	0	0	0	6
2am-4am	0	0	0	1	0	0	0	1	0	0	0	0	2
4am-10am	0	0	0	0	0	1	0	0	0	0	0	0	1
Age and Gender													
Female 14 and under	0	0	0	0	0	0	0	0	0	0	0	0	0
Female 15-17	0	0	0	1	1	0	0	0	0	0	0	0	2
Female 18-20	0	0	0	0	0	1	2	1	0	0	0	0	4
Female over 21	0	0	0	0	0	0	0	0	0	0	0	0	0
Female no age Male 14 and under	0	0	0	0	0	0	0	0	0	0	0	0	0
Male 15-17	0	0	0	0	0	1	0	0	0	0	0	0	1
Male 18-20	0	0	0	0	0	5	0	2	0	0	0	0	7
Male over 21	0	0	0	0	0	1	0	0	0	0	0	0	1
Male no age	0	0	0	0	0	0	0	0	0	0	0	0	0
MIP	0	0	0	1	1	7	2	3	0	0	0	0	14
17 and Under	0	0	0	1	1	1	0	0	0	0	0	0	3
18-20	0	0	0	0	0	6	2	3	0	0	0	0	11
14 and Under	0	0	0	0	0	0	0	0	0	0	0	0	0
15-17 DUI	0	0	0	0	0	0	0	0	0	0	0	0	3 0
17 and Under	0	0	0	0	0	0	0	0	0	0	0	0	0
18-20	0	0	0	0	0	0	0	0	0	0	0	0	0
21 and Over	0	0	0	0	0	0	0	0	0	0	0	0	0
Open Container	0	0	0	0	0	0	0	0	0	0	0	0	0
Youthful Offender	0	0	0	0	0	0	0	0	0	0	0	0	0
Public Intoxication	0	0	0	0	0	0	0	0	0	0	0	0	0
17 and Under	0	0	0	0	0	0	0	0	0	0	0	0	0
18-20 21 and Over	0	0	0	0	0	0	0	0	0	0	0	0	0
14 and Under	0	0	0	0	0	0	0	0	0	0	0	0	0
15-17	0	0	0	0	0	0	0	0	0	0	0	0	0
Minor in Establishment	0	0	0	0	0	0	0	0	0	0	0	0	0
Furnish to Minor	0	0	0	0	0	1	0	0	0	0	0	0	1
Sell to Minor	0	0	0	0	0	0	0	0	0	0	0	0	0
False ID	0	0	0	0	0	0	0	0	0	0	0	0	0
BAC	_	_		_		0.410	0.221	0.000					0.000
PBT Intoximeter	0	0	0	0	0	0.112	0.204	0.030 0.0295	0	0	0	0	0.115 0.030
Refused	0	0	0	0	0	0	0	0.0295	0	0	0	0	0.030
Accident Related	0	0	0	0	0	0	0	0	0	0	0	0	0
Location of Offense													
Bar	0	0	0	0	0	0	0	0	0	0	0	0	0
Other	0	0	0	0	0	0	0	0	0	0	0	0	0
Park	0	0	0	0	0	0	0	0	0	0	0	0	0
Parking Lot	0	0	0	0	0	0	0	0	0	0	0	0	0
Residence Restaurant	0	0	0	0	0	6	0	0	0	0	0	0	10 0
School	0	0	0	1	0	0	0	0	0	0	0	0	1
Street	0	0	0	0	0	1	2	0	0	0	0	0	3
Vehicle	0	0	0	0	0	0	0	0	0	0	0	0	0
Where Minor Obt. Alc.													
Bar	0	0	0	0	0	0	0	0	0	0	0	0	0
Home	0	0	0	1	0	1	0	3	0	0	0	0	5
Liquor Store	0	0	0	0	0	0	0	0	0	0	0	0	0
Party	0	0	0	0	0	5	2	0	0	0	0	0	7
Other Crimes Charged	0	0	0	0	0	0	0	0	0	0	0		0
Felony Misdemeanor	0	0	0	0	0	1	0	0	0	0	0	0	1
Assault	0	0	0	0	0	0	0	0	0	0	0	0	0
	0	0	0	0	0	0	0	0	0	0	0	0	0
resisting Arrest				0	0	0	0	0	0	0	0	0	0
Resisting Arrest Interference	0	0	0										
Interference Disturbance	0	0	0	0	0	0	0	0	0	0	0	0	0
Interference								0 0 0					0 0 0

Moorroof PD : January - December 2018 Jan. Feb. Mar. Apr. May Jun. July Aug. Sept. Oct. Nov. Total Arrests	Dec.	Totals
Total Arrests 1 0 1 0 4 0 0 9 0 0 0 0 0 0 0 0 0 0 0 0 0 0 0		_
Dever 21		& Ave.
18-20	0	15 0
15-17	0	9
Age Unknown 0 <th< td=""><td>0</td><td>5</td></th<>	0	5
Total Cite/Release	0	1
Juvenile CleiRelease	0	0
Total Arrest/Custody 0 0 0 0 0 0 0 0 0 0 0 0 0 0 0 0 0 0 0	0	13
Juvenile Arrest/Custody	0	5 2
Day of Week	0	0
Tuesday		
Wednesday	0	0
Thursday	0	0
Friday	0	0
Saturday	0	0
Time	0	12
10am-4pm	0	2
4pm-10pm 1 0 1 0 3 0 1 0<		
10pm-12am	0	0
12am-2am	0	6
2am-4am 0 </td <td>0</td> <td>9</td>	0	9
4am-10am 0<	0	0
Age and Gender Female 14 and under 0 <	0	0
Female 15-17 0 0 0 0 1 0 1 0 <t< td=""><td></td><td></td></t<>		
Female 18-20 0 0 0 0 2 0 0 0 0 0 Female over 21 0 <td>0</td> <td>1</td>	0	1
Female over 21 0	0	2
Female no age 0 <	0	0
Male 14 and under 0	0	0
Male 15-17 1 0 1 0 0 0 1 0 0 0 Male 18-20 0 0 0 0 1 0 6 0 0 0 0 Male over 21 0 <td< td=""><td>0</td><td>0</td></td<>	0	0
Male over 21 0 <t< td=""><td>0</td><td>3</td></t<>	0	3
Male no age 0 <th< td=""><td>0</td><td>7</td></th<>	0	7
MIP 0 0 0 0 0 0 0 0 0 0 0 0 0 0 0 0 0 0 0	0	0
17 and Under 0 0 0 0 0 0 0 0 0 18-20 0 0 0 0 0 4 0 0 0 0 14 and Under 0 0 0 0 0 0 0 0 0 0 15-17 0 0 0 0 0 0 0 0 0 0 DUI 0 0 0 0 1 0 0 0 0 0 0 17 and Under 0 0 0 0 0 0 0 0 0 0 18-20 0 0 0 0 0 0 0 0 0 0	0	0 4
18-20 0 0 0 0 4 0 0 0 0 14 and Under 0	0	0
14 and Under 0 0 0 0 0 0 0 0 0 15-17 0 0 0 0 0 0 0 0 0 0 DUI 0 0 0 0 1 0 0 0 0 0 17 and Under 0 0 0 0 0 0 0 0 0 0 18-20 0 0 0 0 0 0 0 0 0	0	4
15-17 0 <td>0</td> <td>0</td>	0	0
17 and Under 0 <t< td=""><td>0</td><td>0</td></t<>	0	0
18-20 0 0 0 0 1 0 0 0 0 0	0	1
	0	0
	0	0
Open Container 0 0 0 0 0 2 0 0 0	0	2
Youthful Offender 0 0 0 1 0 1 0 3 0 0 0 0 0	0	5
Public Intoxication 0 0 0 0 0 0 0 0 0 0 0 0	0	0
17 and Under 0 0 0 0 0 0 0 0 0 0 0 0 0 0 0	0	0
18-20 0 0 0 0 0 0 0 0 0 0 0	0	0
21 and Over 0 0 0 0 0 0 0 0 0 14 and Under 0	0	0
14 and Under 0 0 0 0 0 0 0 0 0 0 0 0 15-17 0 0 0 0 0 0 0 0 0 0 0 0	0	0
Minor in Establishment 0 0 0 0 0 0 0 0 0 0 0 0 0 0 0	0	0
Furnish to Minor 0 0 0 0 0 0 0 0 0 0 0 0 0 0	0	0
Sell to Minor 0 0 0 0 0 0 0 0 0 0 0 0 0 0 0 0	0	0
False ID 0 0 0 0 0 0 0 0 0 0 0 0	0	0
BAC 0	0	0.111
PBT 0 0 0 0 0 0.111 0 0 0 Intoximeter 0 0 0 0.229 0 0 0 0 0 0	0	0.111
TREFUSED	0	0.223
Accident Related 0 0 0 0 0 0 0 0 0 0 0 0 0 0	0	0
Location of Offense		
Bar 0 0 0 0 0 0 0 0 0 0 0 0 0 0	0	0
Other 0 0 0 0 0 0 0 0 0 0 0 0 0 0 0 0 0 0 0	0	0
Park 0 0 0 0 0 0 0 0 0 0 Parking Lot 0 0 0 0 0 0 1 0 0 0 0	0	0
Faiking LOI	0	0
Restaurant 0 0 0 0 0 0 0 0 0 0 0 0 0 0 0	0	0
School 0 0 0 0 0 0 0 0 0 0 0 0 0 0	0	0
Street 1 0 1 0 4 0 7 0 0 0 0	0	13
Vehicle 0 0 0 0 0 0 0 0 0 0 0 0 0	0	0
Where Minor Obt. Alc. 0	0	0
Bar 0 0 0 0 0 0 0 0 0 0 Home 0 <td>0</td> <td>0</td>	0	0
Liquor Store 0 0 0 0 0 0 0 0 0 0 0 0 0	0	0
Party 0 0 0 0 0 0 0 0 0 0 0 0 0 0	0	0
Other Crimes Charged		
Felony 0 0 0 0 0 0 0 0 0 0 0 0 0	0	0
Misdemeanor 1 0 1 0 4 0 3 0 0 0 0	0	9
Assault 0 0 0 0 0 0 0 0 0 0 0 0 0 0 0 0 0 0 0	0	0
Resisting Arrest 0 0 0 0 0 0 0 0 0 0 Interference 0<	0	0
Interference	0	0
Curlew 0 0 0 0 0 0 0 0 0 0 0 0 0		
Possession of Controlled Substance 0 0 0 0 0 0 0 0 0 0 0 0 0 0	0	0

Powell PD : January - Decembe	r 2018												
													Totals
	Jan.	Feb.	Mar.	Apr.	May	Jun.	July	Aug.	Sept.	Oct.	Nov.	Dec.	& Ave.
Total Arrests	23	5	7	12	18	14	0	1	3	5	4	5	97
Over 21 18-20	0 22	5	0 4	0 11	1 13	2	0	0	0	5	2	0 4	3 70
15-17	1	0	3	1	4	11	0	0	2	0	1	1	24
14 and Under	0	0	0	0	0	0	0	0	0	0	0	0	0
Age Unknown	0	0	0	0	0	0	0	0	0	0	0	0	0
Total Cite/Release	23	5	6	12	17	12	0	1	2	5	4	4	91
Juvenile Cite/Release	1	0	2	1	4	10	0	0	1	0	1	1	21
Total Arrest/Custody	0	0	1	0	1	2	0	0	1	0	0	1	6
Juvenile Arrest/Custody	0	0	1	0	0	1	0	0	1	0	0	0	3
Day of Week			-	0		0	0		0	0	2	0	7
Monday Tuesday	0	0	5	0	0	0	0	0	1	0	0	0	3
Wednesday	20	0	0	0	0	1	0	0	0	0	0	2	23
Thursday	0	0	2	8	0	7	0	0	0	0	1	0	18
Friday	0	0	0	0	0	0	0	0	0	0	1	2	3
Saturday	2	5	0	4	8	3	0	0	2	5	0	1	30
Sunday	0	0	0	0	9	3	0	1	0	0	0	0	13
Time													ļ
10am-4pm	1	0	2	0	0	0	0	0	0	0	2	0	5
4pm-10pm	0	0	0	0	0	0	0	0	0	1	1	2	4
10pm-12am 12am-2am	21 0	5 0	0	3	7	2 10	0	0	0	0	0	0	38 16
2am-4am	0	0	5	5	10	10	0	0	2	4	0	0	27
4am-10am	1	0	0	4	0	1	0	0	0	0	0	1	7
Age and Gender													
Female 14 and under	0	0	0	0	0	0	0	0	0	0	0	0	0
Female 15-17	1	0	1	0	2	3	0	0	0	0	0	0	7
Female 18-20	9	1	0	3	4	0	0	0	0	1	1	0	19
Female over 21	0	0	0	0	0	0	0	0	0	0	1	0	1
Female no age	0	0	0	0	0	0	0	0	0	0	0	0	0
Male 14 and under Male 15-17	0	0	2	1	0 2	8	0	0	2	0	1	1	17
Male 18-20	13	4	4	8	9	2	0	1	1	4	1	4	51
Male over 21	0	0	0	0	1	1	0	0	0	0	0	0	2
Male no age	0	0	0	0	0	0	0	0	0	0	0	0	0
MIP	23	5	7	10	17	10	0	1	2	5	3	4	87
17 and Under	1	0	3	1	4	9	0	0	1	0	1	1	21
18-20	22	5	4	9	13	1	0	1	1	5	2	3	66
14 and Under	0	0	0	0	0	0	0	0	0	0	0	0	0
15-17	1	0	3	1	4	9	0	0	1	0	1	1	21
DUI 17 and Under	0	0	0	0	0	0	0	0	0	0	0	0	0
18-20	0	0	0	1	0	0	0	0	0	0	0	0	1
21 and Over	0	0	0	0	0	0	0	0	0	0	0	0	0
Open Container	0	0	0	0	0	0	0	0	0	0	0	0	0
Youthful Offender	0	0	0	1	0	2	0	0	1	0	0	1	5
Public Intoxication	0	0	0	0	0	0	0	0	0	0	0	0	0
17 and Under	0	0	0	0	0	0	0	0	0	0	0	0	0
18-20	0	0	0	0	0	0	0	0	0	0	0	0	0
21 and Over	0	0	0	0	0	0	0	0	0	0	0	0	0
14 and Under 15-17	0	0	0	0	0	0	0	0	0	0	0	0	0
Minor in Establishment	0	0	0	0	0	0	0	0	0	0	0	0	0
Furnish to Minor	0	0	2	0	1	2	0	0	0	0	1	0	6
Sell to Minor	0	0	0	0	0	0	0	0	0	0	0	0	0
False ID	0	0	0	0	1	0	0	0	0	0	0	0	1
BAC													
PBT	0.106	0.045	0.083	0.120	0.056	0.069	0	0	0.062	0.055	0.137	0.085	0.082
Intoximeter	0	0	0	0	0	0	0	0	0	0	0	0	0.000
Refused Accident Related	0	0	0	0	0	0	0	0	0	0	0	0	0
Location of Offense	U	U	U	U	, u	U	U	U	U	U	U	U	U
Bar	0	0	0	0	0	0	0	0	0	0	0	0	0
Other	0	0	0	0	0	0	0	0	0	0	0	0	0
Park	0	0	0	0	0	0	0	0	0	0	0	0	0
Parking Lot	0	0	0	0	0	0	0	0	0	0	0	0	0
Residence	22	5	5	3	14	8	0	0	0	0	0	0	57
Restaurant	0	0	0	0	0	0	0	0	0	0	0	0	0
School	0	0	2	0	0	0	0	0	0	0	0	0	2
Street Vehicle	0	0	0	9	3	1 4	0	0 1	3	5	0 4	5	4 32
Where Minor Obt. Alc.	1	U	U	9	U	4	U	1	3	3	4	3	52
Bar	0	0	0	0	0	0	0	0	0	0	0	0	0
Home	0	0	0	0	1	0	0	0	0	0	0	0	1
Liquor Store	0	0	0	0	0	0	0	0	0	0	0	0	0
Party	21	5	5	5	14	7	0	0	0	0	0	0	57
Other Crimes Charged													
Felony	0	0	0	0	0	0	0	0	0	0	0	0	0
Misdemeanor	0	0	0	0	0	0	0	0	0	0	0	0	0
Assault	0	0	0	0	0	0	0	0	0	0	0	0	0
Resisting Arrest	0	0	0	0	0	0	0	0	0	0	0	0	0
Interference Disturbance	0	0	0	0	0	0	0	0	0	0	0	0	0
Curfew	0	0	0	0	0	0	0	0	0	0	0	0	0
Possession of Controlled Substance	0	0	0	0	1	0	0	0	2	0	0	0	3
									-				

Rawlins : January - December 2	2018												
													Totals
	Jan.	Feb.	Mar.	Apr.	May	Jun.	July	Aug.	Sept.	Oct.	Nov.	Dec.	& Ave.
Total Arrests	0	0	1	3	1	7	8	4	1	3	16	4	48
Over 21 18-20	0	0	0	2	0	5	1 1	0	0	0	4 10	3	10 23
15-17	0	0	0	0	1	0	5	3	0	2	2	0	13
14 and Under	0	0	0	0	0	1	1	0	0	0	0	0	2
Age Unknown	0	0	0	0	0	0	0	0	0	0	0	0	0
Total Cite/Release	0	0	0	3	1	4	7	2	1	3	14	3	38
Juvenile Cite/Release	0	0	0	0	1	1	5	2	0	2	2	0	13
Total Arrest/Custody	0	0	1	0	0	3	1	2	0	0	2	1	10
Juvenile Arrest/Custody	0	0	0	0	0	0	1	1	0	0	0	0	2
Day of Week Monday	0	0	0	0	0	0	0	2	1	0	0	0	3
Tuesday	0	0	0	3	0	4	2	0	0	0	0	0	9
Wednesday	0	0	0	0	0	0	3	0	0	0	0	0	3
Thursday	0	0	1	0	0	0	2	1	0	0	4	2	10
Friday	0	0	0	0	0	0	0	0	0	0	0	0	0
Saturday	0	0	0	0	1	2	1	1	0	0	12	2	19
Sunday	0	0	0	0	0	1	0	0	0	3	0	0	4
Time	0	0	0	0	0	1	0	1	1	0	0	0	3
10am-4pm 4pm-10pm	0	0	0	0	0	0	0	1	0	1	0	4	6
10pm-12am	0	0	0	3	1	0	4	1	0	0	4	0	13
12am-2am	0	0	0	0	0	4	1	0	0	2	0	0	7
2am-4am	0	0	0	0	0	1	1	1	0	0	12	0	15
4am-10am	0	0	1	0	0	1	2	0	0	0	0	0	4
Age and Gender													
Female 14 and under	0	0	0	0	0	1	1	0	0	0	0	0	2
Female 15-17	0	0	0	0	0	3	0	0	0	0	2	0	3 9
Female 18-20	0	0	0	2	0	0	1	0	0	0	0	0 2	4
Female over 21 Female no age	0	0	0	0	0	0	0	0	0	0	0	0	0
Male 14 and under	0	0	0	0	0	0	0	0	0	0	0	0	0
Male 15-17	0	0	0	0	1	0	4	3	0	2	0	0	10
Male 18-20	0	0	1	0	0	2	1	1	1	1	6	1	14
Male over 21	0	0	0	0	0	1	0	0	0	0	4	1	6
Male no age	0	0	0	0	0	0	0	0	0	0	0	0	0
MIP	0	0	0	2	0	5	6	3	1	3	12	1	33
17 and Under 18-20	0	0	0	0 2	0	4	5 1	1	0	1	2 10	0	12 21
14 and Under	0	0	0	0	0	1	1	0	0	0	0	0	2
15-17	0	0	0	0	0	0	4	2	0	2	2	0	10
DUI	0	0	0	0	1	2	2	1	0	0	0	1	7
17 and Under	0	0	0	0	1	0	2	1	0	0	0	0	4
18-20	0	0	0	0	0	2	0	0	0	0	0	0	2
21 and Over	0	0	0	0	0	0	0	0	0	0	0	1	1
Open Container	0	0	1	0	1	0	1	1	0	0	0	0	4
Youthful Offender Public Intoxication	0	0	0	0	0	0	0	0	0	0	0	0	2
17 and Under	0	0	0	0	0	0	0	0	0	0	0	0	0
18-20	0	0	0	0	0	0	0	1	0	0	0	0	1
21 and Over	0	0	0	0	0	0	0	0	0	0	1	0	1
14 and Under	0	0	0	0	0	0	0	0	0	0	0	0	0
15-17	0	0	0	0	0	0	0	0	0	0	0	0	0
Minor in Establishment	0	0	0	0	0	0	0	0	0	0	0	0	0
Furnish to Minor	0	0	0	0	0	0	0	0	0	0	3	2	8
Sell to Minor False ID	0	0	0	0	0	0	0	0	0	0	0	0	0
BAC		 			_ <u> </u>				_ <u> </u>		-		
PBT	0	0	0.296	0.073	0.190	0.064	0.132	0.145	0	0	0.210	0	0.158
Intoximeter	0	0	0.246	0	0.14	0.09	0.08	0	0	0	0	0.133	0.138
Refused	0	0	0	0	0	1	1	0	0	0	0	0	2
Accident Related	0	0	0	0	0	0	0	0	0	0	0	0	0
Location of Offense Bar	0	0	0	0	0	0	0	0	0	0	0	2	2
Other	0	0	0	0	0	0	0	0	0	0	0	0	0
Park	0	0	0	0	0	0	0	0	0	0	0	0	0
Parking Lot	0	0	0	0	1	1	2	1	0	0	0	0	5
Residence	0	0	0	3	0	4	2	3	0	3	16	2	33
Restaurant	0	0	0	0	0	0	0	0	0	0	0	0	0
School	0	0	0	0	0	0	0	0	0	0	0	0	0
Street	0	0	0	0	0	2	0	0	0	0	0	0	2
Vehicle Where Minor Obt. Alc.	0	0	1	0	0	0	3	0	1	0	0	0	5
Bar	0	0	0	0	0	0	0	0	0	0	0	0	0
Home	0	0	0	0	0	0	0	0	0	1	0	0	1
Liquor Store	0	0	0	0	0	0	0	0	0	0	0	0	0
Party	0	0	0	0	0	3	0	0	0	2	16	2	23
Other Crimes Charged													
Felony	0	0	0	0	0	0	0	0	0	0	0	0	0
Misdemeanor	0	0	1	0	1	0	2	0	0	0	0	0	4
Assault	0	0	0	0	0	1	0	0	0	0	0	2	3
Resisting Arrest Interference	0	0	0	0	0	0	0	0 1	0	0	0	0	0
Disturbance	0	0	0	0	0	0	0	0	0	0	0	0	0
Curfew	0	0	0	0	0	0	0	0	0	0	0	0	0
Possession of Controlled Substance	0	0	0	0	0	0	1	0	0	0	0	0	1

Rock Springs : January - Decem	ber 2018												
nock springs . sundary Becen	DC: 2010												Totals
	Jan.	Feb.	Mar.	Apr.	May	Jun.	July	Aug.	Sept.	Oct.	Nov.	Dec.	& Ave.
Total Arrests	5	1	2	2	3	2	18	19	7	11	6	6	82
Over 21 18-20	0	0	2	0	0 2	0	0 13	3 14	3	0 8	0 4	0 4	3 54
15-17	4	0	0	1	1	1	4	2	4	3	2	1	23
14 and Under	0	0	0	0	0	0	1	0	0	0	0	1	2
Age Unknown	0	0	0	0	0	0	0	0	0	0	0	0	0
Total Cite/Release	3	1	2	0	3	2	18	13	6	8	4	5	65
Juvenile Cite/Release	2	0	0	0	1	1	5	2	4	3	1	2	21
Total Arrest/Custody Juvenile Arrest/Custody	2	0	0	1	0	0	0	6	0	3	1	0	17 4
Day of Week	2	, ·	0	1	-	0	, ·	0	0	, , , , , , , , , , , , , , , , , , ,	1	0	7
Monday	0	0	0	2	0	0	0	0	0	5	0	0	7
Tuesday	0	0	0	0	0	1	5	1	0	1	1	0	9
Wednesday	2	0	0	0	0	0	0	2	0	2	0	1	7
Thursday	0	0	0	0	2	0	5	3 5	2	0	0 2	0	5 17
Friday Saturday	0	0	0	0	0	0	2	4	3	0	1	1	11
Sunday	3	0	2	0	0	1	6	4	2	2	2	4	26
Time													
10am-4pm	0	0	0	0	0	0	0	0	2	0	1	1	4
4pm-10pm	0	0	0	0	0	0	3	1	0	3	2	0	9
10pm-12am 12am-2am	0 3	0	0	0	0	1 1	7	9	0	2	0 2	0	19 22
2am-4am	0	0	2	2	2	0	1	0	1	3	1	1	13
4am-10am	2	0	0	0	1	0	0	3	3	2	0	4	15
Age and Gender													
Female 14 and under	0	0	0	0	0	0	0	0	0	0	0	0	0
Female 15-17 Female 18-20	4 1	0	0	0	0 1	0	3 8	0 4	3	2	0	0	14 20
Female 16-20 Female over 21	0	0	0	0	0	0	0	0	0	0	0	0	0
Female no age	0	0	0	0	0	0	0	0	0	0	0	0	0
Male 14 and under	0	0	0	0	0	0	1	0	0	0	0	1	2
Male 15-17	0	0	0	1	1	0	1	2	1	1	1	1	9
Male 18-20	0	1	2	1	0	0	5	10	2	4	4	3	34
Male over 21 Male no age	0	0	0	0	0	0	0	3	0	0	0	0	3 0
MIP	4	1	2	0	2	2	6	11	7	9	5	6	55
17 and Under	3	0	0	0	1	1	2	1	4	3	2	2	19
18-20	1	1	2	0	1	1	4	10	3	6	3	4	36
14 and Under	0	0	0	0	0	0	1	0	0	0	0	1	2
15-17 DUI	3	0	0	0	0	0	0	0	4 0	3	2	0	17 3
17 and Under	1	0	0	0	0	0	0	0	0	0	0	0	1
18-20	0	0	0	1	0	0	0	0	0	0	1	0	2
21 and Over	0	0	0	0	0	0	0	0	0	0	0	0	0
Open Container	0	0	0	0	1	0	0	0	0	0	0	0	1
Youthful Offender	0	0	0	0	0	0	0	0	0	0	0	0	0
Public Intoxication 17 and Under	0	0	0	1 1	0	0	0	3	0	0	0	0	6
18-20	0	0	0	0	0	0	0	2	0	2	0	0	4
21 and Over	0	0	0	0	0	0	0	1	0	0	0	0	1
14 and Under	0	0	0	0	0	0	0	0	0	0	0	0	0
15-17	0	0	0	1	0	0	0	0	0	0	0	0	1
Minor in Establishment Furnish to Minor	0	0	0	0	0	0	0	5	0	0	0	0	0 5
Sell to Minor	0	0	0	0	0	0	0	0	0	0	0	0	0
False ID	2	0	0	0	0	0	0	0	0	0	0	0	2
BAC													
PBT	0.124	0.700	0.124	0.124	0.133	0.150	0.050	0.148	0.111	0.075	0.123	0.162	0.169
Intoximeter Refused	0	0	0	0	0	0	0	0	0	0	0	0	0.000
Accident Related	0	0	0	0	0	0	0	0	0	0	0	0	0
Location of Offense													
Bar	0	0	0	0	0	0	0	0	0	0	0	0	0
Other	0	1	0	1	0	1	5	10	0	0	2	0	20
Park Parking Lot	0 2	0	0	0	0	0	0	0	0	0 2	0	0	0 4
Residence	3	0	0	0	0	1	11	8	3	6	1	5	38
Restaurant	0	0	0	0	0	0	0	0	0	0	0	0	0
School	0	0	0	0	0	0	0	0	0	0	1	0	1
Street	0	0	2	1	1	0	0	1	3	3	2	1	14
Vehicle	0	0	0	0	0	0	0	0	0	0	0	0	0
Where Minor Obt. Alc. Bar	2	0	0	0	0	0	0	0	0	0	0	0	2
Home	0	0	0	0	0	0	0	0	0	0	0	0	0
Liquor Store	0	0	0	0	0	0	0	0	0	0	0	0	0
Party	3	0	0	0	0	0	0	0	0	0	0	0	3
Other Crimes Charged													
Felony	0	0	0	0	0	0	0	0	0	0	0	0	0
Misdemeanor Assault	0	0	0	0	0	0	0	0	0	0	0	0	0
Resisting Arrest	0	0	0	0	0	0	0	0	0	0	0	0	0
Interference	0	0	0	0	0	0	1	0	1	0	0	0	2
Disturbance	0	0	0	0	0	0	0	0	1	0	0	0	1
Curfew	0	0	0	0	2	0	0	0	1	0	0	1	4
Possession of Controlled Substance	0	0	0	0	1	0	0	0	1	0	0	1	3

Sheridan PD : January - Decem	ber 2018												
,													Totals
	Jan.	Feb.	Mar.	Apr.	May	Jun.	July	Aug.	Sept.	Oct.	Nov.	Dec.	& Ave.
Total Arrests	33	9	4	8	2	4	18	1	2	1	3	6	91
Over 21 18-20	1 28	1 5	0 4	5	1 1	0 4	1 14	0	2	0	3	6	5 74
15-17	4	2	0	1	0	0	3	0	0	0	0	0	10
14 and Under	0	1	0	1	0	0	0	0	0	0	0	0	2
Age Unknown	0	0	0	0	0	0	0	0	0	0	0	0	0
Total Cite/Release	31	7	3	7	2	2	17	1	2	0	3	6	81
Juvenile Cite/Release	4	3	0	2	0	0	3	0	0	0	0	0	12
Total Arrest/Custody	2	2	1	1	0	2	1	0	0	1	0	0	10
Juvenile Arrest/Custody	0	0	0	0	0	0	0	0	0	0	0	0	0
Day of Week								_		_			-
Monday	0 2	2	0	0 2	2	0	0	0	0	0	0	0	8
Tuesday Wednesday	1	0	0	0	0	0	0	0	0	0	0	0	1
Thursday	30	0	0	5	0	2	2	0	0	0	1	0	40
Friday	0	0	0	1	0	0	4	1	0	0	2	0	8
Saturday	0	4	1	0	0	1	4	0	1	0	0	6	17
Sunday	0	2	3	0	0	1	8	0	1	1	0	0	16
Time													
10am-4pm	0	0	0	0	0	1	0	0	0	0	0	0	1
4pm-10pm	2	3	0	4	0	0	2	0	0	0	0	0	11
10pm-12am	0	2	0	2	2	2	4	0	0	0	1	6	19
12am-2am	2	2	3	1	0	1	10	0	1	1	0	0	21
2am-4am	29	1	0	0	0	0	2	1	1	0	2	0	36
4am-10am	0	1	1	1	0	0	0	0	0	0	0	0	3
Age and Gender	0	4	0	_	_	^	0	^	0	0		0	4
Female 14 and under Female 15-17	0	1	0	0	0	0	0	0	0	0	0	0	1
Female 18-20	9	1	1	0	0	0	7	1	0	0	1	2	22
Female over 21	1	1	0	1	0	0	0	0	0	0	0	0	3
Female no age	0	0	0	0	0	0	0	0	0	0	0	0	0
Male 14 and under	0	0	0	1	0	0	0	0	0	0	0	0	1
Male 15-17	4	1	0	1	0	0	3	0	0	0	0	0	9
Male 18-20	19	4	3	5	1	4	7	0	2	1	2	4	52
Male over 21	0	0	0	0	1	0	1	0	0	0	0	0	2
Male no age	0	0	0	0	0	0	0	0	0	0	0	0	0
MIP	32	5	4	4	1	2	17	1	1	1	3	6	77
17 and Under	4	2	0	1	0	0	3	0	0	0	0	0	10
18-20	28	3	4	3	1	2	14	1	1	1	3	6	67
14 and Under	0	1	0	1	0	0	0	0	0	0	0	0	2
15-17 DUI	4 0	1 2	0	0 1	0	0 2	3	0	0	0	0	0	8 5
17 and Under	0	1	0	0	0	0	0	0	0	0	0	0	1
18-20	0	1	0	1	0	2	0	0	0	0	0	0	4
21 and Over	0	0	0	0	0	0	0	0	0	0	0	0	0
Open Container	1	0	0	0	0	0	1	0	0	0	0	0	2
Youthful Offender	0	1	0	0	0	0	0	0	0	0	0	0	1
Public Intoxication	0	0	0	0	0	0	0	0	1	0	0	0	1
17 and Under	0	0	0	0	0	0	0	0	0	0	0	0	0
18-20	0	0	0	0	0	0	0	0	1	0	0	0	1
21 and Over	0	0	0	0	0	0	0	0	0	0	0	0	0
14 and Under	0	0	0	0	0	0	0	0	0	0	0	0	0
15-17	0	0	0	0	0	0	0	0	0	0	0	0	0
Minor in Establishment Furnish to Minor	0	0	0	0 1	0	0	0	0	0	0	0	0	6
Sell to Minor	0	0	0	0	0	0	0	0	0	0	0	0	0
False ID	0	0	0	0	0	0	0	0	0	0	0	0	0
BAC	-	_					-	_	-		-	-	
PBT	0.100	0.029	0.098	0.087	0.040	0.137	0.096	0.015	0.040	0.174	0.115	0.053	0.082
Intoximeter	0	0	0	0	0	0	0	0	0	0	0	0	0.000
Refused	0	1	0	0	0	1	3	0	0	0	1	0	6
Accident Related	0	0	0	0	0	0	0	0	0	0	0	0	0
Location of Offense													
Bar	0	0	0	0	0	0	1	0	0	0	0	0	1
Other	2	0	0	0	0	1	0	0	0	0	0	0	3
Park Parking Lot	0	0 2	0	0	0	0	0	0	0	0	0	0	3
Parking Lot Residence	30	0	1	5	2	0	2	0	1	1	2	4	48
Restaurant	0	0	0	0	0	0	0	0	0	0	0	1	1
School	0	2	0	1	0	0	0	0	1	0	0	0	4
Street	1	5	3	1	0	3	15	0	0	0	0	0	28
Vehicle	0	0	0	0	0	0	0	0	0	0	0	0	0
Where Minor Obt. Alc.													
Bar	0	0	0	0	0	0	1	1	0	0	0	0	2
Home	0	0	0	0	0	0	0	0	0	0	0	0	0
Liquor Store	0	0	0	0	0	0	0	0	0	0	0	0	0
Party	0	0	0	0	0	0	0	0	0	0	0	0	0
Other Crimes Charged								_	_		_	-	_
Felony	0	0	0	0	0	0	0	0	0	0	0	0	0
Misdemeanor	2	1	1	2	0	1	1	0	0	0	0	0	8
Assault Resisting Arrest	0	0	0	0	0	0	0	0	0	0	0	0	0
Resisting Arrest	0	0	0	0	0	0	0	0	0	0	0	0	0
Interference Disturbance	0	0	0	0	0	0	0	0	0	0	0	0	0
Curfew	0	1	0	0	0	0	0	0	0	0	0	0	1
Possession of Controlled Substance	0	0	0	2	0	0	0	0	0	0	0	0	2
		. ,					, ,			· ·			

Teton : January - December	2018												
Total Tallaci, Describer													Totals
	Jan.	Feb.	Mar.	Apr.	May	Jun.	July	Aug.	Sept.	Oct.	Nov.	Dec.	& Ave.
Total Arrests	0	4	0	0	0	0	2	13	3	0	0	0	22
Over 21	0	0	0	0	0	0	0	0	0	0	0	0	0
18-20	0	1	0	0	0	0	2	2	0	0	0	0	5
15-17 14 and Under	0	3	0	0	0	0	0	11	3	0	0	0	17
Age Unknown	0	0	0	0	0	0	0	0	0	0	0	0	0
Total Cite/Release	0	4	0	0	0	0	2	13	3	0	0	0	22
Juvenile Cite/Release	0	3	0	0	0	0	0	11	3	0	0	0	17
Total Arrest/Custody	0	0	0	0	0	0	0	0	0	0	0	0	0
Juvenile Arrest/Custody	0	0	0	0	0	0	0	0	0	0	0	0	0
Day of Week							-						
Monday	0	0	0	0	0	0	2	0	0	0	0	0	2
Tuesday	0	0	0	0	0	0	0	0	0	0	0	0	0
Wednesday	0	0	0	0	0	0	0	0	0	0	0	0	0
Thursday	0	0	0	0	0	0	0	0	3	0	0	0	3
Friday	0	0	0	0	0	0	0	0	0	0	0	0	0
Saturday	0	4	0	0	0	0	0	13	0	0	0	0	17
Sunday	0	0	0	0	0	0	0	0	0	0	0	0	0
Time	-	0	0	0	0	0	0	0	0	0	0	0	
10am-4pm 4pm-10pm	0	0 4	0	0	0	0	2	0	3	0	0	0	9
4pm-10pm 10pm-12am	0	0	0	0	0	0	0	13	0	0	0	0	13
12am-2am	0	0	0	0	0	0	0	0	0	0	0	0	0
2am-4am	0	0	0	0	0	0	0	0	0	0	0	0	0
4am-10am	0	0	0	0	0	0	0	0	0	0	0	0	0
Age and Gender													
Female 14 and under	0	0	0	0	0	0	0	0	0	0	0	0	0
Female 15-17	0	1	0	0	0	0	0	5	3	0	0	0	9
Female 18-20	0	0	0	0	0	0	0	0	0	0	0	0	0
Female over 21	0	0	0	0	0	0	0	0	0	0	0	0	0
Female no age	0	0	0	0	0	0	0	0	0	0	0	0	0
Male 14 and under	0	0	0	0	0	0	0	0	0	0	0	0	0
Male 15-17	0	2	0	0	0	0	0	6	0	0	0	0	8
Male 18-20	0	1	0	0	0	0	0	0	0	0	0	0	5
Male over 21 Male no age	0	0	0	0	0	0	0	0	0	0	0	0	0
MIP	0	0	0	0	0	0	2	13	3	0	0	0	18
17 and Under	0	0	0	0	0	0	0	11	3	0	0	0	14
18-20	0	0	0	0	0	0	2	2	0	0	0	0	4
14 and Under	0	0	0	0	0	0	0	0	0	0	0	0	0
15-17	0	0	0	0	0	0	0	11	3	0	0	0	14
DUI	0	0	0	0	0	0	0	0	0	0	0	0	0
17 and Under	0	0	0	0	0	0	0	0	0	0	0	0	0
18-20	0	0	0	0	0	0	0	0	0	0	0	0	0
21 and Over	0	0	0	0	0	0	0	0	0	0	0	0	0
Open Container	0	0	0	0	0	0	0	0	0	0	0	0	0
Youthful Offender	0	0	0	0	0	0	0	0	0	0	0	0	0
Public Intoxication	0	0	0	0	0	0	0	0	0	0	0	0	0
17 and Under 18-20	0	0	0	0	0	0	0	0	0	0	0	0	0
21 and Over	0	0	0	0	0	0	0	0	0	0	0	0	0
14 and Under	0	0	0	0	0	0	0	0	0	0	0	0	0
15-17	0	0	0	0	0	0	0	0	0	0	0	0	0
Minor in Establishment	0	0	0	0	0	0	0	0	0	0	0	0	0
Furnish to Minor	0	0	0	0	0	0	0	0	0	0	0	0	0
Sell to Minor	0	0	0	0	0	0	0	0	0	0	0	0	0
False ID	0	0	0	0	0	0	0	0	0	0	0	0	0
BAC													
PBT	0	0	0	0	0	0	0.185	0.109	0.100	0	0	0	0.131
Intoximeter	0	0	0	0	0	0	0	0	0	0	0	0	0.000
Refused	0	0	0	0	0	0	0	0	0	0	0	0	0
Accident Related	0	0	0	0	0	0	0	0	0	0	0	0	0
Location of Offense				_							_	_	_
Bar Other	0	0 4	0	0	0	0	0	0 13	0	0	0	0	0 17
Park	0	0	0	0	0	0	2	0	0	0	0	0	2
Parking Lot	0	0	0	0	0	0	0	0	3	0	0	0	3
Residence	0	0	0	0	0	0	0	0	0	0	0	0	0
Restaurant	0	0	0	0	0	0	0	0	0	0	0	0	0
School	0	0	0	0	0	0	0	0	0	0	0	0	0
Street	0	0	0	0	0	0	0	0	0	0	0	0	0
Vehicle	0	0	0	0	0	0	0	0	0	0	0	0	0
Where Minor Obt. Alc.													
Bar	0	0	0	0	0	0	0	0	0	0	0	0	0
Home	0	0	0	0	0	0	0	0	3	0	0	0	3
Liquor Store	0	0	0	0	0	0	0	0	0	0	0	0	0
Party	0	0	0	0	0	0	2	13	0	0	0	0	15
Other Crimes Charged			_	_		_	_	-	_	_		_	
Felony	0	0	0	0	0	0	0	0	0	0	0	0	0
Misdemeanor	0	6	0	0	0	0	0	0	0	0	0	0	6
Assault	U	0	0	0	0	0	0	0	0	0	0	0	0
Assault	0					U		U	U	, ,			
Resisting Arrest	0							n	n				n
Resisting Arrest Interference	0	0	0	0	0	0	0	0	0	0	0	0	0
Resisting Arrest								0 0 0	0 0 0				0 0 0

Torrington : January - Decembe	er 2018												
,													Totals
	Jan.	Feb.	Mar.	Apr.	May	Jun.	July	Aug.	Sept.	Oct.	Nov.	Dec.	& Ave.
Total Arrests Over 21	0	0	13 0	0	3 0	3 0	0	0	0	0	0	0	30 0
18-20	2	0	11	1	1	1	0	1	0	1	1	1	20
15-17	2	1	2	0	2	2	0	0	0	0	0	0	9
14 and Under	0	0	0	0	0	0	0	0	0	0	0	0	0
Age Unknown	0	0	0	0	0	0	0	0	0	1	0	0	1
Total Cite/Release	3	1	13	1	3	3	0	0	0	1	0	1	26
Juvenile Cite/Release Total Arrest/Custody	2	0	0	0	0	0	0	0	0	0	0	0	9
Juvenile Arrest/Custody	0	0	0	0	0	0	0	0	0	0	0	0	0
Day of Week	-									-			
Monday	`	0	0	0	0	0	0	0	0	0	0	0	0
Tuesday	0	0	0	0	0	0	0	0	0	0	1	0	1
Wednesday	1	0	1	0	0	0	0	0	0	1	0	0	3
Thursday Friday	0	0	2	0	0	0 2	0	0	0	0	0	0	5
Saturday	2	0	10	0	0	1	0	0	0	0	0	0	13
Sunday	1	0	0	1	3	0	0	0	0	0	0	0	5
Time													
10am-4pm	0	0	0	0	0	0	0	0	0	0	0	0	0
4pm-10pm	0	0	0	0	0	0	0	0	0	1	0	0	1
10pm-12am 12am-2am	3	0	3 5	0	3	0	0	0	0	0	0	0	10 12
2am-4am	0	0	5	0	0	1	0	0	0	0	0	0	6
4am-10am	0	0	0	0	0	0	0	0	0	0	0	0	0
Age and Gender													
Female 14 and under	0	0	0	0	0	0	0	0	0	0	0	0	0
Female 15-17	0	0	2 8	0	2	0	0	0	0	0	0	0	10
Female 18-20 Female over 21	0	0	0	0	0	0	0	0	0	0	0	0	0
Female no age	0	0	0	0	0	0	0	0	0	0	0	0	0
Male 14 and under	0	0	0	0	0	0	0	0	0	0	0	0	0
Male 15-17	2	1	0	0	0	2	0	0	0	0	0	0	5
Male 18-20	1	0	3	1	0	1	0	1	0	1	1	1	10
Male over 21	0	0	0	0	0	0	0	0	0	0	0	0	0
Male no age MIP	4	1	12	1	3	2	0	0	0	0	1	1	25
17 and Under	2	1	2	0	2	2	0	0	0	0	0	0	9
18-20	2	0	10	1	1	0	0	0	0	0	1	1	16
14 and Under	0	0	0	0	0	0	0	0	0	0	0	0	0
15-17	2	1	2	0	2	2	0	0	0	0	0	0	9
DUI 17 and Under	0	0	0	0	0	0	0	0	0	0	0	0	3 0
18-20	0	0	1	0	0	0	0	1	0	1	0	0	3
21 and Over	0	0	0	0	0	0	0	0	0	0	0	0	0
Open Container	0	0	0	0	0	1	0	0	0	0	0	0	1
Youthful Offender	0	0	0	0	0	0	0	0	0	0	0	0	0
Public Intoxication	0	0	0	0	0	0	0	0	0	0	0	0	0
17 and Under 18-20	0	0	0	0	0	0	0	0	0	0	0	0	0
21 and Over	0	0	0	0	0	0	0	0	0	0	0	0	0
14 and Under	0	0	0	0	0	0	0	0	0	0	0	0	0
15-17	0	0	0	0	0	0	0	0	0	0	0	0	0
Minor in Establishment	0	0	0	0	0	0	0	0	0	0	0	0	0
Furnish to Minor	0	0	0	0	0	0	0	0	0	1	0	0	1
Sell to Minor False ID	0	0	0	0	0	0	0	0	0	0	0	0	0
BAC	- 0	-	0	0	0	0	0	- 0	0	-	0	0	-
PBT	0.165	0.243	0.130	0.153	0.193	0.018	0	0	0	0	0	0	0.113
Intoximeter	0	0	0	0	0	0	0	0	0	0.11	0	0	0.110
Refused	0	0	1	0	0	0	0	0	0	0	0	0	1
Accident Related Location of Offense	0	0	0	0	0	0	0	0	0	0	0	0	0
Bar Offense	0	0	0	0	0	0	0	0	0	0	0	0	0
Other	0	0	0	0	0	0	0	0	0	0	0	0	0
Park	0	0	0	0	0	0	0	0	0	0	0	0	0
Parking Lot	2	0	0	0	0	0	0	0	0	0	0	0	2
Residence	2	1	0	0	0	1	0	0	0	0	0	0	4
Restaurant	0	0	0	0	0	1	0	0	0	0	0	0	1
School Street	0	0	6 7	0	3	0	0	0	0	0	0	0	8 12
Vehicle	0	0	0	0	0	0	0	0	0	1	0	0	1
Where Minor Obt. Alc.													
Bar	0	0	0	0	0	0	0	0	0	0	0	0	0
Home	0	0	0	0	0	0	0	0	0	0	0	0	0
Liquor Store	0	0	0	0	0	0	0	0	0	0	0	0	0
Party Other Crimes Charged	0	0	0	0	0	0	0	0	0	0	0	0	0
Felony	0	0	0	0	0	0	0	0	0	0	0	0	0
Misdemeanor	0	0	0	0	0	0	0	0	0	1	0	0	1
Assault	0	0	0	0	0	0	0	0	0	0	1	0	1
Resisting Arrest	0	0	0	0	0	0	0	0	0	0	0	0	0
Interference	0	0	0	0	0	0	0	0	0	0	0	0	0
Disturbance	0	0	0	0	0	0	0	0	0	0	0	0	0
Curfew Possession of Controlled Substance	0	0	0	0	0	0	0	0	0	0	0	0	0
. Coccosion of Controlled Substitle	J											U	

UW PD : January - December 20	018												
													Totals
	Jan.	Feb.	Mar.	Apr.	May	Jun.	July	Aug.	Sept.	Oct.	Nov.	Dec.	& Ave.
Total Arrests	5	22	3	13	3	0	4	20	78	21	13	10	192
Over 21	0	0	0	1	0	0	0	0	0	0	0	0	1
18-20	4	22	3	12	3	0	4	19	76	20	12	10	185
15-17 14 and Under	0	0	0	0	0	0	0	0	0	1	0	0	6 0
Age Unknown	0	0	0	0	0	0	0	0	0	0	0	0	0
Total Cite/Release	2	21	3	12	2	0	4	20	75	21	13	10	183
Juvenile Cite/Release	1	0	0	0	0	0	0	1	2	1	1	0	6
Total Arrest/Custody	3	1	0	1	1	0	0	0	3	0	0	0	9
Juvenile Arrest/Custody	0	0	0	0	0	0	0	0	0	0	0	0	0
Day of Week			-							-			
Monday	0	0	0	0	0	0	0	5	5	0	0	2	12
Tuesday	0	0	1	3	0	0	0	2	3	0	0	0	9
Wednesday	0	0	0	0	1	0	0	1	2	0	0	0	4
Thursday	2	0	0	2	1	0	1	3	9	0	0	1	19
Friday	0	1	0	1	0	0	0	2	23	6	0	0	33
Saturday	2	14	1	6	0	0	0	2	27	8	6	1	67
Sunday	1	7	1	1	1	0	3	5	9	7	7	6	48
Time	0	1	0	0	0	0	0	0	-	0	1	0	7
10am-4pm	0	1	0	0	0	0	0	3	5 8	0	0	0	15
4pm-10pm 10pm-12am	2	6	0	4	0	0	1	4	47	10	5	1	80
12am-2am	1	4	2	7	2	0	2	10	14	9	7	6	64
2am-4am	1	10	0	1	0	0	1	3	4	2	0	3	25
4am-10am	0	0	1	0	0	0	0	0	0	0	0	0	1
Age and Gender													
Female 14 and under	0	0	0	0	0	0	0	0	0	0	0	0	0
Female 15-17	1	0	0	0	0	0	0	1	2	1	0	0	5
Female 18-20	0	9	1	3	1	0	2	6	27	7	2	1	59
Female over 21	0	0	0	0	0	0	0	0	0	0	0	0	0
Female no age	0	0	0	0	0	0	0	0	0	0	0	0	0
Male 14 and under	0	0	0	0	0	0	0	0	0	0	0	0	0
Male 15-17	0	0	0	0	0	0	0	0	0	0	1	0	1
Male 18-20	4	13	2	9	2	0	2	13	49	13	10	9	126
Male over 21	0	0	0	0	0	0	0	0	0	0	0	0	0
Male no age MIP	0 4	0 21	3	11	0 3	0	4	20	77	0 21	13	10	187
17 and Under	1	0	0	0	0	0	0	1	2	1	1	0	6
18-20	3	21	3	11	3	0	4	19	75	20	12	10	181
14 and Under	0	0	0	0	0	0	0	0	0	0	0	0	0
15-17	1	0	0	0	0	0	0	1	2	1	1	0	6
DUI	1	0	0	0	0	0	0	0	1	0	0	0	2
17 and Under	0	0	0	0	0	0	0	0	0	0	0	0	0
18-20	1	0	0	0	0	0	0	0	1	0	0	0	2
21 and Over	0	0	0	0	0	0	0	0	0	0	0	0	0
Open Container	0	0	0	0	0	0	0	0	0	0	0	0	0
Youthful Offender	0	0	0	0	0	0	0	0	0	0	0	0	0
Public Intoxication	0	0	0	0	0	0	0	0	0	0	0	0	0
17 and Under	0	0	0	0	0	0	0	0	0	0	0	0	0
18-20 21 and Over	0	0	0	0	0	0	0	0	0	0	0	0	0
14 and Under	0	0	0	0	0	0	0	0	0	0	0	0	0
15-17	0	0	0	0	0	0	0	0	0	0	0	0	0
Minor in Establishment	0	0	0	0	0	0	0	0	0	0	0	0	0
Furnish to Minor	0	0	0	1	0	0	0	0	0	0	0	0	1
Sell to Minor	0	0	0	0	0	0	0	0	0	0	0	0	0
False ID	0	2	0	2	0	0	0	1	0	0	0	0	5
BAC													
PBT	0.140	0.132	0.052	0.094	0.026	0	0.113	0.066	0.083	0.059	0.069	0.065	0.082
Intoximeter	0	0	0	0	0	0	0	0	0	0	0	0	0.000
Refused	0	13	0	5	1	0	0	4	19	9	9	3	63
Accident Related	0	0	0	0	0	0	0	0	0	0	0	0	0
Location of Offense				_		_	_	_	_			_	_
Bar	0	0	0	0	0	0	0	0	0	0	0	0	0
Other Park	0	0	0	0	0	0	0	0	8	0	0	0	13 0
Park Parking Lot	3	2	0	4	1	0	0	1	14	0	0	0	25
Residence	2	10	3	8	1	0	0	5	49	20	10	10	118
Restaurant	0	0	0	0	0	0	0	0	0	0	0	0	0
School	0	0	0	0	0	0	0	0	0	0	0	0	0
Street	0	9	0	1	0	0	4	12	7	1	2	0	36
Vehicle	0	0	0	0	0	0	0	0	0	0	0	0	0
Where Minor Obt. Alc.													
Bar	0	7	0	0	1	0	0	0	3	0	0	0	11
Home	1	2	2	2	1	0	0	0	5	0	0	1	14
Liquor Store	0	1	0	0	0	0	0	2	2	0	0	0	5
Party	4	10	1	6	1	0	3	13	65	21	13	9	146
Other Crimes Charged													
Felony	0	0	0	0	0	0	0	0	0	0	0	0	0
Misdemeanor	0	0	0	1	0	0	0	0	0	0	1	0	2
Assault	0	0	0	0	0	0	0	0	0	0	0	0	0
Resisting Arrest	0	0	0	0	0	0	0	0	0	0	0	0	0
Interference	0	0	0	0	0	0	0	0	0	0	0	0	0
Disturbance Curfew	0	0	0	0	0	0	0	0	0	0	0	0	0
Possession of Controlled Substance	1	0	0	0	0	0	0	3	3	0	0	0	7
. Sessession of Controlled Substatice			U			U		ر	ر ا	U		U	

17 and Under	Uinta : January - December 201	18												
Selection Part Pa	,													
Dec-17														
1982														
15-77 0 3 1 0 0 0 0 0 0 0 0 0														
State Color Colo														
App App														
About 10 About 10														
Months	Total Cite/Release		0	2	0	0	0	0	0	0	0	0	1	3
Appendix Personal P														
Description														
Maretyn 0		0	0	0	0	0	0	0	0	0	0	0	0	0
Technology		0	0	0	0	0	0	0	0	0	0	0	1	1
Westweek														
Treaty														
Selection			0		0	0	0	0	0	0		0		0
Service	Friday	0	0	0	0	0	0	0	0	0	0	0	0	0
Transe														
Manuscript		0	0	0	0	0	0	0	0	0	0	0	0	0
Age-Highm		0	0	2	0	0	0	0	0	0	0	0	0	2
Information														
Tabes-Green 0														
Sem-sem														
Ages														
Females 16.17	4am-10am													
Femore 1617														
Female 19-32														
Female not yet														
Femele no age														
Male 1-5-77												1		
Mace 1-17														
Make over 2T		0	0	0	0	0	0	0	0	0		0	0	0
Maler oage	Male 18-20	0	0	0	0	0	0	0	0	0	0	0	1	1
Mery														
77 and Under 0 0 0 2 0 0 0 0 0 0 0 0 0 0 0 0 0 0 0														
18-20														
14 and Under 0 0 0 1 1 0 0 0 0 0 0 0 0 0 0 0 0 0 0														
15-17														
DUI														
18-20	DUI													
21 and Over	17 and Under	0	0	0	0	0	0	0	0	0	0	0	0	0
Open Container O														
Vouthful Offender														
Public Intoxication 0 0 0 0 0 0 0 0 0 0 0 0 0 0 0 0 0 0 0														
17 and Under														
18-20														
14 and Under								0						0
15-17	21 and Over	0	0	0	0	0	0	0	0	0	0	0	0	0
Minor in Stablishment O	14 and Under													
Furnish to Milnor 0 0 0 0 0 0 0 0 0 0 0 0 0 0 0 0 0 0 0												l		
Self to Minor O O O O O O O O O O O O O O O O O O														
False ID														
PBT	False ID													
PBT	BAC													
Refused		0	0	0	0	0	0	0	0	0	0	0	0	0.000
Accident Related 0 0 0 0 0 0 0 0 0 0 0 0 0 0 0 0 0 0 0														
Description of Offense														
Bar 0		0	0	0	0	0	0	0	0	0	0	0	0	0
Other 0 <td></td> <td>n</td> <td>n</td> <td>n</td> <td>0</td> <td>0</td> <td>n</td> <td>n</td> <td>n</td> <td>n</td> <td>n</td> <td>0</td> <td>0</td> <td>n</td>		n	n	n	0	0	n	n	n	n	n	0	0	n
Park 0														
Parking Lot 0 <th< td=""><td></td><td></td><td></td><td></td><td></td><td></td><td></td><td></td><td></td><td></td><td></td><td></td><td></td><td></td></th<>														
Residence 0 0 2 0														
School 0 <td>Residence</td> <td>0</td> <td>0</td> <td>2</td> <td>0</td> <td>0</td> <td>0</td> <td></td> <td>0</td> <td>0</td> <td>0</td> <td>0</td> <td>0</td> <td>2</td>	Residence	0	0	2	0	0	0		0	0	0	0	0	2
Street														
Vehicle 0 </td <td></td>														
Where Minor Obt. Alc. Bar 0														
Bar 0		U	U	U	U	U	U	U	U	U	U	U	U	U
Home 0 0 0 0 0 0 0 0 0 0 0 0 0 0 0 0 0 0 0		0	0	0	0	0	0	0	0	0	0	0	0	0
Liquor Store 0 <t< td=""><td></td><td></td><td></td><td></td><td></td><td></td><td></td><td></td><td></td><td></td><td></td><td></td><td></td><td></td></t<>														
Other Crimes Charged Company Company <td></td>														
Felony 0 <td></td> <td>0</td>		0	0	0	0	0	0	0	0	0	0	0	0	0
Misdemeanor 0 <th< td=""><td></td><td></td><td></td><td></td><td></td><td></td><td></td><td></td><td></td><td></td><td></td><td></td><td></td><td></td></th<>														
Assault 0 0 0 0 0 0 0 0 0 0 0 0 0 0 0 0 0 0 0														
Resisting Arrest 0														
Interference 0 <t< td=""><td></td><td></td><td></td><td></td><td></td><td></td><td></td><td></td><td></td><td></td><td></td><td></td><td></td><td></td></t<>														
Disturbance 0 <th< td=""><td></td><td></td><td></td><td></td><td></td><td></td><td></td><td></td><td></td><td></td><td></td><td></td><td></td><td></td></th<>														
Curfew 0 0 0 0 0 0 0 0 0 0 0 0 0 0 0 0 0														
	Curfew													
	Possession of Controlled Substance													

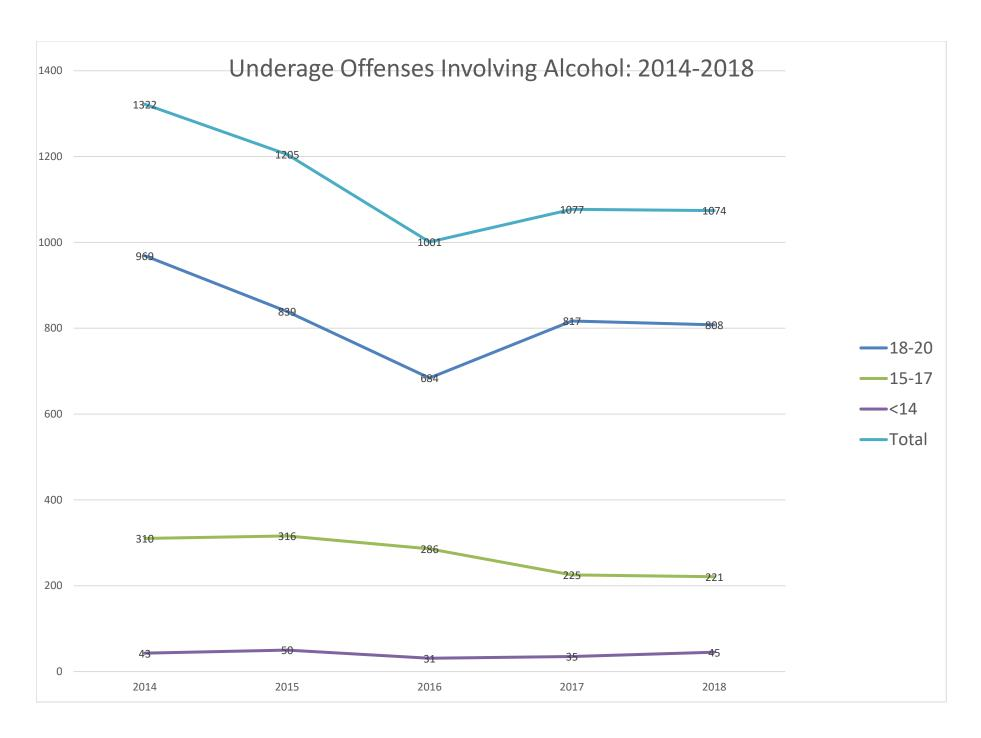
FIVE-YEAR TRENDS ANALYSIS

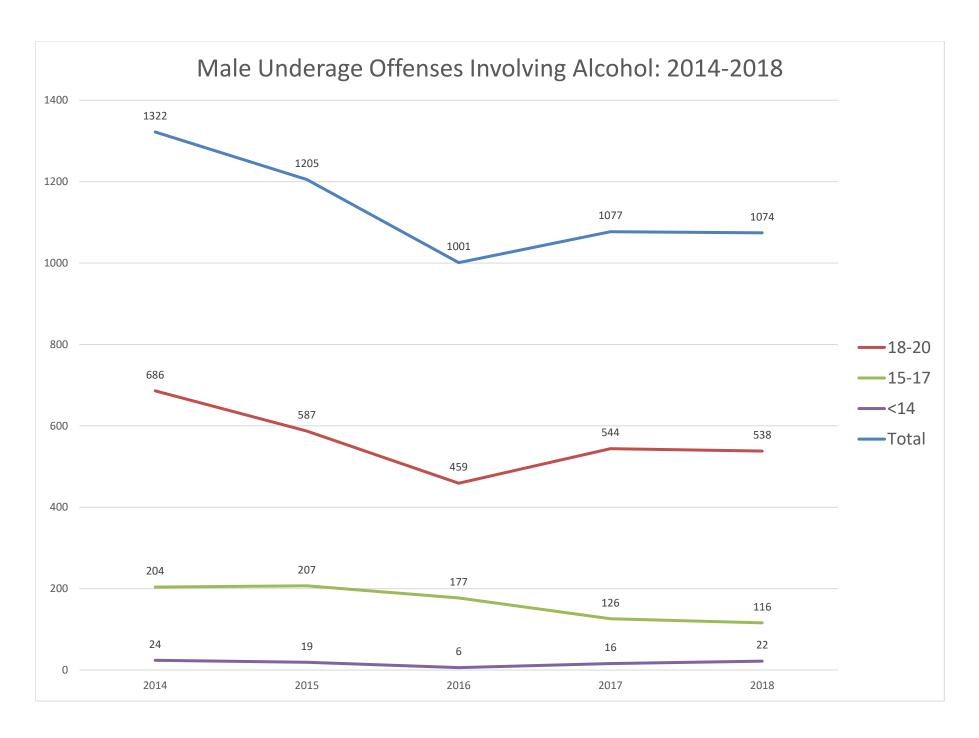
The statistics contained in this section represents data collected from fifteen law enforcement agencies that participated in this data-collection effort in each of the last five years, 2014 – 2018. Data from Big Horn, Teton and Laramie Counties, and Evanston and Kemmerer are not included in this trend analysis, as they did not participate during all five years.

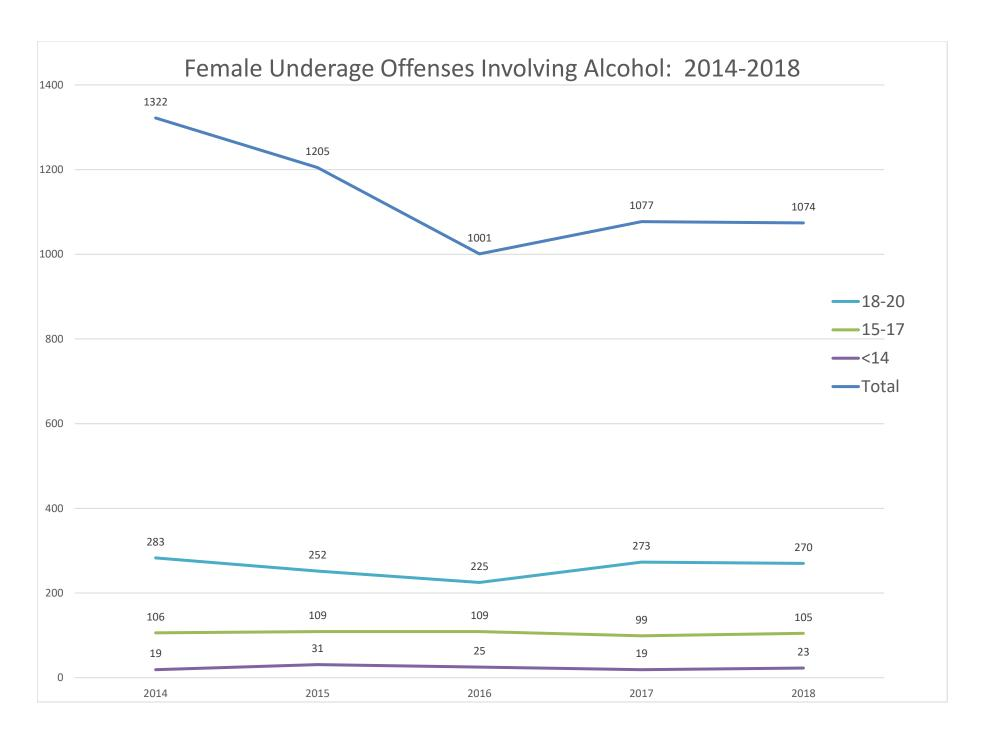
Enough data has been collected in these FIFTEEN communities/counties during the last five years which can now be analyzed for identifying trends relative to youth's involvement with alcohol in Wyoming. The analysis of the data selected should prove useful for prevention efforts, manpower deployment and strategy development. Charts and Graphs that provide a visual perspective of current trends are included in this section of the report.

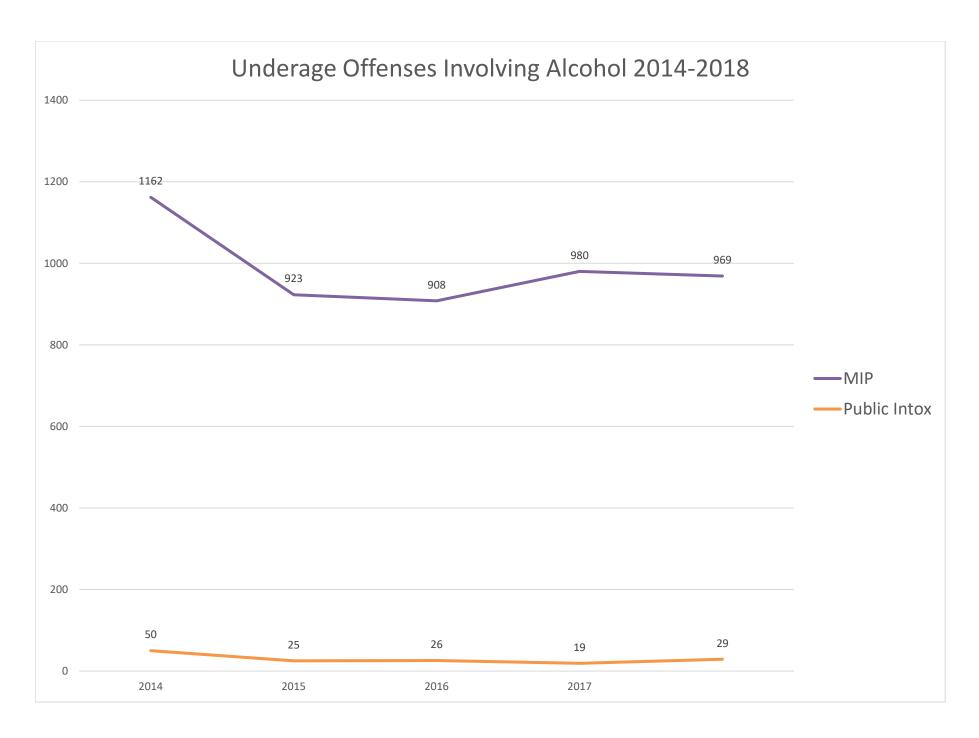
A REVIEW OF THE STATISTICS FOR THE LAST FIVE YEARS REVEAL THE FOLLOWING TRENDS

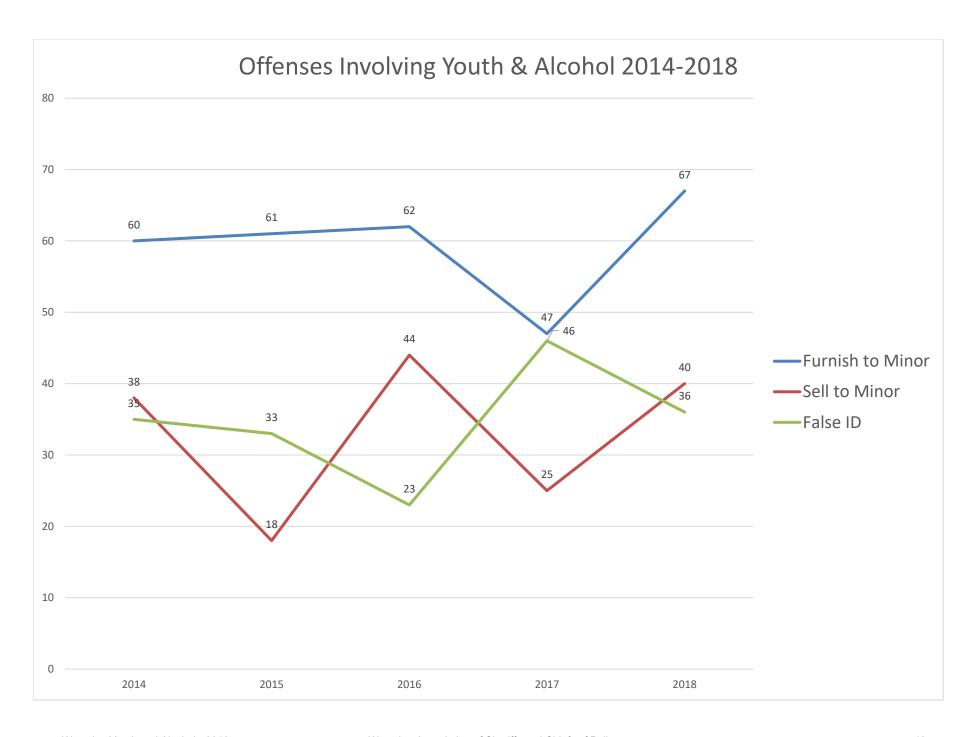
- ➤ Overall, underage offenses involving alcohol in Wyoming have decreased during the last five years from 1322 in 2014 to 1052 in 2018.
- ➤ Overall, juvenile offenses involving alcohol in Wyoming have decreased during the last five years from 353 in 2014 to 259 in 2018.
- ➤ Males and females between the ages of 18 to 20 continue to be the age group that accounts for the greatest number of underage arrests (an average of 562 male arrests and 259 female arrests each year).
- ➤ Males and females between the ages of 18 to 20 each showed a decrease in the number of arrests during the last five years (Males 686 in 2014 to 532 in 2018) (Females 283 in 2014 to 261 in 2018).
- Arrests for Minor in Possession account for the largest number of reported arrests an average of 985 per year.
- > The number of arrests for Public Intoxication for underage youth average 30 per year.
- ➤ Juveniles who are taken into custody account for a relatively small number of arrests compared to the number of juveniles who are cited and released by law enforcement 6% (50 custodial arrests versus 796 cite and release for the five-year period).
- ➤ 10pm to 2am continues to be the time of day when the largest number of youth are arrested for alcohol involvement with a significant number being arrested from 2am to 4am.
- ➤ Youth obtain alcohol from a party or home more often than any other source (71% party, 17% home).

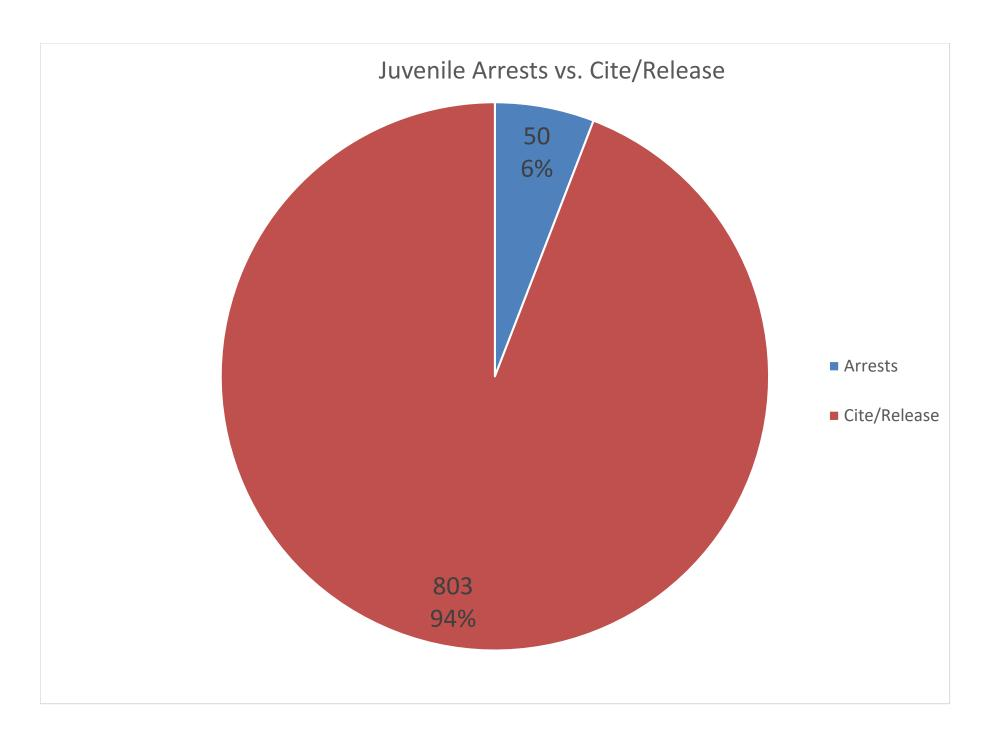


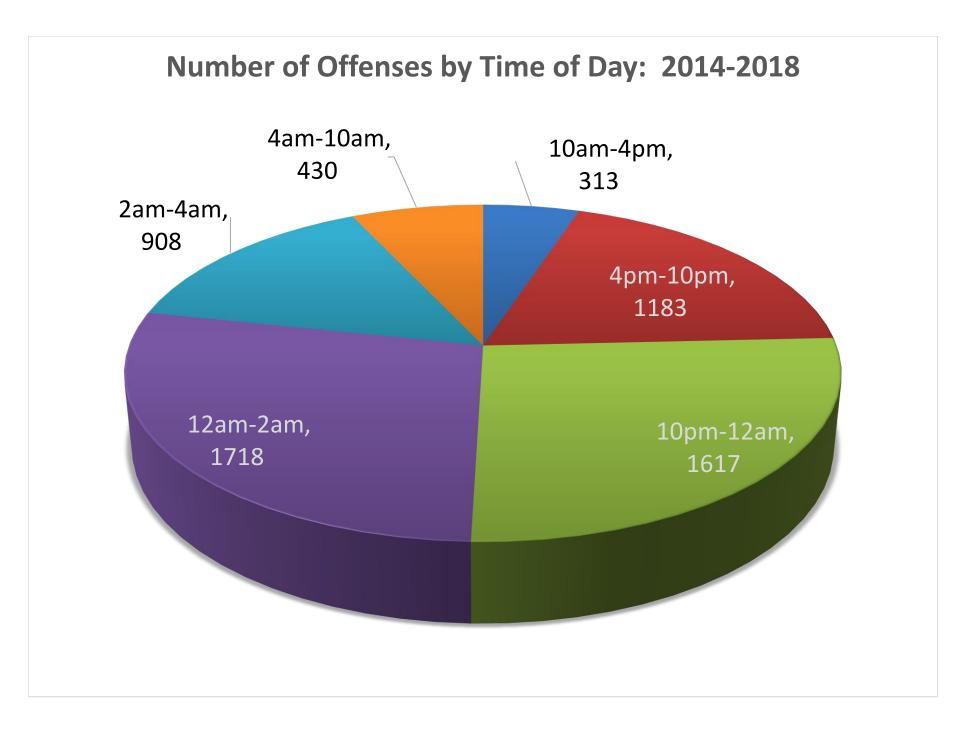


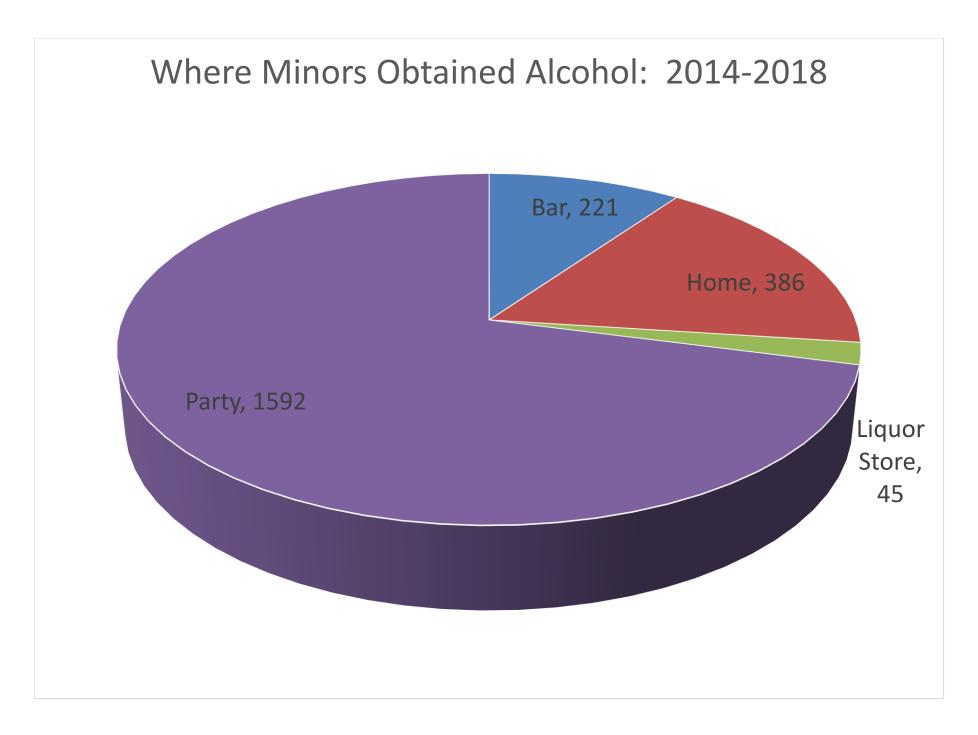












ACKNOWLEDGEMENTS

This initiative was a collaborative effort on the part of the administrators, enforcement team leaders and records personnel from all eighteen law enforcement agencies that participated. The Initiative was successful due to the unwavering support of the administrators. The day-to-day supervision of enforcement activities by the team leaders, the daily collection and monthly tabulation/submittal of arrest data was an ambitious undertaking and their efforts should be acknowledged as well. The collective efforts of all assigned department staff were essential to the overall success of this Initiative.

Kyle Groose - Crime Prevention Officer

BIG HORN COUNTY

Ken Blackburn – Sheriff

Kenneth Stigers - Officer

Keri Wilske – Administration <u>LARAMIE</u>

CARBON COUNTY

Jason Crumpton – Crime Prevention Officer

Archia Royald Chariff

LINCOLN CO

Archie Roybal – Sheriff <u>LINCOLN CO.</u>

Lori Smallwood - County Clerk

Shawn Kelley - Captain Brian Andrews — Captain

<u>CASPER</u> James Hunting — Sergeant

 Jeff Bullard – Sergeant
 MOORCROFT

Sara Nelson – Sergeant Doug Lundborg – Chief of Police

Adam Uhrich – OfficerPOWELLAndrea Husted - OfficerRoy Eckerdt – Chief of PoliceDiane Berg – SpecialistAlan Kent – Lieutenant

Amy Johnson - Specialist Lisa Baker – Administrative Assistant

<u>CHEYENNE</u> <u>RAWLINS</u>

Howard Smith – Lieutenant Troy Palmer – Chief of Police

Joann Young - Officer Valeta Rodabaugh - Communications Supervisor

<u>DOUGLAS</u> <u>ROCK SPRINGS</u>

Todd Mathews – Lieutenant Dwane Pacheco – Chief of Police

Kirsti Muncy – Records/Municipal Court Clerk

Matt Keslar - Commander

EVANSTON

Longifor Mazo - Records Supervisor

<u>EVANSTON</u> Jennifer Maze – Records Supervisor Jon Kirby – Chief of Police <u>SHERIDAN</u>

Michael Vranish – Lieutenant Lt. Travis Koltiska

Justin George - Sergeant Jenifer Shassetz – Administrative Services Manager

GILLETTE TETON CO.

Jim Hloucal – Chief of Police Clayton Platt - Deputy

Brent Wasson - Lieutenant Kurt Drumheller - Deputy

Leah Foster – Senior Administrative Assistant <u>TORRINGTON</u>

GREYBULL Anthony Scoleri – Detective Sergeant

Bill Brenner – Chief of Police Joel Sandlian – Officer

HOT SPRINGS CO.Heidi Borton – RecordsJerimie Kraushaar - SheriffUINTA CO.

Molly Coyne

Doug Mathews – Sheriff

JACKSON

Frostie Egley – Administrative Assistant

Russ Ruschill- Sergeant

Cynthia Riedel

Mike Samn – Chief of Police

Cynthia Riedel Mike Samp – Chief of Police LANDER Chad Bade - Sergeant

EUDL Grant Manager: Tim Feathers – Wyoming Association of Sheriffs and Chiefs of Police

Database Managers: Susie Dziardziel, Becky Gitthens – Johnson and Associates

Data Analysis/Report Author: Ernest L. Johnson – Johnson and Associates

COVER PHOTO: Rock Springs PD - SRO Rublee and Sgt. Jarvie at Homecoming Game Bonfire

Wyoming Youth and Alcohol Data - 2018

PROJECT MANAGER VITA

CONTACT INFORMATION:

Ernest L. Johnson, Director of Services Johnson & Associates 1036 Durango Douglas, WY 82633 Phone: (307) 351-8614

E-mail: ejohnson@janda1.com

Website: http://www.jandaconsulting.com


RELATED EDUCATION & EXPERIENCE:

- > Twenty-four years experience as an administrator of a state agency with direct responsibility for budget development and administration, planning, organizing, directing, staffing, and program services delivery.
- Master's degree in Public Administration; over thirty-five years experience training and working with executives to achieve excellence in government, manage and implement change, increase organizational effectiveness and maximize program efficiency.
- Conducted in-depth management studies for criminal justice agencies for the states of Massachusetts and New Hampshire. These studies assessed the delivery of program services by agencies with statewide responsibilities and provided recommendations for increasing organizational efficiency and agency credibility.
- ➤ Over thirty-five years of experience in researching, writing, and administering a variety of federal and state grants. Grants involved in excess of several million dollars for a wide variety of purposes: personnel, equipment, training, research and providing services with targeted priorities.
- Extensive experience in researching, evaluating and implementing a wide variety of projects. These projects varied in scope and duration, and many required the involvement and partnership of multiple agencies and personnel throughout the state, as well as the enactment of state legislation.
 - Evaluation performed for the Substance Abuse Division WDH "Responsible Server Training Program" – October 2002
 - Managed the Wyoming First Lady's Initiative to Reduce Underage Drinking November 2004 to September 2006
 - Managed project and authored report: A Comprehensive Review of Alcohol State Statutes: Findings and Recommendations for Reducing Underage and Binge Drinking in Wyoming – 2008
 - Management Review of the Wyoming Seat Belt Coalition: Mission, Goals and Work Scope – September 2011
- ➤ Thirty years of experience in conducting a variety of feasibility studies
 - o Conducted numerous feasibility studies for the Wyoming Legislature
 - O Most recent feasibility study conducted for the Town of Wright: "Should the Town of Wright create its own Police Department?" May 2004

Wyoming Youth and Alcohol Data - 2018

- > Conducted executive level training for the US Department of Justice/ State Department:
 - o Instructed a 40-hour training course entitled "The Office of Professional Responsibility" for the Lithuania National Police command staff 2001
 - Instructed an 80-hour training course entitled "Sex Crimes Investigations" for Investigators and Prosecutors in Lithuania - 2001
- ➤ Faculty Criminal Justice Department University of Wyoming (September 2000 to September 2012)
 - o Criminal Justice Management, Concepts of Modern Policing, Ethics in the Administration of Justice, Criminal Justice Civil Liability, Politics and the Judicial Process, Criminal Courts and Processes, and Police Deviance.
- ➤ Management consultant for the Wyoming Association of Sheriffs and Chiefs of Police Projects completed or currently in progress:
 - o Evaluation of Alcohol Factors in Custodial Arrest in Wyoming May 2005
 - Statewide Public Opinion Survey: Alcohol Issues and Policies (phone survey of 4,600 residents of Wyoming – Report released November 2006
 - Evaluation of Alcohol Factors in Custodial Arrests in Wyoming 2006: Phase I (data collection), Phase II (Analysis, Findings and Strategies)
 - Evaluation of Alcohol Factors in Custodial Arrests in Wyoming 2007, 2008, 2009
 - Alcohol and Crime in Wyoming: 2006 2008
 - o Alcohol and Crime in Wyoming: 2010 2018
 - Wyoming Youth and Alcohol Reports: 2010-2018
 - Project Manager for the Enforcing Underage Drinking Laws Program September 2007 to May 2009
 - o Project Manager for WY-CIA Wyoming Communities in Action Phase I, Phase II September 2007 to May 2009
 - Project Manager for Reducing Underage Drinking and Driving October 2007 to September 2009
 - Project Coordinator for Project Safe Neighborhoods in Wyoming: A national
 initiative directed by the US Department of Justice aimed at reducing gun crimes
 and violence in this country. Initiative is currently in its sixth year of operation
 in Wyoming.
- Facilitator/Coordinator for the Wyoming Seat Belt Coalition December 2006 to 2014
- Administration and coordination of WYDOT-Highway Safety's Selective Traffic Enforcement Program Grants for Wyoming law enforcement agencies—December 2008 to present
- ➤ Facilitator for the Wyoming Safe Communities Project FY 2012
- ➤ Facilitator/Coordinator for the Governor's Council on Impaired Driving December 2011 to present







WYOMING YOUTH AND ALCOHOL: 2018

Enforcing Underage Drinking Laws Grant Program

The collection and analysis of the data in this report was made possible through the assistance of grant funds provided by the Wyoming Department of Health. The Wyoming Association of Sheriffs and Chiefs of Police managed the operation of the grant program and collected the data. Johnson and Associates developed the master database, assembled and analyzed the data and authored this report.