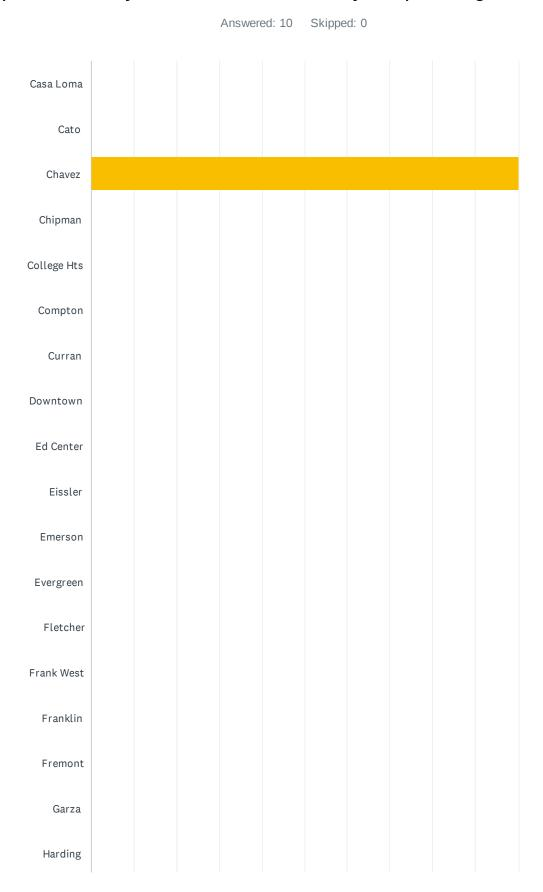
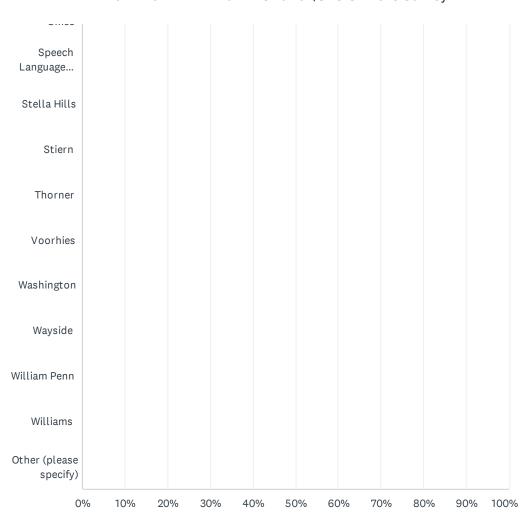
# Q1 School Site (If you work at multiple sites choose your home site OR complete a survey for each site at which you spend significant time.)



	ı					
Harris						
Horace Mann						
Hort						
Jefferson						
Longfellow						
McKinley						
MLK						
Mt.Vernon						
Munsey						
Nichols						
Noble						
Nurses						
Owens Intermediate						
Owens Primary						
Pauly						
Pioneer						
Rafer Johnson						
Roosevelt						
Sequoia						
Sierra						
Special Ed Office						

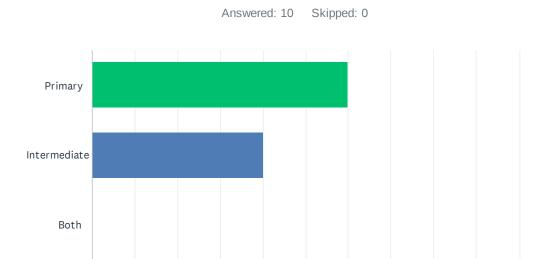


Cato         0.00%           Chavez         100.00%           Chipman         0.00%           College Hts         0.00%           Compton         0.00%           Curran         0.00%           Downtown         0.00%           Ed Center         0.00%           Eissler         0.00%           Emerson         0.00%           Evergreen         0.00%           Frank West         0.00%           Franklin         0.00%           Fremont         0.00%           Garza         0.00%           Harding         0.00%           Harris         0.00%           Horace Mann         0.00%           Hort         0.00%           Lorgfellow         0.00%           McKinley         0.00%           Mt.K         0.00%           Mt.Vemon         0.00%	0 0 10 0 0
Chavez         100.00%           Chipman         0.00%           College Hts         0.00%           Compton         0.00%           Curran         0.00%           Downtown         0.00%           Ed Center         0.00%           Eissler         0.00%           Evergreen         0.00%           Fletcher         0.00%           Frank West         0.00%           Fremont         0.00%           Garza         0.00%           Harding         0.00%           Harding         0.00%           Horace Mann         0.00%           Hort         0.00%           Longfellow         0.00%           McKinley         0.00%	10 0 0
Chipman         0.00%           College Hts         0.00%           Compton         0.00%           Curran         0.00%           Downtown         0.00%           Ed Center         0.00%           Eissler         0.00%           Ewergreen         0.00%           Evergreen         0.00%           Frank West         0.00%           Fremont         0.00%           Garza         0.00%           Harding         0.00%           Harris         0.00%           Horace Mann         0.00%           Hort         0.00%           Jefferson         0.00%           Longfellow         0.00%           McKinley         0.00%	0 0
College Hts         0.00%           Compton         0.00%           Curran         0.00%           Downtown         0.00%           Ed Center         0.00%           Eissler         0.00%           Ewerson         0.00%           Evergreen         0.00%           Frank West         0.00%           Franklin         0.00%           Fremont         0.00%           Garza         0.00%           Harding         0.00%           Horace Mann         0.00%           Hort         0.00%           Longfellow         0.00%           McKinley         0.00%           MLK         0.00%	0
Compton         0.00%           Curran         0.00%           Downtown         0.00%           Ed Center         0.00%           Eissler         0.00%           Emerson         0.00%           Evergreen         0.00%           Fletcher         0.00%           Frank West         0.00%           Fremont         0.00%           Garza         0.00%           Harding         0.00%           Harris         0.00%           Horace Mann         0.00%           Hot         0.00%           Longfellow         0.00%           McKinley         0.00%           MLK         0.00%	0
Curran         0.00%           Downtown         0.00%           Ed Center         0.00%           Eissler         0.00%           Emerson         0.00%           Evergreen         0.00%           Fletcher         0.00%           Frank West         0.00%           Fremont         0.00%           Garza         0.00%           Harding         0.00%           Horace Mann         0.00%           Hort         0.00%           Longfellow         0.00%           McKinley         0.00%           MLK         0.00%	
Downtown         0.00%           Ed Center         0.00%           Eissler         0.00%           Emerson         0.00%           Evergreen         0.00%           Fletcher         0.00%           Frank West         0.00%           Fremont         0.00%           Garza         0.00%           Harding         0.00%           Horace Mann         0.00%           Hort         0.00%           Longfellow         0.00%           McKinley         0.00%           McKinley         0.00%	0
Ed Center       0.00%         Eissler       0.00%         Emerson       0.00%         Evergreen       0.00%         Fletcher       0.00%         Frank West       0.00%         Fremont       0.00%         Garza       0.00%         Harding       0.00%         Horace Mann       0.00%         Horace Mann       0.00%         Longfellow       0.00%         McKinley       0.00%         McKinley       0.00%         MLK       0.00%	
Eissler       0.00%         Emerson       0.00%         Evergreen       0.00%         Fletcher       0.00%         Frank West       0.00%         Fremont       0.00%         Garza       0.00%         Harris       0.00%         Horace Mann       0.00%         Hot       0.00%         Jefferson       0.00%         Longfellow       0.00%         McKinley       0.00%         MLK       0.00%	0
Emerson         0.00%           Evergreen         0.00%           Fletcher         0.00%           Frank West         0.00%           Franklin         0.00%           Fremont         0.00%           Garza         0.00%           Harding         0.00%           Harris         0.00%           Horace Mann         0.00%           Hot         0.00%           Jefferson         0.00%           Longfellow         0.00%           McKinley         0.00%           McKinley         0.00%	0
Evergreen         0.00%           Fletcher         0.00%           Frank West         0.00%           Franklin         0.00%           Fremont         0.00%           Garza         0.00%           Harding         0.00%           Horace Mann         0.00%           Hort         0.00%           Jefferson         0.00%           Longfellow         0.00%           McKinley         0.00%           McKinley         0.00%           McKinley         0.00%	0
Fletcher         0.00%           Frank West         0.00%           Franklin         0.00%           Fremont         0.00%           Garza         0.00%           Harding         0.00%           Harris         0.00%           Hort         0.00%           Jefferson         0.00%           Longfellow         0.00%           McKinley         0.00%           MLK         0.00%	0
Frank West         0.00%           Franklin         0.00%           Fremont         0.00%           Garza         0.00%           Harding         0.00%           Harris         0.00%           Horace Mann         0.00%           Hort         0.00%           Jefferson         0.00%           Longfellow         0.00%           McKinley         0.00%           MLK         0.00%	0
Franklin       0.00%         Fremont       0.00%         Garza       0.00%         Harding       0.00%         Harris       0.00%         Horace Mann       0.00%         Hort       0.00%         Jefferson       0.00%         Longfellow       0.00%         McKinley       0.00%         MLK       0.00%	0
Fremont       0.00%         Garza       0.00%         Harding       0.00%         Harris       0.00%         Horace Mann       0.00%         Hort       0.00%         Jefferson       0.00%         Longfellow       0.00%         McKinley       0.00%         MLK       0.00%	0
Garza       0.00%         Harding       0.00%         Harris       0.00%         Horace Mann       0.00%         Hort       0.00%         Jefferson       0.00%         Longfellow       0.00%         McKinley       0.00%         MLK       0.00%	0
Harding       0.00%         Harris       0.00%         Horace Mann       0.00%         Hort       0.00%         Jefferson       0.00%         Longfellow       0.00%         McKinley       0.00%         MLK       0.00%	0
Harris       0.00%         Horace Mann       0.00%         Hort       0.00%         Jefferson       0.00%         Longfellow       0.00%         McKinley       0.00%         MLK       0.00%	0
Horace Mann       0.00%         Hort       0.00%         Jefferson       0.00%         Longfellow       0.00%         McKinley       0.00%         MLK       0.00%	0
Hort 0.00%  Jefferson 0.00%  Longfellow 0.00%  McKinley 0.00%  MLK 0.00%	0
Jefferson       0.00%         Longfellow       0.00%         McKinley       0.00%         MLK       0.00%	0
Longfellow       0.00%         McKinley       0.00%         MLK       0.00%	0
McKinley         0.00%           MLK         0.00%	0
MLK 0.00%	0
	0
Mt.Vernon 0.00%	0
	0
Munsey 0.00%	0
Nichols 0.00%	0
Noble 0.00%	0
Nurses 0.00%	0
Owens Intermediate 0.00%	0
Owens Primary 0.00%	0

Pauly	0.00%	0
Pioneer	0.00%	0
Rafer Johnson	0.00%	0
Roosevelt	0.00%	0
Sequoia	0.00%	0
Sierra	0.00%	0
Special Ed Office	0.00%	0
Speech Language Pathologist	0.00%	0
Stella Hills	0.00%	0
Stiern	0.00%	0
Thorner	0.00%	0
Voorhies	0.00%	0
Washington	0.00%	0
Wayside	0.00%	0
William Penn	0.00%	0
Williams	0.00%	0
Other (please specify)	0.00%	0
Total Respondents: 10		

#	OTHER (PLEASE SPECIFY)	DATE
	There are no responses.	

#### Q2 Instructional Grade Level or Support Services



40%

50%

60%

70%

0%

10%

20%

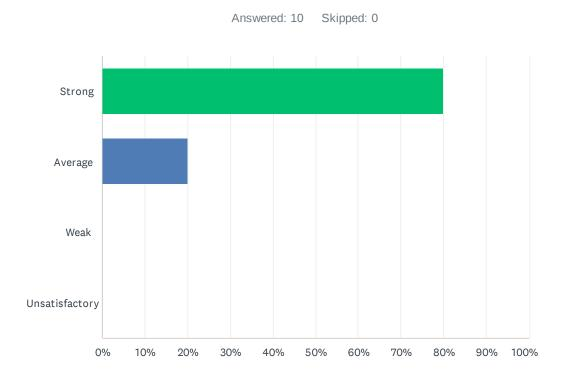
30%

ANSWER CHOICES	RESPONSES	
Primary	60.00%	6
Intermediate	40.00%	4
Both	0.00%	0
TOTAL		10

80%

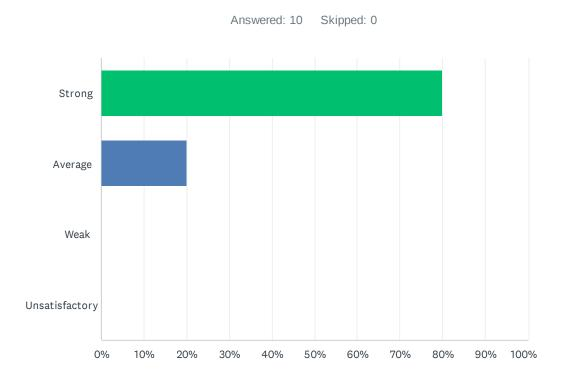
90% 100%

# Q3 Site administration is sensitive to the needs of students, staff, and the community.



ANSWER CHOICES	RESPONSES	
Strong	80.00%	8
Average	20.00%	2
Weak	0.00%	0
Unsatisfactory	0.00%	0
TOTAL		10

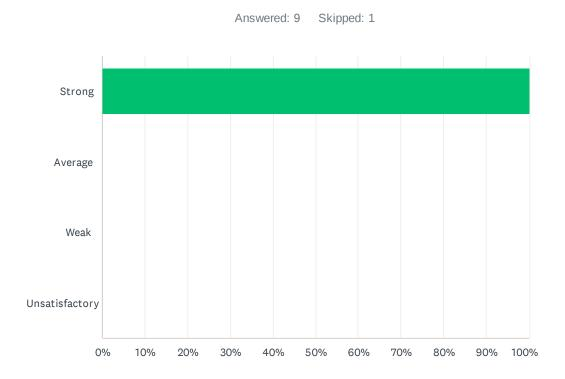
### Q4 Site administration treats staff with respect; you feel like a valued member of a team.



ANSWER CHOICES	RESPONSES	
Strong	80.00%	8
Average	20.00%	2
Weak	0.00%	0
Unsatisfactory	0.00%	0
TOTAL		10

#	COMMENT	DATE
	There are no responses.	

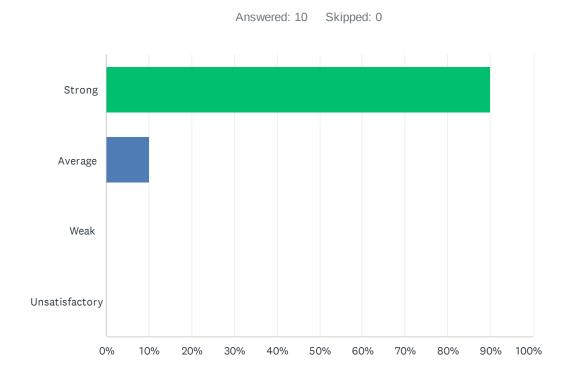
### Q5 Site administration conducts classroom visits /ZOOM visits in the least disruptive manner and leaves timely feedback (within 24 hours).



ANSWER CHOICES	RESPONSES	
Strong	100.00%	9
Average	0.00%	0
Weak	0.00%	0
Unsatisfactory	0.00%	0
TOTAL		9
# COMMENT:	DATE	

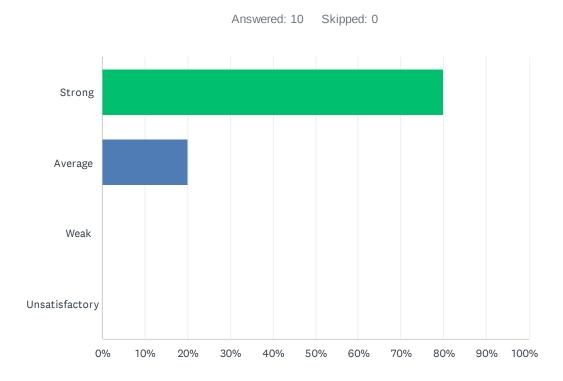
#	COMMENT:	DATE
	There are no responses.	

#### Q6 Site administration follows the contract and respects personal rights.



ANSWER CHOICES	RESPONSES	
Strong	90.00%	9
Average	10.00%	1
Weak	0.00%	0
Unsatisfactory	0.00%	0
TOTAL		10

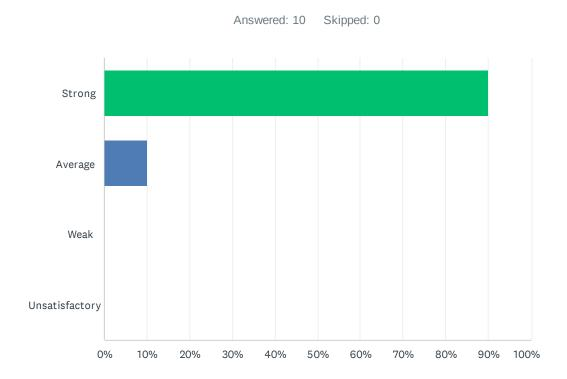
# Q7 Administration utilizes staff according to their job description (ie. Coaches, APL's, Specialists & Staff).



Strong       80.00%       8         Average       20.00%       2         Weak       0.00%       0         Unsatisfactory       0.00%       0         TOTAL       10	ANSWER CHOICES	RESPONSES	
Weak         0.00%         0           Unsatisfactory         0.00%         0	Strong	80.00%	8
Unsatisfactory 0.00% 0	Average	20.00%	2
Orisalistaciony	Weak	0.00%	0
TOTAL 10	Unsatisfactory	0.00%	0
	TOTAL		10

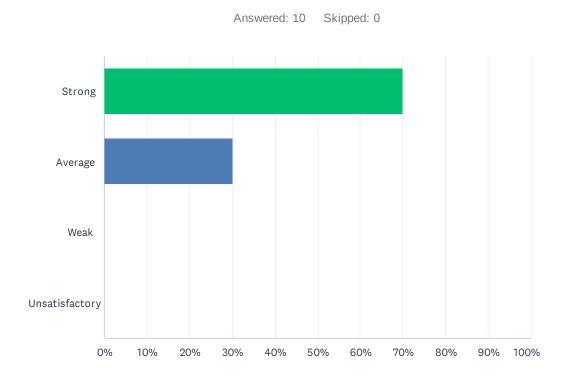
#	COMMENT	DATE
	There are no responses.	

### Q8 Administration maintains open communication with staff, parents, and students.



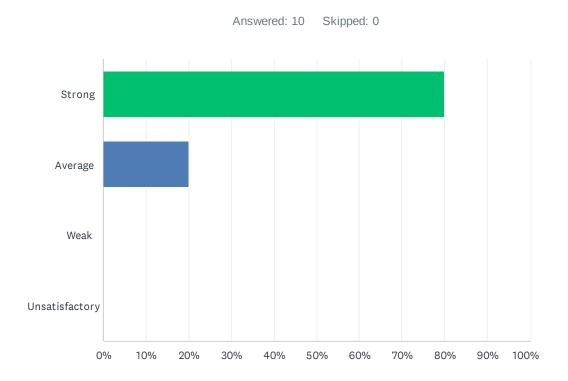
ANSWER CHOICES	RESPONSES	
Strong	90.00%	9
Average	10.00%	1
Weak	0.00%	0
Unsatisfactory	0.00%	0
TOTAL		10

# Q9 Administration supports staff against attacks and criticism from parents.



ANSWER CHOICES	RESPONSES	
Strong	70.00%	7
Average	30.00%	3
Weak	0.00%	0
Unsatisfactory	0.00%	0
TOTAL		10

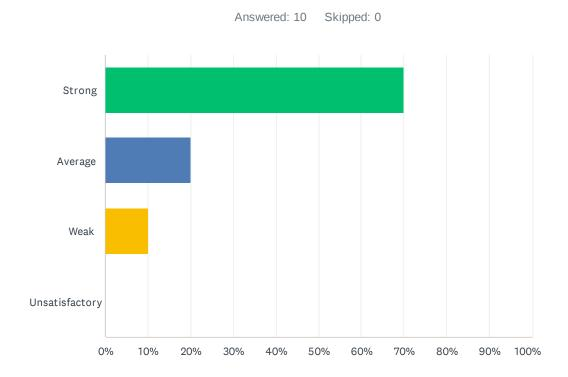
#### Q10 Site administration treats all teachers equally; there is no preferential treatment.



ANSWER CHOICES	RESPONSES	
Strong	80.00%	8
Average	20.00%	2
Weak	0.00%	0
Unsatisfactory	0.00%	0
TOTAL		10

#	COMMENT	DATE
	There are no responses.	

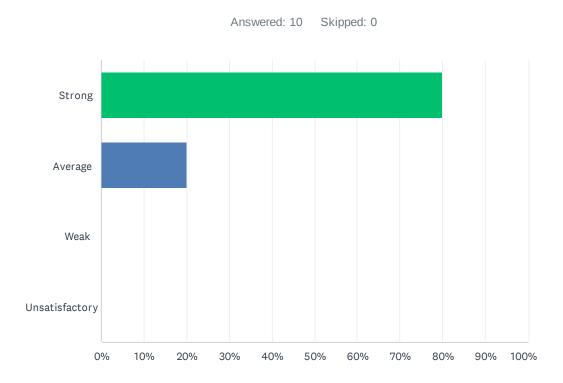
# Q11 Administration supports classroom discipline procedures and follows District discipline guidelines.



ANSWER CHOICES	RESPONSES	
Strong	70.00%	7
Average	20.00%	2
Weak	10.00%	1
Unsatisfactory	0.00%	0
TOTAL		10

#	COMMENTS	DATE
	There are no responses.	

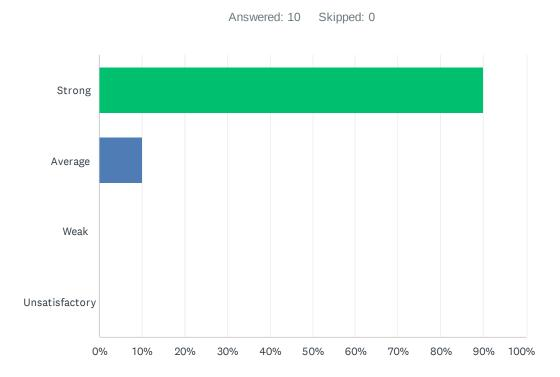
### Q12 The administration has been supportive and minimized additional stress.



	RESPONSES	
Strong	80.00%	8
Average 2	20.00%	2
Weak	0.00%	0
Unsatisfactory	0.00%	0
TOTAL	1	LO

#	COMMENT	DATE
	There are no responses.	

# Q13 Administration has communicated expectations and information during the COVID pandemic.



ANSWER CHOICES	RESPONSES	
Strong	90.00%	9
Average	10.00%	1
Weak	0.00%	0
Unsatisfactory	0.00%	0
TOTAL		10

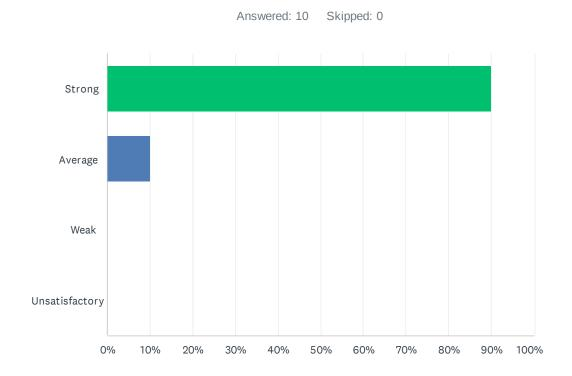
#	COMMENT	DATE
1	Mrs. Jensen is extremely organized: (The Chavez Google Classroom holds all information and has proven to be a great resource).	2/9/2022 3:41 AM

# Q14 Does your administrator impact the working conditions, positively or negatively, at your worksite?

Answered: 9 Skipped: 1

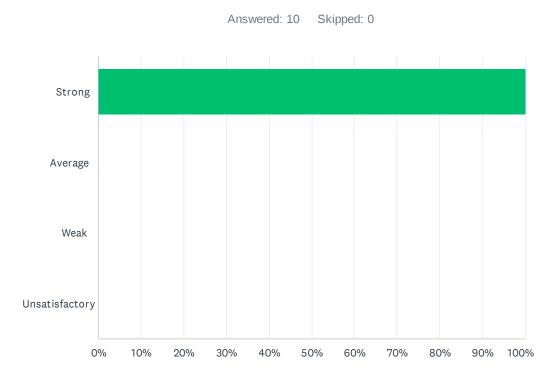
2	Great, administrator!  Positive and extremely supportive.	2/11/2022 1:38 PM 2/10/2022 11:25 AM
2	Positive and extremely supportive.	2/10/2022 11:25 AM
3	Positively	2/9/2022 8:32 AM
4	positively	2/9/2022 8:05 AM
5	positively	2/9/2022 7:45 AM
6	Mrs. Jensen can be depended upon to tackle both sides of an issue with fairness. The love she has for the school can be felt.	2/9/2022 3:41 AM
7	Shannon Jensen is the best thing that has happened at Chavez. She is on the other end of the spectrum compared to our previou administrator. In just a few months she has turned the school around and treats everyone with respect. Shannon communicates with the staff and we all feel supported and as professionals.	1/27/2022 1:17 PM
8	Positively	1/26/2022 12:59 PM
9	POSITIVELY!	1/26/2022 12:39 PM

#### Q15 Site staff is involved in setting school policies and budgetary priorities.



ANSWER CHOICES	RESPONSES	
Strong	90.00%	9
Average	10.00%	1
Weak	0.00%	0
Unsatisfactory	0.00%	0
TOTAL		10

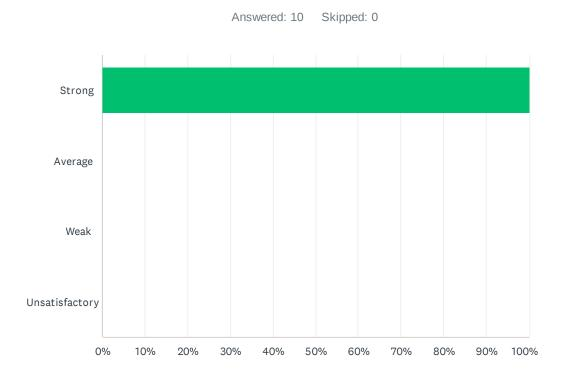
#### Q16 Site meetings are productive and not excessive.



ANSWER CHOICES	RESPONSES	
Strong	100.00%	10
Average	0.00%	0
Weak	0.00%	0
Unsatisfactory	0.00%	0
TOTAL		10

#	COMMENT	DATE
	There are no responses.	

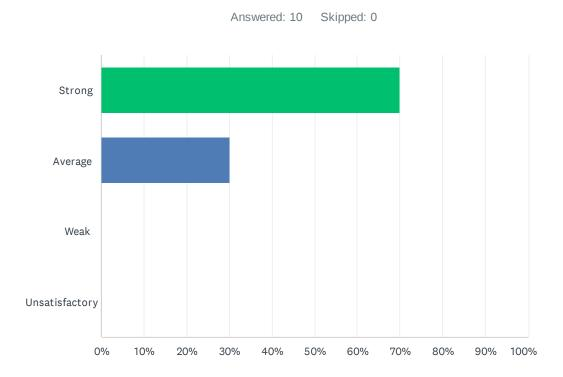
# Q17 During Covid, meetings have not been excessive and have been productive.



ANSWER CHOICES	RESPONSES	
Strong	100.00%	10
Average	0.00%	0
Weak	0.00%	0
Unsatisfactory	0.00%	0
TOTAL		10

#	COMMENT	DATE
	There are no responses.	

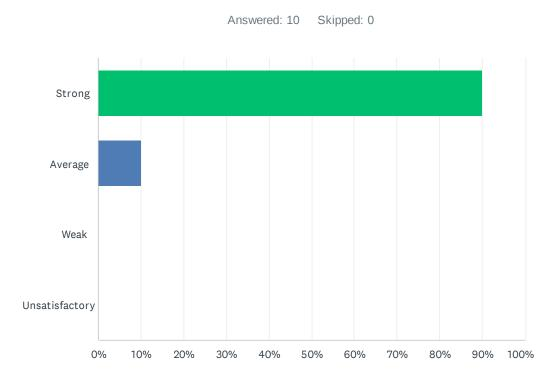
# Q18 My site receives daily consecutive uninterrupted planning/preparation time. (30 minutes / 40 minutes)



ANSWER CHOICES	RESPONSES	
Strong	70.00%	7
Average	30.00%	3
Weak	0.00%	0
Unsatisfactory	0.00%	0
TOTAL		10

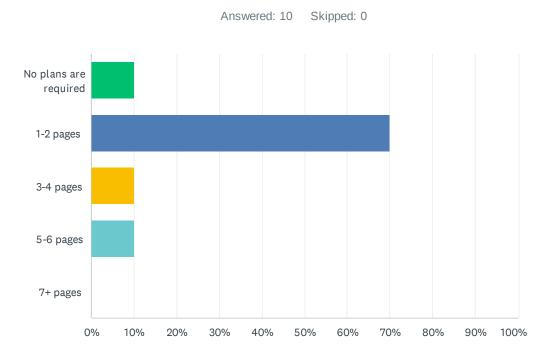
#	COMMENT	DATE
1	Due to teaching on zoom, this has not been possible this year.	2/11/2022 1:39 PM
2	The site supports and respects uninterrupted planning/preparation time but district has that planning time being used for ISP Zoom meetings.	2/10/2022 11:29 AM

## Q19 Staff is given time to input district required data (ie. Benchmarks, Dibels, CFAs, Report Cards, etc).



ANSWER CHOICES	RESPONSES	
Strong	90.00%	9
Average	10.00%	1
Weak	0.00%	0
Unsatisfactory	0.00%	0
TOTAL		10

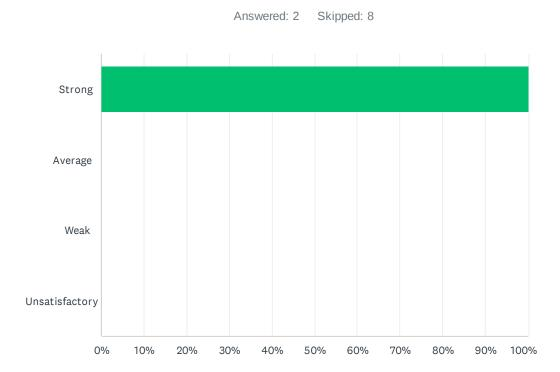
# Q20 Teachers are required to submit complete, but not excessively lengthy lesson plans.



ANSWER CHOICES	RESPONSES	
No plans are required	10.00%	1
1-2 pages	70.00%	7
3-4 pages	10.00%	1
5-6 pages	10.00%	1
7+ pages	0.00%	0
TOTAL		10

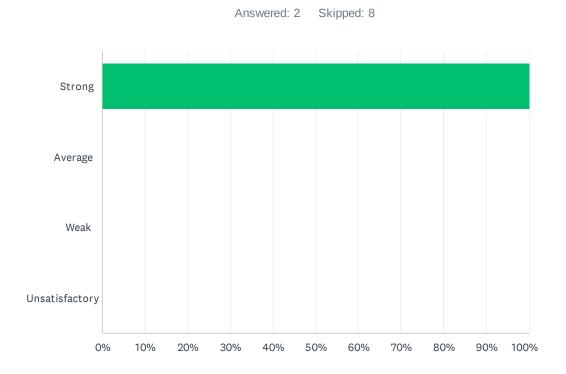
#	COMMENT	DATE
1	I am not sure of a limit or maximum. We simply submit our completed daily plans.	1/27/2022 1:18 PM

## Q21 The Special Education Department is assisting you with your questions, problems, and concerns.



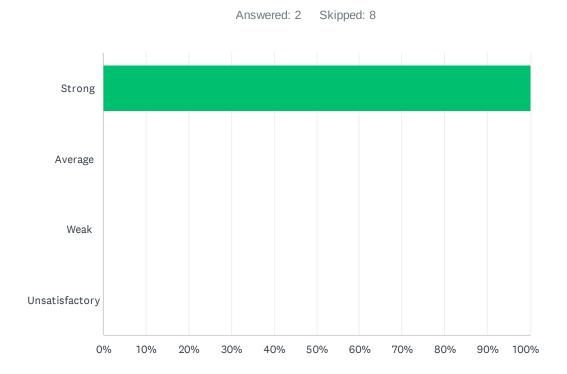
ANSWER CHOICES	RESPONSES	
Strong	100.00%	2
Average	0.00%	0
Weak	0.00%	0
Unsatisfactory	0.00%	0
TOTAL		2

## Q22 Special Education class size is balanced within each program to ensure student safety and individualized instruction.



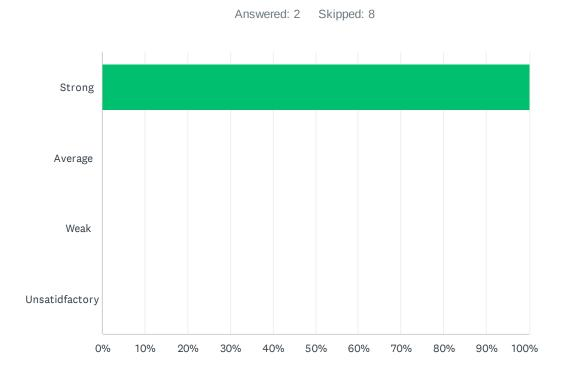
ANSWER CHOICES	RESPONSES	
Strong	100.00%	2
Average	0.00%	0
Weak	0.00%	0
Unsatisfactory	0.00%	0
TOTAL		2

## Q23 Special education teachers have opportunities to participate in school-based, content area staff development.



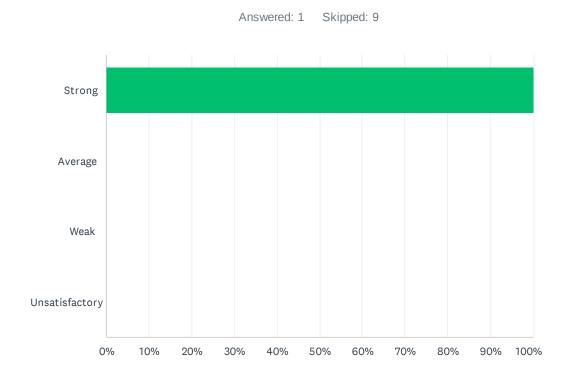
ANSWER CHOICES	RESPONSES	
Strong	100.00%	2
Average	0.00%	0
Weak	0.00%	0
Unsatisfactory	0.00%	0
TOTAL		2

### Q24 Special education teachers have access to ALL instructional resources provided to general education teachers.



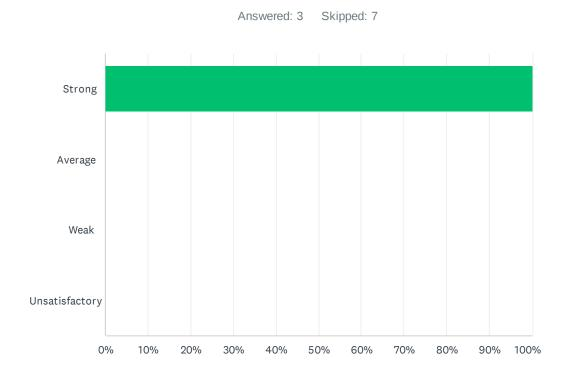
ANSWER CHOICES	RESPONSES	
Strong	100.00%	2
Average	0.00%	0
Weak	0.00%	0
Unsatidfactory	0.00%	0
TOTAL		2

#### Q25 Special education teachers are adequately trained in the administration of state assessments and District IEP's.



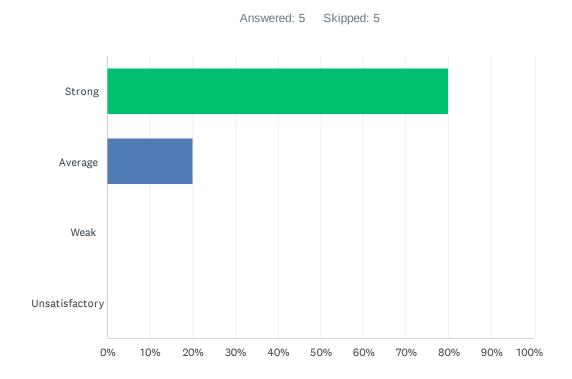
ANSWER CHOICES	RESPONSES	
Strong	100.00%	1
Average	0.00%	0
Weak	0.00%	0
Unsatisfactory	0.00%	0
TOTAL		1

#### Q26 The site principal is accessible to discuss special education issues.




ANSWER CHOICES	RESPONSES	
Strong	100.00%	3
Average	0.00%	0
Weak	0.00%	0
Unsatisfactory	0.00%	0
TOTAL		3

#### Q27 The site principal promotes equal opportunities for all students to learn.



ANSWER CHOICES	RESPONSES	
Strong	80.00%	4
Average	20.00%	1
Weak	0.00%	0
Unsatisfactory	0.00%	0
TOTAL		5

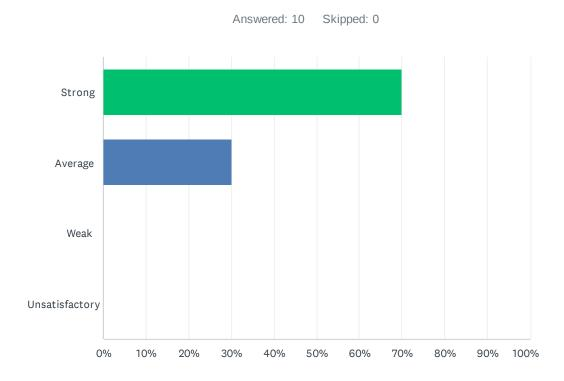
#### Q28 Staff and students feel safe while attending online classes.



ANSWER CHOICES	RESPONSES	
Strong	90.00%	9
Average	10.00%	1
Weak	0.00%	0
Unsatisfactory	0.00%	0
TOTAL		10
# COMMENT	DATE	

There are no responses.

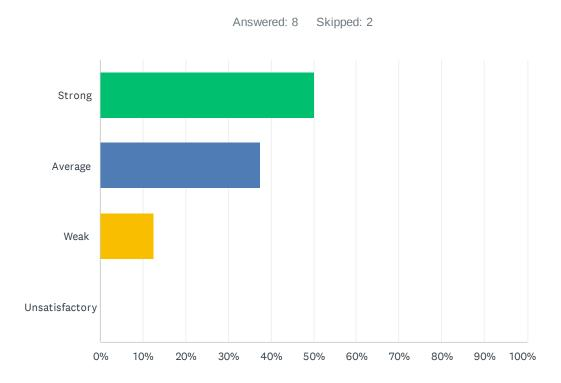
# Q29 Administration has been helpful and supportive regarding student discipline during COVID.



ANSWER CHOICES	RESPONSES	
Strong	70.00%	7
Average	30.00%	3
Weak	0.00%	0
Unsatisfactory	0.00%	0
TOTAL		10

#	COMMENT	DATE
	There are no responses.	

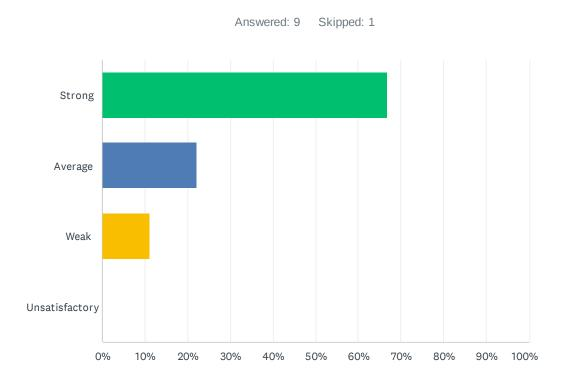
#### Q30 Teachers have been given or trained to use effective tools to improve online behavior.



ANSWER CHOICES	RESPONSES	
Strong	50.00%	4
Average	37.50%	3
Weak	12.50%	1
Unsatisfactory	0.00%	0
TOTAL		8

#	COMMENT	DATE
	There are no responses.	

### Q31 When ODR's (office disciplinary referral) are written, the teacher's word is valued and trusted.

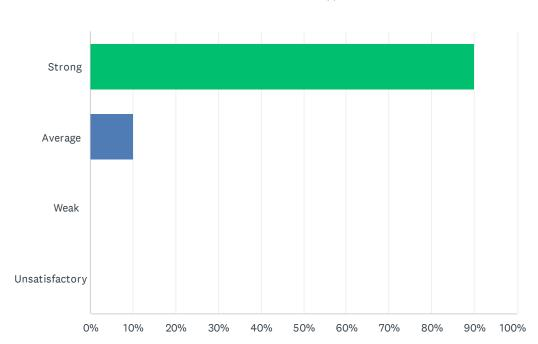


ANSWER CHOICES	RESPONSES	
Strong	66.67%	6
Average	22.22%	2
Weak	11.11%	1
Unsatisfactory	0.00%	0
TOTAL		9

#	COMMENT	DATE
	There are no responses.	

#### Q32 My site has a positive atmosphere.

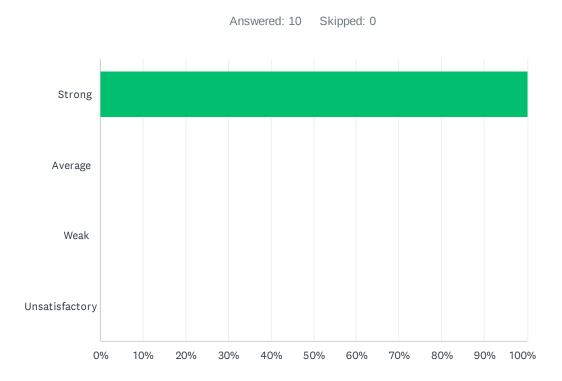




ANSWER CHOICES	RESPONSES	
Strong	90.00%	9
Average	10.00%	1
Weak	0.00%	0
Unsatisfactory	0.00%	0
TOTAL		10

#	COMMENT	DATE
	There are no responses.	

### Q33 I would recommend my site to other employees and prospective teachers.



ANSWER CHOICES	RESPONSES	
Strong	100.00%	10
Average	0.00%	0
Weak	0.00%	0
Unsatisfactory	0.00%	0
TOTAL		10

#	COMMENT	DATE
	There are no responses.	