Volume 27, No. 12

Dec 14, 2014

Courthouse Quilters Newsletter

Quick Glance

Dec. 14

1--?





5:00 Board Meeting **6:00** Holiday Party and Gift Exchange

NOTE TIME CHANGE!!!!

Jan 11



New Member Tea
5:30 Board Meeting
6:30 Member Market

Table of Contents

1 President's Letter 2 Board and Chairs December Birthdays Sunshine & Shadows Hospitality
3 Program
4 Minutes
Membership
This & That
5 Library
This & That cont'd
6Treasurer's Report
Applause, Applause
7 Note from Camille
Election 2014
Place to Go
8 Challenge
2015 At a Glance
9 Embroidery
Show and Tell
10 Helping Others
11 Retreat news



President's Letter

Quilters,

This is my last one! I am looking forward to being more relaxed at the meetings, having a chance to eat dinner after the workshops, and hand quilting during the business meetings. Thank you for the beautiful quilt, which will remind me of the raffle quilt and the strata workshop. I am leaving you in qualified hands with Patty and the new executive board.

I wanted to especially thank those of you who put up with some of my foibles. I appreciate:

...those who waited in their cars in the parking lot for me to show up and unlock the lodge;

...those who e-mailed me and waited too long for a response, and then called me anyway;

....those who talked me into cancelling the December meeting when it was snowing;

....those who talked me into rescheduling the holiday party instead of cancelling it;

....those who didn't criticize when I missed the deadline for the newsletter;

....those who scheduled meetings at lunchtime at restaurants.

Yours truly, Joanne



CHQ Online

Check our website for the latest workshops and supply lists, meeting news, cancellations, forms, **inclement weather announce-ments**, and just general information about the quild.

For a complete listing of the holdings in the guild library, go to

www.librarything.com/catalog/Courthou seQuilters

And don't forget to "friend" the guild on Facebook. Search for "Courthouse Quilters" and "like" us. We'll like you back!



www.courthousequilters.com

The deadline for the newsletter is the Sunday one week after a meeting by midnight. Exceptions are May and October of a show year with a deadline of the Wednesday after a meeting. Send all of your articles, news, photos, and other newsworthy items to Jan at drjph1@yahoo.com.



Board Members and Committee Chairpersons

President

Joanne Gardner 908-751-4608 Joannewyo@comcast.net

Vice-President/Program

Karen Davis 908-797-3495 kdavis@intheoaks.net

Rec. Secretary

Mary deSloovere 215-493-6693 marydeSloovere@gmail.com

Treasurer

Patty Gertz 908-788-2725 Patty.gertz@gmail.com

Charity Quilts

Andrea Cavallaro 908-735-4615 akc123@comcast.net

Circulation

Janet Silliman 908-638-6849 Janet@silliman.net

Facebook

Dianne Senko 908-874-4289 diannesenko@yahoo.com

Historian

Claire Rohloff 908-479-6599 cmdomehs@embargmail.com

Hospitality

Linda Wood 908-537-2645 garlindots@embarqmail.com Mary Rigby 908-782-2148 maryrigby@comcast.net

Membership

Camille Quinton 908-281-9430 camquinton@gmail.com

Newsletter

Jan Hunold 908-850-6017 drjph1@yahoo.com

Publicity

Judee Shuler 908-337-2540 judeeshuler@ centurylink.net

Storybook Project

Janet Silliman 908-638-6849 Janet@silliman.net Ruth Gronsky 908-735-4368 rmkg64@comcast.net

Web-page

Marla Knappe 908-237-9462 marlaknappe@gmail.com



Help needed: Someone to take pictures at the monthly meetings.

Janet Silliman would like to be relieved of the picture-taking duties at the meetings. We need one or more members who would like to take the candid snapshots at the meetings and Show & Tell and send them (electronically) to the Newsletter Editor. Contact Janet (janet @silliman.net or 908-638-6849) for more info.

December Birthdays

Be sure to participate in our special birthday Show & Tell. During your birthday month, bring one UFO project to share. Maybe tell us when, where, and why you started this project. Then add something about yourself that we don't know.

Dec 5-Pam A

Dec 3— Carol C

Dec 31-Ronnie M

Dec 10-Georgeann M

Dec 18-Mary S

Dec 6-Barbara W



Sunshine and Shadows



If you know of anyone in the Guild who could use some cheering up after an accident, surgery, illness or death in the family, please call (215-493-6693) or email (marydesloovere@gmail.com) Mary deSloovere. She will be happy to send a card on behalf of the guild.

Hospitality

Thanks to these fabulous bakers and bringers for the November refreshments: Linda W; Mary deS; Jill F; Ellen H; Ruth G; Mary R; Marla K; and Karen D.

We'll have our Holiday Party in December with refreshments provided by everybody!



PROGRAM

Workshop —1 pm until the Mod Podge runs out!

For \$10, the guild will provide the Mod Podge, foam brushes, and an item to Mod Podge to get you started. Feel free to bring lampshades (even those stained ones!), glass candle lamps, wooden trays, bracelets or boxes, anything that ISN'T plastic. The lampshades must be made of a fiber. Also bring fabric with motifs or patterns that will cut up nicely to apply to the objects and a pair of scissors. You can also bring strips of fabric or pre-cut squares of fabrics for a geometric look.

You might want to wear an apron, but Mod Podge is washable, so it will not stay in your clothes if you get some on your sleeve or whatever (or your hair - don't ask how I know). In the workshop, you'll get tips for applying your fabric pieces and the care of your items once you're finished. Items dry very quickly, so you'll be able to take home anything you Mod Podge without getting your car all sticky. Have a plastic garbage bag



or towel for covering your car seat or trunk just in case they are still a bit sticky, but they shouldn't be.

If you want to cover a box or tray, I highly recommend you apply a coat of acrylic paint before you come. How-

ever, if you don't have time to pre-paint, you can do that at the beginning of the workshop and the painted item should be dry and ready to Mod Podge during the afternoon. I use Liquitex acrylic paint, and it dries very quickly. You don't need to paint a lampshade or glass candle thing, but boxes and trays need that coat of paint to cover gaps between fabric pieces.

Any questions, please email Jan at driph1@yahoo.com and I'll try to help you.



Holiday Party 6:00 pm

Evening Program: Holiday Party and gift swap! Bring a wrapped item for gifting - you can re-gift an item, wrap up something from your stash, or bring a brand new item. Serious or silly, all are welcome. It's a good time to unload that tacky holiday sweater from Aunt Sue!!!! (I'm so sorry if somebody really owns—and likes—one of these sweaters!!!) Remember to bring a special food item for the Holiday Buffet and a donated item for the Food Pantry!



Minutes from the November Board Meeting

In attendance: Joanne G.; Karen D.; Patti G.; Mary deS.; Camille Q.; Marla K.; Stephanie G.; Ellen H.; Janet S.; Jan H.; Al A.(quorum met: 4 exec. + 7 comm

The meeting was called to order by President Joanne Gardner at 5:40.

Joanne initiated a discussion about the transition to the new officers including the need for committee chairpersons, post office key, meeting of the new ex-board, transition for Vice Pres. and Treasurer.

Vice Pres., Karen Davis discussed the Christmas workshop (Mod Podge) and program as well as the New Member Tea in January. There will also be a short presentation by standing committee chairs at each of the next two meetings.

Treasurer, Patti Gertz will present a budget for next year at the Dec. meeting.

Publicity - n/a

Website - Need to update programs

Newsletter - Need articles by Sun. night following the meeting **Charity** - Ellen took over the charity sew. Twelve members made 66 ditty bags for the Seaman's Church Christmas at Sea Program.

Membership - Camille says we have 100 members and old members may renew at any time.

Circulation - n/a Historian -n/a Hospitality - n/a Library n/a

The meeting was adjourned at 6:30 Respectfully submitted by:

Mary M. deSloovere, CHQ Recording Secretary

Membership

It's almost winter, the brilliant colors of fall replaced by the greys and browns and soft blacks of bare branches, sure to inspire a quilt or two. And, it is time to renew your CHQ membership! Now!!! Right away!!! Only \$35 a year (that's less than \$3 a meeting!) Please bring your dues to the Welcome table at the next meeting, or mail your check, payable to CHQ, to me: Camille Quinton (check roster for address). If you renew at the December meeting, you will get a small gift from the guild as a thank you.



According to the by-laws, members need to renew by the January meeting. Membership cards for 2015 will be available at the February meeting.

Please give a warm CHQ greeting to our newest member, Kelly Newgarde, an intermediate quilter who wrote on her membership form that she is willing to try anything, in quilting of course! With the many talents represented in the guild, she is sure to find someone to try it with!

A lot will be happening at our meeting on December 14 - our holiday party and gift exchange. Do a good deed so Santa keeps you on his "Nice" list - invite a member who hasn't attended in a while to carpool with you - the more the merrier at our end of year party!

See you at the celebration!

Camille Quinton, CHQ membership chair

NEW MEMBER

Kelly Newgarde 117 Hillside Terrace Califon, NJ 07830 P: 908-638-5587 C: 908-347-9843 E: knewgarde@comcast.net DOB: Oct 17

CORRECTION TO ROSTER:

Email for Page Morgan: Ipm0281@gmail.com
(The 0 is a zero, *not* a cap 0.)

This and That

If you're out and about this holiday season and take a break at Teaberry's in Flemington, don't forget to write Courthouse Quilt-

ers on the back of your check and we'll get 5% of your tab!


A Trio of Tips for Holiday Quilts

Keep these tips in mind when storing and displaying holiday (and everyday) quilts!

- When you remove your holiday quilts from storage, a round in the fluff cycle of the dryer will make them look fresh and ready for hanging.
- If a quilt displayed on the wall of your home is always replaced by a holiday quilt during
 the season, use an adjustable curtain rod so you can compensate for different sizes of
 quilts without having to keep track of dowels.
- To store your holiday quilts until next year, wrap them right side out around empty wrapping paper rolls, followed by a layer of old sheets. This will prevent creases and wearing at folding points.



From Your Library Lady, Ellen Heath INSPIRED BY PATTY GERTZ - Machine Embroidery



Kreinick, Jacqueline Friedman. Metallic Thread Embroidery.

Features 14 projects from designers worldwide. Stitched images include humming-birds, a dragonfly, and a sleeping mermaid. Step-by-step advice is illustrated with color photography and clear line drawings.



Noble, Maurine. Machine Quilting with Decorative Threads

Eleven easy-to-follow exercises show how decorative threads can make quilts sparkle and pop. Special techniques for quilting both through the needle and from the bobbin. Charts for determining which threads and needles will work best. Reliable methods for couching curves, appliqués, and angled shapes.



Simmons, Judy. <u>Machine Needlelace and Other Embellishment Techniques</u>

This book provides information about thread, needles, and fabric and then gives stepby-step directions for practice and projects.



http://www.advanced-embroidery-designs.com/projects.html Advanced Embroidery Designs

Tutorials, free patterns, shared photos of projects.



http://www.cmemag.com/blogs/cme/

Creative Machine Embroidery Blog: Ideas, Inspirations & Techniques

This is an active blog with tools, tips, and patterns.

This and That cont'd

<u>Demos at quilt show</u>..... Thank you to Patty Gertz, Mary Schwarzenberger, Denise Lager, Penny Armagost, Rosie Esposito and Page Morgan for their wonderful demos.....enjoyed by many. *From Carol Esch*

<u>Looking for a quilter</u>... Hello - I am wondering if someone in your group, or someone you may know would be interested in making a blanket or pillow case out of my father-in-law's favorite clothing. He has passed and I would like to have something made for Christmas for his loved ones. Please let me know either way and what the cost would be. Thank you for any help you may be able to provide.

Jim Hopta, jimhopta@comcast.net

Treasurer's Report

November Treasury Report as of 11/13/2014 (includes October, 2014)

Combined Account Balance: \$3,937.00 (raffle)

\$30,324.18 (general) Total : \$34,261.18

\$30,324.18 (general) To	tai : \$34,261.18
Incoming – general	
Dividends	.15
Retreat income	1,073.25
Membership	709.00
Program	40.00
Incoming – raffle	
Oaks Ticket sales	60
Show Ticket sales	811
Dividend	.01
Various ticket sales/men	bers 1348
Transfer from general	114.00
Incoming -show	
10/3	6210
10/4-10/5	9770
10/9	10.00
10/17	118.00
Outgoing - general	110.00
Rent Oct-Nov-Dec	600.00
PO Box Rental renewal	232.00
Retreat expenses	60.00
Library	89.30
Circulation	29.40 + 9.80
Hospitality	9.17
Outgoing - show	9.11
Storyboards	7.48
Vendor Refund	165.00
Pizza for hanging	109.52
	450.00
Preview Party Musicians Vendor Badges	35.83
Cash Drawer Population	700.00
Handout for Tech session	
Show Programs Mini Show Expenses	515.00 194.80
	13.34
Preview Party Preview Party labels	24.59
Show general	20.76
	10.04
Show Acquisitions	22.46
Hanging	
Show Door Prizes	182.71
Hanging / Poles	65.44
Storyboards	5.20
Brillmans	370.43
Hanging	69.00 +9.32
Outgoing – against grant	40.40
Markers	18.18
Supplies	7.45
Supplies	14.22
Supplies	48.85
Supplies	15.97



Applause, Applause

QUILT ALLIANCE NEWS


All of the "Inspired By" contest quilts were donated by their makers, and after a national exhibition tour that included these venues: Original Sewing & Quilt Expo, The City Quilter and the International Quilt Festival, the quilts are being auctioned on eBay.

45. "Organic Trees" by Carol Esch, Cotton fabric, shibori-dyed Mainly, I love trees, especially birch and aspen. This small quilt was made "organically" from fabric I buried in the dirt for three weeks, fabric I dyed and fabric shibori-dyed. I hope it has an "organic" feel to it with the quilting and uneven binding and raw edges.

For more information, go to:

http://www.allianceforamericanquilts.org/projects/galleries/Inspired%2 OBy/gallery/?utm_source=Inspired+By+2014+Auction+press+release& utm_campaign=2014+inspired+by+auction+begins+&utm_medium=e mail

Robin Buscemi's red and white quilt was included in the stunning display of red and white quilts at Houston Quilt Market in celebration of the IQF Ruby Jubilee.show at Houston. A Ruby Jubilee celebrates the 40th anniversary of something.





<u>Elena Stokes</u> has had a banner year.

The quilt at left was submitted to a SAQA special exhibit at the Houston Quilt Festival and it sold. The title is *Moonshine*. (and I want it!!)

Another quilt was accepted into Quilt National. Yet another quilt continues to be shown at the Hunterdon Art Musuem in Clinton through January 4.

A Personal note from your Membership Chair:

I've been a member over five years, and was in the guild for two years before I was asked to take over Membership. This year's quilt show was the first show that I was able to work on from start to finish. The quilts were gorgeous, the venue beautiful, but the best part for me was getting to know some of you better. I'm not a great quilter (I do a lot of other things as you know), so quilting is not the only reason for me to be an active member of CHQ. It's the wonderful group of people that I have come to know. Hours of work go into the show, but I never felt overtaxed – I was having fun working with my new friends! I encourage everyone to get more involved in the guild – there are a few committees that need extra hands – no big time commitment, or meeting commitments, just assistance to get the job done.

Quilt Show Email List - help with maintaining the email list. Knowledge of Excel a definite plus, but if you can put stamps on postcards, you already have a skill that can benefit this committee.

Special Events – if you like organizing parties, this is for you – the New Member Tea and Holiday Party are two activities that could use your input. Special Events is now a separate committee from Programs, which is a job and a half for any one person, and Hospitality.

Library - do you love to browse through the quilt book section at the bookstore or "read" quilt magazines? You are a natural to lead the library committee. Ellen H. has whipped the library into shape, and your task is to continue finding new library materials. At meetings, help members find books of interest. For the newsletter, write a short monthly column about new and interesting books and online quilting sources.

Programs – the program chair sets up the speakers, but extra hands are needed the day of the event. The skills needed are willingness to set up and oversee the day workshop. When outside speakers visit us (only a few times a year), we need persons to act as CHQ ambassador to keep the speaker happy!

Charity - Andrea has wonderful projects planned, but could use extra hands in organizing the projects, and help in overseeing the charity sew workshops which occur two or three times a year.

Committee chairs are planning a brief presentation at the December meeting. Their contact information is in this newsletter, so please let them know you can help.

There are many ways to get more involved – just a little of your time will help keep the guild humming as smoothly as your featherweight, and you will gain new friends.

Camille







Linda Allen and Claire Rohloff are pleased to announce the results by majority vote for the slate of officers presented to Courthouse Quilters at the meeting November 9th, 2014 for the years 2015 and 2016:

President: Patty Gertz
Vice President: Ellen Heath
Treasurer: Alice Sprenger
Corresponding Secretary: Sue Garcia
Recording Secretary: Cass Garner

Installation of Elected Officers shall be held during the December meeting, Dec. 14th, 2014.

The term of office begins after said December meeting.

PLACE TO GO!

Craftforms and Living with Craft Show December 5, 2014 through January 31, 2015

Wayne Art Center

413 Maplewood Ave Wayne PA 19083 610-688-3553 • www.wayneart.org Monday-Friday 9:00 AM-5:00 PM Saturday 10:00 AM-4:00 PM Closed Sunday

20th Anniversary Celebration of this juried craft show from incredible artisans. Textile artist and fabric designer Lonni Rossi is included in the Living with Craft show.





SCIENCEARTDIALOGUE

2015 Courthouse Quilters Challenge: Theme: Weather Option To Exhibit Entries: Nurture Nature Center, 516 Northampton St., Easton, PA

The Basics:

The CHQ Weather Challenge includes two categories: Quilts and Other. "Other" may include wearables, mixed media, or any form of textile art.

Members may enter one item per category. Each item must have a weather-related theme.

The Weather Challenge items are due at the April 2015 meeting.

The Nurture Nature Center Quilt Exhibit:

This year, there will be an exhibit of our challenge entries at the Nurture Nature Center, 516 Northampton St., Easton, PA. The exhibit will begin with an opening reception on Thursday, April 16, 2015, from 6:30 to 9 p.m. and will close on Saturday, May 30, 2015.

Art exhibits can be viewed on Wednesdays, 10 AM-1 PM, Thursdays 6 PM-9 PM, and Saturdays 10 AM-1 PM. To view by appointment, call 610-253-4432.

Members may participate in the guild challenge without showing their quilts in the exhibit.

Exhibited quilts may be listed for sale, if desired. The Nurture Nature Center will take a 25% commission on all sales, so set your price accordingly.

Requirements:

If you will not be entering your item in the exhibit at the Nurture Nature Center, there are no restrictions or requirements beyond the theme.

IF YOU INTEND TO SUBMIT YOUR ENTRY TO THE NURTURE NATURE CENTER EXHIBIT:

Your quilt must not exceed a size of 60" by 60". Any other item must be small enough to hang on a hanger or be placed on a wide windowsill at the center.

Your quilt must have an AQS-style hanging sleeve. For instructions:

https://www.youtube.com/watch?v=m_Vd82aSiAA

You must bring two copies of the intake form to the April meeting. Your quilt cannot be identified as yours prior to voting, so keep your intake form separate from your quilt until after the competition.

You must bring a label to be pinned onto your quilt AFTER the competition with your name and phone number.

You must bring a pillowcase with your name and phone number for transport of your quilt after the competition. Bring the quilt to the meeting in an unmarked bag or pillowcase.

Ellen will take your quilt home the night of the April meeting, April 12, and deliver it to the Nurture Nature Center on Monday morning, April 13. *Your quilt will be in Ellen's home overnight without being insured*. Once it reaches the NNC, it will be covered by their insurance.

Pick up will be June 1 at the NNC. The intake form must be presented to pick up your quilt. Any quilts not picked up will be stored in Ellen's home and returned at the June meeting. Again, Ellen does not have special insurance to cover these quilts.

Questions: Ellen Heath, 551-427-7153, ellheath@gmail.com

2015 YEAR AT A GLANCE

Jan 11	New Member Tea	Member Market
Feb 8	Jan Hunold—Crazy Quilt Workshop	Barbara Figge Fox, National Button Society—Embellishing
Mar 8	Charity Sew	TBD
April 12	Karen Davis—Fabric Bowls and Mats	Anniversary Party/Games/Challenge
May 17	Debbie Kalenty-Tucker Tools	Quilter's Obession Lecture and Trunk Show
June 14	Linda Hahn— Buffalo Bubblegum	Linda Hahn NY Beauty State of Mind trunk show
July 12	No Workshop	Member Demos
Aug 9	No Workshop	Ice Cream Social/Game
Sept 13	Elly Levine—Woven Quilts	Elly Levine Trunk Show
Oct 11	Charity Sew	Halloween Party/Fabric Swap
Nov 8	Karen Davis/Dana Balsamo—Binding	Dana Balsamo, Certified Quilt Appraiser—Lecture
Dec 13	Holiday Project	Holiday Party

9 VOLUME 27, NO. 12





Machine Embroidery with Patty Gertz





Our incoming Madame President, Patty Gertz, enlightened us with a presentation about machine embroidery. She brought in many samples of her work to show us. Claire R and AI A also brought in some of their machine embroidery to inspire





Al A made this quilt from an AQS pattern. ↑

Show and Tell



Rosie E made this tiled soap holder for her bathroom. It's portable so when she moves, she can take it with her. ↑



↑ Marla K made this quilt from OBW fabric, but it's not a OBW!



← Karen, Patty and Mary presented outgoing president Joanne with this quilt made from raffle quilt pieces to thank her for her two years of leadership! She was very pleased!





HELPING **OTHERS**

GOOD NEWS HOME FOR WOMEN

The residents, alumni, staff and volunteers of the Good News Home for Women recently completed this quilt and auctioned it off at their annual banquet. Guild member Joanne Gardner worked with the women who each produced a white square with a positive image of the Good News Home. Joanne then pieced the top and the residents tied the quilt in a frame. Supplies were purchased through a mini-grant. FUNDING HAS BEEN MADE POSSIBLE IN PART BY THE HUNTERDON COUNTY BOARD OF CHOSEN FREEHOLDERS. THROUGH FUNDS ADMINISTERED BY THE HUN-TERDON COUNTY CULTURAL & HERITAGE COMMISSION.

DITTY BAGS FOR SEAMEN

Despite the hilarity over the name of our most recent Sunday workshop, twelve members of the guild came out to spend the afternoon producing sixty-six ditty bags. The bags will be filled with toiletries and knitted items by the Seamen's Church Institute and given to sailors who must be away from home at Christmas. Our Charity chair, Andrea, filled a bin with "masculine" fabrics. Giselle, who came with an armload of already-completed bags, was our presser and cutter, and Al arrived with a scary weapon-like tool called a bodkin for inserting the cord at the top of the bags. Karen provided a themed musical recording of "The Wreck of the Edmond Fitzgerald." The bags have been shipped to Port Newark for distribution. For more information on the project, visit

http://www.seamenschurch.org/sites/default/fil es/sci-ditty-bag.pdf.





The lodge was abuzz with all of the activity for charity. Marla K shows off a ditty bag.



Sixty-six ditty bags ready to be shipped to the Seamen's Church Institute. The SCI's International Seafarers' Center, located in the heart of Port Newark, NJ, serves the largest port complex on the East Coast of the US. SCI welcomes all seafarers and port workers, including truckers, stevedores, and warehouse workers, to this friendly and safe environment for relaxation, recreation, and spiritual refreshment-and a ditty bag!



Retreat News



Sew-er's Retreat

February 2-5, 2015, Monday - Thursday

Quilters, Garment sewers, Knitters, etc. welcome!

Get out of the Winter Doldrums!

Location --- St. Francis Retreathouse (www.stfrancisretreathouse.org), 3918 Chipman Road, Easton, PA

This is the best deal around for your money - 9 meals, private room, linens provided, private bath, large well-lit sewing room with window wall and adjacent courtyard. Six- foot table all to yourself. Bedrooms, dining and sewing room in connecting wings, elevators available. Local fabric stores. Arrive at 10am on Mon. and leave after lunch on Thursday- around 2 pm. Included in price is lodging, 3 meals per day, and coffee/tea service in our large sewing room, from 7am to 10pm. And, of course, any snacks we bring to share. Alcohol is permitted. Chi Gong will be offered by Claire for exercise. Bring UFO's or start a new project - there are always other participants to assist you.

Private Room, private Bath. \$250 (3 nights, 9 meals); \$190 (2 nights,6 meals)

Share a connecting bath from a private room \$220 (3 nights 9 meals); \$170 (2 nights, 6meals)

If you wish to share a room (some rooms have 2 beds) deduct \$5.00 per person per night.

Non-refundable deposit of \$25.00 will hold your place. Must be received by Dec. 18, 2014.

Total amount due January 12, 2015 or send total now.

Contact Claire or Linda for a registration form: Linda Allen 659 County Road 579, Pittstown, NJ 08867 Phone 908-735-4738, e-mail edlinallen@comcast.net;

Claire Rohloff - 383 Bloomsbury Rd. Bloomsbury, NJ 08804 Phone 908-479-6599 e-mail cmrdomehs@embargmail.com

Reservation form will be e-mailed to you upon request.

Crossroads October Retreat



We had a wonderful fall retreat at Crossroads Camp and Retreat center!!!! The weather was warm and fabulous, many of us hiked down to the lake! Our Thursday night smorgasbord was delectable!!! Thanks to ALL who contributed!!! Again we got A LOT accomplished and the camaraderie was wonderful!!! We EVEN did a movie night, what fun!!! MARK YOUR CALENDARS FOR THE NEXT ONE!!! APRIL 23-26, 2015

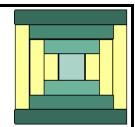
Projects completed or started:

Apron	Ann B.	13 Pazzo blocks	Kelly N
2 Hooded towels	Susan G.	1 quilt cut out	Stephanie G
Fall table runner	Susan G.	Baby quilt top	Susan G.
Witch table runner	Barbara S	10-min. table runner	Barbara S
Santa trivet	Barbara S	Snowman quilt top	Andrea C
Mondo Bag-incomplete	Mary Ann H & Barbara S	Table runner	Susan F
Purse	Mary Ann H	Tree of life necklace	Susan F
2 stand-up ghosts	Kelly N	Crazy quilt blocks	Ellen H

NEXT CROSSROADS RETREAT — APRIL 23-26, 2015

Courthouse Quilters
P.O. Box 192
Flemington, NJ 08822

Courthouse Quilters
Darcy Lodge
39 Everittstown Road
Route 513, Frenchtown, NJ



Directions from Flemington:

Route 12 W to flashing red light at The National Hotel in Frenchtown. Turn right onto Route 513 and drive up steep hill. The Darcy Lodge will be 3/4 mile on the left.

Directions from Clinton:

Route I-78 to Exit 15 to route 513 S. Turn right at Burgdorf Realtors Route 513. Continue for 8 miles.