### **Templates** for the ABC Author to Be Book

This Pdf.file contains the ABC Author to Be book **Templates** in two sizes. The first book is the half page size: print pages 2 through 8

The second is the full page size: print pages 6 through 16

Print the **Template** out in the size best for your child's work.

Create a story with your child using the words provided on the word pages. Write the chosen words onto the blank word cards, sequencing them into sentences for your story. Have your child copy one sentence per page onto the **Template**. Provide art materials: pens, pencils, crayons, water colors, or color markers so your child can illustrate their story.

#### Easy to Teach, Fun to Learn

Copyright © 2013 VAU001149943 USLOC

Your choice to use this free Template means you agree to the Terms and Conditions as explained on the website www.abcreadwithme.com

Submit your finished book back to us to be included in our monthly drawing. It's your chance to have your ABC Author to Be Book published and made available for other children to read and enjoy.

Save as a jpg. file and e-mail it to: submit@abcreadwithme.com

The Siebold Sisters and Brothers too ™ www.ABCReadwithMe.com


Words used in this book:


Title


Created by:

## ABC Author to Be

The Siebold Sisters and Brothers too ™ www.ABCReadwithMe.com







Aa cab dab gab jab lab nab tab bad dad fad had lad mad pad sad tad bag gag hag jag lag nag rag sag tag wag zag yak Cal gal Hal pal Sal Val am cam dam ham jam Pam ram Sam yam zam ban can fan Jan man pan ran tan van cap gap lap map nap rap sap tap yap zap as gas has mass pass sass at bat cat fat hat mat pat rat sat vat ax fax lax Max sax tax wax

egg beg keg leg Meg peg
bell cell dell fell jell Mel Nell sell tell
well yell Ben den hen Jen Ken
men pen ten yen Zen Bess Jess less
mess yes bet get jet let met net
pet set vet wet yet Bev
Rex Tex vex

God mod nod pod rod sod Todd
off doff bog cog dog fog hog jog log
mom (pom pom) Tom
(bonbon) con Don Jon on Ron (won ton)
cop hop lop mop pop sop top
boss loss moss Ross toss
cot dot got hot jot lot not pot rot tot
ox box fox lox pox

li bib fib jib rib id bid did hid kid lid mid rid Sid Ig big dig fig gig jig pig rig wig zig bill dill fill gill hill ill Jill mill pill sill till will dim him Jim Kim rim Tim vim bin din fin gin kin pin sin tin win yin dip hip lip nip Pip rip sip tip yip zip is hiss his kiss miss it bit fit hit kit lit mitt nit pit sit wit fix mix nix six fizz

Choose words from the lists to write your own book. Combine them into sentences. Then illustrate with pencil, crayon or paints.

for more see: abcreadwithme.com

bud cub hub nub pub rub sub tub
bud cud dud mud
buff cuff huff muff puff
bug dug hug lug mug rug tug huh
cull dull gull hull lull mull null
bum gum hum mum sum
bun dun fun gun nun pun run sun
up cup pup
bus fuss Gus muss us Russ
but cut gut hut nut rut

### **Sight Words**

a about after again all always are around an and any ate away be because before best better black blue both brown by can came clean cold come do down eat eight every far fast find first five for four from full funny go good green have he help her here how I if in into its jump just kind light like little long look make many me much must my myself never new no now of old once one only our or out over own play please pretty ride right round said saw say see seven she six small so some soon that the then their there them these they this those three to today together too two under upon very want warm was we went what when where which white who why with yellow you your

Write a word on each card that you want to use in your book. Arrange in sentences; copy into the book. Enjoy creating pictures to go with your story. For more: www.abcreadwithme.com				
you want to use in your book. Arrange in sentences; copy into the book. Enjoy creating pictures to go with your story. For more:				
you want to use in your book. Arrange in sentences; copy into the book. Enjoy creating pictures to go with your story. For more:	1		l	1
you want to use in your book. Arrange in sentences; copy into the book. Enjoy creating pictures to go with your story. For more:	l l		l	I I
you want to use in your book. Arrange in sentences; copy into the book. Enjoy creating pictures to go with your story. For more:	l l			I I
you want to use in your book. Arrange in sentences; copy into the book. Enjoy creating pictures to go with your story. For more:	1			i I
you want to use in your book. Arrange in sentences; copy into the book. Enjoy creating pictures to go with your story. For more:				
you want to use in your book. Arrange in sentences; copy into the book. Enjoy creating pictures to go with your story. For more:	:			
you want to use in your book. Arrange in sentences; copy into the book. Enjoy creating pictures to go with your story. For more:				
you want to use in your book. Arrange in sentences; copy into the book. Enjoy creating pictures to go with your story. For more:	1		ı	I I
you want to use in your book. Arrange in sentences; copy into the book. Enjoy creating pictures to go with your story. For more:	l l			I I
you want to use in your book. Arrange in sentences; copy into the book. Enjoy creating pictures to go with your story. For more:	l I			I I
you want to use in your book. Arrange in sentences; copy into the book. Enjoy creating pictures to go with your story. For more:	1			1
you want to use in your book. Arrange in sentences; copy into the book. Enjoy creating pictures to go with your story. For more:			L	
you want to use in your book. Arrange in sentences; copy into the book. Enjoy creating pictures to go with your story. For more:	<del>_</del>	- <u>-</u> -	<del>_</del>	
you want to use in your book. Arrange in sentences; copy into the book. Enjoy creating pictures to go with your story. For more:				
you want to use in your book. Arrange in sentences; copy into the book. Enjoy creating pictures to go with your story. For more:	1		I	i i
you want to use in your book. Arrange in sentences; copy into the book. Enjoy creating pictures to go with your story. For more:	1		l	I I
you want to use in your book. Arrange in sentences; copy into the book. Enjoy creating pictures to go with your story. For more:				I I
you want to use in your book. Arrange in sentences; copy into the book. Enjoy creating pictures to go with your story. For more:	'		1	
you want to use in your book. Arrange in sentences; copy into the book. Enjoy creating pictures to go with your story. For more:	$\vdash$ $       $	Maile a second and a selection of the se	<b> </b>	I
Arrange in sentences; copy into the book. Enjoy creating pictures to go with your story. For more:				
the book. Enjoy creating pictures to go with your story. For more:		VALUE VALUE + A LUCA UN VALUE HAALE		I I
to go with your story. For more:	l l			
		Arrange in sentences; copy into		
www.abcreadwithme.com    www.abcreadwithme.com		Arrange in sentences; copy into the book. Enjoy creating pictures		
		Arrange in sentences; copy into the book. Enjoy creating pictures to go with your story. For more:		
		Arrange in sentences; copy into the book. Enjoy creating pictures to go with your story. For more:		
		Arrange in sentences; copy into the book. Enjoy creating pictures to go with your story. For more:		
		Arrange in sentences; copy into the book. Enjoy creating pictures to go with your story. For more:		
		Arrange in sentences; copy into the book. Enjoy creating pictures to go with your story. For more:	   	
		Arrange in sentences; copy into the book. Enjoy creating pictures to go with your story. For more:	   	
		Arrange in sentences; copy into the book. Enjoy creating pictures to go with your story. For more:		
		Arrange in sentences; copy into the book. Enjoy creating pictures to go with your story. For more:		
		Arrange in sentences; copy into the book. Enjoy creating pictures to go with your story. For more:		
		Arrange in sentences; copy into the book. Enjoy creating pictures to go with your story. For more:		
		Arrange in sentences; copy into the book. Enjoy creating pictures to go with your story. For more:		
		Arrange in sentences; copy into the book. Enjoy creating pictures to go with your story. For more:		
		Arrange in sentences; copy into the book. Enjoy creating pictures to go with your story. For more:		
		Arrange in sentences; copy into the book. Enjoy creating pictures to go with your story. For more:		

	_	_	
1	l	l	
			l l
		Write a word on each card that	
		volte a word on each card that	l I
1	I	you want to use in your book. You	I I
		can also add your child's name or	l I
1	I	the name of a pet.	l I
		For more go to:	l I
1	I	www.abcreadwithme.com	I I
			l I
1		ı	'
•	•	•	'
•	•	•	
$\vdash$ $    -$		+	
1	I	ı	ı.
			l I
			l
1	l	l	l I
			l I
1	I	I	I I
T.	I	l e e e e e e e e e e e e e e e e e e e	ı
			I I
	'		'_
			l I
	ı	ı	'
•	•	•	'
	-	-	·

Title

Created by:

# ABC Author to Be

The Siebold Sisters and Brothers too ™ www.ABCReadwithMe.com









Words used in this book: