KITTITAS COUNTY

(Revised 6-2015 & Map/Key 6-2016)

MASS-CASUALTY INCIDENT (MCI) PLAN

Purpose:

The county wide adopted plan to MCI exists to provide a coordinated and systematic delivery of emergency medical and transport services to county residents. The MCI Plan will integrate the immediate involvement of mutual aid, strike teams and task forces when requested by incident commanders. Boundaries will determine the initial agency in authority.

Policy:

It shall be policy when confronted with any multiple casualty incidents (MCI) to save the greatest possible number of casualties from death or serious disability. This is accomplished by prompt triage, appropriate treatment, and prioritized patient transportation to designated medical facilities.

At any given time, the on scene incident command officer may, by assessing the current conditions of the emergency, declare a MASS CASUALTY INCIDENT.

Definitions:

MCI (Mass Casualty Incident): An incident that overwhelms the emergency medical system.

MVI (**Multiple Victim Incident**): An incident that overwhelms the prehospital response. Receiving facilities can handle MVIs with early notification.

TREATMENT AREA: An area specified by the Incident Commander or Medical Group Supervisor for the treatment of casualties.

EQUIPMENT POOL: An area designated by the Incident Commander or Medical Group Command for the gathering of equipment such as backboards, trauma kits, oxygen etc...

STAGING AREA: A designated area where vehicles will be held until requested by the Incident Commander. All units responding to the incident shall report to Staging until assigned.

Revised June 2015

DMCC (**Disaster Medical Control Center**): Kittitas Valley Community Hospital which will provide online medical direction for patient care to pre-hospital care providers.

TRIAGE: A categorization system used to medically prioritize victims.

H.E.A.R. RADIO (Hospital Emergency Administrative Radio): Used to communicate from mobile to hospital and from hospital to hospital.

CELLULAR PHONE SYSTEM: May be utilized for mobile or on scene to hospital medical information.

TRIAGE AREA: Designated area where the casualties are triaged. This may be the area where the casualties are initially found, or a designated point to where the casualties are transported for appropriate triage.

TRANSPORTION AREA: An area that patients are moved to following treatment for transportation to a medical facility.

FUNNEL POINT: A central point designated by the Triage Team Leader that every patient filters through prior to movement into the Treatment area. (This location usually is located at the entrance to the treatment area.) Patients will be numbered for tracking and receive a triage ribbon if they have not yet done so.

TRIAGE TAPE: Red, Yellow, Green or Black/White striped surveyors tape is used to medically prioritize each patient. A piece of this tape will be affixed/tied to each patient prior to movement into the treatment area.

IMS: Incident Management System shall be implemented for the purpose of establishing an operational structure.

INCIDENT COMMAND: The incident command officer will be responsible for the overall orchestration of the emergency incident (should not be a paramedic).

COMMAND POST: The position that agencies will function on site to support the incident commander. The command post will function as the unified command post for all agencies.

MEDIC UNIT: Designated title to identify an ALS staffed <u>and equipped</u> response unit.

AID UNIT: Designated title to identify a BLS staffed response unit

AMBULANCE: Designated title to identify units requested to assist in the transport of victims to hospitals. Ambulance personnel may be utilized at scene operations as necessitated by the event.

MEDICAL GROUP SUPERVISOR: Will be in charge of overall medical operations and will report to the Incident commander (may be a paramedic).

Note: Medical Group Supervisor will assign the following positions depending on available resources, qualifications, and circumstances.

TRANSPORTATION TEAM LEADER: Will organize and supervise the transportation of all patients to medical facilities.

TRIAGE TEAM LEADER: Member charged with organizing the triaging of all patients.

TREATMENT TEAM LEADER: Member charged with organizing the treatment area.

LITTER BEARERS: Individuals assigned by medical group command to assist in movement of injured patients to the designated triage area.

STAGING AREA MANAGER: Individual assigned to coordinate the movement of vehicles as requested by Incident Command.

Agency / Member Responsibilities:

Command and On Scene Operations: will be the responsibility of the fire department.

Transportation: ambulances and fire departments will be primarily responsible for the transport of patients to medical care facilities.

Security and Evacuation: law enforcement will be tasked with overall scene security and evacuation.

Coordination: Disaster Medical Control Center, KVCH, will assume the responsibility of providing coordination among hospitals in the event of a disaster.

Public Health: Kittitas County Health Department is the lead agency for the coordination of public health services.

Morgue, Identification of the Dead and the Disposition of the Deceased: The Kittitas County Coroner will manage the deceased victims, including temporary morgue, identification, and disposition of the deceased.

Terrorism: The FBI may assume identification responsibilities in accidents involving terrorism.

Assistance to victims and scene support for responders: The Red Cross will coordinate with affected families, assisting relatives and friends, and scene support to emergency response personnel. Kittitas County Churches may assist in this role.

On-Scene Responsibilities:

The first arriving member(s) shall conduct incident size up, estimate number of patients and initiate action to set up an MCI scene, call for assistance, and notify the IC of all pertinent incident information (i.e. HAZMAT, hazards, ect.). On scene operations will be structured under the National Incident Management System.

IC: "COMMAND" will assume overall scene operations pertaining to the emergency incident. Unified Command, communications, resources, authority, and tactical plans will be established through "COMMAND".

MEDICAL GROUP SUPERVISOR: (radio call sign "MED GROUP") Medical Command will be responsible for the coordination of all medical triage, treatment and transport. MED GROUP will contact KVH to declare the MCI, and request to open protocols. MED GROUP will designate triage, treatment and transport areas, and assign person to areas as manpower allows. These assignments should be made verbally to avoid unnecessary radio traffic. MED GROUP will request and update COMMAND regarding the status and needs of the medical operations.

TRIAGE TEAM LEADER: (radio call sign "TRIAGE") TRIAGE, assigned by MED GROUP, will set up the triage area as designated. All patients shall enter the treatment area through triage. Patients will be assessed, numbered, and placed in the appropriate treatment area.

TREATMENT TEAM LEADER: (radio call sign "TREATMENT") TREATMENT, assigned by MED GROUP, will be responsible for the treatment of patients. TREATMENT will set up treatment areas equipment, and prepare to receive triaged patients. On line medical direction will be accomplished through the Base Station hospital as needed by TREATMENT. Treatment tags will be completed for patients and affixed/tied to the triage ribbon prior to transport. TREATMENT will request additional resources through MED GROUP.

TRANSPORT TEAM LEADER: (radio call sign "TRANSPORT") TRANSPORT assigned by MED GROUP, will be responsible for the transfer of patients to receiving hospitals. TRANSPORT will identify access and egress routes, coordinate loading, transporting and registering of all patients. Transport will communicate with the DMCC to determine patient destination, and coordinate transportation through the Treatment Team Leader. TRANSPORT will maintain records of patient's destination and the transporting agency.

SAFETY OFFICER: (radio call sign "SAFETY") The assignment of the safety officer by command will be made as soon as manpower allows. SAFETY will assume the power and authority to identify, control, and intercede in any portion of the incident which is judged to be a potential threat to the wellbeing of incident scene operations. SAFETY will inform command immediately of any such situation and only allow efforts to continue after the harmful condition/situation is resolved.

STAGING AREA MANAGER: (radio call sign "STAGING") As assigned by COMMAND, the individual responsible for staging will assign companies to the operations as requested by command. STAGING will update COMMAND as to the units available and/or the need for resources to respond to the staging area. STAGING will inform ambulances to the proper access and egress as identified by TRANSPORT.

Activation of MCI Plan:

To activate an MCI plan, the officer in charge of the incident will contact KITTCOM and provide the following information:

- Title or unit number
- Notification that a Mass Casualty Incident exists with approximate patient count. (NOTE: KITTCOM will then notify all appropriate staff per MCI run card.)
- Complicating circumstances (HAZMAT, safety hazards, etc.)
- Any additional resources requested beyond those listed on the MCI cards (See MCI additional resources below, activated via KITTCOM).

MCI Cards (see appendix C):

HD#1-A (Yellow): KCHD#1, West of City of Kittitas, South of Lauderdale Intersection, East of Elk Heights MP93, & all adjacent areas

HD#1-B (**Pink**): KCHD#1, Vantage and HD#1 East of City of Kittitas, & all adjacent areas

HD#1-C (**Orange**): KCHD#1, Hwy 97 (Blewett Pass), & all adjacent areas **HD#2-A** (**Blue**): KC Hospital District #2 - West of I90 MP74 (West Nelson Siding) to MP53 (East Snoqualmie Summit), & all adjacent areas North & South **HD#2-B** (**Green**): KC Hospital District #2 - East of I90 MP74 (West Nelson Siding) to

MP93 (Elk Heights), SR 903, SR970, & all adjacent areas North & South

Note: All EMS agencies have been provided copies of the MCI cards which are color coded and also include a color coded MCI Response Area Key/Map, and an ICS Organization Chart. The laminated MCI Cards are to be kept in command vehicles and EMS units for on scene reference.

Communications:

On-scene radio communications will be kept to an absolute minimum. When possible, direct verbal contact, or runners will be used. COMMAND should be the only person communicating with KITTCOM. All EMS communications on HEAR will be limited to MED GROUP and TRANSPORT. Incident communications shall be on a tactical frequency selected by the incident commander.

Transportation:

Ambulances will be used for patient transportation. Supplies will be removed from vehicles depending on incident needs. Medic Units typically will be held at the scene for medical supplies and resources, but may be utilized for transport as needed. Aid unit and ambulance personnel being used for transportation will remain with their respective vehicles until they are requested to the transport area by COMMAND.

Air transportation should be utilized as needed. Agencies requested should be informed as to the designated landing zone. Landing zones need to be established with the designate personnel to assure safety and manpower to facilitate expenditures patient transferring.

Busses may offer multiple transferring of patients to receiving hospitals. Stretcher capable busses may be available through military. Kittitas County resources include Hope Source and various school districts.

Patient information may be recorded on standard patient care forms to the extent possible by the transporting unit's crew.

Additional Resources (activated via KITTCOM):

Manpower Options:

Search & Rescue - via KITTCOM Community Emergency Response Teams (CERT) – via KITTCOM CWU EMS Students - via KITTCOM or Jim Pierce, Club Coordinator 509-899-7077

Special Resource Considerations: Department of Transportation, Public Works, Public Health Dept. (Environmental Health), Hospital Decontamination Unit, Department of Ecology, Mental Health, BNSF, ARES/RACES

Deceased Persons:

Deceased persons will be tagged, covered with a sheet or blanket and when possible, not moved. MED GROUP will coordinate with the medical Examiner representative in arranging for temporary morgue facilities and/or transportation.

Triage Ribbon, Treatment Tags, and Priority Selection Criteria:

Triage ribbon, patient log forms, and numbering materials will be carried on all command, aid, and medic units.

Triage ribbon should be used anytime there are three or more seriously injured people or when there are five or more victims at an incident.

Triage Criteria

RED - Immediate (physiologically unstable)

- A patient who is breathing more than 30 times a minute.
- Decreased level of consciousness. Patient is unable to follow commands.
- Capillary refill greater than 2 seconds or non-palpable radial pulse

YELLOW-Delayed (physiologically stable)

Any patient who is injured, but is not tagged immediate (RED) yet is more serious than green, or dying (BLACK/WHITE STRIPE).

GREEN- Minor/Non-Injured

Any person who can initially walk away from the accident to a designated holding area Additional patients that are triaged with minor injuries

BLACK/ WHITE STRIPE - Obvious Death (DOA)

Patients who have obviously expired or are expected to because of their injuries

SIMPLE TRIAGE AND RAPID TREATMENT/TRANSPORT

The START plan allows EMS personnel to survey a victim, and quickly make an initial assessment for the treatment needs and priority transport to a receiving center. It is extremely simple to learn and use in the field. The START plan follows the ABC's and requires no special skills or specific victim diagnosis. This allows pre-hospital providers to effectively use it and stabilize life threatening airway and bleeding problems.

The START PLAN uses 3 criteria to categorize victims:

- 1. Respiration
- 2. Perfusion
- 3. Mentation

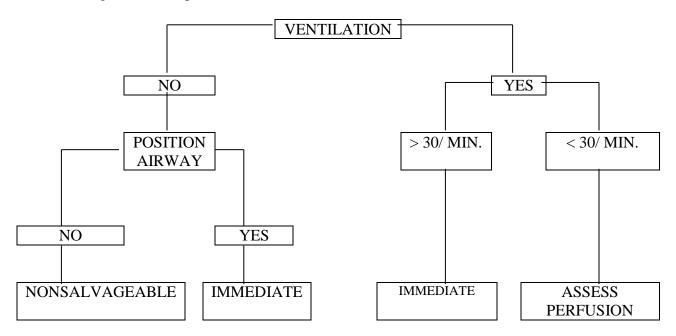
STEP 1

The initial responder enters the incident area, identifies self and directs all victims who can walk to gather and remain in safe place. This system identifies those who presently have respiratory, circulatory, mental and motor function to walk. Most of these victims will be given delayed/green tags; however, they are not tagged at this time, but triaged separately later. This is the first triage and the victim's status may change in the future.

STEP 2

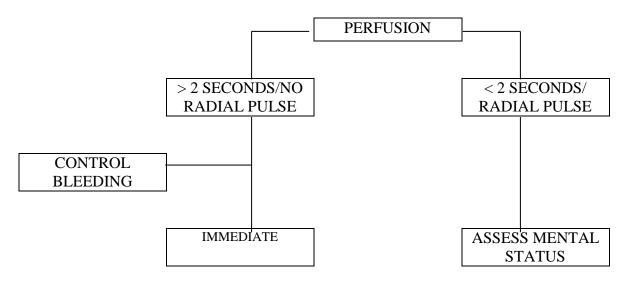
Evaluate non-ambulatory victims where they lie.

Assess **VENTILATION:** Is it normal, rapid or absent? If absent, reposition airway. If respirations remain absent, tag black. Do not perform CPR. If the victim needs help in maintaining an open airway or has a respiratory rate >30 per minute, tag red (attempt to utilize non EMS person to hold position of airway). If respiration's are normal <30 per minute, go to next step.



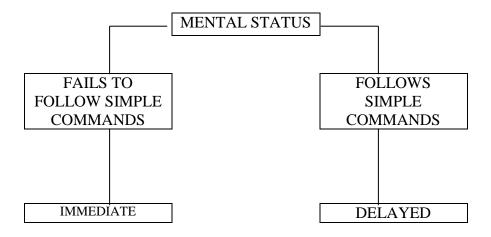
STEP 3

Assessing victims **PERFUSION:** Perfusion can be assessed by performing the capillary refill test or by palpating a radial pulse. If the capillary refill is >2 seconds or if the radial pulse is absent, tag immediate/RED. If the capillary refill is <2 seconds if the radial pulse is present, go to the next step. Any life threatening bleeding should be controlled now and if possible, elevate the victims legs to begin shock treatment (attempt to utilize non EMS person to hold pressure/bleeding control).



STEP 4

Assess victims **MENTAL STATUS:** If the victim has not already demonstrated that he can follow simple commands, ask them to perform a simple task. If the patient cannot follow simple commands, the patient is tagged immediate/red. If the patient can follow simple commands, the patient is tagged delayed/yellow or green depending on their condition (the victim's injuries will determine the priority of yellow vs. green. (i.e., multiple fractures would require a higher level of treatment than superficial lacerations).



The **START PLAN** is a simple, step-by-step triage and treatment method to be used by all levels of pre-hospital providers at Mass Casualty Incidents. This method allows for rapid identifications of those victims who are at the greatest risk for early death and the provision of basic life-saving/ stabilization techniques.

Appendix A

Check Lists:

- Incident Command Checklist
- Medical Group Supervisor Checklist
- Triage Leader Checklist
- Treatment Leader Checklist
- Transportation Leader Checklist

Appendix B

Tracking Forms:

- Treatment Tracking Chart
- Transportation Tracking Chart

Appendix C

MCI Cards Packet:

- MCI Response Area Key (MAP)
- ICS Organization Chart
- **HD#2-A (Blue):** KC Hospital District #2 West of I90 MP74 (West Nelson Siding) to MP53 (East Snoqualmie Summit), & all adjacent areas North & South
- **HD#2-B** (**Green**): KC Hospital District #2 East of I90 MP74 (West Nelson Siding) to MP93 (Elk Heights), SR 903, SR970, & all adjacent areas North & South
- **HD#1-A (Orange):** KCHD#1, Hwy 97 (Blewett Pass), & all adjacent areas
- **HD#1-B (Yellow):** KCHD#1, West of City of Kittitas, South of Lauderdale Intersection, East of Elk Heights MP93, & all adjacent areas
- **HD#1-C** (**Pink**): KCHD#1, Vantage and HD#1 East of City of Kittitas, & all adjacent areas

Appendix A

INCIDENT COMMAND CHECKLIST

RESPONSIBILITIES:

Assume responsibility for the entire Mass Casualty Incident.

D	UTY	CHECKLIST:
[]	Identify previous Incident Commander and facilitate transfer of command
[]	Don Identification vest
[]	Identify the incident command post and establish unified command.
[]	Assess situation and determine needs.
[]	Identify Staging, and as appropriate, Staging Area Manager.
[]	Contact and work in close proximity to Medical Group Supervisor.
[]	Request additional equipment and/or manpower as necessary
[]	Identify a PIO and Safety Officer – personnel permitting.
[]	Maintain scene security
[]	Direct outside support agencies as needed:
		 [] Law Enforcement [] Medical Examiner [] Public Utilities [] Red Cross

MEDICAL GROUP SUPERVISOR CHECKLIST

RESPONSIBILITES:

Direct and supervise the overall medical operations

<u>D</u>	UTY	CHECKLIST:
[]	Report to and work in close proximity to the Incident Commander.
]]	Obtain needed equipment (vest, clipboard, checklists).
[]	Don Identification vest
[]	Assess medical situation and needs, report to COMMAND.
[]	Assure that all appropriate medical ICS positions are filled: [] Triage [] Treatment [] Transport
[]	Establish communication with DMCC, request to open protocol for MCI. Give DMCC size-up of situation with estimate of casualties and categories of injured.
]]	Establish funnel point from triage to treatment and number patients on forehead as they pass through.

[] Consult with Transport Team Leader regarding location of transport area and establishment of communication with hospital control. (MAJOR MCI)

[] Consult with Treatment Leader on location of treatment area.

[] Identify an equipment pool adjacent to the treatment area for incoming medical equipment.

[] Identify a manpower pool for Litter Bearers. Notify Triage and Treatment

TRIAGE LEADER CHECKLIST

RESPONSIBILITIES:

Direct and coordinate the evaluation, prioritizing, and tagging of casualties. TRIAGE will coordinate litter bearers to facilitate patient movements.

D	UTY	CHECKLIST:
[]	Obtain needed equipment (triage belt, clipboard, vest).
[]	Don Identification vest
[]	Identify triage member(s) and implement triage process.
[]	Estimate number of casualties (if possible categories and report to Medical Group.
[]	Consult with Medical Group Supervisor on location of funnel point.
[]	Determine where casualties will be numbered, and facilitate numbering.
[]	Acquire medical supplies for transporting patients to treatment area.
[]	Identify and brief the Litter Bearers on job assignments.
[]	Coordinate with Treatment Leader to assure that patients are being delivered to the correct treatment area.
[]	Maintain safety and security of the triage area.
[]	Keep Medial Group Supervisor informed of your status.
[]	Report to Medical Group Supervisor for reassignment when triage is completed.

TREATMENT LEADER CHECKLIST

RESPONSIBILITIES:

Direct and coordinate treatment of patients in treatment area.

<u>D</u>	UTY	CHECKLIST:
[]	Don Identification vest
[]	Obtain needed supplies.
[]	Obtain estimate of the number of casualties.
[]	Consult with Medical Group Supervisor to determine locations of treatment area.
[]	Set up treatment area into 3 sections; red, green, and yellow.
[]	Using the treatment tracking form, record all patients entering the treatment area.
[]	Assure that all patients in treatment area are properly numbered.
[]	Assign incoming personnel to specific treatment section.
[]	Assure that appropriate medical care is being delivered.
[]	Request medical supplies or personnel needs through Medical Group Supervisor.
[]	Record patients on Treatment Tracking Form.
[]	Identify, as needed, leaders in each treatment section.

TRANSPORTATION LEADER CHECKLIST

RESPONSIBILITIES:

Direct, coordinate and record the transportation of all patients to medical facilities. Transport will maintain radio communication with the MGS for patient distribution to receiving hospitals.

DUTY CHECKLIST:

[]	Don Identification vest.
[]	Obtain needed equipment (transportation tracking form, vest).
[]	Obtain estimate of the number of casualties.
[]	Identify a safe, efficient loading area adjacent to the treatment area. Secure access and egress routes and inform staging.
[]	Determine that an appropriate number of transport vehicles have been called to the incident.
]]	Additional equipment is requested through MED GROUP.
[]	Consult with Treatment Leader to determine when and what patients are ready for transport.
[]	Identify and brief Litter Bearers as necessary.
[]	Initiate communications with Hospital Control for patient distribution. Communications should be maintained as needed for expeditious patient transfer.
[]	Using the transportation tracking form, document patient destinations and transporting agencies.
[]	Maintain security and safety in patient loading area.
		[] Collect ambulance supplies and equipment as needed.

Appendix B

TREATMENT AND TRANSPORTATION TRACKING CHARTS

TREATMENT TRACKING CHART

<u>NOTE:</u> Text picture of form to Kittitas Valley Healthcare – House Supervisor 509-899-4151 (text updates as needed)

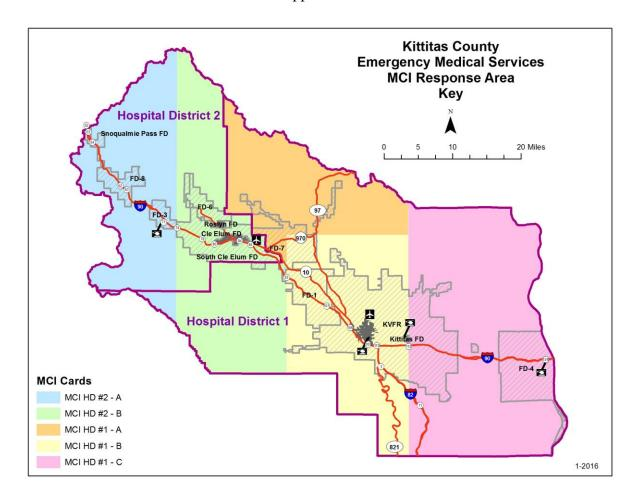
	'.# &	AGE	CHIEF COMPLAINT	ALS RX	HOSPITAL
#	/R Y G	SEX			TX UNIT
#	/R Y G				
#	/R Y G				
#	/R Y G				
#	/R Y G				
#	/R Y G				
#	/R Y G				
#	/R Y G				
#	/R Y G				
#	/R Y G				
#	/R Y G				
#	/R Y G				
#	/R Y G				
#	/R Y G				
#	/R Y G				
#	/R Y G				
#	/R Y G				
#	/R Y G				
#	/R Y G				
#	/R Y G				
#	/R Y G				
#	/R Y G				
#	/R Y G				
#	/R Y G				
#	/R Y G				
#	/R Y G				
#	/R Y G				
#	/R Y G				
#	/R Y G				
#	/R Y G				
#	/R Y G				
#	/R Y G				
#	/R Y G				

TRANSPORTATION TRACKING CHART

NOTE: Text picture of form to Kittitas Valley Healthcare – House Supervisor 509-899-4151 (text updates as needed)

PATIENT NAME (if avail.) (color) (age & sex) H # - R Y G - # - R Y G - # - R Y G - # - R Y G - # - R Y G - # - R Y G - # - R Y G - # - R Y G - # - R Y G - # - R Y G - # - R Y G - # - R Y G - # - R Y G - # - R Y G -	HOSPITAL	UNIT #	TIME
# - R Y G # - R Y G # - R Y G # - R Y G # - R Y G # - R Y G # - R Y G # - R Y G # - R Y G # - R Y G # - R Y G # - R Y G # - R Y G # - R Y G # - R Y G # - R Y G # - R Y G			
# - R Y G # - R Y G # - R Y G # - R Y G # - R Y G # - R Y G # - R Y G # - R Y G # - R Y G # - R Y G # - R Y G # - R Y G # - R Y G # - R Y G			
# - R Y G # - R Y G # - R Y G # - R Y G # - R Y G # - R Y G # - R Y G # - R Y G # - R Y G # - R Y G # - R Y G			
# - R Y G # - R Y G # - R Y G # - R Y G # - R Y G # - R Y G # - R Y G # - R Y G # - R Y G			
# - R Y G # - R Y G # - R Y G # - R Y G # - R Y G # - R Y G # - R Y G # - R Y G			
# - R Y G # - R Y G # - R Y G # - R Y G # - R Y G # - R Y G			
# - R Y G # - R Y G # - R Y G # - R Y G # - R Y G			
# - R Y G			
# - R Y G R Y G			
# - R Y G			
# _ R Y G			
···			
# - R Y G			
# - R Y G			
# - R Y G			
# - R Y G			
# - R Y G			
# - R Y G			
# - R Y G			
# - R Y G			
# - R Y G			
# - R Y G			
# - R Y G			
# - R Y G			
# - R Y G			
# - R Y G			
# - R Y G			
# - R Y G			
# - R Y G			
# - R Y G			
# - R Y G			
# - R Y G			
# - R Y G			
# - R Y G			

Appendix C



Response Area Key:

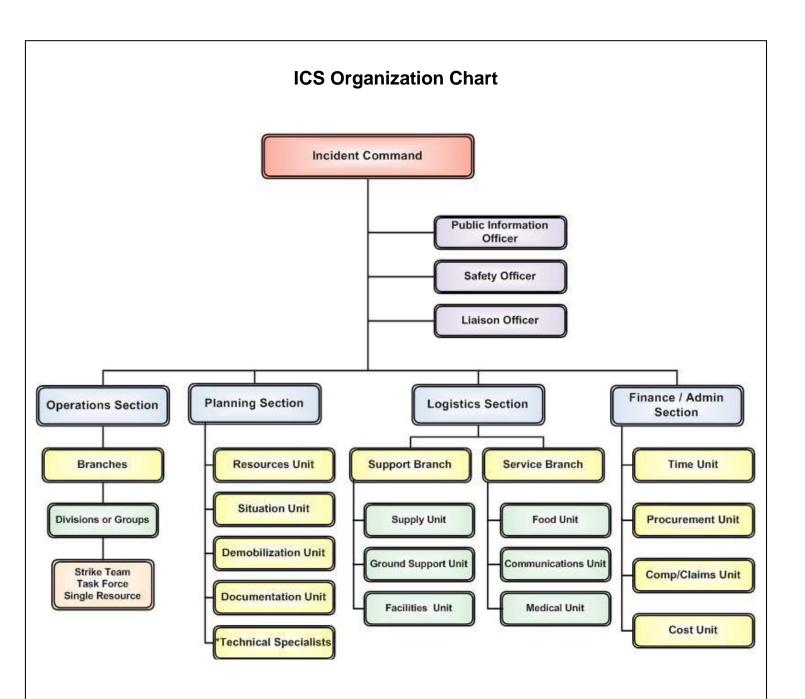
MCI HD#2-A (Blue): KC Hospital District #2 - West of I90 MP74 (West Nelson Siding) to MP53 (East Snoqualmie Summit), & all adjacent areas North & South

MCI HD#2-B (Green): KC Hospital District #2 - East of I90 MP74 (West Nelson Siding) to MP93 (Elk Heights), SR 903, SR970, & all adjacent areas North & South

MCI HD#1-A (Orange): KCHD#1, Hwy 97 (Blewett Pass), & all adjacent areas

MCI HD#1-B (Yellow): KCHD#1, West of City of Kittitas, South of Lauderdale Intersection, East of Elk Heights MP93, & all adjacent areas

MCI HD#1-C (Pink): KCHD#1, Vantage and HD#1 East of City of Kittitas, & all adjacent areas



ICS Supervisory Position Titles

Organizational Level	Title	Support Position
Incident Command	Incident Commander	Deputy
Command Staff	Officer	Assistant
General Staff (Section)	Chief	Deputy
Branch	Director	Deputy
Division/Group	Supervisor	N/A
Unit	Leader	Manager
Strike Team/Task Force	Leader	Single Resource Boss

Mass Casualty -- MCI HD#2-A (blue)

RESPONSE AREA: KC Hospital District #2 - West of I90 MP74 (West Nelson Siding) to MP53 (East Snoqualmie Summit), & all adjacent areas North & South

<u>RESOURCE GOALS:</u> As soon as initial number of patients is confirmed; resource notification is based on this number. MCI activation may be requested for fewer patients. Once minimum goals are met, additional resources need to be requested. Entrapment will be assumed at all MCI's unless directed otherwise. <u>Resources are in addition to initial dispatch.</u>

<u>8 – 15 PATIENTS</u> :	# EMS Units	# FIRE/AID	AIR AMB.
 5 EMS transport units 2 Fire units 3 LE units Launch 1 Helicopter (cancel if not needed) See additional resource notification for "All Categories" 16-30 PATIENTS: 7 EMS transport units 	1) HD#2 Medic 2 units 2) A-711 3) A-761	Units 1) FD#3 Aid Extrication Engine 2) FD#7 2 Engines Extrication	1) ALNW 2) LifeFlight 3) MEDEVAC
 3 Fire units 4 LE units Launch 2 Helicopters (cancel if not needed) See additional resource notification for "All Categories" 	4) A-10291 5) A-511	Rehab. Rig 3) FD#8 Aid Extrication	Radio Channels FIRE OPS
 31 or more PATIENTS: 10 EMS transport units (Automatic request for King Cty. Medic Strike Team Request) 4 Fire units 5 LE units Request King County MCI Trailer (w/ETA) Search and Rescue Coordinator Launch 3 Helicopters (cancel if not needed) See additional resource notification for "All Categories" 	6) A-10292 7) KVFR Medic 2-3 units 8) King Cty. (Request # of units still needed. Request	Engine 4) FD#51 Engine Extrication 5) CEFD Aid Engine Extrication	FIRE PAGE FIRE TAC 3 FIRE TAC 5 FIRE MANASH LAW MAIN LAW ALT LAW MANASH
NOTIFICATIONS FOR ALL CATEGORIES: KCFD#1 MCI Van KVH House Supervisor 509-899-4151 Bus Red Cross Coroner as needed	call back to confirm # sending & ETA)	6) FD#6 Aid Engine 7) ESF&R Engine 8) Roslyn FD Engine 9) FD#1 MCI Van	TAC 1 LAW TAC 2 LAW TAC 4 LERN SAR HEAR OSCCR RED NET LOCAL WX

ON SCENE REMINDERS

<u>IC or On-scene Responders</u> – Cancel or increase # of units & HELICOPTERS per need

Agency Move-up Options: Kittitas Valley Fire & Rescue, Cle Elum Fire Dept., FD#7, FD#6, Roslyn FD

<u>Additional Manpower/Resource Options:</u> Search & Rescue, Community Emergency Response Teams (CERT), CWU EMS Students, King or Yakima County MCI Trailer

<u>Special Resource Considerations:</u> Department of Transportation, Public Works, Public Health Dept. (Environmental Health), Hospital Decontamination Unit, Department of Ecology, Mental Health, BNSF, ARES/RACES

Mass Casualty -- MCI HD#2-B (green)

RESPONSE AREA: KC Hospital District #2 - East of I90 MP74 (West Nelson Siding) to MP93 (Elk Heights), SR 903, SR970, & all adjacent areas North & South

<u>RESOURCE GOALS:</u> As soon as initial number of patients is confirmed, begin notification based upon the number of patients. MCI activation may be requested for fewer patients. Once goals are met, discontinue notification. Assume entrapment of all MCI's unless directed otherwise. <u>Resources are in addition to initial dispatch.</u>

8 – 15 PATIENTS: • 5 EMS transport units • 2 Fire units • 3 LE units • Launch 1 Helicopter (cancel if not needed) • See additional resource notification for "All Categories" 16-30 PATIENTS: • 7 EMS transport units • 3 Fire units	# EMS Units 1) HD#2 Medic 2 units 2) A-711 3) A-761 4) A-511	# FIRE/AID Units 1) FD#7 Aid 2 Engines Extrication Rehab. Rig 2) FD#1 MCI Van Aid	AIR AMB. 1) ALNW 2) LifeFlight 3) MEDEVAC
 4 LE units Launch 2 Helicopters (cancel if not needed) See additional resource notification for "All Categories" 31 or more PATIENTS: 10 EMS transport units (Automatic request for King Cty. Medic Strike Team 4 Fire units 5 LE units Request King or Yakima County MCI Trailer (w/ETA) Search and Rescue Coordinator Launch 3 Helicopters (cancel if not needed) See additional resource notification for "All Categories" 	5) KVFR Medic 2-3 units 6) A-10291 7) King or Yakima Cty. (Request # of units still needed. Request call back to confirm # sending & ETA)	Ald Engine Extrication 3) CEFD Aid 2 Engines Extrication 4) FD#3 Aid Engine Extrication 5) FD#8 Aid	FIRE OPS FIRE PAGE FIRE TAC 3 FIRE TAC 5 FIRE MANASH LAW MAIN LAW ALT LAW MANASH TAC 1
NOTIFICATIONS FOR ALL CATEGORIES: KCFD#1 MCI Van KVH House Supervisor 509-899-4151 Bus Red Cross Coroner as needed		Engine Extrication 6) FD#6 Aid Engine 7) RFD Engine	LAW TAC 2 LAW TAC 4 LERN SAR HEAR OSCCR RED NET LOCAL WX

ON SCENE REMINDERS

IC or On-scene Responders - Cancel or increase # of units & HELICOPTERS per need

Agency Move-up Options: Kittitas Valley Fire & Rescue, SPF&R, FD#1, FD#3, FD#6, Roslyn FD, Kittitas FD

<u>Additional Manpower/Resource Options</u>: Search & Rescue, Community Emergency Response Teams (CERT), CWU EMS Students, King or Yakima County MCI Trailer

<u>Special Resource Considerations</u>: Department of Transportation, Public Works, Public Health Dept. (Environmental Health), Hospital Decontamination Unit, Department of Ecology, Mental Health, BNSF, ARES/RACES

Mass Casualty -- MCI HD#1-A (orange)

RESPONSE AREA: KCHD#1, Hwy 97 (Blewett Pass), & all adjacent areas

<u>RESOURCE GOALS:</u> As soon as initial number of patients is confirmed; resource notification is based on this number. MCI activation may be requested for fewer patients. Once minimum goals are met, additional resources need to be requested. Entrapment will be assumed at all MCI's unless directed otherwise. *Resources are in addition to initial dispatch.*

8 – 15 PATIENTS: • 5 EMS transport units • 2 Fire units • 3 LE units • Launch 1 Helicopter (cancel if not needed) • See additional resource notification for "All Categories"	# EMS Units 1) KVFR Medic 2-3 units 2) HD#2 Medic	# FIRE/AID Units 1) FD#7 Aid 1-4 Engines Extrication	AIR AMB. 1) ALNW 2) LifeFlight 3) MEDEVAC
16-30 ATIENTS: • 7 EMS transport units • 3 Fire units • 4 LE units • Launch 2 Helicopters (cancel if not needed) • See additional resource notification for "All Categories"	3) A-711 4) A-511 5) Ballard or Lifeline Amb. 1-4 units	2) FD#1 MCI Van Aid Engine 3) KVFR	Radio Channels FIRE OPS
 31 or more PATIENTS: 10 EMS transport units (medic strike team) 4 Fire units 5 LE units Request Yakima County MCI Trailer (w/ETA) Search and Rescue Coordinator Launch 3 Helicopters (cancel if not needed) See additional resource notification for "All Categories" 	6) A-761 7) Yakima (AMR/ALS) 1-2 units 8) Wenatchee or Yakima:	1-2 Engines Extrication 4) CEFD Aid Engine Extrication	FIRE PAGE FIRE TAC 3 FIRE TAC 5 FIRE MANASH LAW MAIN LAW ALT LAW MANASH
NOTIFICATIONS FOR ALL CATEGORIES: KCFD#1 MCI Van KVH House Supervisor 509-899-4151 Bus Red Cross Coroner as needed	(Request # of units still needed. Request call back to confirm # sending & ETA)		TAC 1 LAW TAC 2 LAW TAC 4 LERN SAR HEAR OSCCR RED NET LOCAL WX

ON SCENE REMINDERS

<u>IC or On-scene Responders</u> – Cancel or increase # of units & HELICOPTERS per need

Agency Move-up Options: KCFD#1, HD#2, Kittitas Fire Dept., Yakima FD, KCFD#6, Roslyn FD

<u>Additional Manpower/Resource Options:</u> Search & Rescue, Community Emergency Response Teams (CERT), CWU EMS Students, King or Yakima County MCI Trailer

Special Resource Considerations: Department of Transportation, Public Works, Public Health Dept. (Environmental Health), Hospital Decontamination Unit, Department of Ecology, Mental Health, BNSF, ARES/RACES

Mass Casualty - MCI HD#1-B (yellow)

RESPONSE AREA: KCHD#1, West of City of Kittitas, South of Lauderdale Intersection, East of Elk Heights MP93, & all adjacent areas

<u>RESOURCE GOALS:</u> As soon as initial number of patients is confirmed; resource notification is based on this number. MCI activation may be requested for fewer patients. Once minimum goals are met, additional resources need to be requested. Entrapment will be assumed at all MCI's unless directed otherwise. *Resources are in addition to initial dispatch.*

8-15 PATIENTS: 5 EMS transport units 2 Fire units 3 LE units Launch 1 Helicopter (cancel if not needed)	# EMS Units 1) KVFR Medic 2-3 units 2) HD#2 Medic	# FIRE/AID Units 1) KVFR Aid 1-5 Engines	AIR AMB. 1) ALNW 2) LifeFlight
 See additional resource notification for "All Categories" 16-30 PATIENTS: 7 EMS transport units 3 Fire units 4 LE units Launch 2 Helicopters (cancel if not needed) See additional resource notification for "All Categories" 31 or more PATIENTS: 10 EMS transport units (medic strike team) 4 Fire units 5 LE units Request Yakima County MCI Trailer (w/ETA) Search and Rescue Coordinator Launch 3 Helicopters (cancel if not needed) See additional resource notification for "All Categories" NOTIFICATIONS FOR ALL CATEGORIES: KCFD#1 MCI Van KVH House Supervisor 509-899-4151 	3) A-711 4) A-511 5) Yakima (AMR/ALS) 1-4 units 6) HD#2 Medic 7) A-761 8) Sunnyside Medic Unit 9) King or Yakima Cty. (Request # of units still needed.	1-2Extrication 2) FD#1 MCI Van Aid Engine 3) FD#7 Engine Extrication 4) CEFD Engine	Radio Channels FIRE OPS FIRE PAGE FIRE TAC 3 FIRE TAC 5 FIRE MANASH LAW MAIN LAW ALT LAW MANASH TAC 1 LAW TAC 2 LAW TAC 4 LERN
BusRed CrossCoroner as needed	Request call back to confirm # sending & ETA)		SAR HEAR OSCCR RED NET LOCAL WX

ON SCENE REMINDERS

IC or On-scene Responders – Cancel or increase # of units & HELICOPTERS per need

Agency Move-up Options: KCFD#1, KCFD#6, KCFD#7, HD#2, Kittitas Fire Dept., Roslyn Fire Dept.

<u>Additional Manpower/Resource Options:</u> Search & Rescue, Community Emergency Response Teams (CERT), CWU EMS Students, King or Yakima County MCI Trailer

<u>Special Resource Considerations:</u> Department of Transportation, Public Works, Public Health Dept. (Environmental Health), Hospital Decontamination Unit, Department of Ecology, Mental Health, BNSF, ARES/RACES

Mass Casualty -- MCI HD#1-C (pink)

RESPONSE AREA: KCHD#1, Vantage and HD#1 East of City of Kittitas, & all adjacent areas

<u>RESOURCE GOALS:</u> As soon as initial number of patients is confirmed; resource notification is based on this number. MCI activation may be requested for fewer patients. Once minimum goals are met, additional resources need to be requested. Entrapment will be assumed at all MCI's unless directed otherwise. *Resources are in addition to initial dispatch.*

 8 – 15 PATIENTS: 5 EMS transport units 2 Fire units 3 LE units Launch 1 Helicopter (cancel if not needed) See additional resource notification for "All Categories" 	# EMS Units 1) KVFR Medic 2-3 units 2) HD#2 Medic	# FIRE/AID Units 1) KVFR Aid 1-4 Engines 1-2Extrication	AIR AMB. 1) ALNW 2) LifeFlight 3) MEDEVAC
 16-30 PATIENTS: 7 EMS transport units 3 Fire units 4 LE units Launch 2 Helicopters (cancel if not needed) See additional resource notification for "All Categories" 	3) Mattawa Ambulance 4) Quincy Ambulance 5) Yakima (AMR/ALS)	2) FD#4 Aid Engine 3) KFD Aid Engine	Radio Channels FIRE OPS FIRE PAGE FIRE TAC 3
 31 or more PATIENTS: 10 EMS transport units (medic strike team) 4 Fire units 5 LE units Request Yakima County MCI Trailer (w/ETA) Search and Rescue Coordinator Launch 3 Helicopters (cancel if not needed) See additional resource notification for "All Categories" 	1-3 units 6) Moses Lake Amb. 7) Ballard/LL Ambulance 8) Wenatchee or	4) KCFD#1 MCI Van Aid Engine	FIRE TAC 5 FIRE MANASH LAW MAIN LAW ALT LAW MANASH TAC 1 LAW TAC 2
NOTIFICATIONS FOR ALL CATEGORIES: KCFD#1 MCI Van KVH House Supervisor 509-899-4151 Bus Red Cross Coroner as needed	Yakima: (Request # of units still needed. Request call back to confirm # sending & ETA)		LAW TAC 4 LERN SAR HEAR OSCCR RED NET LOCAL WX

ON SCENE REMINDERS

<u>IC or On-scene Responders</u> – Cancel or increase # of units & HELICOPTERS per need

Agency Move-up Options: KCFD#1, KCFD#7, HD#2, Kittitas Fire Dept., Yakima FD, KCFD#6, Roslyn FD

<u>Additional Manpower/Resource Options:</u> Search & Rescue, Community Emergency Response Teams (CERT), CWU EMS Students, King or Yakima County MCI Trailer

<u>Special Resource Considerations</u>: Department of Transportation, Public Works, Public Health Dept. (Environmental Health), Hospital Decontamination Unit, Department of Ecology, Mental Health, BNSF, ARES/RACES

Kittitas County Mass Casualty Incident Plan

(Revised 6-2015 & Map/Key 6-2016)

Contact Information:

Kittitas County EMS Division
Kittitas County EMS & Trauma Care Council
Jackson Horsley, MD, Medical Program Director
Cheryl Burrows, EMS Coordinator
(O) 509-674-2932
(C) 509-929-3247

kcems@outlook.com

PO Box 821 811 Hwy 970, Ste. #4 Cle Elum, WA 98922

http://www.kittitascountyems.org

Current electronic copy of Kittitas County MCI Plan is available at: http://www.kittitascountyems.org/traumacouncil.htm