Novel Classification Technique to Reduce Sensors Deployment from Large and Vary Printing Environment

AllaHemaSunandini¹, K.N.Madhavi Latha²

¹M.Tech Scholar, Computer Science & Technology, Sir C.R.R College of Engineering, Andhra Pradesh, India ²Assistant Professor, Sir C.R.R College of Engineering, Andhra Pradesh, India

Abstract- Various important applications for these devices are good to go areas that solicitation cost-mindful game plans. Traditional AI set up control systems habitually depend concerning different estimations from various sensors to achieve execution targets. An elective procedure is presented that utilization a period course of action yield conveyed by a single sensor. By using domain expert knowledge, the time game plan yield is discretized into constrained traverses that contrast with the physical events occurring in the system. Authentic measures are assumed control over these stretches to fill in as the features to the AI structure. Additional features that decouple key physical estimations are perceived, improving the introduction of the structure. This story approach requires an inexorably unpretentious enlightening assortment, and doesn't deal execution. Results are given the logical examination of a media-type game plan system inside a printing structure, which was sent to the field as a business thing.

Keywords: Expert-based systems, System level design, machine learning.

I. INTRODUCTION

Sensors are rapidly reducing in cost while execution and exactness increase. In this manner, various electromechanical contraptions have melded sensor-enabled control plans. Starting late, AI computations have begun to utilize this example to enable new value. Identified information may be used to make input features for estimations that enable proactive diagnostics, structure care, and other progressively complex endeavors, for instance, course of action. Concerns rise when the amount of sensors and the capacity of individual centers are constrained due to cost or other related factors like estimation time and memory impression. Past undertakings to address this concern have focused on a lessening of computational necessities during both the planning and gathering times of embedded oversaw AI estimation headway [1]. Techniques attempting to confine the amount of features required for plan furthermore exist; these may be used to decrease the amount of sensors significant for a given task. Sensors convert physical signs into electrical signs. This

makes it possible to evaluate physical sums in nature. If such estimations are made on and on and set aside, the lead of the physical sum can be thought of. Further, if the data can be transmitted to the taking care of unit with immaterial deferral, a consistent examination can be performed to increment noteworthy bits of information.

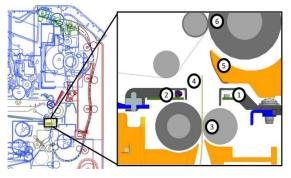


Fig.1: Supervised machine learning approach

Exactly when an engine or generous mechanical rigging is working, sure inside physical sums, for instance, oil temperature, oil pressure, etc., change by and large. At the same time certain environmental components, for instance, outside temperature and clamminess in like manner change. Dismembering sensor data that gets these components can reveal a couple of things, for instance, the adequacy of the apparatus and anticipated disillusionments.

II. RELATED WORK

A. An Online Algorithm for Segmenting Time Series [1]

In recent years, there has been an explosion of interest in mining time series databases. As with most computer science problems, representation of the data is the key to efficient and effective solutions. One of the most commonly used representations is piecewise linear approximation. This representation has been used by various researchers to support clustering, classification, indexing and association rule mining of time series data. A variety of algorithms have been proposed to obtain this representation, with several algorithms having been independently rediscovered several times. In this paper, we undertake the first extensive review and empirical comparison of all proposed techniques. We show that all these algorithms have fatal flaws from a data mining perspective. We introduce a novel algorithm that we empirically show to be superior to all others in the literature.

B. Online Segmentation of Time Series Based on Polynomial Least-Squares Approximations [2]

The paper presents SwiftSeg, a novel technique for online time series segmentation and piecewise polynomial representation. The segmentation approach is based on a leastsquares approximation of time series in sliding and/or growing time windows utilizing a basis of orthogonal polynomials. This allows the definition of fast update steps for the approximating polynomial, where the computational effort depends only on the degree of the approximating polynomial and not on the length of the time window. The coefficients of the orthogonal expansion of the approximating polynomial obtained by means of the update steps can be interpreted as optimal (in the least-squares sense) estimators for average, slope, curvature, change of curvature, etc., of the signal in the time window considered. These coefficients, as well as the approximation error, may be used in a very intuitive way to define segmentation criteria. The properties of SwiftSeg are evaluated by means of some artificial and real benchmark time series. It is compared to three different offline and online techniques to assess its accuracy and runtime. It is shownthat SwiftSeg which is suitable for many data streaming applications offers high accuracy at very low computational costs.

III. METHODOLOGY

This work presents a novel methodology to reduce the amount of sensors required for an oversaw AI request structure. Ace data on expected sensor yield assortment as a component of inalienable properties, unessential properties, and wild external components is used to develop an outstanding rundown of capacities that sufficiently decouples regardless unclear classes.

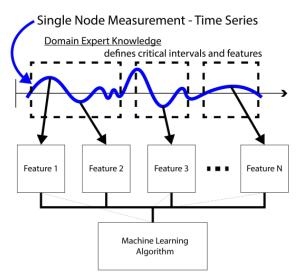


Fig.2: Proposed approach

The system plan and control structure were at the same time tuned to rouse specific amazing responses inside

ISSN: 2393-9028 (PRINT) | ISSN: 2348-2281 (ONLINE)

predefined brief zones of a constant data stream. The basic data was discretized into a couple of specific zones of excitement identifying with the sensors response to different dynamical methods. A unique complexity procedure allowed the learning count to expel additional significant information from the disappointed enlightening assortment. This method is endorsed by a logical examination of a print media classifier structure delivered for a business laser printer, which was created and passed on at a tremendous volume. The resultant request accomplishment outperformed that of embodiments using various sensors with only a singular sensor.

Algorithm:

LS-SVM algorithms are an alteration of SVM calculations. LS-SVM algorithms change disparity limitations to balance imperatives and respect the entirety of squared blunders misfortune work as experience loss of the preparation set. LS-SVM calculations will manage a lot of straight conditions rather than a quadratic advancement issue, which decreases the calculation time of model adapting essentially and improves higher arrangement exactness. Consequently, LS-SVM calculations have different applications in the region of example acknowledgment, shortcoming conclusion, and timearrangement expectation.

In this form one finds the arrangement by understanding a lot of direct conditions rather than an arched quadratic programming (QP) issue for old style SVMs. Least-squares SVM classifiers were proposed by Suykens and Vandewalle. LS-SVMs are a class of part based learning techniques.

Dataset Information: We need to take numeric information esteems taken in the datasets. This train and test dataset utilized for this undertaking are spared inside 'dataset' organizer. First LS-SVM calculation will be prepared with dataset values which contains every single imaginable component originates from each class. Subsequent to building train model another test record will originate from sensor and afterward LS-SVM will apply train model on new test information to anticipate yield. We don't have any sensors so we will transfer some test information and afterward ask LSSVM to foresee yield. The following are the test records utilized in this task.

IV. EXPERIMENTAL RESULTS

To defeat from setting issues numerous sensors may use to detect printing prerequisite from various work area and afterward this sensors will extricate input highlights from printing paper and afterward pass this highlights to AI calculation to foresee/order right settings and afterward train printer to modify itself as indicated by anticipated settings.

Above existing procedure work appropriately yet it require various sensors to detect information from keen gadgets and this paper proposing idea to lessen sensors utilized in brilliant gadgets to diminish venture cost. In propose paper creator is proposing idea to utilize single sensors rather than various sensors to detect printing necessity. A solitary sensor just may detect input highlights from all work area and afterward

IJRECE VOL. 8 ISSUE 3 JULY.-SEPT. 2020

produce a vector of time arrangement from all work area information. At that point sensor will have inbuilt human information calculation to separate opportunity arrangement information originating from numerous work area and afterward convert that information into highlights. Created input highlights will go to Least Square Support Vector Machine (LS-SVM) calculation to characterize/anticipate yield esteem. In this paper yield estimation of printer are of 5 kinds (light printing), Normal (ordinary printing), Heavy, Cardstock and Transparency. In light of yield esteem printer will be told to modify itself.

Extension: In this dataset we have 23 segment esteems and LSSVM will utilize every one of the 23 section esteems to prepare model. Handling all segments may yield less forecast precision and may set aside more effort to prepare mode. To diminish highlights size and preparing time we are applying Sparse Matrix Feature determination calculation to decrease segment size. Meager Matrix will assess each highlight to check their closeness and if similitude is excessively close the component is connected and applicable to dataset and this element will be acknowledged to manufacture model. On the off chance that similitude not close, at that point meager grid will dismiss that characteristic and segment size will be decrease. In the wake of applying highlights determination calculation we will again apply LSSVM calculation on chose highlights to see contrast in exactness. The result screens are shown in fig 3 to fig 6.



Fig.3: Home Screen

ersor Reduction in a Supervised Machine Learning		- 0	х
	Method for Sensor Reduction in a Supervised Machine Learning Classification System		
Upload Sensor Dataset Generate Train Test Model Run LS SVM Algorithm	EArertSwanRohminkforseFationstate balad Ymder of fatoren fond in dataset: 33 Disnord Lagdt: 52 00: 61 Spitod Ford Lagdt: 108		
SVM with Sparse Matrix Classify New Records	LS.SVM Classification Accouncy : 72.22222222222		
Classification Graph Extension Comparison Graph			
Exit			
O Type here to search	0 C 🗧 🛍 💼 💫 🗿 🖉 🦉 🦉 🗂 🖉 🖉 👘 👘 🙂 D	0 30-12-2019	릚

Fig.4: LSSVM Algorithm Screen

ISSN: 2393-9028 (PRINT) | ISSN: 2348-2281 (ONLINE)

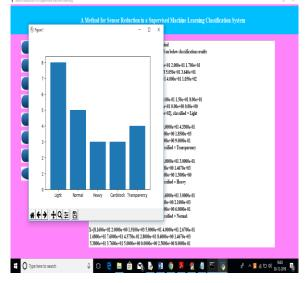


Fig.5: Classification Graph



Fig.6: Extension Comparison Graph

V. CONCLUSIONS

In this paper utilizing domain expert knowledge approach was appeared for a circumstance examination of a mass-made electrophotographic printer in a structure planned to portray media types. The proposed way of thinking extended classifier exactness by 16% and classifier sufficiency by 6.5% when differentiated and an inexorably regular procedure that didn't utilize territory ace data to improve the dataset.

REFERENCES

- X. Xi, E. Keogh, C. Shelton, L. Wei, and C. A. Ratanamahatana, "Fast time series classification using numerosity reduction," in The 23rd International Conference on Machine Learning. New York, New York, USA: ACM Press, 2006, pp. 1033–1040.
- [2] U. Orhan, M. Hekim, and M. Ozer, "EEG signals classification using the K-means clustering and a multilayer perceptron neural network model," Expert Systems with Applications, vol. 38, no. 10, pp. 13 475–13 481, Sep. 2011.

INTERNATIONAL JOURNAL OF RESEARCH IN ELECTRONICS AND COMPUTER ENGINEERING A UNIT OF I2OR 89 | P a g e

- [3] K. P. Murphy, Machine learning: a probabilistic perspective. Cambridge, Massachussetts, USA: The MIT Press, 2012.
- [4] N. Vapnik, The nature of statistical learning theory. Springer, 1995.
- [5] J. J. Rodr'iguez and C. J. Alonso, Interval and dynamic time warpingbased decision trees. New York, New York, USA: ACM Press, 2004.
- [6] Orsenigo and C. Vercellis, "Combining discrete SVM and fixed cardinality warping distances for multivariate time series classification," Pattern Recognition, vol. 43, no. 11, pp. 3787– 3794, Nov. 2010.
- [7] J. S. Weaver, J. G. Bearss, and T. Camis, "Image forming devices and sensors configured to monitor media, and methods of forming an image upon media," U.S. Patent 6 157 793, Dec. 5, 2000.
- [8] J. S. Weaver, "Capacitance and resistance monitor for image producing device," U.S. Patent 6 493 523, Dec. 10, 2002.
- [9] M. Aoki, "Recording medium imaging apparatus for determining a type of a recording medium based on a surface image of a reference plate and a surface image of the recording medium," U.S. Patent 8 611 772, Sep. 16, 2013.
- [10] R. E. Sorace, V. S. Reinhardt, and S. A. Vaughn, "High-speed digitalto-RF converter," U.S. Patent 5 668 842, Dec. 17, 2013.