# Chemical Reaction and Radiation Effects on MHD Free Convection of Micropolar Fluid Saturated in Porous Regime with Slip Condition

Hoshiyar Singh<sup>1</sup>, Gajendra Kumar Mahawar<sup>2</sup>, Yogesh Khandelwal<sup>3</sup>, Jyoti Meena<sup>4</sup> <sup>1,3,4</sup>Department of Mathematics, Jaipur National University, Jaipur, India <sup>2</sup>Department of Physics, Government College, Rajgarh ,Alwar ,India

Abstract-The impact of heat and mass exchange on free convective Micropolar fluid flow through a porouse medium with chemical reaction and slip condition has been examined. The overseeing equality of the micropolar flow field are solved finite difference method and the articulations for the velocity, temperature, concentration distribution, skin friction, rate of heat effect as far as Nusselts numeral are acquired. The impacts of Grashof number for heat and mass transfer, radiation parameter, permeability parameter, Schmidt numeral, Prandtl numeral, Eckert numeral on the stream field have been examined and the outcomes are exhibited graphically and talked about quantitatively.

*Keywords*-Free convection, MHD, Chemical reaction, porous medium, Slip condition,heat and mass transfer, Micropolar fluid.

### I. INTRODUCTION

Free convection stream of heat and mass transfer happens much of the time in nature and modern forms. Numerous fields of enthusiasm for which consolidated heat and mass exchange plays out an vital job is in the field of science and building, for example, structuring substance preparing gear, crop harms because of solidifying and ecological contamination. Precedent of free convection is the climatic stream because of temperature distinction etc.Magneto hydrodynamic free convection of a gooey incompressible liquid along a vertical permeable medium channel plates must be contemplated in the event that we are to comprehend the conduct of liquid stream parameters. MHD free convection stream and heat and mass exchange have turned out to be

increasingly essential as of late in light of its applications in horticultural building and oil enterprises. As of late, impressive consideration has additionally been centre around new utilizations of MHD and heat and mass exchange, for example, metallurgical preparing Kishore [1].Attia and Kotb[2] contemplated the MHD stream between two parallel permeable plates. Sanyal and Adhikari [3] examined the impacts of radiation on MHD vertical channel stream. Aldoss [4] considered Magneto hydrodynamic blended convection from a vertical plate implanted in a permeable medium. Hoshiyarsingh [5] have consider the impact of warm dissemination under limit condition.FM Abbasi[6] dissected effects of inclined magnetic field and Joule heating in mixed peristaltic convective transport of non-Newtonian fluidschannel.Ali and Sandeep [7] broke down the heat exchange nature of MHD streams. Buddy [8] broke down the impacts of warm radiation and non-uniform heat source/sink on a penetrable extending sheet.Kandasamy and Devi [9] examined the impacts of substance response, heat and mass exchange on non-straight laminar limit layer stream over a wedge with suction or injection. Kandasamy [10] contemplated thermophoresis and variable consistency consequences for MHD blended convective heat and mass exchange past a permeable wedge within the sight of synthetic reaction.

The point of this paper is to consider the impact of heat and mass exchange on free convective Micropolar liquid course through a porous medium with synthetic response and slip condition.

## Nomenclature:

## IJRECE VOL. 7 ISSUE 2 (APRIL- JUNE 2019) ISSN: 2393-9028 (PRINT) | ISSN: 2348-2281 (ONLINE)

y*horizontalcoordinate	(m)	kthermalconductivity	(W/mK)
<i>u</i> <sup>*</sup> axialvelocity	(m/s)	$q^*$ radiative heat flux iny-direction	(W/m <sup>2</sup> )
<i>v</i> <sup>*</sup> transverse velocity	(m/s)	r	2.1
$\omega_a^*$ angular velocity vector normal to the		$D$ massdiffusioncoefficient $k_l$ rate of chemical reaction	$(m^2s^{-1})$ $(s^{-1})$
<i>xy</i> -plane	(rad/s)	$m_W$ wallmassflux	(mol/m <sup>2</sup> s)
$p^*$ pressure	(Pa)	$T_W$ wall temperature	(K)
$T^*$ temperature of the fluid	(K)	V <sub>0</sub> suctionvelocity	(m/s)
$T_{\infty}$ far field temperature	(K)	Q heatgenerationcoefficient	$(W m^{-3}K^{-1})$
$C^*$ speciesconcentration	$(mol/m^3)$	R material parameter	
$C_{\infty}$ far field concentration	$(mol/m^3)$	y dimensionless horizontal coordinate	
g kinematic viscosity	(m <sup>2</sup> /s)	u dimensionless axial velocity $M$	
ho density	$(kg/m^3)$	magnetic field parameter PrPrandtlnumber	
<i>k</i> vortexviscosity	(Pa.s)	$\theta$ dimensionless temperature	
$\mu$ dynamic coefficientofviscosity	(Pa.s)	C dimensionless species concentration	
g acceleration dueto gravity	(m/s <sup>2</sup> )	<i>Ec</i> Eckert number	
$\beta_T$ coefficient of the rmal expansion	$(K^{-1})$	$G_r$ thermal Grashof number	
$\beta_c$ coefficient of concentration expansion		$G_{\mathcal{C}}$ solutalGrashof number	
	(m <sup>3</sup> /mol)	$\omega_a$ dimensionless angular velocity	
<i>K</i> <sup>*</sup> permeability of porous medium	(H/m)	Sc Schmidt number	
$\sigma$ electrical conductivity	(S/m)	F radiation parameter	
$B_0$ magneticfieldcoefficient	(T)	$K_c$ chemical reaction parameter	
j microinertiadensity	(m <sup>2</sup> )	<i>K</i> dimensionless permeability parameter	
<i>p</i> spingradient viscosity	(kg.m/s)		
$c_p$ specific heat	(J kg <sup>-1</sup> K <sup>-1</sup> )		

## Mathematical analysis:

The dommating equality of continuance, sequential momentum, angular momentum, energy and congregation for this stream are:

$$\frac{\partial v^*}{\partial y^*} = 0 \tag{1}$$

$$\rho v^* \frac{\partial u^*}{\partial y^*}$$

$$= (\kappa + \mu) \frac{\partial^2 u^*}{\partial y^{*2}} + \rho g \beta_T (T^* - T_\infty) + \rho g \beta_C (C^* - C_\infty)$$

$$+ \kappa \frac{\partial \omega_a^*}{\partial y^*} - \frac{\mu}{K^*} u^*$$

$$- \sigma B_0^2 u^*$$
(2)

$$\rho j \left( \nu^* \frac{\partial \omega_a^*}{\partial \gamma^*} \right) = \gamma \frac{\partial^2 \omega_a^*}{\partial \gamma^{*2}} - 2\kappa \omega_a^* \tag{3}$$

$$\rho c_{\mathrm{P}} v^* \frac{\partial T^*}{\partial y^*} = \mathrm{k} \frac{\partial^2 T^*}{\partial y^{*2}} + \mu \left(\frac{\partial u^*}{\partial y^*}\right)^2 - \frac{\partial q_r^*}{\partial y^*} - \sigma B_0^2 u^* \qquad (4)$$

$$\rho v^* \frac{\partial C^*}{\partial y^*} = \mathbf{D} \frac{\partial^2 C^*}{\partial y^{*2}} - \mathbf{k}_{\mathbf{l}} (C^* - C^*_{\infty})$$
(5)

The periphery modes are

$$y = 0: u^* = U_0 + L_1 \frac{\partial u}{\partial y}, \frac{\partial \omega_a^*}{\partial y^*} = -\frac{\partial^2 u^*}{\partial y^{*2}}, T^* = T_w, -D \frac{\partial C^*}{\partial y^*}$$
$$= m_w$$

$$y \to \infty: u^* \to 0, \omega_a^* \to 0, T^* \to T_{\infty}, C^* \to C_{\infty}$$
 (6)

 $q_r \text{ is writtern as:} \frac{\partial q_r^*}{\partial y^*} = -4 (T_{\infty}^4 - T^4) I'$ Integration of equality (1) originated
(7)

$$\mathbf{V} = -\mathbf{V}_0 \qquad (8)$$

# INTERNATIONAL JOURNAL OF RESEARCH IN ELECTRONICS AND COMPUTER ENGINEERING A UNIT OF I20R 811 | P a g e

Bring out the correspondent dimensionless quantities:

$$y = \frac{V_0 y^*}{\nu}, u = \frac{u^*}{V_0}, \theta = \frac{T^* - T_\infty}{T_W - T_\infty}, C$$
  
=  $\frac{C^* - C_\infty}{C_W - C_\infty}$  (9)

 $E_{c} = \frac{V_{0}^{2}}{C_{p}(T_{W} - T_{\infty})}$ (10)

Equality(2) to (5) changes to

$$(1+R)\frac{\partial^2 u}{\partial y^2} + \frac{\partial u}{\partial y} - \left(M + \frac{1}{K}\right)u + R\frac{\partial \omega_a}{\partial y} + \theta G_r + CG_c \quad (11)$$

$$\left(1 + \frac{R}{2}\right)\frac{\partial\omega_{a}^{2}}{\partial^{2}y} + \frac{\partial\omega_{a}}{\partial y} - 2R\omega_{a} = 0$$
(12)

$$\frac{\partial^2 \theta}{\partial y^2} + P_r \frac{\partial \theta}{\partial y} - F P_r \theta + P_r E_c \left(\frac{\partial u}{\partial y}\right)^2 + P_r E_c M u^2 = 0$$
(13)

$$\frac{\partial^2 c}{\partial y^2} + S_C \frac{\partial c}{\partial y} + S_C K_C C = 0$$
(14)

With correspondent periphery modes as

$$y = 0: u = 1 + h \frac{\partial u}{\partial y}, \frac{\partial \omega_a}{\partial y} = -\frac{\partial^2 u}{\partial y^2}, \theta = 1, \frac{\partial C}{\partial y} = -1$$

 $y \to \infty: u \to 0, w_a \to 0, \theta \to 0, C \to 0,$  (15) Where,

$$\begin{split} P_{r} &= \frac{\mu c_{p}}{k} (\text{Prandtl numeral}) \\ G_{r} &= \frac{\nu g \beta (T_{w} - T_{\infty})}{V_{0}^{2} U_{0}} (\text{Thermal Grashof numeral}) \\ G_{C} &= \frac{\nu g \beta (C_{w} - C_{\infty})}{V_{0}^{2} U_{0}} (\text{Mass Grashof numeral}) \\ S_{C} &= \frac{\nu}{D} (\text{Schmidt numeral}) \\ M &= \frac{\sigma \beta_{0}^{2}}{\rho V_{0}^{2}} (\text{Magnetic variable}) \\ R &= \frac{16a^{*} \sigma^{*} \nu^{2} T_{\infty}^{-3}}{\nu^{2} k} (\text{Radiation variable}) \end{split}$$

#### Numerical Solutions by Finite Difference Method:

The given equations (11),(12),(13) and (14) are solved under the appropriate initial and boundary conditions (15)by the implicit finite difference method. The transport equations (11), (12),(13) and (12) at the grid point (i, j) are expressed in difference form using Taylor's expansion.

$$(1+R)\left(\frac{u_{i+1}^{j}-2u_{i}^{j}+u_{i-1}^{j}}{(\Delta y)^{2}}\right) + \left(\frac{u_{i}^{j+1}-u_{i}^{j}}{\Delta y}\right) - \left(M + \frac{1}{K}\right)u_{i}^{j}$$
$$+ R\left(\frac{\omega_{a_{i}}^{j+1}-\omega_{a_{i}}^{j}}{\Delta y}\right) + \theta_{i}^{j}G_{r} + C_{i}^{j}G_{c} = 0$$
$$\left(1 + \frac{R}{2}\right)\left(\frac{\omega_{a_{i+1}}^{j}-2\omega_{a_{i}}^{j}+\omega_{a_{i-1}}^{j}}{(\Delta y)^{2}}\right) + \left(\frac{\omega_{a_{i}}^{j+1}-\omega_{a_{i}}^{j}}{\Delta y}\right)$$
$$- 2R\omega_{a_{i}}^{j} = 0$$

$$\left( \frac{\theta_{i+1}^{j} - 2\theta_{i}^{j} + \theta_{i-1}^{j}}{(\Delta y)^{2}} \right) + P_{r} \frac{\partial \theta}{\partial y} \left( \frac{\theta_{i}^{j+1} - \theta_{i}^{j}}{\Delta y} \right) - FP_{r} \theta_{i}^{j}$$

$$+ P_{r} E_{c} \left( \frac{u_{i}^{j+1} - u_{i}^{j}}{\Delta y} \right)^{2} + P_{r} E_{c} M \left( u_{i}^{j} \right)^{2} = 0$$

$$\left(\frac{C_{i+1}^{j} - 2C_{i}^{j} + C_{i-1}^{j}}{(\Delta y)^{2}}\right) + S_{C} \frac{\partial C}{\partial y} \left(\frac{C_{i}^{j+1} - C_{i}^{j}}{\Delta y}\right) + S_{C} K_{c} C_{i}^{j} = 0$$

The finite-difference equations at every internal nodal point on a particular *n*-level constitute a tri-diagonal system of equations. These equations are solved by using the Thomas algorithm. Computations are carried out until the steadystate solution is assumed to have been reached when the absolute difference between the values of velocity as well as temperature at two consecutive time steps are less than 10-6at all grid points.

For the design of chemical engineering systems and practical engineering applications, the local skin-friction, Nusselt number important physical parameters for this type of boundary layer flow. The Skin-friction at the plate, which in the non-dimensional form is given by

$$Cf = \left(\frac{\tau'_w}{\rho U_0 v}\right)_{y'=0} = \left(\frac{\partial u}{\partial y}\right)_{y=0}$$

The rate of heat transfer coefficient, which in the nondimensional form in terms of the Nusselt number is given by

$$Nu = -x' \frac{\left(\frac{\partial T'}{\partial y'}\right)_{y'=0}}{T'_{w} - T'_{\infty}} \Longrightarrow NuRe^{-1} = -\left(\frac{\partial \theta}{\partial y}\right)_{y=0}$$

#### **RESULT AND DISCUSSIONS**

Figure 1 represents the effect of material parameter R on angular velocity $\omega_a$ . An increase in the material parameter increases $\omega_a$  also. Increase in R implies that spin gradient viscosity supersedes the vortex viscosity in value, as R increase it enhances the micro-rotation hence the spin gradient viscosity is boosted and micro elements rotates faster therefore the angular velocity rises.

Figure 2 presented the effects of the magnetic parameter F on velocity. The velocity decreases with an increase in F.

Physically, the effect of increasing magnetic field strength is to increase the retarding force and hence reduces the velocity.

Figure 3 plotted for u and  $\omega_a$  for different values of permeability parameter K. It is seen here that increasing K increases u. An increase in the porosity parameter physically means reduce the drag force and hence causes the flow velocity to increase. An increase in K will reduce the resistance of the porous medium which leads to increase the velocity Also an increase in K leads to decrease $\omega_a$ . The maximum micro-rotation occurs for the lowest permeability. As K rises $\omega_a$  falls, this implies a reversal in spin. It would appear, therefore, that larger permeability materials can be used to reduce micro-rotational effects in suspension fluids.

Figure 4 is drawn for the temperature of the fluid ( $\Theta$ ) for varying Pr. It is noted here that ( $\Theta$ ) decreases as Pr increase, and observed that the thermal boundary layer thickness becomes shorter for larger values of Pr. This phenomenon occurs because when Pr increases, that implies lower effective thermal diffusivity for a fixed kinematic viscosity and this leads to the decrease of the thermal boundary layer.

Figure 5 shows the effects of radiation parameter F on ( $\Theta$ ). The figure depicts that ( $\Theta$ ) decreases as F increase. Also for the higher values of radiation parameter correspond to an increased dominance of conduction over radiation thereby decreasing buoyancy force, hence reducing the thickness of the thermal boundary layers.

**Figures:** 

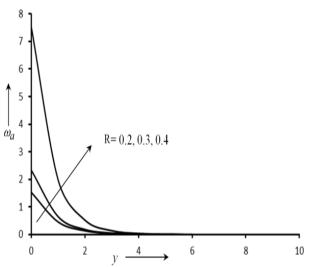


Fig.1: The dimensionless angular velocity verses various values of *R* when Sc=0.22, =0.2, Pr=2.0, *F*=3.0, *M*=2.0,

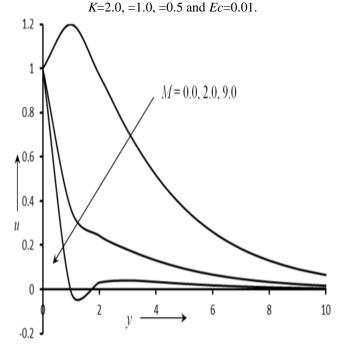


Fig.2: The dimensionless velocity verses various values of M when Sc=0.22,  $K_c=0.2$ , R=0.3, Pr=2.0, F=3.0, K=2.0,  $G_r=1.0$ ,  $G_c=0.5$  and Ec=0.01.

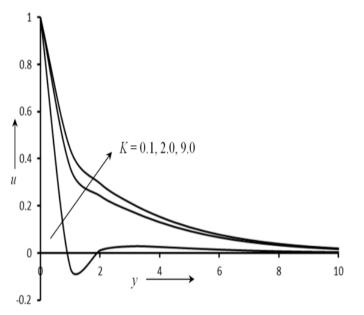


Fig.3: The dimensionless velocity verses various values of K when Sc=0.22, Kc=0.2, R=0.3, Pr=2.0, F=3.0, M=2.0, Gr=1.0, Gc=0.5 and Ec=0.01

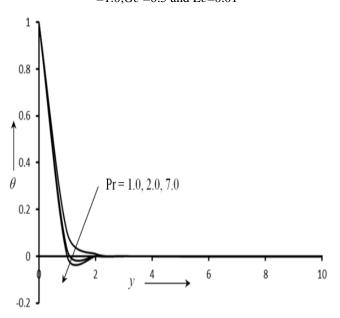


Fig.4 :- The dimensionless temperature verses various values of Pr when Sc=0.22, =0.2, R=0.3, F=3.0, M=2.0, K=2.0, =1.0, =0.5 and Ec=0.01

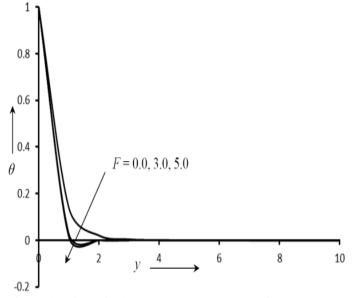


Fig.5: The dimensionless temperature verses various values of *F* when Sc=0.22, =0.2, R=0.3, Pr=2.0, M=2.0, K=2.0, =1.0, =0.5 and Ec=0.01.

#### II. REFERENCE

- [1]. Kishore, P.M., PrasadaRao, N.V.R.V, Vijayakumar Varma, S. and Venkataramana, S.,(2013), The Influence Of Chemical Reaction And Viscous Dissipation On Radiative MHD Heat And Mass Diffusion Flow Past An Oscillating Vertical Plate Embedded In A Porous Medium With Variable Surface Conditions, International Journal of Mathematical Archive-4(1), 2013, 74-86 4 (1),74-86.
- [2]. Attia, H. A., and Kotb, N. A., (1996), MHD Flow between Two Parallel Plates with Heat Transfer, Acta Mech. ,117, 215-220.
- [3]. Sanyal, D. C. and Adhikari, A. (2006): Effects of Radiation on MHD Vertical ChannelFlow. Bull. Cal. Math. Soc. 98,487-497.
- [4]. Aldoss, T. K., Al-Nimr, M. A., Jarrah, M. A. and Al-Shaer, B. ,(1995),Magnetohydrodynamic mixed convection from a vertical plate embedded in a porousmedium. Numerical Heat Transfer A, 28, 635-645.
- [5]. Singh, H., Jain, N. C. and D. Choudhary,(2013) ,Effects Of Heat Source And Thermal Diffusion On an Unsteady Free Convection Flow Along a Porous Plate With Constant Heat and Mass Flux In a Rotating System Under Slip Boundary Condition, International Org. Sci. Research (IOSR), Journal of Mathematics,7(2),76-87.
- [6]. ABBASI,F.M., HAYAT,T., and ALSAEDI,A.,(2015),Effects of inclined magnetic field and Joule heating in mixed convective peristaltic transport of non-Newtonian fluids, BULLETIN OF THE POLISH ACADEMY OF SCIENCES, TECHNICAL SCIENCES, 63(2),501-514.
- [7]. Ali, M.E., and Sandeep, N., (2017), Cattaneo-Christov model for radiative heat transfer of magnetohydrodynamicCassonferrofluid a numerical study, Results in Physics, 7, 21-30.
- [8]. Pal, D., (2011), Combined effects of non-uniform heat source/sink and thermal radiation on heat transfer over an unsteady stretching permeable surface, Communications in Nonlinear Science and Numerical Similation,16(4),1890-1904.

INTERNATIONAL JOURNAL OF RESEARCH IN ELECTRONICS AND COMPUTER ENGINEERING A UNIT OF I2OR 814 | P a g e

- [9]. Kandasamy, R., Devi, S.P.A., (2004), Effects of chemical reaction, heat and mass transfer on non-linear laminar boundary-layer flow over a wedge with suction or injection, Journal of Computational and Applied Mechanics, 5(1), 21-31.
- [10]. Kandasamy, R., Muhaimin, I., Khamis,

A.B.,(2009),Thermophoresis and variable viscosity effects on MHD mixed convective heat and mass transfer past a porous wedge in the presence of chemical reaction, **Heat Mass Transfer**, **45** (6), **703-712**.