Ben Pearson Bow Model History

Copyright © Don Morrison 2018; All Rights Reserved

The following is a description and price (where available) of the Ben Pearson traditional bows from 1940 through 1987. It may not be an all-inclusive list. Where available, the list includes the model name, number, draw weight options, length, glass color, riser wood type, etc.

Osage Orange Target Bow, 1940, No. 901, 5 to 6 feet

Straight limbs

Made of No. 1 matched Osage Orange Billets. back worked to same grain for entire length of the bow. Embossed leather grip, self nock. Inlaid arrow plate. Equipped with best grade hand made Irish Flax string. Latexed, double loop. varnish finish. Drawing weights to 60 lb.. shipped with cloth case.

\$ 30.00

No. 901-2, 1940, Made of No. 2 stave. Otherwise same as No. 901

\$ 25.00

No. 2 staves may have small knots or other slight defects, but none that prevent the making of a durable, efficient and beautiful bow.

No. S901, 1940, Silk Backed Otherwise same as No. 901.

\$ 35.00

No. S901-2, 1940, Silk Backed Made of No.2 stave.

\$ 30.00

No. 901R, 1940, Made of No. 1 stave. recurred ends

\$35.00

No. 901R-2, 1940, Made of No. 2 stave, recurred ends

\$ 30.00

No. 901R, 1940, Silk backed. Made of No. 1 stave. Recurred ends.

\$ 42.50

No. 901R-2, 1940, Silk backed. Made of No. 2 Stave Recurred

\$ 37.50

Yew Target Bow, 1940, No. Y901, 5 to 6 feet

Straight limbs

Made of No. 1 matched yew billets, White sap back carefully worked to contour of stave. Fiber reinforced nocks. Embossed leather grip; inlaid leather plate. Equipped with hand made Irish Flax, double loop, latexed string. Varnish finish. Weights to 55 pounds

\$ 30.00

No. Y901-2,1940, Made of No. 2 stave. Otherwise same as Y901

\$ 25.00

No. SY901, 1940, Silk Backed Made of No. 1 stave

\$35.00

No. SY901-2, 1940. Silk Backed. Made with No. 2 stave

\$30.00

No. Y901R, 1940, Recurred ends. Made with No. 1 stave

\$35.00

No. Y901R-2, 1940, Recurred Ends. made with No. 2 stave

\$ 30.00

No. SY901Silk, 1940, Backed. Recurve ends Made of No. 1 Stave

\$42.50

No. SY901R-2, 1940, Silk Backed. No. 2 stave Recurred ends

\$ 37.50

Laminated lemonwood Target Bow, 1940, No. SL-705, 5 ft 4 in to 5 ft 6 in

Straight limbs

A durable, beautiful bow that will not follow the string. Rather, the limbs bends backwards when the bow is umbraced.

Silk Backed, Walnut handle riser, inlaid arrow rest, embossed leather handle, lay-Latex string. High grade varnish finish

Weight to 50 pounds

\$ 15.00

No. FL-705, 1940, Same as No. SL705 except fibre backed instead of silk backed

\$ 12.50

Silk Backed Lemonwood target Bow, 1940, No. S-705, 5'4" to 5' 9"

Straight Limbs

Leather grip, inlaid arrow plate, Lay-Latex string, high grade varnish finish.

Weight to 50 pounds

\$ 12.50

Flat Type Self-Back Lemonwood target Bows, 1940

straight limbs

Narrow deep handle, hardwood handle riser, Leather grip, inlaid arrow plate, hand tillered, Lay-Latex string Varnish finish

No. 7056, 1940, Length 5 ft. 6 in. Drawing weights to 40 pounds

\$ 6.00

No. 7056, 1940, Length 5 ft. 6 in., drawing weight to 45 pounds

\$ 5.00

No. 7050, 1940, Length, 5 ft. 0 in., drawing weights to 25 pounds

\$ 4.00

Flat Type Fibre-Backed Lemonwood Bows, 1940,

straight limbs

These bows are backed with fibre which adds to their beauty and provides protection against breakage. Narrow deep handle, hardwood handle riser, leather grip, inlaid arrow plate. Lay-Latex string, hand tillered, Varnish finish

No. F-7059, 1940, Hardwood handle riser; White fibre back; length 5 ft. 9 in. weights to 50 pounds

\$ 7.50

No. F-7056, 1940, Hardwood handle riser; White fibre back; length 5 ft. 6 in.; drawing weights to 45 pounds.

\$ 6.25

No. F-7050, 1940, Hardwood handle; red fibre back; length 5 ft; drawing weights to 30 pounds

\$ 5.00

No. F-7046, 1940, For Juveniles. Hardwood handle riser; red fibre back; length 4 ft; drawing weights 15 to 20 pounds

\$ 3.50

Semi-Flat Type Self-Back lemonwood Bows, 1940,

straight limbs

A very practical inexpensive target bow. Nicely finished with Varnish. leather grip, handle of hardwood. Lay-Latex string. Inlaid arrow plat

No. 6059, 1940, Length, 5 ft. 9 in., drawing weights to 40 pounds

\$ 5.00

No. 6056, 1940, Length, 5 ft. 6 in., drawing weights to 40 pounds

\$ 4.00

Hickory Target Bow, 1940, NO. 505, 5 ft 6 in., weights to 50 pounds

straight limbs

Made of well-seasoned, carefully selected hickory. Extra wide flat type. leather grip, Lay-latex string, inlaid arrow plate. Perfectly tillered, nicely finished with varnish.

\$ 7.00

Hickory target bow, 1940, No. 509, length 5 ft 6 in, weights to 50 lb.

Recurred ends

Otherwise same as 505

\$ 7.00

Hickory target bow, 1940, No. 501, length 5 ft 6 in, weights to 40 lb.

Straight limbs

made of well seasoned hickory Flat type, but not as wide as 505 and 509. Perfectly tillered, leather grip, Laylatex string. Inlaid arrow plate, nicely finished with varnish.

\$ 3.75

Hickory Bow for Juveniles, 1940, No. 500, Length 5 ft. Weight to 30 lb.

Straight limbs

\$ 1.75

Lemonwood Target Bows, 1942,

Straight limbs

Narrow deep handles, two tone hardwood handle risers, inlaid arrow plates, Lay[latex linen strings. Durable varnish finish.

Fibre backing adds to the beauty of the bow and provides protection against breakage. the white vulcanized fibre used on these bows reflects the heat from the sun's rays and helps the bow retain its cast.

No. 759, 1942, 5' 9", weights to 45 lb.

recommended for arrow lengths to 28 inches

\$ 7.00

No. 769, 1942, as above, fibre backed, weights to 50 lb.

recommended for arrow lengths to 30 inches

\$8.00

No. 756,1942, 5' 6", weights to 40 lb.

recommended for arrow lengths to 26 inches

\$6.00

No. 766, 1942, as above, fibre backed, weights to 45 lb.

recommended arrows lengths to 27 inches

\$ 7.00

No. 750,1942, 5' 0", weights to 25 lb.

Recommended arrow lengths to 25 inches

\$ 5.00

No. 765, 1942, as above, fibre backed, weights to 30 lb.

recommended for arrow lengths up to 25 inches

\$ 6.00

Standard Lemonwood Bows

Made with the same precision workmanship as the "700" line of bows They are designed for the beginner in archery. Hardwood handle riser, deep narrow handle, leather grip. Italian hemp string.

Straight limbs

No. 609, 1942, 5' 9" length, weights to 35 lb..

\$ 5.50

No. 606, 1942, 5' 6" length, weights to 30 lb..

\$ 4.50

No. 601, 1942, 5' 0" length, weights to 25 lb..

\$ 3.50

Hickory Target and Hunting Bows

Deep narrow handle with contrasting hardwood overlay, wide spatulate limbs, genuine leather grip, inlaid arrow plate, flexible varnish finish and lay-latex string

No. 503, 1942, 5' 6" length, weights to 65 lb..

recurred ends

\$ 8.00

No. 502, 1942, 5' 6" length, weights to 65 lb.

Straight limbs

\$ 6.00

Hickory Target Bow

Deep narrow handle with contrasting hardwood overlay, specially treated genuine leather grip, inlaid arrow plate, flexible varnish and lay-latex string

Straight limbs

No. 501, 1942, 5' 6" length, weights to 40 lb..

\$ 4.50

Youth's Hickory target Bow

Semi-flat design with beautifully shaped handle riser of contrasting hardwood, two-tone streamline handle, arrow plate, durable varnish and sturdy hemp string

Straight limbs

\$ 2.25

Laminated Lemonwood Target Bows

The limbs actually bend backward when unstrung(reflexed)

These bows have been drawn 250 times in the process of manufacture and need no breaking in. Deep, narrow handle, inlaid arrow plate, specially treated wound leather grip, flexible varnish finish and lay-latex string

No. 705, 1942, Silk backed laminated Lemonwood bow

Maximum length 5' 6'(shorter length on special order)

weights to 50 lb.. straight limbs

\$ 16.00

No. 700, 1942, Rawhide Backed Laminated Lemonwood Bow

Modified reflex, the limbs bend back when unstrung, but not as much as the 705.

Maximum length 5' 6'9 (shorter length on special order)

Weights to 50 lb.., straight limbs

\$12.50

No. 707, 1942, Fiber Backed Laminated Bamboo and Lemonwood Bow

Modified reflexed limbs, the limbs bend backward when unstrung.

MAXIMUM LENGTH 5' 6" (Shorter lengths on special order)

Weights to 50 lb.

\$ 22.50

Yew and Osage Orange target Bows

Osage Orange Target Bow, 1942, No. 900, 6' 0", weights to 55 lb..

Straight limbs

\$ 27.50

No. 901, 1942, same as 900, except from extra select billets

The above bows, with recurred ends \$ 5.00 extra

Rawhide Backing on above bows \$ 4.00 extra

Silk Backing on above Bows \$ 6.00 extra

Yew target Bow, 1942, No. 910, 6' 0", weights to 55 lb.

Straight limbs

\$ 27.50

No. 911, 1942, same as 910 except, from extra select billets

The above bows, with recurred ends \$ 5.00 extra

Rawhide Backing on above bows \$ 4.00 extra

Silk Backing on above Bows \$ 6.00 extra

Yew and Osage Orange Hunting Bow

Special features Special leather grip that never gets slick, inlaid leather arrow plate, beautifully finished with flexible water-proof

varnish and Lay-latex string Equipped with bow case.

No. 902, 1942, Osage Orange Hunting Bow, lengths 5' 3" to 5' 8"

weights to 75 lb.. (prices on heavier weights on request),

straight limbs

\$ 37.50

The above bows, with recurred ends \$ 5.00 extra

Rawhide Backing on above bows \$ 4.00 extra

Silk Backing on above Bows \$ 6.00 extra

No. 912, 1942, Yew Hunting Bow, lengths 5' 3" to 5' 8"

Weights to 75 lb. (heavier weights on request)

Straight limbs

\$ 37.50

The above bows, with recurred ends \$ 5.00 extra

Rawhide Backing on above bows \$ 4.00 extra

Silk Backing on above Bows \$ 6.00 extra

Fibre Backed Bamboo and Lemonwood Laminated Hunting Bow

Full length tough bamboo laminated with lemonwood and backed with fibre for added protection to withstand adverse conditions so often found in hunting.

No. 717, 1942, Fiber Back Bamboo and Lemonwood Laminated Hunting Bow

Maximum length 5' 6", weights to 65 lb..

Straight limbs

\$ 22.50

Howard Hill Bamboo Bows

The patented construction of this bow (patent No. 2,256,946) permits the use of only the hard outside shell of the bamboo in full length strips which are tapered from the handle to the ends of the bow. The natural contour of the bamboo is followed in gluing and is protected by a backing of vulcanized fibre. Deep narrow handle with special leather grip and built in arrow rest.

Howard Hill Bamboo Bow, No. 931, 1942, Length?, weights to 65 lb..

straight limbs

\$ 60.00

Howard Hill Bamboo Bow, No. 932, 1942, Length?, weights to 100 lb...

Straight limbs

\$ 75.00

Flight Bows

Gracefully recurred, perfect tillering and smooth action make them tournament winners. The grain is religiously followed in these bows. As further insurance they are backed with silk.

Not made in lengths over 5' 2'

Osage Flight Bow, silk backed, No. 921,1942

Recurred ends

\$ 37.50

Yew Flight Bow, silk backed, No. 923, 1942

Recurred ends

For Sinew backing on either of the above bows, add \$ 5.00

Osage Orange Target Bows

Grain followed religiously, Deep narrow handle, inlaid arrow plate, Wound leather grip, Lay-latex string.

Osage Orange Target Bow, 1944, No. 900, lenghts to 6'0"

straight limbs

Weights to 55 lbs

Inlaid arrow plate(long, pointed at top), wound leather grip

Price \$ 27.50

Above bow with recurved ends \$ 5.00 extra

Above bow with Rawhide backing \$ 4.00 extra

Above bow with Sik backing \$ 6.00 extra

Osage Orange Target Bow, 1944, No. 901, lenghts to 6'0"

Made with extra select billets

Straight limbs

Weights to 55 lbs

Inlaid arrow plate(long, pointed at top), wound leather grip

Price \$ 35.00

Above bow with recurved ends \$ 5.00 extra

Above bow with Rawhide backing \$ 4.00 extra

Above bow with Sik backing \$ 6.00 extra

Yew Target Bow

Grain carefully followed and tillered in beautiful flowing lines. Deep harrow handle, inlail arroe plate, wound leather grip, Lay-latex string.

Cloth case Lenghte to 6'0" and weights to 55 lbs.

Yew target Bow, 1944, No. 910, lenght to 6'0"

Straight Limbs

Weights to 55 lbs

Inlaid arrow plate(long, pointed at top), wound leather grip Price \$ 35.00 Above bow with recurved ends \$ 5.00 extra Above bow with Rawhide backing \$ 4.00 extra Above bow with Sik backing \$ 6.00 extra Yew target Bow, 1944, No. 911, lenght to 6'0" Made from extra select billets Straight Limbs Weights to 55 lbs Inlaid arrow plate(long, pointed at top), wound leather grip Price \$ 35.00 Above bow with recurved ends \$ 5.00 extra Above bow with Rawhide backing \$ 4.00 extra Above bow with Sik backing \$ 6.00 extra Laminated Lemonwood Bow, 1944, No. 700, 5'3" or 5' 6" Modified reflex limbs Weights to 50 lbs Two laminations of lemonwood with rawhide backing Inlaid arrow plate(long, pointed at top), wound leather grip When unstrung limbs angle forward Bow was draw at least 250 times durninf manufacture and needs no "break in" Price \$ 12.50 Laminated Bamboo and Lemonwood Tournament Bow, 1944, No. 707, 5'3" Or 5'6" Straight limbs Weights to 50 lbs

Full lenght bamboo back laminated with lemonwood. White Vulcanized fiber backing. Modified reflex limbs

Inlaid arrow plate, wound leather grip.

When unstrung limbs angle forward

Price \$ 22.50

Fiber Backed target Bow, 1944, No. 756, 5' 0"

Straight limbs

Weights to 35 lbs. at 26 inches

Lemonwood backed with white fibre for beauty and ruggedness

Inlaid arrow plate, wound leather grip

Price \$ 6.00

Lemonwood Target Bow, 1944, No. 601, 5'0"

Straight limbs

Weights to 30 lbs

Constrasting handle riser, stamped arrow plate

Genuine leather grip

Price \$ 3.50

Lemonwood Target Bow, 1944, No. 606, 5'6"

Straight limbs

Weights to 35 lbs for draw lenghts 26 inches and under

Constrasting handle riser, stamped arrow plate

Genuine leather grip

Price \$ 4.50

Deluxe Lemonwood Bow, 1944, No. 756, 5'6"

Weights to 40 lbs for draw lengths 27 inches or less

Narrow deep handle, inlaid arrow plate

Wound leather grip

Price \$ 6.00

Supreme Fiber backed Bow, 1944, No. 766, 5'6"

Straight limbs

Weights to 45 lbs for arrow lenghts 28 inches or less

Narrow deep handle with colorful overlay

Inlaid arrow plate, wound leather grip

Price \$ 7.00

Supreme Fiber backed Bow, 1944, No. 769, 5'9"

Straight limbs

Backing with White Vulcanized fiber

Weights to 45 lbs for arrow lenghts 28 -30 inches

Narrow deep handle with colorful overlay

Inlaid arrow plate, wound leather grip

Price \$ 8.00

Osage Orange Hunting Bow, 1944, No. 1944, No. 902, 5'8"

Straight limbs

Weights to 75 lbs

Made of matched billets. Designed to shoot heavy arrows on a flat trajectory. Each bow is pulled at least 250 times durning manafacture.

Inlaid arrow plate, wound leather grip.

Special dull waterproof varnish finish

Cloth case

Price \$ 37.50

The above bow with recurved ends \$ 5.00 extra

The above bow with rawhide backing \$ 4.00 extra

The above bow with silk backing \$ 6.00 extra

Yew Hunting Bow, 1944, No. 912, 5' 8"

Straight limbs Weights to 75 lbs Made of matched high altituted Yew billets. Designed for maximum cast with heavy arrows. Fiber plates reniforce the nocks. Inlaid arrow plate, wound leather grip. Special dull waterproof varnish finish Cloth case. Price \$ 37.50 The above bow with recurved ends \$ 5.00 extra The above bow with rawhide backing \$ 4.00 extra The above bow with silk backing \$ 6.00 extra Laminated Bamboo and Lemonwood Hunting Bow, 1944, No. 717, 5'3" or5'6" Modified reflex limbs (limbs angle forward when unstrung) Weights 45 to 65 lbs. Full lenght tough bamboo laminated lemonwood and backed with Vulcanized fiber. Inlaid arrow plate, wound leather grip Dull waterproof finish Price \$ 22.50 Yew Target Bows Deep narrow handles, inlaid arrow plates. wound leather grip, Lay-latex strings, arrow rest at no extra cost Made from matched high elevation Yew billets

Oregon Yew Target Bow, 1945, No. 910, lengths to 5' 8"

Weights to 55 lbs

\$ 32.50

Oregon Yew target Bow, 1945, No. 911, lengths to 5' 8"

Weights to 55 lbs.

Same as 910 except made with extra select billets

\$40.00

For recurved ends on bow 910 or 911 Add \$ 6.00

For rawhide backing on bow 910 or 911 add \$ 4.00

For Fortisan Backing on bow 910 or 911 add \$ 6.00

Osage Orange Bows

Deep narrow handles, inlaid arrow plates, wound leather grips, Lay -latex strings, Cloth cases, Arrowrest available at no extra cost.

Made from seasoned billets of the finest Osage orange

Osage Orange Tournament Bow, 1945, No. 900, lengths to 5' 8"

Weights to 55 lbs.

\$ 32.50

Osage Orange Tournament Bow, 1945, No. 901, lengths to 5' 8"

Weights to 55 lbs.

Same as 900 except made from extra billets

\$ 40.00

Laminated Lemonwood Bows

Two laminations of lemonwood and a rawhide back. Drawn at least 250 times during manufacture, needs no breaking in. Deep narrow handle, inlaid arrow plate,, wound leather grip, Lay-latex string. Modified reflex limbs

Laminated Lemonwood Bow, 1945, No. 700, length 5' 6"

Weights to 50 lbs

\$ 16.00

Laminated lemonwood Bow, 1945, No. 705, 5' 6"

Weights to 50 lbs

same as 700 with Foristan backing

\$ 20.00

Laminated Lemonwood Bow, 1945, No. 707, 5' 6" Weights to 50 lbs Same as 700 with bamboo backing \$ 22.50 Deluxe Fiber-Backed Bows Excellent lemonwood bows with two-toned backings of Black overlaid with White vulcanized fibre. Deep narrows, two toned handle risers, inlaid arrow plates Lay-latex strings. Deluxe Fiber-Backed Bow, 1945, No. 770, 5' 6" Weights to 45 lbs Straight limbs \$ 9.45 Deluxe Fiber-Backed Bow, 1945, No. 771, 5' 0" Weights to 35 lbs Straight limbs \$ 8.45 Lemonwood Fibre-Backed Bows Lemonwood bows ,backings of White vulcanized fiber. Narrow, deep handles with colorful overlays, inlaid arrow plates, Lay-latex strings Lemonwood Fibre-Backed Bow, 1945, No. 765, 5' 0" Weights to 35 lbs. Straight limbs \$ 6.45 Lemonwood Fibre-Backed Bow, 1945, No. 766, 5' 6" Weights to 45 lbs Straight limbs

Lemonwood Fibre-Backed Bow, 1945, No. 769, 5' 9"

\$ 7.95

Weights to 45 lbs Straight limbs \$ 8.45 Lemonwood Bows A light series of bows designed for beginners. Genuine leather handle grips, stamped arrow plates, and contrasting hardwood handle risers. Lay-latex strings Lemonwood Bow, 1945, No. 504, 4' 6" Weight 12 to 15 lbs. Straight limbs \$ 2.75 Lemonwood Bow, 1945, No. 601, 5' 0" Weights to 30 lbs Straight limbs \$ 3.95 Lemonwood Bow, 1945, No. 606, 5' 6" Weights to 35 lbs Straight limbs \$ 4.95 **Hickory Target Bow** Hard shooting Hickory with plenty of toughness and stamina. Inlaid arrow plates, leather grips, Lay-latex strings, hand tillered Hickory target Bow, 1945, No. 501, 5' 6" Weights to 40 lbs Straight limbs \$ 4.95

Junior Hickory Bow

Hand tillered, handle riser of contrasting hardwood, stamped arrow plate, genuine leather grip, Lay-latex string.

Junior Hickory Bow, 1945, No. 500, length (unknown)

Weights to 30 lbs.

Straight limbs

\$ 2.95

Yew Hunting Bows

Yew billets designed for greatest cast with heavy arrows. Fiber plates the hocks. Perfectly tillered, inlaid arrow plates, wound leather grip, cloth bow case.

Yew Hunting bow, 1945, No. 912, lengths to 5' 8"

Weights to 75 lbs

Straight limbs

\$ 42.50

Note: for each additional 5 lbs or fraction thereof add \$ 5.00

For recurved ends, add \$ 6.00

Fro rawhide backing, add \$ 4.00

For Fortisan backing, add \$ 6.00

Osage Hunting Bows

Finished with special water proof varnish. Made of finest matched billets. Tillered and designed to produce a bow to shoot heavy arrows. Each bow is pulled at least 250 times at the factory. Inlaid arrow plate, wound leather grip, cloth case.

Osage Hunting Bow, 1945, No. 902, lengths to 5' 8"

Weights to 75 lbs

Straight limbs

\$ 42.50

Note: for each additional 5 pound or fraction thereof over 75 lbs

add \$ 5.00

For recurved ends, add \$ 6.00

For rawhide backing, add \$ 4.00

For Forstisan backing, add \$ 6.00

Laminated Lemonwood Bows

Modified reflex limbs. Tough rawhide backing on laminations of lemonwood. Deep narrow handle, Inlaid arrow plate, wound leather grip.

Laminated lemonwood Bow, 1945, No. 702, 5' 6"

Weights to 65 lbs

Straight limbs

\$ 17.50

Laminated Lemonwood Bow, 1945, No 704, 5' 6"

weights to 65 lbs

Straight limbs

Same as 702 except with Fortisan backing

\$ 22.50

Hickory Hunting Bow

extra wide bow made from select hickory. Inlaid arrow plate, wound leather grip, deep handle.

Hickory Hunting Bow, 1945, No. 502, 5' 6"

Weights to 65 lbs

Straight limbs

\$ 6.95

Hickory Hunting Bow, 1945, No 503, 5' 6"

Weights to 65 lbs.

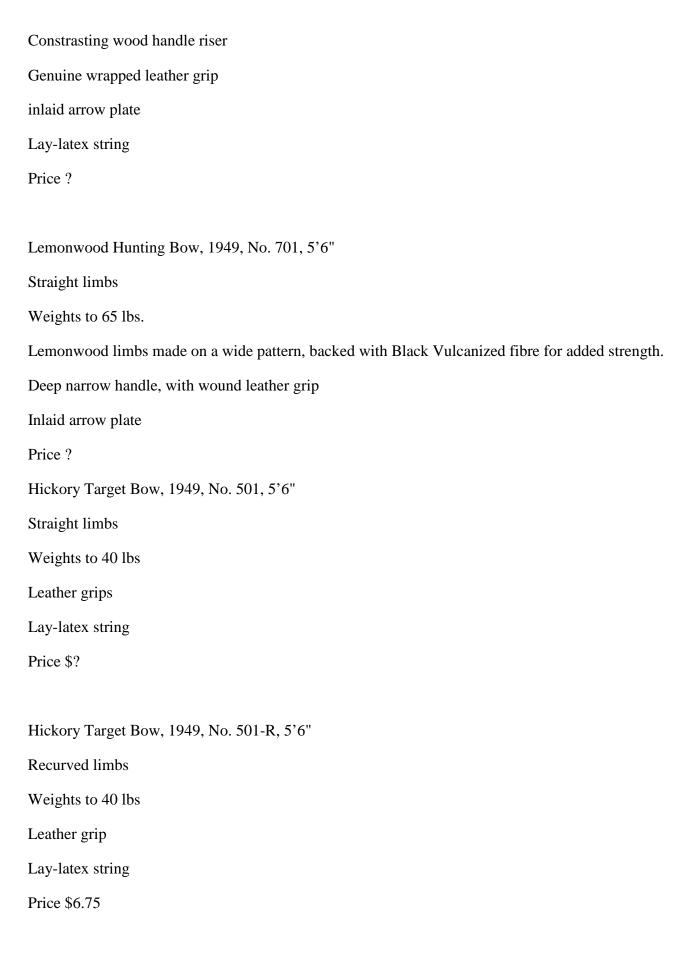
Same as 502 except recurved ends

\$ 10.45

Lemonwood Fibre Back Bow, 1949, No. 756, 5'0"

Straight limbs Weights to 30 lbs. Lemmonwood limbs backed with White Vulcanized fibre Inlaid arrow plate, wound leather grip Narrow deep handle with colorful overlays Lay-latex string Price \$ 11.00 Lemonwood Fibre Back Bow, 1949, No. 766, 5'6" Straight limbs Weights to 40 lbs. Lemmonwood limbs backed with White Vulcanized fibre Inlaid arrow plate, wound leather grip Narrow deep handle with colorful overlays Lay-latex string Price \$ 12.00 Lemonwood Fibre Back Bow, 1949, No. 756, 5'9" Straight limbs Weights to 45 lbs. Lemmonwood limbs backed with White Vulcanized fibre Inlaid arrow plate, wound leather grip Narrow deep handle with colorful overlays Lay-latex string Price \$ 13.00 Deluxe Lemonwood Bow, 1949, No. 756, 5'6" Straight limbs Weights to 35 lbs.

Carefully tillered lemonwood limbs



Hickory Hunting Bow, 1949, No. 503, 5'6"

Weights to 65 lbs Wide spatulate limbs, flexible varnish finish Deep narrow handle with contrasting hardwood overlay. Stamped arrow plate Genuine leather handle grip Price? Hickory Hunting Bow, 1949, No. 502, 5'6" Straight limbs Weights to 65 lbs Wide spatulate limbs, flexible varnish finish Deep narrow handle with contrasting hardwood overlay. Stamped arrow plate Genuine leather handle grip Price? Lemonwood Fiber Back bow, 1953, No. 766, 5' 6", weights to 35 lbs Straight limbs, backed with white vulcanized fiber Price \$12.00 Lemonwood Fiber Back bow, 1953, No. 769, 5' 9", weights to 40 lbs Straight limbs, backed with white vulcanized fiber Price \$ 13.00 Lemonwood Self Back Bows Beginners bows, finished with genuine leather grip, inlaid arrowplate, hand-tillered with hardwood handle

Recurved limbs

risers. Lay-latex strings

Lemonwood Self Back bow, 1953, No. 601, 5' 0", weights to 25 lbs

Straight limbs Price \$ 6.00 Lemonwood Self Back Bow, 1953, No. 606, 5' 6", weights to 30 lbs Straight limbs Price \$ 7.50 **Hickory Target Bows** An inexpensive bow for camps, schools and commercial ranges. Will stand up to rough treatment. Inlaid arrowplate, hand tillered, leather grips, Lay-latex strings Hickory target Bow, 1953, No. 501, 5'6" Straight limbs Weights to 35 lbs. Price \$ 7.50 Hickory Target Bow, 1953, No. 501-R, 5'6" Recurve limbs Weights to 35 lbs Price \$ 10.00 Junior Hickory Bows A bow for teen-agers. Hand tillered, handle riser of constrasting hardwood. Inlaid arrowplate,, attractive grip. Lay-latex string Junior Hickory Bow, 1953, No. 500, 5'0" Straight limbs Weights to 30 lbs Price \$ 5.00 Junior Hickory Bow, 1953, No. 500-R, 5'0"

Price \$ 6.50

Recurve limbs

Weights to 30 lbs

Junior Hickory Bow, 1953, No. 504, 4'6" Recurve limbs Weights to 15 lbs Price \$3.50

Training Bow, 1953, No. 775, lenght?

Straight limbs

weights 7 to 10 lbs

Has arrow attached to string. Can be drawn and relased. Arrow marked in inches to determine draw lenght.

Price \$3.00

Fiberglass "take Down", 1954, No. 302, 5' 0"

Weights 20, 25. 30, 35, and 40 lbs at 26 inches

Straight limbs.

Break down lenght 2' 73/4" Fits together at handle

Metal handle

Right or left handed

Price?

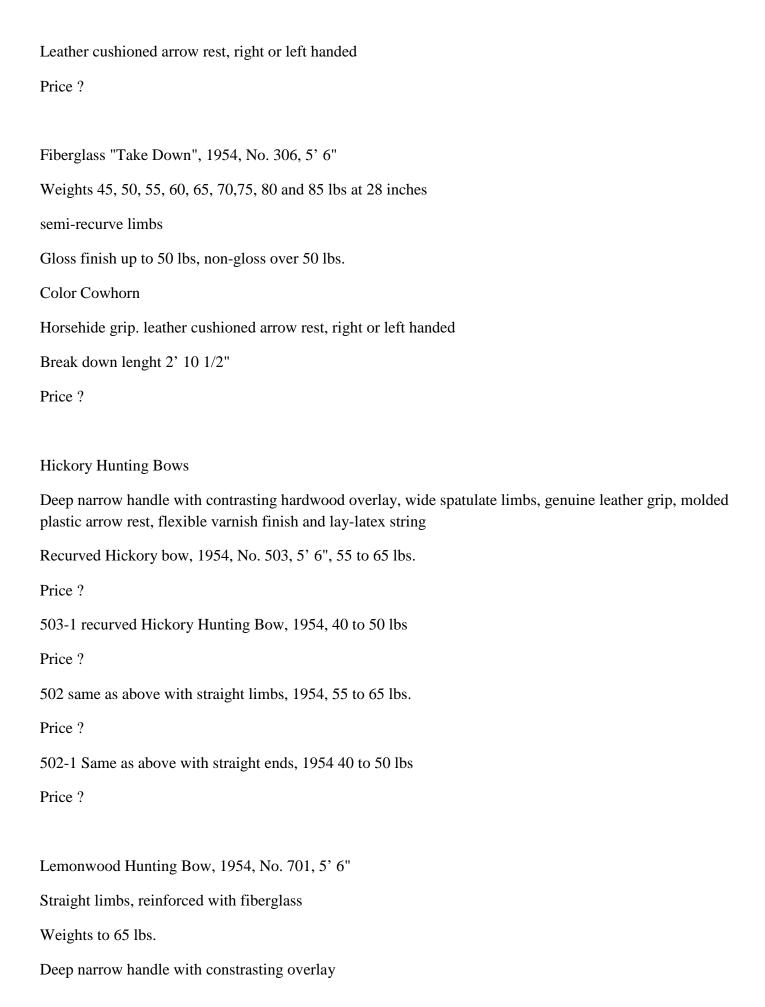
Fiberglass "Take Down", 1954, No. 304, 5' 4"

Weights 40, 45, 50, 55, and 60 lbs at 28 inches

Olive green, gloss finish up to 50 lbs, non-gloss over 50 lbs.

Tips have slight recurve looks like a long bow when strung

Break down lenght 2' 9" Fits together at handle



Genuine leather wound grip

Price?

Lemonwood Fiber Back Bows

Select lemonwood bows backed with white vulcanized fiber for beauty and protection against breakage.narrow deep handles with colorful overlays. Inlaid arrowplates. Wound leather grip. carefully hand-tillered. Lay-latex linen string.

Lemonwood bow, 1954, no. 765. 5' 0", weights to 30 lbs at 25 inches

Lemonwood bow, 1954, No. 766, 5' 6", weights to 35 lbs at 26 inches

Lemonwood bow, 1954, No. 1954, 5' 9", weights to 40 lbs at 28 inches

Lemonwood Self Back Bows

A light series of bows designed espesicall for beginners. finished with genuine leather grip, inlaid arrowplates, hand tillered with constrasting hardwood handle risers. Lay-laylex linen string

Lemonwood self back bow, 1954, no. 601, 5' 0", weights to 25 lbs

at 25" inches. Price?

Lemonwood self back bow, 1954, No. 606. 5' 6", weights to 30 lbs

at 26 inches. Price?

Junior Hickory Bows

A splendid bow for teen-agers. Hnad- tillered. Handle riser of constrasting hardwood. Attractive grip. Lay-latex linen string.

Junior Hickory Bow, 1954, No. 500, 5' 0", weights 30 lbs.

Straight limbs

Price?

Junior Hickory Bow, 1954, No. 500-R, 5; 0", weights to 30 lbs

Recurved Limbs

Price?

Junior Hickery Bow, 1954, No. 504, 4' 6", weight 15 lbs

straight limbs

Price?

Training Bow, 1954, No. 775, lenght?

Weight 7 to 10 lbs.

Equipped with arrow attached to string which enable drawing, anchoring and actual releasing. Arrow is marked in inches. Used to correctly fit arrows.

Price?

Hickory Target Bows

An inexpensive bow for camps, schools and commerical ranges. Inlaid arrowplates, hand-tillered leather grips. Lay-latex strings

Hickory target bow, 1954, No. 501, 5'6", weights to 35 lbs at 26"

Straight limbs, Price?

Hickory Target Bow, 1954, No. 501-R, 5' 6", weights to 35 lbs at 26"

Recurved limbs, Price?

Fiberglass "take Down", 1955, No. 302, 5' 0"

Weights 20, 25. 30, 35, and 40 lbs at 26 inches

Straight limbs.

Break down lenght 2' 73/4" Fits together at handle

Metal handle

Right or left handed

Price?

Fiberglass "Take Down", 1955, No. 304, 5' 4"

Weights 40, 45, 50, 55, and 60 lbs at 28 inches

Olive green, gloss finish up to 50 lbs, non-gloss over 50 lbs.

Tips have slight recurve looks like a long bow when strung

Break down lenght 2' 9" Fits together at handle

Leather cushioned arrow rest, right or left handed

Price?

Fiberglass "Take Down", 1955, No. 306, 5' 6"

Weights 45, 50, 55, 60, 65, 70,75, 80 and 85 lbs at 28 inches

semi-recurve limbs

Gloss finish up to 50 lbs, non-gloss over 50 lbs.

Color Cowhorn

Horsehide grip. leather cushioned arrow rest, right or left handed

Break down lenght 2' 10 1/2"

Price?

Hickory Huntinhg Bows, 1955, No. 503-1, 5' 6"

Recurved tips

Weights 40, 45, and 50 lbs at 28 inches

Deep narrow handle with constrasting hardwood overlay

wide spatulate limbs, genuine leather grip

Molded plastic arrow rest, flexible varinsh finish

Lay-latex string

Price?

Hickory Hunting Bow, 1955, No. 502, 5' 6"

Straight limbs

Weights 55, 60, and 65 lbs.

Deep narrow handle with constrasting hardwood overlay

wide spatulate limbs, genuine leather grip

Molded plastic arrow rest, flexible varinsh finish

Lay-latex string

Price?

Hickory Hunting Bow, 1955, No. 502-1, 5' 6"

Straight limbs Weights 40, 45, and 50 lbs. Deep narrow handle with constrasting hardwood overlay wide spatulate limbs, genuine leather grip Molded plastic arrow rest, flexible varinsh finish Lay-latex string Price? Glass Powered Bow, 1955, No. 701, 5' 6" Straight limbs weights 45, 50, 55, 60, and 65 lbs. Narrow deep handle with colorful overlays Wound leather grip Lemonwood bow Backed with fiberglass Genuine Leather grip. Moulded plastic arrow rest Price? Glass Powered Bow, 1955, No. 702, 5' 6" Straight limbs weights 25, 30, 35, and 40 lbs. Narrow deep handle with colorful overlays Wound leather grip

Lemonwood bow Backed with fiberglass

Genuine Leather grip. Moulded plastic arrow rest

Price

Glass Powered Bow, 1955, No. 703, 5' 0"

Straight limbs

weights 20, 25, 30 and 35 lbs. at 26 inches

Narrow deep handle with colorful overlays

Wound leather grip

Lemonwood bow Backed with fiberglass

Genuine Leather grip. Moulded plastic arrow rest

Price

Junior Hickory Bows

A splendid bow for teen-agers. Hand tillered. Handle riser of constrasting hardwood. Attractive grip. Moulded plastic arrow rest

Lay-latex linen string Weights measured at 26 inches

No. 500, 1955, lenght 5', weights 20, 25, and 30 lbs

No. 500-R, 1955, same as above except recurved, weights 20,25, and 30 lbs.

No. 504, 1955, same design as above 4' 6", weight approximately 15 lbs.

Hickory Target Bows

These bows are ideal for camps, schools, and commerical ranges.

Moulded plastic arrow rest, hand tillered, leather grips

Lay-latex string

Weights measured at 26 inches

No. 501, 1955, Lenght 5' 6", weights 25, 30, and 35 lbs

No. 501-R, 1955, same as above with recurved ends, Weights 25, 30 and 35 lbs

Price?

Ben Pearson Window bow, 1957, no. 976, 66 inches

Ben Pearson Window bow, 1957, no. 979, 69 inches

Recurve td

Weight to 75 lb.

Take-down handle leather covered

cream colored wood in handle

Handle angled to fit hand, angled to the right Limbs fit together at the handle

\$?

Recurred Take-down, 1957, no. 950, 60 inches, to 65 lb.

Recurred Take-down, 1957, No. 954, 64 inches, to 75 lb.

Recurve

Cream colored wood in the handle

limbs fit together in together in the handle, has a leather wrapped handle

Just like the Bushmaster, but too early to have a name

\$?

Straight end Take-down, 1957, No. 956, 66 inches, Weights to 65 lb.

Straight end Take-down, 1957. No. 969, 69 inches, Weights to 75 lb.

dark glass

cream colored handle

Leather wrapped straight handle

limbs fit together at the handle

\$?

Hickory Hunting Bows

Deep narrow handle with contrasting hardwood overlay, wide sparulate limbs, genuine leather grip, inlaid arrowplate, flexible varnish finish and Lay-latex string.

Hickory Hunting Bow, 1953, No. 503, 5' 6", Weights 55 to 65 lbs

Recurved limbs

Price \$ 16.00

Hickory Hunting Bow, 1953, No. 503-1, 5' 6", Weights 40 to 50 lbs

Recurved limbs

Price \$ 12.50

Hickory Hunting Bow, 1953, No. 502, 5' 6", Weights 55 to 65 Lbs

Straight limbs

Price \$12.00

Hickory Hunting Bow, 1953, No. 502-1, 5' 6", Weights 40 to 50 lbs

Straight limbs

Price \$10.00

Lemonwood bow, 1953, No. 701, 5' 6", weights?

straight limbs, Glass Fiber backed

Price \$ 16.00

Lemonwood Fiber Back Bows

Select lemonwood bows backed with white vulcanized fiber. Narrow, deep handles, with colorful overlays, inlaid arrowplates, wound leather grips. Hand-tillered. Lay-latex linen string

Lemonwood Fiber Back Bow, 1953, No. 765, 5'0", weights to 30 lbs

Straight limbs, backed with white vulcanized fiber

Price \$ 11.00

Straight end One-piece, 1957, No. 966, 66 inches, weights to 65 lb.

Straight end One-piece, 1957. Mo. 969, 69 inches, Weights to 75 lb.

Dark glass

leather wrapped, straight handle

cream colored wood handle

limbs fit together at the handle

\$?

Just like the take down, except one-piece bows

Lemonwood hunting or field bow, 1957, No. 701, 66 inches

Straight limb

45,50,55,60,65 lb.

Cuban Lemonwood reinforced with fiberglass

Straight handle, leather wrap with molded plastic rest

\$?

Lemonwood Target bow, 1957, No. 702, 66 inches, 25,30,36,40 lb.

Lemonwood Target bow, 1957, No. 703, 60 inches, 20,25,30,35 at 26 inches

Straight limb

Fiberglass reinforced Cuban Lemonwood, limbs

Wound leather grip with molded plastic arrow rest Dark glass

\$?

Fiberglass take-down, 1957, No. 304, 64 inches

Straight limbs 40,45,50,55,60,65 lb.

dark glass

Cream colored wood handle Shortest of the laminate version of the Bushmaster type bows

Leather wrapped handle Limbs fit in at handle

\$?

Fiberglass Take-down target bow, 1957, No. 302, 60 inches

Straight limbs

20,25,30,35,40 Lb. measured at 26 inches

Black metal handle

Limbs fit into metal handle

Solid fiberglass limbs

Junior-Jet, 1957, No. 331, 48 inch Recurve 15 lb. at 20 inches Molded plastic handle \$? (See 9image below) Jet, 1957, No. 333, 54 inches Recurve 20 lb. at 24 inches Molded plastic handle \$? (See image below) Power-Jet. 1957, No. 334, 60 inches Straight limbs 35 lb. at 26 inches Molded plastic handle \$? (See image below) Super-Jet, 1957, No. 335, 60 inches Recurve 20,25,30,35,40 at 26 inches Molded plastic handle \$? 9See image below)

Strato-Jet, 1957, No. 337, 66 inches Recurve 30,35,40 at 28 inches

Molded plastic handle \$? (See image below) Strato-Jet, 1957, No. 339, 66 inches Recurve 40,45,55 Lb. Molded plastic handle \$? Hickory Hunting bow, 1957, No 503, 66 inches, 55,60,65 lb. Hickory Hunting bow, 1957, No. 503-1, 66 inches, 40,45,50 lb. Recurve Wide spatulate hickory limbs Leather wrap handle, molded plastic rest \$? Hickory Hunting bow, 1957, No. 502, 55,60,65 lb. Hickory Hunting bow, 1957, No. 502-1 40,45,50 lb. Straight limbs Wide Spatulate Hickory limbs, with molded plastic arrow rest Wrapped leather handle \$? Hickory Target bow, 1957, No. 501, 66 inches, Straight end Hickory bow Hickory Target bow, 1957, No. 501-R, 66 inches, Recurred hickory bow 25,30,35 lb. measured at 26 inches

\$?

Junior Hickory bow, 1957, No. 500, Straight end bow

Junior Hickory bow, 1057, No. 500-R Recurve bow

25,30,35 lb. measured at 26 inches

60 inches length

Leather wrap straight handle, molded plastic arrow rest

\$?

Note: 1958 is the first year Ben Pearson Archery put names on bows

Palomino, 1958, No. 971, 66 inches,

Recurve

Weights to 75 lb.

Form fitting Pistol grip leather wrapped grip

Colorful hardwood Transverse and parallel laminations around a core

Extra high full view sight window

Red glass

\$?

Safari, 1958, No. 972, 66 inches

Semi-working Recurve limbs

Weights to 75 lb.

Glass color

Laminated hardwood(Black and white strips) Straight leather wrapped handle(Black leather)

\$?

Bushmaster, 1958, No. 976, 66 inches

Semi-Working Recurve limbs

Weights to 75 lb.

Glass color

Select multi-colored hardwoods in handle (Black and white laminations) Offset and angled handle section to provide a full view sight window Limbs fit into handle section

\$?

Cobra, 1958, No. 950, 60 inches Cobra, 1958, No. 954, 64 inches

Short working Recurve limbs

Weights to 75 Lb.

Glass color

Cream colored, leather wrapped offset handle Limbs fit together at handle section

Comes with carrying case

\$?

Cougar, 1958, No. 964, 64 inches

Semi-Reflexed limbs and tapered over draw Weights to 50 lb.

Form fitting leather grip with Dual arrow rest

Select hardwood core (no laminations) light colored wood

\$?

Javelina, 1958, No. 974, 66 inches

Semi-working Recurve limbs, bold sculptured overdraw

Glass color (I think red)

Self-aligning contour spiral wound leather handle

Cream colored wood handle

Tiger, 1958, No. 701, 66 inches

Semi-reflexed limb design

45 to 65 lb.

Cuban Lemonwood with fiberglass backing

Straight limbs design with spiral wound leather handle with sight window

\$?

Panther, 1958, No. 304, 64 inches

Panther, 1948, No. 305, 64 inches, same as 304 with slight imperfections

Semi-Recurve Td

40-45-50-55-60-65 lb.

solid glass take-down limbs

Leather covered metal handle, Arrow rest for left or right handed

Top limbs fits into bottom limb at the handle

comes with carrying bag

\$?

Collegian, 1958, No. 702, 66 inches, 25,29,35,40 lb.

Collegian, 1958, No. 703, 60 inches, 20,25,30,35 lb. measured at 26 inches

Cuban Lemonwood backed with fiberglass

Straight limbs ,semi reflexed design

dark glass

spiral wound leather handle, straight grip, sight window with arrow shelf

\$?

Deerslayer, 1958, 503, 66 inches, 55,69,65 lb. Deerslayer, 1958, 503-1, 66 inches, 40,45,50 lb. Static-Recurve limbs hickory Spiral wound leather straight handle, with sight window and arrow shelf Hickory version of the collegian \$? Strato-Jet, 1958, No. 339, 66 inches Recurve 50,55,60 lb. solid fiberglass limbs Molded plastic handle \$? Strato-Jet, 1958, No. 337, 66 inches Recurve 40,35,40,45, Lb. Solid fiberglass Molded plastic handle \$? Super-Jet, 1958, No. 335, 60 inches 20,25,30,35,40 lb. measured at 26 inches Recurve

Solid glass limbs

molded plastic handle

\$?

Power-Jet, 1968, No. 334, 60 inches Straight limbs

20,25,30,40 measured at 26 inches Solid fiberglass limbs Molded plastic handle \$? Jet, 1958, No. 444, 54 inches Recurve 20 lb. at 24 inches Solid fiberglass limbs Molded plastic handles Has simulated spiral wound plastic handle \$? Junior-Jet, 1958, No. 331 49 inches Recurve 15 lb. at 20 inches Solid fiberglass limbs Molded plastic handle Simulated spiral wound plastic leather handle \$? Mustang, 1959, No. 975, 62 inches, 40 to 75 Lb. red glass, laminated handle, long flat handle, semi-pistol grip, Recurve \$ 59.50 Arabian, 1959, no. 977, 54 inches 40 to 75 lb.,

cream colored glass Recurve,

\$ 69.50 Palomino, 1959, No. 970, 69 inches, 35 to 65 lb. **Palomino**, 1959, No. 971, 66 inches, 30 to 65 lb. Palomino, 1959, No. 973, 62 inches, 25 to 55 lb., Recurve, straight limbs that curve at the tips, laminated handle green glass Recurve, \$69.50 Leather wrapped handle Safari, 1959, No. 968, 66 inches 30 to 60 lb. Recurve green glass, leather wrapped laminated handle,(black and light wood) \$ 49.50 Cougar, 1959, no. 962, Single sight window, 64 inches Cougar, 1959, no, 964, dual sight window, 64 inches 30 to 55 lb. tan glass leather wrapped, light colored wood handle, No. 962 \$ 24.95 No. 964 \$ 27.95

Javelin, 1959, No. 966, 66 inches

pistol grip, laminated handle

semi-working Recurve 30 to 60 lb., laminated handle, (brown and white), semi-pistol grip Tan glass \$ 39.50 Colt, 1959, No. 960, 60 inches semi-Recurve 20 to 40 lb., measured at 26 inches red glass straight leather wrapped handle Brown wood handle, has sight window \$ 19.95 **Bushmaster**, 1959, No. 976, 68 inches recurred limbs 30 to 65 lb. leather covered straight handle, laminated wood handle(black and white tan glass Take down slides together at the handle, handle is angled to the side. \$ 59.50 Bobcat, 1959, No. 301, 60 inches Bobcat, 1959, no. 303, 60 inches, the same as the 301 only with slight imperfections 20,25,30,35.40 lb., draw weights measured at 26 inches semi-reflexed limbs, brown glass, black metal handle take-down solid fiberglass bow that slides together at the handle. No. 301 \$ 13.95 No. 303 \$ 9.95

Tiger, No. 701, 1959, 66 inches, 45 to 55 lb.,

Collegian No. 702, 1959 66 inches, 25-30-35-40 lb.,

Collegian No. 703, 1959, 60 inches, 20-25-30-35 lb. Lemonwood bows with glass backing

straight limbs, sight window

leather wrapped straight handle

No 701 \$ 17.95

No 702 \$ 13.95

No. 703 \$ 12.95

These are all wood bows

Deerslayer, 1959, no. 503, 68 inches, 45-50-55 lb.

Sherwood, 1959, No. 501, 66 inches, 30-35-40 lb.

Old Hickory, 1959, No. 500, 60 inches, 20-25-30, Hickory bows, static recurred tips, sight window leather wrapped handle, in-laid hardwood tips.

No. 503 \$ 15.95

No. 501 \$ 11.95

No. 500 \$ 8.95

Strato-Jet, 1959 No. 339,66 inches, 45-50-55 lb., \$ 16.95

Strato-Jet, 1959 No. 337, 66 inches. 30-35-50 lb. \$ 15.95

semi-working Recurve limbs, solid glass bows, plastic handles dual arrow rest

Super-jet, 1959, no. 336, semi-working limbs, right handle sight window, solid fiber glass, plastic handle, 20-25-30-35-40 lb. \$ 12.95

Super-jet, 1959, No. 335, semi-working limbs, dual arrow rest, 20-25-30-35-40 measured at 26 inches, solid fiberglass bow \$ 12.95

power-jet, 1959, No. 334, straight

Mustang, 1960, No. 975, 5' 2"

Extra wide long working recurved limbs

40 to 75 lbs weight range

| Red glass |
|--|
| Full-view sight window, carpeted arrow rest, leather arrow plate, extra wide overdraw and comfortable semi-pistol grip |
| Leather arrow plate and carpeted arrow rest |
| \$? |
| |
| Black Mustang, 1960, 978, 5' 2" |
| Same as 975 except with solid black ebony finish |
| (only offered in 1960) |
| |
| Arabian , 1960, No. 977, 4' 6" |
| weights 40 to 75 lbs |
| duo-flex design with extra wide full working limbs, full view sight window, carpeted arrow rest, extra wide overdraw and pistol grip |
| Multi colored laminated handle |
| Leather arrow plate and carpeted arrow rest |
| White glass |
| \$? |
| |
| Palomino , 1960, No. 970, 5' 8" |
| weights 35 to 65 lbs. |
| Extra wide twist resistant long working limbs |
| Extra high full view sight window |
| Red glass on back, green glass on front |
| Multi-colored hardwood, laminated both transverse and parallel within the handle section |
| Leather arrow plate and carpeted arrow rest |
| Form fitting pistol grip |
| \$? |
| (See image below) |

Palomino, 1960, No. 971, 5' 6", weights 30 to 65 lbs

| Otherwise like 970 |
|---|
| \$? |
| (See image below) |
| Palomino , 1960, No. 973, 5' 2", weights 25 to 55 lbs |
| Otherwise like 970 |
| \$? |
| |
| Blond Palomino , 1960, 969, 5,8" weights 35 to 65 lbs. |
| Same as 970 except solid Blond finish |
| (only offered in 1960) |
| \$? |
| |
| Pinto , 1960, No. 972, 5' 6" |
| Weights 30 to 65 lbs. |
| Extra wide long working recurved limbs |
| White glass |
| Full view sight window |
| Pistol grip |
| Multi-colored hardwood handle |
| Leather arrow plate and carpeted arrow rest |
| (first year for Pinto) |
| \$? |
| |
| |
| |

Javelina, 1960, No. 966, 5' 6"

Weight 30 to 60 lbs

Semi-working recurved limbs

| Full view sight window |
|---|
| Form fitting grip |
| Green glass Natural colored laminated hardwood handle |
| Leather arrow plate and carpeted arrow rest |
| \$ |
| |
| |
| Stallion , 1960, No. 974, 5' 6" |
| Weight 30 to 70 lbs |
| Extra wide long working recurved limbs |
| Extra wide over draw |
| Leather arrow plate and carpeted arrow rest |
| Semi- pistol grip |
| Multi-colored hardwood handle(black and white) |
| \$? |
| |
| |
| Cougar, 1960, No. 962, 5' 4" |
| Weight 30 to 65 Lbs. |
| Semi-reflexed limbs |
| Single sight window(either left or right) |
| Cream colored glass |
| Hardwoods handle(light colored wood) |
| Genuine leather form fitting grip |
| \$? |
| ψ. |
| (See image below) |
| |

| Dual arrow rest(can be shot left or right handed) |
|---|
| Cream colored glass |
| Hardwood handle (light colored wood) |
| Genuine leather form fitting grip |
| \$? |
| |
| |
| Colt , 1960, No. 960, 5' 0" |
| weight 20 to 40 lbs. |
| White glass |
| Semiworking Recurve design |
| Full view sight window |
| Brown and white hardwood laminations in handle |
| \$? |
| |
| Filly , 1960, No. 5' 0", |
| Weights 20, 25,30 lbs at 26" |
| White glass |
| Brown hardwood handle |
| Semi-working Recurve limbs |
| Full view sight window |
| \$? |
| |
| Bobcat Take -down , 1960, No. 301, 5' 0" |
| Weights 20-25-30-35-40 lbs measured at 26 " |
| Either right or left handed |
| Semi-reflexed limbs |
| Handle was metal, had a diamond shape in the center |

Collegian Lemonwood Bow, 1960, No. 702, 5' 6"

Weights 25-30-35-40 lbs.

Straight limb design, Cuban lemonwood backed with fiberglass

Full view sight window

Carpeted arrow rest, leather arrow plate

Leather wrapper grip

\$?

Hickory Bows

Static recurved limbs, reinforced with hardwood center lamination

Bold sculptured overdraw, full view sight window

Genuine leather arrow plate, carpeted arrow rest

Colorful overlaid handle section with spiral wound grip

Deerslayer, 1960, No. 503, 5' 6", weights 45-50-55

\$?

Sherwood, 1960, No. 501, 5' 6", weights 30-35-40

\$?

Old Hickory, 1960, No 500, weights 20-25-30 at 26 inches

Jet fiberglass bows

Made of tough durable fiberglass

Molded plastic handle, semi-working recurved limbs

Available in six models in rainbow colors

Strato-jet, 1960, No. 337, 5'6"

weights 25,30,35,40,50, 55 lbs at 28 inches

Left or right handed

semi-working recurved limbs

\$?

Super-jet, 1960, 336, 5' 0"

Weights 20,25,30, 35, 40 lbs at 26 inches

Right handed sight window

Semi-working limbs

\$?

Super-jet, 1960, No. 335, 5' 0"

Weights 20,25,30,35,40 at 26 inches

Weights 45, 50, 55 at 28 inches

Either right or left handed

Semi-working recurved limbs

\$?

Power-jet, 1960, No. 334, 5' 0"

Weights 20,25,30,35,49, at 26 inches

Either right or left handed

Straight limbs

\$?

Jet, 1960, No. 333, 4' 6"

weights 20,25,30,35,40 lbs at 26 inches

Right handed sight window

Semi-working recurved limbs

\$?

Bushmaster. 1961. No. 976, 66 inch, 30 to 65 pounds

Bushmaster, 1961, No. 979, 69 inch, 39 to 65 pounds

Semi-working Recurve limbs

| green glass |
|--|
| Dark brown hardwood handle |
| Offset handle section, Top limb fit into handle section of bottom limb Comes with water proof Arrobuk bow case |
| Has leather wrapped handle |
| \$? |
| |
| |
| Palomino , 1961, No. 970, 68 inches, 35 to 65 lb. Palomino, 1961, No. 971, 66 inches, 39 to 65 lb. |
| Palomino , 1961, No. 973, 62 inches, 25 to 55 lb. |
| Recurve |
| white glass |
| Pistol grip handle |
| Multi-colored lamination in handle, lamination on face of window |
| \$? |
| |
| Mustang , 1961, No. 975, 64 inches |
| Recurve |
| 49 to 75 pounds |
| Green glass? |
| hardwood in handle, brown handle with deep pistol grip almost a calif. grip Lamination on face of sight window |
| \$? |
| Pinto , 1961, No. 972, 66 inches |
| Recurve |
| 39 to 65 lb. |
| White glass |

Pistol grip, multi-colored hardwoods, Black, yellow, and white laminations; black sight window

\$?

| Javelina , 1961, No. 966, 66 inch |
|---|
| Semi-working recurred limbs |
| 20 to 60 pounds |
| red glass |
| Pistol grip |
| brown and white wood laminations in handle |
| \$? |
| |
| Cougar . 1961, No. 962, 54 inches |
| Semi-working Recurve limbs |
| 30 to 55 lb. |
| white or red depending on weight |
| Cream colored wood in handle |
| \$? |
| |
| Colt , 1961, No. 960, 60 inches |
| Semi-working Recurve limbs |
| 20 to 40 lb. measured at 26 inches Brown and white laminated handle |
| \$? |
| Filly, 1961, No. 959, 60 inches |
| Semi-working Recurve limbs |
| 25 to 39 lb. at 26 inches |
| brown wood handle |
| \$? |
| |
| Bobcat, 1961, No. 60 inches semi-working Recurve |

20.25.30.35.40. lb. weights
Solid fiberglass limbs

Black metal handle Top limb fits into handle of bottom limb \$? **Collegian**, 1961, No. 702, 66 inches, 25,39,35,40 lb. Collegian, 1061, No. 703, 60 inches, 20,25,30.30 lb. Straight limbs dark glass Leather wrapped straight handle, sight window with arrow shelf Select Cuban Lemonwood limbs backed with fiberglass \$? Strato-Jet, 1961, No. 337, 66 inch Recurve 30,35,40,45,50,55 lb. Solid fiberglass molded plastic handle right or left handled \$? Super jet, 1961, No. 336, 60 inches Recurve 30,35,40 at 26 inches

Molded plastic handle

\$?

Molded plastic handle, Right and left handed \$? **Power-jet**, 1961, No. 334, 60 inches Straight limbs Solid fiberglass limbs Molded plastic handle right and left handed #? **Jet**, 1961, No. 333, 54 inches, Recurve 20,25,30,35 lb. at 26 inches Molded plastic handle solid fiberglass limbs \$? Junior-jet, 1961, No. 331, 48 inches Recurve 20 lb. at 22 inches solid fiberglass limbs Molded plastic handle \$?

20,25,30,35,49 lb. at 26 inches; 45,50,55 lb. at 28 inches

Solid fiberglass limbs

Palomino, 1963, No. 970, 5' 8"
Full long working recurved limbs

Weights 35 to 65 Lbs.

White Glass

| Brace height 7 1/2 to 8 inches |
|--|
| Pistol grip |
| Multi-colored hardwoods in handle. Overlays on face of bow |
| Full veiw sight window |
| Epoxy finish, pressure sensitive felt arrow plate |
| \$ 79.50 |
| |
| |
| Palomino , 1963, No. 971, 5' 6" |
| Full long working recurved limbs |
| Weights 30 to 65 Lbs. |
| White Glass |
| Brace height 7 1/2 to 8 inches |
| Pistol grip |
| Multi-colored hardwoods in handle. Overlays on face of bow |
| Full veiw sight window |
| Epoxy finish, pressure sensitive felt arrow plate(white) |
| \$ 79.50 |
| |
| Palomino , 1963, No. 973, 5' 2" |
| Full long working recurved limbs |
| Weights 25 to 55 Lbs. |
| White Glass |
| Brace height 7 to 7 1/2 inches |
| Pistol grip |
| Multi-colored hardwoods in handle. Overlays on face of bow |
| Full veiw sight window |
| Epoxy finish, pressure sensitive felt arrow plate(white) |

| Pinto , 1963, No. 972, 5' 6" |
|---|
| Extra wide long working recurved limbs |
| weights 30 to 65 lbs. |
| White glass |
| Brace height 7 1/2 to 8 inches |
| Pistol grip |
| Selected multi-colored hardwoods in handle |
| Full view sight window |
| Epoxy finish, pressure sensitive felt arrow plate(white) |
| \$ 49.50 |
| |
| Mustang, 1963, No. 975, 5' 4" |
| Duo-flex extra wide long working recurved limbs |
| Weights 40 to 75 lbs. |
| Red glass |
| Brace height 7 to 7 1/2 inch |
| Pistol grip |
| Laminated wood core, made of finish hardwoods. (Brown wood) |
| Full view sight window |
| Felt arrow plate(brown) |
| \$ 59.50 |
| |
| Stallion, 1963, No, 974, 5' 2" |
| Full working recurved limbs |
| Weights 40 to 75 lbs. |
| 7 to 7 1/2 inch |

| Red glass |
|---|
| pistol grip |
| Multi-colored hardwood handle.(Black, white, and brown) |
| \$ 49.50 |
| |
| Javelina , 1963, No. 966, 5' 6" |
| Semi-working recurved limbs |
| Weights 30 to 60 lbs. |
| Red glass |
| Brace height 7 to 7 1/2 inches |
| Form fitting grip |
| Natural colored laminated hardwoods(brown and white) |
| Full view sight window |
| Felt arrow plate(white) |
| \$ 39.50 |
| |
| Cougar, 1963, No. 962, 5' 4" |
| Semi-reflexed limbs |
| weights 30 to 55 lbs. |
| Red glass |
| Brace height 7 to 7 1/2 inches |
| Modified pistol grip |
| Select hardwoods in handle (brown) |
| Full-view sight window |
| Felt arrow plate(brown) |
| \$ 29.50 |

Colt, 1963, No. 960, 5' 0" Weights 20-25-30-35-40 Lbs. at 26 inches Semi-working recurved limbs Red glass Brace height 6 to 7 1/2 inches Laminated natural colored hardwood handle Full view sight window \$ 22.50 Filly, 1963, No. 959, 5' 0" Weights 20-25-30-35 lbs. at 26 inches Semi-working recurved limbs Green glass Brace Height 6 1/2 to 7 1/2 inches Laminated hardwood handle (brown wood) Full view sight window \$ 17.95 Pony,1963, No. 958, 5' 0" Weights 20-25-30-35 lbs at 26 inches Semi-working recurved limbs White glass Brace height 61/2 to 71/2 inches Spiral wound grip has molded plastic arrow rest for right or left hand shooting \$ 14.95

Jet Fiberglas Bows

Solid fiberglass bows, with modded plastic handles

Jet bows Nos. 336, 333, and 331 Feature a sight window center shot.

Bows Nos, 337, 335, 334 have dual arrow rest, can be used by right or left handed shooters.

All are recyrve except No. 334. It has straight limbs

No. 337, 5' 6", weights 30,35,40,45,50,55, lbs

No. 335, 5' 0", weights 20,25,30,35,40,45,55 lbs

No. 336, 5, 0", weights 20,25,30,35,40 lbs

No. 333, 4' 6", weight 25 lbs at 26 inches

No. 331, 4' 0", Weight 20 lbs at 22 inches

No. 334, 5' 0", weights 20.25.30.35.40 lbs

No. 332, 4' 6", weight 25 lbs at 24 inches

No. 330, 4' 0", weight 20 lbs at 22 inches

Sherwood, 1963, No. 501, 5' 6"

Weights 35, 40, 45, 50, 55 lbs.

Hickory recurved limbs with laminated tips

Full view sight window with carpeted arrow rest

Leather spiral wound grip, colorful overlaid handle section

\$ 13.95

Old Hickory, 1963, 5' 0"

Weights 20,25,30, at 26 inches

Hickory recurved limbs with laminated tips

Full view sight window with carpeted arrow rest

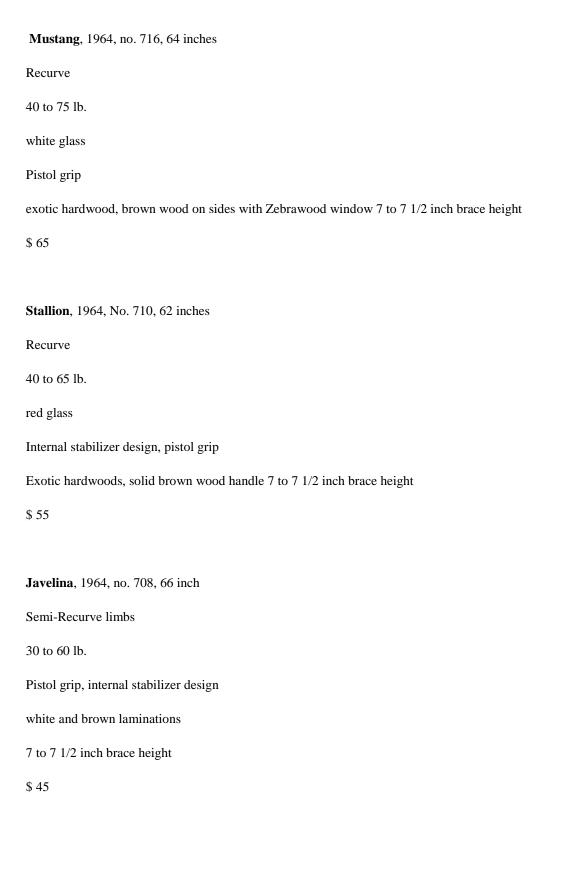
Leather spiral wound grip, colorful overlaid section

\$ 9.95

Junior Hickory Bows, 1963, 4' 6"

Weight 20 lbs at 24 inches

| Recurved hickory limbs with laminated tips |
|---|
| Handle risers of constrasting hardwoods |
| Leather wound grip with plastic arrow rest |
| \$ 3.95 |
| |
| Junior Hickory Bow, 1963, No. 507, 4' 6" |
| Weight 15 lbs at 24 inches |
| Straight hickory limbs |
| Handle riser of constrasting hardwoods |
| Leather wound grip with plastic arrow rest |
| \$2.95 |
| |
| Palomino, 1964, No. 724, 68 inches Palomino, 1964, no. 722, 66 inches |
| Recurve |
| 25 to 55 lb. |
| White glass |
| Laminations on the tip on bottom tip of handle and forward tip of handle exotic hardwoods, brown wood handle with dark wood laminations over-lay on surface of upper and lower limb |
| 7 1/2 to 8 inch brace height |
| \$ 90 |
| - |
| Pinto , 1964, no. 714, 70 inches |
| Pinto , 1964, no. 712, 66 inches |
| Recurve |
| 25 to 55 lb. |
| White glass |
| Pistol grip |
| select hardwoods, Black, orange and white laminations 7 1/2 to 8 inch brace height |



Cougar, 1964, no. 706, 64 inches

Modified recurred limbs

```
30 to 55 lb.
white glass
modified pistol grip
Contrasting hardwoods in handle, brown wood on sides, cream colored wood in center
7 to 7 1/2 inch brace height
$ 30
Colt, 1964, no. 704, 62 inches
20 to 55 lb.
White glass
modified pistol grip
contrasting colored hardwoods in handle, cream colored wood on sides brown wood in center
6 1/2 to 7 1/2 brace height
$30
Filly, 1964, no. 702, 60 inches
Semi-working Recurve
20 to 45 lb.
red glass
semi-pistol grip
alternate colored hardwoods, brown wood with white laminations
6 1/2 to 7 1/2 inch brace height
$ 22.50
Pony, 1964, no. 700, 69 inches
semi-Recurve
```

20 to 50 lb.

red glass
straight leather wrapped handle
alternating colored hardwoods
6 1/2 to 7 1/2 inch brace height

\$ 17.50

Jet, 1964, 337,66 inches

Recurve

30,35,40,45.50,55 lb. weights

solid fiberglass limbs

light blue molded plastic handle

right and left handed

\$ 15.50 (see photo at end of year)

Jet, 1964, no. 336, 60 inches

Recurve

20,25,30,35,40 lb. weights

yellow solid fiberglass limbs

black molded plastic handle

right handed

\$ 12.50

(see photo at end of year)

Jet, 1964, no. 335, 60 inches

Recurve

20,25,30,35,40,45,50,55 lb. weights

light green solid fiberglass limbs

brown handle right and left handed \$ 13.50 (see photo at end of year) **Jet**, 1964, No. 334, 60 inches straight limbs 20,25,30,35,40 lb. weight measured at 26 inches green solid fiberglass limbs green molded plastic handle right and left handed \$ 9.50 (see photo at end of year) Jet, 1964, No. 333, 54 inches Recurve 25 lb. at 24 inches tan solid fiberglass limbs black molded plastic handle Right handed \$ 7.50 (see photo at end of year) **Jet**, 1964, No. 332, 54 inches Recurve 25 lb. at 24 inches yellow solid fiberglass limbs brown molded plastic handle Right and left handed \$ 6 (see photo at end of year)

Jet, 1964, no. 331, 48 inches Recurve 20 lb. at 22 inches

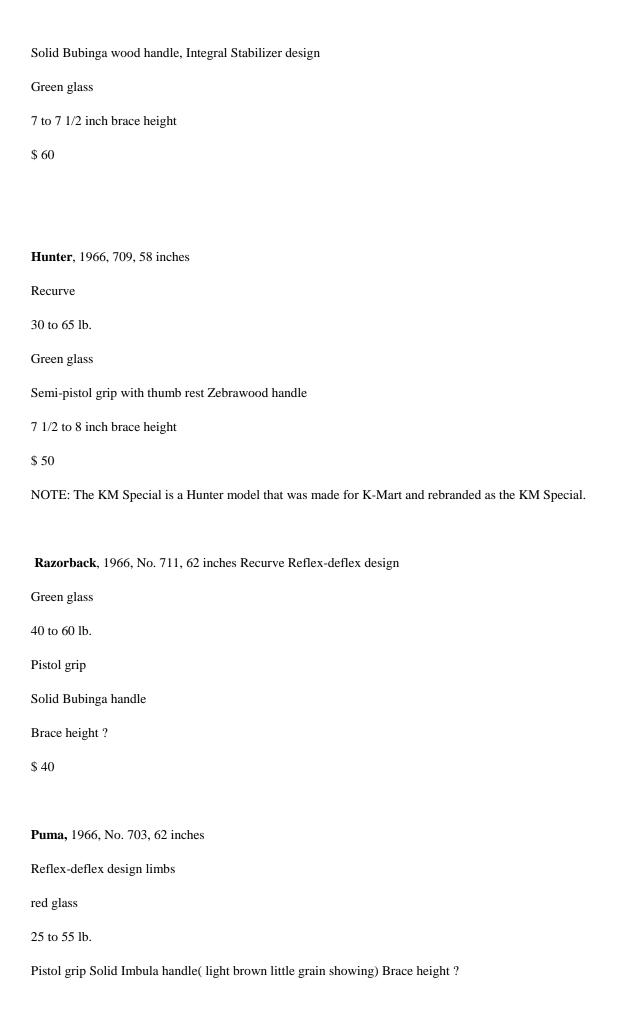
red solid fiberglass limbs light blue molded plastic handle right handed \$ 6.50 (see photo at end of year) Jet, 1964, no. 330, 48 inches Recurve 20 lb. at 22 inches blue solid fiberglass limbs red molded plastic handle right and left handed \$ 5 **Palomino**, 1966, No. 726, 68 inches Palomino, 1966, No. 725, 66 inches Recurve 25 to 55 lb. White glass, Pistol grip with thumb rest Solid Brazilian Rosewood handle with contrasting strips of white holly 5 laminations on back with one going down the length of the window 5 laminations on front on heel of handle 7 1/2 to 8 inch brace height 1/8 inch past center \$ 95

Pinto, 1966, No. 712, 66 inches

Recurve

25 to 55 lb.

| white glass |
|---|
| Pistol grip with thumb rest |
| White Holly, Black Holly, and Cherry laminations. Black center with orange circle on handle |
| 7 1/2 to 8 inch brace height |
| \$ 67.50 |
| |
| Javelina, 1966, No. 708, 66 inches |
| Modified Recurve limbs |
| 30 to 60 lb. |
| White glass up to 40 lb., dark glass over 40 lb. |
| Form fitting handle, with thumb rest, Integral Stabilizer design |
| Solid Olla wood (Heavy dark brown grain) |
| 7 to 7 1/2 inch brace height |
| \$ 50.00 |
| |
| Mustang , 1966, No. 716, 64 inches |
| Extra wide Recurve limbs |
| 40 to 75 lb. |
| Brown glass |
| Pistol grip with thumb rest |
| Freijo handle with Zebrawood beam, Integral Stabilizer Design(Zebrawood on window face) |
| 7 to 7 1/2 inch brace height |
| \$ 75 |
| |
| Stallion , 1966, No. 710, 62 inches |
| Recurve |
| 40 to 65 lb. |
| |



\$ 22.50

Colt, 1966, No. 707, 62 inches Short full working Recurve limbs 20 to 55 lb. White glass up to 40 lb., dark glass over 40 lb. Semi-pistol grip with thumb rest Solid Olla handle(brown wood with light grain) Integral stabilizer design 6 1/2 to 7 1/2 inch brace height \$ 35 Cougar, 1966, No. 706, 64 inches Modified Recurve limbs 30 to 55 lb. white glass to 40 lb., dark glass over 40 lb. Semi-pistol grip with thumb rest Walnut wood handle with White Holly beam. brown side with white wood in center on face of window 7 to 7 1/2 inch window \$ 32.50 **Collegian**, 1966, No. 713, 60 inches Modified Recurve limbs 20 to 40 lb. White glass Solid Imbuia wood handle 6 1/2 to 7 1/2 brace height

| Bronco , 1966, No. 48 inches |
|---|
| Recurve |
| 15,20, and 25 lb. measured at 24 inches |
| Brown glass |
| Semi-pistol grip with thumb rest |
| Assorted exotic hardwoods in handle(brown wood in handle) 6 1/4 to 6 3/4 inch brace height |
| \$ 17.95 |
| |
| Pony , 1966, No. 60 inches |
| Modified-Recurve limbs |
| 20 to 40 lb. |
| White glass |
| Spiral wrapped leather grip, dual arrow rest of molded plastic Walnut and White Holly, can be shot right or left handed |
| \$ 17.50 |
| |
| Fiberglass bow , 1966, No. 337, 66 inches |
| Recurve |
| 30, 35, 40, 45, 50, and 55 lb. |
| Yellow solid fiberglass limbs |
| Right or left handed |
| Brown molded handle with simulated leather wrapped grip, has dual arrow rest |
| \$ 15.50 (photo at end of page) |
| |
| Fiberglass bow , 1966, No. 336, 60 inches |
| Recurve |
| 20, 25, 30, 35 and 40 lb. |
| Yellow solid fiberglass limbs |
| Right or left handed |

Black molded handle with simulated leather wrapped grip, has dual arrow rest \$ 12.50 \$ 5.50 (photo at end of page) Fiberglass bow, 1966, No. 334, 60 inches Straight limbs 20, 25, 30, 35 and 40 lb. Green solid fiberglass limbs Right or left handed Black molded handle with simulated leather wrapped grip, has dual arrow rest \$ 9.50 (photo at end of page) Fiberglass bow, 1966, No. 335, 60 inches Recurve 20, 25, 30, 35, 40, 45, 50 and 55 lb. Yellow solid fiberglass limbs Right or left handed Black molded handle with simulated leather wrapped grip, has dual arrow rest \$ 13.50 (photo at end of page) Fiberglass bow, 1966, No. 333, 54 inches Recurve limbs 25 lb. at 24 inches Red solid fiberglass limbs Right handed Brown molded handle with simulated leather wrapped grip \$ 7.50 as dual arrow rest \$ 9.50 (photo at end of page)

| Fiberglass bow, 1966, No. 332, 54 inches |
|--|
| Recurve limbs |
| 25 lb. at 24 inches |
| Yellow solid fiberglass limbs |
| Right handed and left handed |
| Black molded handle with simulated leather wrapped grip, has dual arrow rest |
| \$ 6.00 (photo at end of page) |
| |
| Fiberglass bow, 1966, No. 331, 54 inches |
| Recurve |
| 25 lb. at 24 inches |
| Yellow solid fiberglass limbs |
| Right handed |
| Black molded handle with simulated leather wrapped grip, has dual arrow rest |
| \$ 6.50 |
| s dual arrow rest |
| \$ 13.50 (photo at end of page) |
| |
| |
| Fiberglass bow, 1966, No. 330, 48 inches |
| Recurve |
| 20 lb. at 22 inches |
| Solid yellow glass limbs |
| Black molded simulated leather wrapped handle with dual arrow rest |
| \$ 5 |

Mercury Hunter, 1969, No. 7348, 60 inches Recurve

| 40 to 65 lb. |
|--|
| Brown Pearsonite glass |
| Pistol grip |
| East India rosewood ,with two built-in mercury recoil cushions |
| 7 1/2 to 8 inch brace height |
| 5 inch sight window |
| comes with tan double padded bow case |
| \$130 |
| |
| BP-H30 , 1969, No. 7348, 60 inches |
| Recurve |
| 40 to 65 lb. |
| Black Pearsonite glass Semi-pistol grip, with thumb rest |
| Freijo wood handle |
| 7 1/2 to 8 1/4 inch brace height |
| 5 1/2 inch sight window |
| \$ 80 |
| |
| Signature TD , 1969, No. 7331, 58 inches |
| Recurve |
| 40 to 65 lb. |
| Black Pearsonite glass |
| Solid imported Bubinga wood handle, with rigid-lock aluminum alloy knuckles 7 1/2 to 8 inch brace height |
| 4 1/2 inch sight window |
| Black vinyl, heavy duty zipper, mole soft protective lining, inside pocket for string and accessories |
| \$ 85 |
| |

| 40 to 65 lb. |
|--|
| Black Pearsonite glass |
| Pistol grip |
| Zebrawood handle, with white glass overlay on back |
| 7 1/2 to 8 1/4 inch brace height |
| 4 inch sight window |
| \$ 65 |
| |
| BP-H70 , 1969, No. 7359, 58 inches |
| Recurve |
| 40 to 65 lb. |
| Brown Pearsonite glass |
| Semi-pistol grip with thumb rest |
| Bubinga and Freijo wood handle brown wood(Freijo) on back 1/3 of handle 7 3/4 to 8 1/2 inch brace height |
| 4 1/2 inch sight window |
| |
| BP-H90 , 1969, No. 7388, 58 inches |
| Recurve |
| 40 to 65 lb. |
| Black Pearsonite glass Semi-pistol grip |
| Bubinga with contrasting laminates. wide light red strip with a small strip |
| on each side though center of handle |
| 7 1/2 to 8 1/2 inch brace height 4 3/4 inch sight window |
| \$ 45 |
| |
| Deerslayer , 1969, No. 7300, 58 inches |
| Recurve 40 to 65 lb. |

Brown Pearsonite glass

| 7 1/2 to 8 1/2 inch brace height |
|---|
| Bubinga wood handle light tan color |
| 4 3/4 inch sight window |
| \$ 40 |
| |
| Bronco , 1969, No. 7010, 48 inches |
| Recurve |
| 20 to 35 lb. |
| Brown Pearsonite glass |
| Semi-pistol grip |
| Select hardwoods in handle dark brown wood |
| 6 1/4 to 7 inch brace height |
| 4 inch sight window |
| \$ 24 |
| |
| Lord Mercury , 1969, No. 7176, 66 inch |
| Lord Mercury , 1969, No. 7177, 70 inch |
| Recurve |
| 25 to 45 lb. |
| White Pearsonite glass |
| Pistol grip with thumb rest |
| East India rosewood with contrasting laminates two thin black strip through c center of bow, two thin strips through handle point of face of bow. Has two Mercury cushioned power recoil and torque absorbers |
| 7 1/2 to 8 1/4 inch brace height |
| 8 inch sight window |
| Double padded vinyl with soft flannel lining, inside sight pocket bow case |
| \$ 195 |

| Lord Sovereign , 1969, No. 7179, 70 inches |
|--|
| Recurve |
| 25 to 45 lb. |
| White Pearsonite glass |
| East India rosewood handle with contesting laminates a single black strip behind arrow rest in handle, a single black strip through handle tips on face of bow |
| 8 to 8 3/4 inch brace height |
| 8 inch sight window |
| \$ 125 |
| |
| Pinto, 1969, no. 7180, 66 inches Recurve |
| 25 to 45 lb. |
| White Pearsonite glass |
| Full pistol grip |
| Dyed Elm and white hardwood laminated handle Black and white laminations |
| 7 1/2 to 8 1/4 inch brace height |
| 6 3/4 inch sight window |
| \$ 90 |
| |
| Javelina , 1969, No. 7060, 66 inches |
| Recurve |
| 25 to 55 lb. |
| White glass to 40 lb., Brown glass over 40 lb. Full pistol grip |
| Solid Bubinga wood handle light brownish yellow with dark brown grain. Has |
| scroll work at top and bottom of handle |
| 7 1/2 to 8 1/4 inch brace height |
| 7 inch sight window |
| \$ 55 |

| Colt , 1969, No. 7070, 62 inches Recurve | |
|---|-----------|
| 20 to 55 lb. | |
| White glass to 40 lb., brown glass over 40 lb. | |
| Semi-pistol grip | |
| Solid Olla wood handle a reddish brown color | |
| 7 1/2 to 8 1/4 inch brace height | |
| 6 1/2 inch sight window | |
| \$ 45 | |
| | |
| Cougar . 1969, No. 7050, 62 inches | |
| Recurve | |
| 25 to 55 lb. | |
| Brown Pearsonite glass | |
| Semi-pistol grip | |
| Solid Bubinga wood handle | |
| 7 1/4 to 8 inch brace height | |
| 6 1/2 inch sight window | |
| \$ 35 | |
| Plain Jane with white arrow in black circle | |
| | |
| Collegian , 1969, No. 7120. 60 inches | |
| Recurve | |
| 20 to 45 lb. | |
| white glass | |
| Solid rock Elm , dyed black laminates cream colored wood with black strip under glass | on handle |
| 6 1/4 to 7 1/2 inch brace height | |
| 5 1/4 inch sight window | |
| \$ 27.50 | |

| Pony , 1969, No. 7020, 60 inches |
|--|
| Semi-Recurve |
| 20 to 40 lb. |
| white glass |
| Delrin arrow rest on both sides of bow nylon peg set in bow on both sides select hardwoods , handle brown wood , no sight window |
| 6 1/2 to 7 1/2 inch brace height |
| \$ 22.50 |
| |
| Hunting Bow , 1969, No. 3360, 52 inches |
| Recurve |
| 40 to 55 lb. |
| Green solid glass limbs |
| Black molded plastic handle with circle and arrow point molded in handle |
| 7 1/2 to 81/2 inch brace height |
| \$ 16.95 |
| |
| Hunting and Field bow, 1969, No. 3350, 60 inches |
| Recurve |
| 20 to 55 lb. |
| yellow solid glass limbs |
| Black molded plastic handle with a circle and arrow point molded in it |
| Right and left handed |
| \$ 14.95 |
| |
| |

| Camp and School bow, 1969, No. 3340, 60 inches |
|--|
| Straight limbs |
| 20, 25, 30, 35, 40 lb. |
| Yellow solid glass limbs |
| Black molded plastic handle with a circle and arrow point molded in it |
| \$ 10.95 |
| |
| Intermediate Bow, 1969, No. 3330, 54 inches |
| Recurve |
| red solid glass limbs |
| 20 lb. at 24 inches |
| right handed |
| \$ 8.95 |
| |
| Junior bow, 1969, No. 3320, 54 inches Recurve |
| 25 lb. at 24 inches |
| Black molded plastic handle with a circle and arrow point molded in it Right and left handed |
| \$ 6.95 |
| |
| Beginner's Bow , 1969, No. 3300. 48 inches |
| Recurve |
| Red solid glass limbs |
| Black molded plastic handle with circle with arrow point molded in it |
| right and left handed |
| 15 lb. at 22 inches |
| \$ 14.95 |
| |

Mercury Marauder TD, 1970, No. 7340, 60 inches

| Recurve |
|--|
| 40 to 55 lb. |
| 7 1/2 to 8 inch brace height |
| Black personite glass |
| East India rosewood handle with a mercury recoil cushions on upper and lower |
| limbs, Pistol grip, rigid-lock aluminum alloy knuckles |
| 5 inch sight window |
| \$ 215 |
| |
| Mercury Hunter , 1970, No. 7346, 60 inches |
| Mercury Hunter Camouflaged. 1970 No. 7905, 60 inches |
| Recurve |
| 40 to 55 lb. |
| 7 1/2 to 8 inch brace height |
| Brown personite glass |
| Pistol grip with two built in mercury recoil cartridges |
| East India rosewood handle |
| 5 inch window height |
| \$ 152 |
| |
| Sierra Stalker hunting bow, 1970, No. 7348. 69 inch |
| Recurve |
| 40 to 55 lb. Black Personite glass |
| Semi-pistol grip Freigo wood handle 7 1/2 to 8 1/4 inch brace height |
| 5 1/2 inch sight window |
| \$95 |

Mercury Marauder TD camouflaged, 1970, No. 7910, 60 inches

Ben Pearson Signature TD, 1970, No. 7331,58 inches Recurve 40 to 55 lb. 7 1/4 to 8 inch brace height Black personite glass Solid imported Bubinga wood handle with rigid-lock knuckle aluminum alloy 4 1/2 inch sight window \$ 93.50 PB-H52, 1970, No. 7329, 52 inches Recurve 40 to 55 lb. 7 1/2 to 8 1/4 inch brace height Black personite glass Solid Zebra wood handle 4 inch sight window \$ 64 The No. 7909 is the same bow just camouflaged Predator, 1970, no. 7359, 58 inches Recurve 40 to 55 lb. draw weight 7 3/4 to 8 1/2 brace height Bubinga and Freijo handle(Dark wood in front lighter wood in back of handle 4 3/4 inch sight window semi-pistol grip Brown personite lass

No 7907 Predator camouflaged, the same bow as the No 7359 except for being painted camouflaged

Gamester, 1970, No. 7388, 56 inches, Recurve pistol grip 40 to 55 lb. Contrasting laminated hardwoods Black personite glass 7 1/2 to 6 1/2 inch brace height 4 1/2 inch sight window brown wood with two thin white strips thru handle \$ 53 **Bronco**, 1970, No. 7010, 48 inches Recurve 20 to 35 lb. measured at 26 inches $6\ 1/2$ to 7 inch brace height semi-pistol grip select imported hardwoods 4 inch sight window Brown personite glass \$27 Lord Mercury, 1970, No. 7176, 66 inches **Lord mercury**, 1970, No. 7177, 70 inches Recurve 30 to 45 lb. 7 1/2 to 8 1/4 inch brace height white glass East India Rosewood with contrasting laminates, built in mercury cushion cartridges 8 inch sight window

Tapped for stabilizer

tips of belly of handle squared off for sight Two thin black strips thru center of handle

two thin strips thru squared off tips, with light divider on each side and between

\$ 210

Competition, 1970, No. 7190, 68 inches Recurve, 30 to 55 lb.

7 1/2 to 8 1/2 brace height

Bubinga and rosewood handle with rigid-lock aluminum alloy knuckles

pistol grip

white glass under 40 lb., black glass over 40 lb.

Handle tapped for stabilizer

Brown wood with a wide black strip down center of handle

\$152

Javelina, 1970, No. 7060, 66 inches Recurve, 30 to 50 lb.

7 1/2 to 8 1/4 inch brace height

white glass under 40 lb., brown glass over 40 lb.

full pistol grip

Bubinga wood handle

7 inch sight window

Light wood almost yellow, there is scroll work at the top and bottom of the handle

\$ 65.50

Colt, 1970, No. 7070, 62 inch Colt camouflaged, 1970,

No. 7902, 52 inches

Full working Recurve

25 to 55 lb.

7 1/2 to 8 1/4 inch brace height

| White glass under 40 lb., Brown glass over 40 lb. |
|---|
| semi-pistol grip |
| 6 1/2 inch sight window |
| Olla wood handle |
| Handle has several pieces of wood glued together to make the handle |
| \$50 |
| |
| Cougar, 1970, No. 7080, 62 inches Cougar camouflaged, 1970, |
| No. 7902, 62 inches |
| Recurve |
| 30 to 55 lb. |
| 7 1/4 to 8 inches brace height |
| Brown glass |
| semi-pistol grip |
| Solid imported hardwoods |
| 6 1/2 inch window |
| Plane Jane cougar |
| \$40 |
| |
| Varsity, 1970, No. 7120, 60 inches |
| 25 to 45 lb. |
| Recurve |
| 6 3/4 to 7 1/2 brace height |
| Pistol grip |
| select imported hardwoods in handle |
| 5 1/4 inch sight window |
| \$ 30 |

| Pony , 1970, No. 7020, 60 inches, semi-Recurve |
|---|
| 20 to 35 lb. |
| 6 3/4 to 7 1/2 inch brace height |
| white glass |
| Delrin arrow rest on both sides of bow |
| Solid imported hardwoods in handle |
| Delrin arrow rest are small plastic pegs stuck in the bow as an arrow rest |
| \$ 26 |
| |
| Maverick, 1970, No. 7196, 48 inches |
| semi-Recurve |
| 15 to 20 lb. |
| Black glass |
| Delrin arrow rests on both sides of bow |
| imported hardwoods in handle |
| Bow can be shot left or fight handed. Delrin arrow rest are plastic pegs in the sides of the bow to act as arrow rest |
| \$ 21 |
| |
| 52" Bow , 1970, No. 3360, 52 inches |
| Recurve |
| 40 to 50 lb. 7 1/2 to 8 1/2 inch brace height |
| green solid glass limbs |
| Molded vinyl handle |
| Turkish style, not the usual Pearson style |
| \$ 19 |
| (See image below) |
| Hunting and field bow, 1970, No. 3350, 60 inches |
| |

Recurve

```
25 to 50 pounds
yellow solid glass limbs
molded black handle, has an arrow(Pearson brand) molded in the handle there
are no simulated ribs on the handle
can be shot left or right handed
$ 16
(See image below)
Camp and school bow, 1970, No. 3340, 50 inches
Straight limbs
20,25,30,35, and 40 weights
Tan solid glass limbs
molded vinyl handles, has a Pearson line arrow molded in handle, there are no simulated ribs in the handle
Can be shot right or left handed
$ 12.50
(See image below)
Intermediate bow, 1970, No. 3330, 54 inches
Recurve
25 pounds measured at 24 inches
red solid glass limbs molded vinyl handle with Pearson brand arrow molded in handle, there are no
ribs molded in handle
20 pounds at 24 inches
$ 8.50
(See image below)
Beginner's bow, 1970, No. 3300, 48 inches
Recurve
15 pound at 22 inches
red solid glass limbs
molded vinyl handle with the Pearson brand arrow molded on the handle, there are no ribs molded in the handle
```

wood in handle?

| Marauder td No. 7460-0, 1973, 60 inches Recurve, |
|--|
| 40 to 55 lb. |
| black glass, |
| Pistol grip rigid lock aluminum alloy knuckles |
| marblewood and Shedua, brown wood on outside black strip in middle |
| 5 1\2 inch sight window. |
| 8 to 9 inch brace height |
| \$? |
| |
| Ambusher, 1972, No. 48 inches |
| Recurve |
| 40 to 55 lb. |
| pistol grip |
| Glass color ? |
| Wood in handle ? |
| 8 3/4 to 9 inch brace height |
| 4 inch sight window |
| \$ 80 |
| |
| Hunter II , 1972, No., 52 inches |
| Recurve |
| 45 or 50 lb. only |
| Glass color ? |

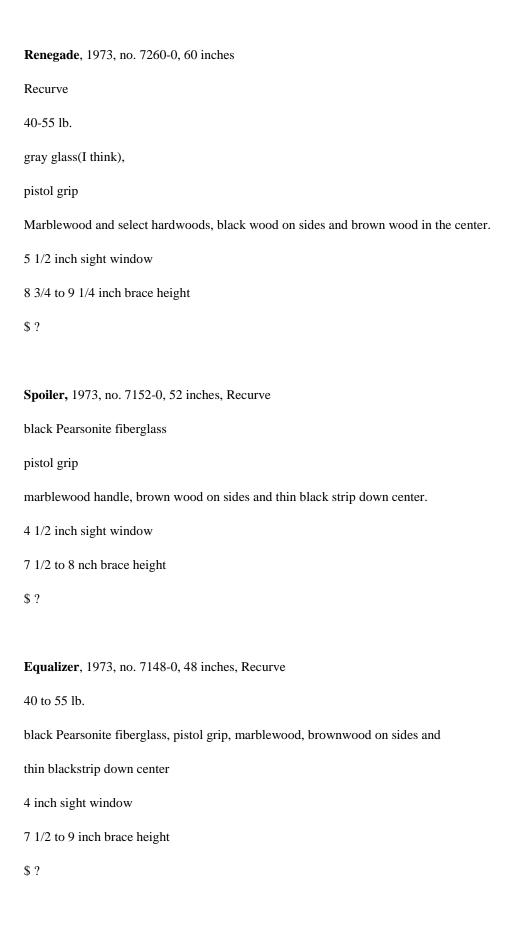
White glass to 40 lb., Brown glass over 40 lb.

semi-pistol grip

Walnut sides with white holly center with white glass

Solid Imbuia handle with brown glass

| H70 Produtor 1072 No. 59 inches |
|--|
| H70 Predator, 1972, No., 58 inches |
| Recurve |
| 40,45,50, and 55 lb. |
| Right hand only |
| Brown fiberglass |
| semi-pistol grip |
| Bubinga and Freijo wood handle |
| \$ 65 |
| |
| Mercury Hunter, 1972, No., 60 inches |
| Recurve |
| 40 to 65 lb. |
| Pistol grip |
| glass color ? |
| East India rosewood, with absorber capsules of mercury built into the handle riser |
| 7 1/2 to 8 inch brace height |
| \$ 160 |
| |
| Sliencer . 1973, no. 7158-0, 58 inches |
| Recurve take-down with rigid- lock aluminum alloy knuckles |
| 40 to 55 lb., |
| black personite fiberglass |
| black marblewood |
| 5 1/2 inch window |
| 7 1/2 to 8 1/2 inch brace height |



Centurion-64, 1973, no. 7164-0, 64 inches, Recurve

25 to 40 lb.

white Gordon bo-tuff fiberglass

Marblewood and Shedua, brownwood on sides and black wood down center, tapped

for stabilizer. drilled for berger button, and cut 3/8 past center

7 1/2 inch sight window

7 1/2 to 7 5/8 brace height

\$?

Centurion-69, 1973, no. 7169-0, 69 inches Recurve

30 to 45 lb.

white Gordon bo-tuff fiberglass

pistol grip

marblewood and Shedua trapped for stabilizer, semi-circles out of back of

handle, drilled for berger button, cut 3/8 past center

7 to 7 5/8 inch brace height

8 inch sight window

\$?

Eliminator, 1973, no. 7166-0, 66 inches Recurve

30 to 45 lb.

white Gordon bow-tuff fiberglass

pistol grip, marblewood and Shedua, tapped for two stabilizers, brownwood on each end of handle

7 inch sight window

7 1/4 to 8 inch brace height

\$?

Gamester, 1973, no. 7388-0, 54 inches, Recurve

40 to 55 lb.

black Pearsonite fiberglass pistol grip

```
select hardwood, solid brown wood
4 3/4 inch sight window
7 1/2 to 8 1/2 inch brace height
$$
Colt, 1973, no. 7070-0, 62 inches
Recurve
30 to 55 lb., 30 and 35 lb. white Pearsonite glass
40 to 55 black Pearsonite glass
semi-pistol grip
select hard woods
6 1/2 inch window
7 1/2 to 8 1/4 inch brace height
colt better bow than cougar this year.
$?
Cougar, 1973, no. 7050-0, 62 inches, Recurve
black Pearsonite glass select hardwood handle, light brown, plain Jane
semi-pistol grip
7 1/4 to 8 inch brace height
6 1/2 sight window
$?
All-American, 1973, 64 inches, Recurve
25 to 40 lb.
7 1/4 to 8 inch brace height
white Pearsonite
select hardwood, cream colored handle semi-pistol grip
```

Bronco, 1973, no. 7010-0, 48 inches

measured at 26 inches, 25 to 35 lb.

Recurve

Personite glass(white I think)

semi-pistol grip

select hardwoods,

cream colored handle

4 inch sight window

6 1/4 to 7 inch brace height.

\$?

Hunting bow, 1973, no. 3360-0, 52 inches, Recurve

40 to 50 lb.

black molded vinyl handle

solid green fiberglass limbs

7 1/2 to 8 1/2 brace height

Handle is smooth, no simulated wrapping

Can be shot right or left handed

\$?

Hunting and Field bow, 1973, no. 3350-0, 60 inches, Recurve

25 to 45 lb.,

green solid fiberglass

left and right hand arrow rest

molded black handle with simulated wrapping,

```
Camp and school bow, 1973, no. 3340-0, 50 inches
20,25,30,35, lb. draw weights
Straight limb bow
left or right handed
handle black with simulated wrapped handle green solid fiberglass limbs
$?
Intermediate bow, 1973, no. 3330-0, 54 inches, Recurve(right handed only),
25 lb.
light brown or tan solid fiberglass
Black molded vinyl with simulated wrapped handle
$?
Junior bow, 1973, no. 3320-0, 54 inches, Recurve
right or left handed
reddish brown solid glass limbs
black molded vinyl simulated wrapped handle
20 lb. at 24 inches,
$?
Beginners bow, 1973, no. 3300-0, 48 inches, Recurve
right or left handed
15 lb. at 22 inches
tan solid glass limbs
black molded vinyl simulated wrapped handle
```

Marauder td No. 7460-0, 1973, 60 inches Recurve,

\$?

40 to 55 lb. black glass, Pistol grip rigid lock aluminum alloy knuckles marblewood and Shedua, brown wood on outside black strip in middle 5 1\2 inch sight window. 8 to 9 inch brace height \$? Marauder td, 1974, No. 7460-0, 60 inches Recurve 40 to 55 lb. Black Gordon bow-tuff glass Pistol grip, Rigid Lock aluminum alloy knuckles Marble wood and Shedua, Brown wood on sides black wood in the center 8 to 9 inch brace height 5 1/2 inch window \$? Silencer, 1974, No. 7158-0, 58 inches Recurve 40 to 55 lb. Black Pearsonite glass limbs Pistol grip, Rigid lock aluminum alloy knuckles Marblewood handle, black colored wood in handle 7 1/2 to 8 1/8 inch brace height 5 1/2 inch window comes with black carrying case

| Renegade, 1974, No. 7260-0, 60 inches |
|--|
| Recurve 40 to 55 lb. |
| Black Pearsonite limbs |
| Pistol grip Marblewood, Black colored wood handle |
| 8 3/4 to 9 1/4 inch brace height |
| 5 1/2 inch window |
| \$? |
| |
| Rouge, 1974, no. 7058-0, 58 inches |
| Recurve |
| 40 to 55 lb. |
| Black Pearsonite glass limbs |
| Pistol grip |
| Marblewood and select hardwoods, Black wood on sides with lightwood in the |
| center |
| 7 1/2 to 8 inch brace height |
| 4 1/2 inch window |
| \$? |
| |
| Spoiler . 1974, No. 7152-0, 52 inches |
| Recurve |
| 40 to 55 lb. |
| Black Pearsonite glass limbs |
| Pistol grip |
| Black Pearsonite glass limbs |
| Marblewood in handle, brown colored wood on sides, thin black strip down |
| center |
| 7 to 8 1/2 inch brace height |

| 4 1/2 inch sight window |
|--|
| \$? |
| |
| Equalizer, 1974, No. 7148-0, 48 inches |
| Recurve |
| Black Pearsonite glass limbs |
| 40 to 55 lb. |
| Pistol grip |
| Marblewood handle, Brown colored wood on sides with thin black wood down center of handle |
| 7 1/2 to 9 inch brace height |
| 4 inch window |
| \$? |
| |
| Centurion , 1974, No, 7169-0, 69 inches, 30 to 45 lb. at 28 inches |
| Centurion, 1974, No, 7164-0, 64 inches, 25 to 40 lb. at 27 inches Recurve |
| White Gordon bo-tuff glass limbs |
| Pistol grip |
| Marblewood and Shedua handle, Brown Shedua on sides with black marblewood |
| down center |
| 7 1/2 to 8 inch brace height |
| 7169-0 8 inch sight window, cut 3/8 inch past center |
| 7163-0 7 1/2 inch sight window, cut 3/8 inch past center Tapped for stabilizer and Berger button |
| Double padded vinyl with soft flannel case |
| \$? |
| |
| |

Eliminator, 1974, No. 7266-0, 66 inches

Recurve

30 to 45 lb. White Gordon Bo-tuff glass limbs Marblewood and Shedua, Shedua wood on sides with black wood down center Pistol grip 7 1/2 to 8 inch brace height 7 inch window tapped for two stabilizers top and bottom of handle \$? Mach One, 1974, No. 7052, 52 inches Recurve 40 to 55 lb. Black Pearsonite glass limbs Pistol grip Marblewood, Black colored wood on sides bright colored red wood down center of handle, bright red tip overlays 8 1/2 to 9 1/2 inch brace height 4 inch window \$? Cougar, 1974, No. 7050-0, 62 inches Recurve 30 to 55 lb. Black Pearsonite glass limbs Semi-pistol drip Select Hardwoods, brown handle 7 1/2 to 8 inch brace weight

6 1/2 inch window

\$?

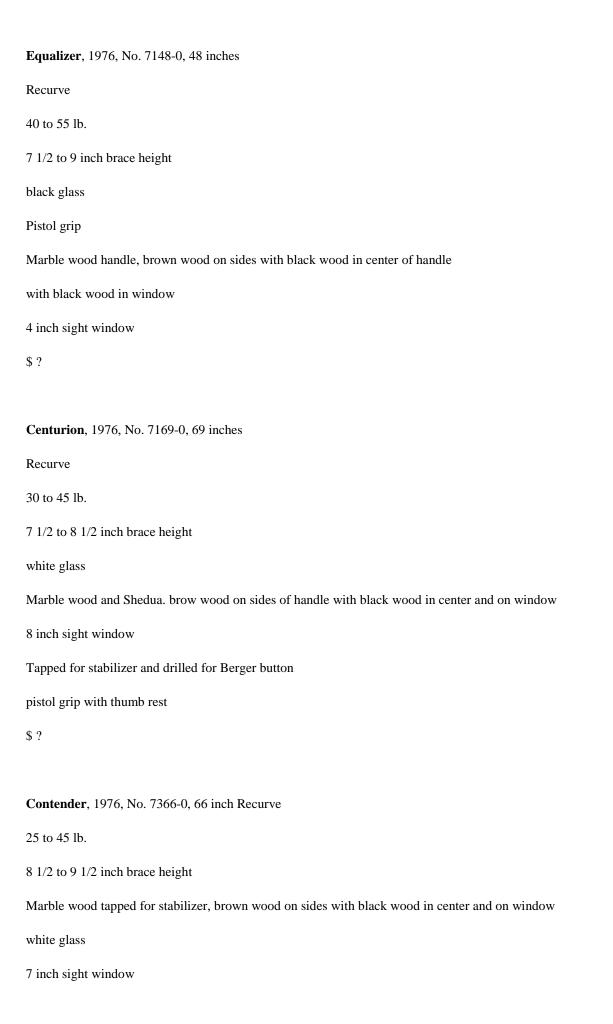
| inches |
|--|
| Recurve |
| 20 to 40 lb. |
| White Pearsonite glass limbs |
| Select hardwood handle. cream colored handle |
| 7 1/2 to 8 inch brace height |
| 5 inch sight windows |
| \$? |
| |
| Bronco , 1974, No, 7010-0, 48 inches |
| Recurve |
| 20 to 35 lb. measured at 27 inches |
| white Pearsonite glass limbs |
| Cream colored wood in handle |
| 6 1/2 to 7 inch brace height |
| 4 inch window |
| \$? |
| |
| Hunting bow , 1974, No. 3360-0, 52 inches |
| Recurve, Turkish style bow |
| 40 to 50 lb. |
| Molded plastic smooth handle black |
| Right or left hand |
| Green solid fiberglass limbs |
| 7 1/2 to 8 1/2 brace height |
| \$? |
| In wolverine No. 3800-3 Hunting set |

| Hunting and Field Bow, 1974, No. 3350-0, 60 inches |
|--|
| Recurve |
| 25 to 50 lb. |
| Solid green fiberglass limbs |
| Black molded simulated wrapped plastic handle |
| Right and left handed |
| \$? |
| In No. 3810-3 Barracuda Hunting set |
| In No. 3820-3 Big Ben Target set |
| |
| Camp and School bow, 1974, No. 3340-0 60 inch |
| Straight limbs |
| 20,25,30,35, draw weights |
| Solid green glass limbs |
| Black molded simulated wrapped plastic handle Right or left handed |
| \$? |
| |
| Intermediate bow, 1974, No. 3330-0, 54 inches |
| 25 lb. at 26 inches |
| Recurve |
| Tan solid fiberglass limbs |
| Black molded plastic handle with simulated wrapped grip |
| Right handed |
| \$? |
| In No. 3830-3 Buccaneer Hunting set |
| In No. 3840-3 li'l Ben Target set |
| |

Beginner's bow, 1974, No. 3300-0, 48 inches

Recurve

| Recurve |
|---|
| 40 to 55 lb. |
| 8 3/4 to 9 1/2 inch brace height |
| Black glass |
| Pistol grip, marble wood (black) |
| 5 1/2 sight window |
| \$? |
| |
| Rogue , 1976, No. 7058-0. 58 inches |
| Recurve |
| 40 to 55 lb. |
| 7 1/2 to 8 inch brace height |
| Black glass |
| marble wood handle, Black on sides with red in center of handle and on |
| window |
| 5 1/2 sight window |
| \$? |
| |
| Spoiler, 1976, no. 7152-0, 52 inches |
| Recurve |
| 40 to 55 lb. |
| 7 to 8 1/2 inch brace height |
| black glass |
| marble wood , brown wood on sides with black wood in the center of the handle and on the window |
| 4 1/2 inch sight window |
| pistol grip |
| \$? |



| Mach one , 1976, No. 7052-0, 52 inches |
|--|
| Recurve |
| 40 to 55 lb. |
| 8 1/2 to 9 1/2 inch brace height |
| Black glass |
| Marble wood black sides with bright red center in handle and on window and limb tips |
| 4 inch sight window |
| \$? |
| |
| Mustang , 1976, N0. 7258-0, 58 inches |
| Recurve |
| 45 and 50 lb. |
| 8 to 8 1/2 inch brace height |
| black glass |
| semi-pistol grip |
| select hard woods, black colored wood in the handle |
| 4 1/2 inch sight window |
| \$? |
| |
| Cougar, 1976, No. 7590-3, 62 inches |
| Recurve |
| 30 to 55 lb. |
| 7 1/4 to 8 inch brace height |
| black personite glass |
| semi-pistol grip |
| select hardwood in handle, brown colored wood |

| 6 1/2 inch sight window |
|---|
| \$? |
| |
| Collegian, 1976, No. 7064-3, 64 inches |
| Recurve |
| 20 to 40 lb. |
| 7 1/2 to 8 inches |
| white glass |
| pistol grip select hard woods, cream colored wood in handle |
| 5 inch sight window |
| \$? |
| |
| Bronco , 1976, no. 7010-0, 49 inches |
| Recurve |
| 25 to 35 lb. right hand measured at 26 inches, 25 lb. left hand measured at 26 inches |
| 6 1/2 to 7 inches brace height |
| whit glass |
| semi-pistol grip select hardwood handle, Cream colored wood handle |
| 4 inch sight window |
| \$? |
| |
| Hunting bow , 1978, No. 3360-0, 52 inches |
| Recurve |
| 40 and 50 lb. weights |
| dark green solid green fiberglass |
| Injection molded vinyl handle black smooth 7 1/2 to 8 1/3 inch brace height |
| Left and right handed |
| \$? (See image below) |

In set No. 3800-3 Wolverine Hunting set

In set No. 3830-2 Buccaneer Hunting set

In set No. 3840-3 Li'l Ben Target set

| Hunting and Field bow, 1978, No. 3350-0, 60 inches |
|---|
| Recurve |
| 25 to 45 lb. |
| Green solid glass limbs |
| Black molded plastic handle with simulated leather wrapped handle |
| \$?(Seeimage below) |
| In set No. 3819-3 Barracuda Hunting set |
| In set No. 3820-3 Big Ben Target set |
| |
| Camp and school bow, 1978, No. 3340-0, 60 inches |
| Straight limbs |
| 29,25,30, and 35 weights |
| Green solid glass limbs |
| Black molded plastic handle with simulated leather wrapped handle Left and right handed |
| \$?(See image below) |
| |
| Intermediate Bow, 1978, 54 inches |
| Semi-Recurve bow |
| 25 lb. at 26 inches |
| Tan solid fiberglass limbs |
| Simulated leather wrapped molded black plastic handle |
| Right handed only |
| \$?(See image below) |

| Junior , 1978, No. 3320-0, 54 inches |
|--|
| Recurve |
| 20 lb. at 24 inches |
| Tan solid fiberglass limbs Black simulated leather wrapped molded plastic handle |
| \$?(See image below) |
| In set No. 3850-3, Li'l Ben 20 Target set |
| |
| Beginners bow , 1978, No. 3300-0, 48 inch |
| Recurve |
| 15 lb. at 22 inches |
| Left and right handed |
| Tan solid fiberglass limbs |
| \$? |
| |
| Collegian . 1979, no. 280-0, 66 inches |
| Recurve |
| 25 to 35 lb. |
| black glass take-down limbs with gray cross strips near the handle |
| gray metal handle |
| 9 inch brace height |
| The only Recurve made in the Pearson line in 1979. There were some solid |
| Fibetrglass bows, but they were only in sets. |
| |
| Collegian , 1980, no. 289-0, 66 inches |
| Recurve td |
| 25 to 35 lb. black glass with glass cross strips nearest the handle |
| Gray metal handle |
| 9 inch brace height |

| Rogue , 1980, 285-0, 62 inches |
|---|
| Recurve |
| 45,50,55 lb. |
| black glass with gray cross strips near the handle |
| gray metal handle |
| \$? |
| |
| Beginner's bow , 1980, 3300-0, 48 inches |
| Recurve |
| 20 lb. at 24 inches |
| molded plastic handle |
| tan solid fiberglass limbs |
| right or left handed |
| \$? |
| |
| Camp and school bow, 1980, no. 3340-0, 60 inches straight limbs |
| 20,25,30,35 lb. |
| molded plastic handle |
| right or left handed |
| green solid fiberglass limbs |
| \$? |
| |
| Hunting and field bow, 1980, no. 3350-0, 60 inches |
| Recurve |
| 25,30,35, and 45 lb. |
| green solid fiberglass limbs |

| molded plastic black handle |
|---|
| right or left handed |
| \$? |
| Pro Staff |
| 5000, 1980, no number, 70 inch |
| Straight limb bow |
| 50,60, and 70 lb.: 75 to 100 lb. on special order |
| Black glass |
| Dyed Elm raiser |
| Leather wrapped straight handle |
| \$ 140 |
| |
| Pro Staff 3000 , 1980, no number, 70 inches |
| Pro Staff 3000 , 1980, No number, 68 inches |
| Pro Staff 3000 , 1980, No number, 66 inches |
| |
| 25,30,35,40,50 lb. |
| Gold handle, 24 inch, Helicoil threaded inserts allow adjustable tiller tapped for stabilizer, counter weights, sights, adjustable arrow pressure point |
| white glass |
| \$ 190 |
| |
| Collegian, 1981, No. 280, 66 inches Recurve Td |
| 25, 30 and 35 lb. |
| Black glass with gray cross strips near the handle |
| Gray metal handle |
| 9 inch brace height |
| Right hand only |

| Recurve TD |
|---|
| 45. 50. and 55 lb. |
| Black glass with gray cross strips near the handle |
| Gray metal handle |
| 9 inch brace height |
| Right hand only |
| \$? |
| |
| Ol' Ben, 1981, No. 5000, 70 inches |
| Straight limbs, long bow |
| 50, 60 and 70 lb. |
| Black glass limbs |
| Dyed Elm handle (brown) |
| 6 1/4 inch brace height |
| \$? |
| |
| Hunting and Field Bow, 1981, No. 3300-0, 60 inches |
| 20,25,30,35,40, and 45 lb. |
| Green solid fiberglass limbs (Turkish style) Black smooth molded plastic handle |
| right and left handed |
| \$? |
| In No. 3899-3, New Big Ben Field set |
| |
| |

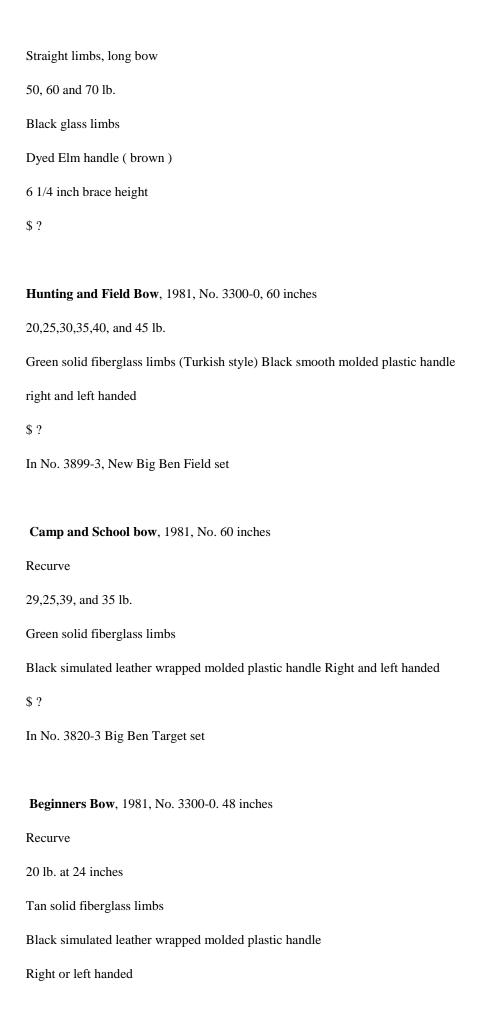
Rouge, 1981, No. 285, 62 inches

| Recurve |
|---|
| 29,25,39, and 35 lb. |
| Green solid fiberglass limbs |
| Black simulated leather wrapped molded plastic handle Right and left handed |
| \$? |
| In No. 3820-3 Big Ben Target set |
| |
| Beginners Bow , 1981, No. 3300-0. 48 inches |
| Recurve |
| 20 lb. at 24 inches |
| Tan solid fiberglass limbs |
| Black simulated leather wrapped molded plastic handle |
| Right or left handed |
| \$? |
| In set No. 3860-3 Lil Ben Target set |
| |
| |
| Collegian, 1981, No. 280, 66 inches Recurve Td |
| 25, 30 and 35 lb. |
| Black glass with gray cross strips near the handle |
| Gray metal handle |
| 9 inch brace height |
| Right hand only |
| \$? |
| Rogue , 1981, No. 285, 62 inches |
| Recurve TD |
| 45. 50. and 55 lb. |

Camp and School bow, 1981, No. 60 inches

| Black glass with gray cross strips near the handle |
|---|
| Gray metal handle |
| 9 inch brace height |
| Right hand only |
| \$? |
| |
| Ol' Ben , 1981, No. 5000, 70 inches |
| Straight limbs, long bow |
| 50, 60 and 70 lb. |
| Black glass limbs |
| Dyed Elm handle (brown) |
| 6 1/4 inch brace height |
| \$? |
| |
| Hunting and Field Bow, 1981, No. 3300-0, 60 inches |
| 20,25,30,35,40, and 45 lb. |
| Green solid fiberglass limbs (Turkish style) Black smooth molded plastic handle |
| right and left handed |
| \$? |
| In No. 3899-3, New Big Ben Field set |
| |
| Camp and School bow, 1981, No. 60 inches |
| Recurve |
| 29,25,39, and 35 lb. |
| Green solid fiberglass limbs |
| Black simulated leather wrapped molded plastic handle Right and left handed |
| |
| \$? |

| Beginners Bow , 1981, No. 3300-0. 48 inches |
|---|
| Recurve |
| 20 lb. at 24 inches |
| Tan solid fiberglass limbs |
| Black simulated leather wrapped molded plastic handle |
| Right or left handed |
| \$? |
| In set No. 3860-3 Lil Ben Target set |
| |
| Collegian, 1981, No. 280, 66 inches Recurve Td |
| 25, 30 and 35 lb. |
| Black glass with gray cross strips near the handle |
| Gray metal handle |
| 9 inch brace height |
| Right hand only |
| \$? |
| |
| Rogue, 1981, No. 285, 62 inches |
| Recurve TD |
| 45. 50. and 55 lb. |
| Black glass with gray cross strips near the handle |
| Gray metal handle |
| 9 inch brace height |
| Right hand only |
| \$? |



In set No. 3860-3 Lil Ben Target set

Hunting and Field Bow, 1983, No. 3340, 60 inches

Straight limbs

25,30,35,40, and 45 lb.

Green solid fiberglass limbs

Black simulated leather wrapped molded plastic handle Either right or left handed

\$?

In set No. 3800-0 Big Ben Field set

Camp and School bow, 1981, No. 3300, 48 inches

Recurve

20 lb. at 24 inches

Green solid fiberglass limbs

Black simulated leather wrapped molded plastic handle

either right or left handed

\$?

In set No. 3860-3, Lil' Ben target set

Hunting and Field Bow, 1983, No. 3340, 60 inches

Straight limbs

25,30,35,40, and 45 lb.

Green solid fiberglass limbs

Black simulated leather wrapped molded plastic handle Either right or left handed

\$?

In set No. 3800-0 Big Ben Field set

| Camp and School bow, 1981, No. 3300, 48 inches |
|---|
| Recurve |
| 20 lb. at 24 inches |
| Green solid fiberglass limbs |
| Black simulated leather wrapped molded plastic handle |
| either right or left handed |
| \$? |
| In set No. 3860-3, Lil' Ben target set |
| |
| Hunting and Field Bow, 1983, No. 3340, 60 inches |
| Straight limbs |
| 25,30,35,40, and 45 lb. |
| Green solid fiberglass limbs |
| Black simulated leather wrapped molded plastic handle Either right or left handed |
| \$? |
| In set No. 3800-0 Big Ben Field set |
| |
| Camp and School bow, 1981, No. 3300, 48 inches |
| Recurve |
| 20 lb. at 24 inches |
| Green solid fiberglass limbs |
| Black simulated leather wrapped molded plastic handle |
| either right or left handed |
| \$? |
| In set No. 3860-3, Lil' Ben target set |
| Mercury Hunter , 1983, No. 7346, 60 inches |
| Recurve |
| 45,59,55,60,65, and 70 lb. |

| Black glass limbs |
|---|
| Hand finished hardwoods, Brown wood handle 7 1/2 to 8 inches brace height |
| 5 inch window |
| Two mercury recoil cartridges |
| \$? |
| Yellow hoof print on limb |
| |
| All American , 1983, No. 7120, 60 inches |
| Recurve |
| 20,25,30,35, and 40 lb. |
| Black Pearsonite glass limbs |
| 6 3/4 to 7 1/2 inch brace height |
| 5 1/4 sight window |
| Select hardwood handle, cream colored wood |
| \$? |
| Yellow hoof print on limbs |
| |
| Cougar, 1983, No 7050, 62 inches |
| Recurve |
| 20,35,40,45,50 and 55 lb. |
| Black glass limbs |
| Semi-pistol grip |
| Select hardwoods, dark brown wood handle 7 1/2 to 8 inch brace height |
| 6 1/2 sight window |
| \$? |
| Yellow Hoof print on limb |
| |

Bronco Ben, 1983, No. 7010, 49 inches

| Recurve |
|--|
| 25, 30, and 35 lb. at 26 inches |
| Black glass limbs |
| Semi-pistol grip |
| Selected hardwood handle Black colored handle 6 1/4 to 7 inch brace height |
| 4 inch sight window |
| \$? |
| Yellow hoof print on limbs |
| |
| Mercury Hunter, 1984, No. 7346, 60 inches |
| Recurve |
| 45,50,55,60,65, and 70 lb. |
| Black glass limbs |
| Hand finished hardwoods with two mercury cushion power capsules brown wood pistol grip |
| 5 inch sight window |
| Yellow hoof print on limb |
| \$? |
| |
| Old Ben Longbow , 1984, No. 5000, 70 inches |
| Straight limbs |
| 45,50,55,60,65, and 70 lb. |
| Black glass limbs |
| Dyed Elm handle dark color |
| \$? |
| |

| All American, 1984, No. 7120, 60 inches Recurve |
|---|
| 20,25,30,35 and 40 |
| Black glass limbs |
| light colored wood in handle |
| 5 1/4 inch sight window |
| \$? |
| Yellow hoof print on limb |
| |
| Cougar, 1984, No. 7050, 62 inches |
| Recurve |
| 39,35,40,45,50, and 55 lb. |
| Black glass limbs |
| Black colored wood in handle |
| 6 1/2 inch sight window |
| \$? |
| Yellow hoof print on limb |
| |
| Bronco , 1984, No. 7010, 48 inches |
| Recurve |
| 25, 30, and 35 lb. |
| Black glass limbs |
| Black colored wood in handle |
| 4 inch sight window |
| \$? |
| Yellow hoof print on limb |
| Camp and School bow, 1986, No. 3340, 60 inches |
| Straight limbs |
| 29,25,30, and 35 lb. |

| Green solid fiberglass limbs |
|---|
| Black simulated leather molded plastic handle |
| Either right or left handed |
| \$? |
| In set No. 3820 Big Ben Target set |
| |
| Hunting and Field Bow, 1986, No. 3350, 60 inches |
| Recurve |
| 25,30,35,40, and 45 lb. |
| Green solid fiberglass limbs |
| Black simulated leather wrapped molded plastic handle Either right or left handed |
| \$? |
| In set No. 3899-3, Bid Ben Field set |
| |
| Beginners Bow, 1986, 48 inches, 20 lb. at 24 inches |
| Beginners Bow, 1986, 54 inches, 29 lb. at 24 inches |
| Tan solid fiberglass limbs |
| Black simulated leather wrapped molded plastic handle Either right or left handed |
| \$? |
| In set 3860-3, |
| |
| Raider , 1987, No. 285, 62 inches |
| Recurve td |
| 50 to 70 lb. |
| Black glass limbs |
| 22 inch magnesium handle black with replaceable grip |
| \$? |

| Legendary Classic, 1987, No. 7325, 60 inches |
|--|
| Recurve td |
| 50 to 70 lb. |
| Black glass in limbs |
| pistol grip |
| Brazilian Rosewood with black ebonite insert down center of handle |
| \$? |
| |
| OL' Ben , 1987. No. 5000. 70 inches |
| Straight limbs long bow |
| 45 to 70 lb. in 5 lb. increments |
| Straight leather wrapped handle |
| Bubinga wood handle |

\$?