Naïve Bayes Classification Method for Wheat Production Analysis

Simrat Kaur Bains¹, Ms Shaveta Kalsi² ¹Student, M-TECH CSE, ²Assistant Professor, CSE ¹²D.A.V. Institute of Engineering & Technology, Jalandhar, Punjab 1440022, India

Abstract- Crop production analysis is one of the applications of prediction analysis. In the existing work, the KNN classifier is applied for the crop prediction in India. To improve accuracy of the existing algorithm the KNN classifier will be replaced with the Naïve Bayes classifier for the wheat production predication. The SVM classifier is also applied for the crop production prediction. The proposed and existing algorithms will be implemented in python and it is expected that accuracy will be improved with reduction in execution time. The performance of SVM, KNN and Naïve Bayes is compared for the wheat production prediction. It is analyzed that Naïve Bayes is the best classifier for the wheat production prediction. The naïve Bayes classifier has maximum accuracy, precision and recall value as compared to SVM, KNN

Keywords- KNN, SVM, Naïve Bayes, Wheat Prediction

I. INTRODUCTION

The most important culture being followed in India since ancient times is agriculture. The crops were cultivated by the people in ancient times within their own land areas such that they could fulfill their own requirements. Thus, cultivation has been followed ever since and all the living beings have been dependent on this culture [1]. Therefore, the natural crops are cultivated and have been used by many creatures such as human beings, animals and birds. The greenish goods produced in the land which have been taken by the creature leads to a healthy and welfare life. Since the invention of new innovative technologies and techniques the agriculture field is slowly degrading. Due to these, abundant invention people are been concentrated on cultivating artificial products that is hybrid products where there leads to an unhealthy life.

Nowadays, modern people don't have awareness about the cultivation of the crops in a right time and at a right place. Because of these cultivating techniques the seasonal climatic conditions are also being changed against the fundamental assets like soil, water and air which lead to insecurity of food. By analyzing all these issues and problems like weather, temperature and several factors, there is no proper solution and technologies to overcome the situation faced by us. In India there are several ways to increase the economical growth in the field of agriculture [2]. There are multiple ways to

increase and improve the crop yield and the quality of the crops. Data mining also useful for predicting the crop yield production.

Generally, data mining is the process of analyzing data from different perspectives and summarizing it into useful information. Data mining software is an analytical tool that allows users to analyze data from many different dimensions or angles, categorize, and summarize the relationships identified. Technically, data mining is the process of finding correlations or patterns among dozens of fields in large relational databases [3]. The patterns, associations, or relationships among all this data can provide information. Information can be converted into knowledge about historical patterns and future trends. For example, summary information about crop production can help the farmers identify the crop losses and prevent it in future. Crop yield prediction is an important agricultural problem. Each and Every farmer is always tries to know, how much yield will get from his expectation. In the past, yield prediction was calculated by analyzing farmer's previous experience on a particular crop. The Agricultural yield is primarily depends on weather conditions, pests and planning of harvest operation. Accurate information about history of crop yield is an important thing for making decisions related to agricultural risk management. This research focuses on evolution of a prediction model which may be used to predict crop yield production.

There are several applications in the field of agriculture. Some of them are listed below.

a. Crop Selection and Crop Yield Prediction

To maximize the crop yield, selection of the appropriate crop that will be sown plays a vital role. It depends on various factors like the type of soil and its composition, climate, geography of the region, crop yield, market prices etc [4]. Techniques like Artificial neural networks, K-nearest neighbors and Decision Trees have carved a niche for themselves in the context of crop selection which is based on various factors. Crop selection based on the effect of natural calamities like famines has been done based on machine learning. The use of artificial neural networks to choose the crops based on soil and climate has been shown by

A UNIT OF I2OR

researchers. A plant nutrient management system has been proposed based on machine learning methods to meet the needs of soil, maintain its fertility levels, and hence improve the crop yield. A crop selection method called CSM has been proposed which helps in crop selection based on its yield prediction and other factors.

b. Weather Forecasting

Indian agriculture mainly relies on seasonal rains for irrigation. Therefore, an accurate forecast of weather can reduce the enormous toil faced by farmers in India including crop selection, watering and harvesting [5]. As the farmers have poor access to the Internet as a result of digital-divide, they have to rely on the little information available regarding weather reports. Up-to-date as well as accurate weather information is still not available as the weather changes dynamically over time. Researchers have been working on improving the accuracy of weather predictions by using a variety of algorithms. Artificial Neural networks have been adopted extensively for this purpose [6]. Likewise, weather prediction based on machine learning technique called Support Vector Machines had been proposed. These algorithms have shown better results over the conventional algorithms.

c. Smart Irrigation System

Farming sector consumes a huge portion of water in India. The levels of ground water are dropping down day-by-day and global warming has resulted in climate changes. The river water for irrigation is a big issue of dispute among many states in India [7]. To combat the scarcity of water, many companies have come up with sensor based technology for smart farming which uses sensors to monitor the water level, nutrient content, weather forecast reports and soil temperature. EDYN Garden sensor is another example [8]. However, the high cost of such devices deters the small land owners and farmers in India to use them. These smart devices are being designed on the principles of machine learning. The nutrient content of soil can also be recorded using the sensors and hence used for supplying fertilizers to the soil using smart irrigation systems. This will also reduce the labor cost in the fields, which is a huge crisis being faced by the Indian farmers these days.

II. LITERATURE SURVEY

Shriya Sahu, et.al (2017) presented a study related to big data in this paper. Agriculture is the main source of human survival in which the crop data analysis is a very important factor to be considered. From the accuracy of agriculture information, the identification of experiences is done with the help of big data in this paper [9]. Thus, a framework is derived for providing large computational challenges within crop analysis by collecting valuable data in effective manner. From the remote

ISSN: 2393-9028 (PRINT) | ISSN: 2348-2281 (ONLINE)

applications, this information is gathered to perform crop analysis. Hadoop framework is used in order to store such huge amount of agricultural data. In order to determine which types of crops are to be planted on the basis of the content of soil, a better prediction mechanism is generated for farmers through which the productivity can be enhanced. In Hadoop framework, the random forest algorithm is integrated along with MapReduce programming model.

Qiben Yan, et.al (2017) proposed a scalable and private continual and private continual geo-distance evaluation system known as SPRIDE such that geographic based services can be provided. In a private as well as continuous manner, the distances amongst sensors and farms are calculated here. Without learning any additional information related to the locations, the distances of servers are determined [10]. The performance of efficient distance evaluations upon the encrypted locations across a sphere by using a homomorphic cryptosystem is the major objective of SPRIDE. Novel and practical enhancements which are dependent on the data segmentation as well as distance prediction techniques are proposed for scaling large user base such that the costs of communication and computation can be minimized. There is real-time private distance evaluation achieved on the large network of farms due to the utilization of SPRIDE such that there is enhancement of up to 17 times of runtime performance in comparison to the existing techniques as per the simulation results.

K. L. Ponce-Guevara, et.al (2017) presented a study related the most important factors such as humidity, soil moisture, carbon dioxide and lighting level, that influence the photosynthesis of plants such that the crop growth in a greenhouse can be affected. There will be rise in presence of nutrients with the establishment of correct values and the quality of fruits will also rise with the help of this approach [11]. For the data analytics, the tools and techniques of big data play very important role. In order to provide decision making within economics and business applications, these two areas have provided great support. With the help of huge data, the pattern recognition is focused on in this approach. There is no specific governance of data analytics through a standard with the help of these tools and techniques. However, a set of algorithms in which the descriptive models can be generated on a set of data such that the information can be classified and predicted is provided here.

Luminto, et.al (2017) proposed a novel multiple linear regression model for predicting the rice cultivation time. Here, for the session 2016-17, the highest Farmer's Exchange Rate at 2 season regions is achieved. The significant variables used here are Average Temperature and Solar Radiation [12]. Only these two variables are utilized here which are not enough for

A UNIT OF I2OR

prediction. Through testing of all variable combinations that cause less RMSE values, the prediction can be made within particular regions. In order to predict the issue that is based on multiple dependent variables, an appropriate method known as multiple linear regression technique is utilized. The implementation of this approach is very easy and in comparison to other machine learning techniques, this technique provides high speed results.

Yolanda. M. et.al (2017) presented a study in which for the various flowering stage of maize, the yield was estimated. Thus, on the basis of observed true field values, higher accuracy was calculated. Around 14% of yield for LAI based prediction model and 97% of accuracy for NDVI based predictive model was estimated [13]. The variation found within the field data collection that occurred at various hours of the day is the major cause of the behavior of LAI based model. The angle of incidence of sun light within the plant canopy is directly affected by it. This thus affects the foliar response value that is measured by the instrument. For estimation of yield and amount of corn being produced, this methodology is utilized in various regions such as State of Mexico. For the implementation of grain imports policies in relevance to domestic demand, the government officers utilize these estimates.

Anshul Garg, et.al (2017) proposed the establishment of relationships amongst fuzzy intervals through the utilization of Frequency based Partitioning which helps in fuzzily of data. By using the Years as well as the values achieved from the Fuzzy Logical Relationships a graph is plotted to perform regression analysis [14]. After the calculation, a final predicted value is achieved here. The regression analysis performs tasks as being a defuzzification technique within this paper. Thus, the proposed approach helps in predicting the values. As per the simulations it is seen that the new methodology is perfect and a high exactitude that has less mean square error as well as average statement error rate is generated here. In order to assess, appraise as well as estimate the rice production, this proposed fuzzy approach is known to be infallible and economical. In order to handle the multidimensional time series data, the planned model is extended for future work. Also, more advanced algorithms are optimized with this proposed approach. Thus, on the data various degrees of Fuzzy Logical Relationship are applied such that high order FLR results can be achieved. Further, a different and more efficient mechanism is to be selected such that the Universe of Discourse can be partitioned in future.

Abishek.B, et.al (2017) presented that it is very difficult to predict the effective rainfall and crop water. There are certain factors such as temperature and humidity that need to be known in order to provide a meticulous and scrupulous

ISSN: 2393-9028 (PRINT) | ISSN: 2348-2281 (ONLINE)

analysis [15]. In order to define the effective amount of rainfall that has been within a designated region in simple manner, several factors such as humidity, groundwater, and temperature have been considered. For predicting the amount of rainfall and predicting the crop water requirements of specific region, this technique has been utilized. For the determination of effective rainfall and crop water requirements within particular region such that the crop yield can be maximized, the proposed approach is applied. Various issues that have come forth during irrigation of crops in a region are also avoided through this approach.

Susanto B. Sulistyo, et.al (2017) proposed a novel approach through which the nutrient content present within wheat leaves is estimated. This novel technique is basically a computational intelligence vision sensing approach [16]. For the normalization of plant images and for the minimization of color variability because of the variation of sunlight intensities a deep sparse extreme learning machines (DSELM) fusion and genetic algorithm (GA) is proposed. Along with committee machine, a number of DSELMs are integrated and GA is utilized for their optimization such that the nitrogen content within the wheat leaves can be estimated. With respect to quality and processing speeds within all the steps, this approach shows enhance results as per the conducted simulations.

III. RESEARCH METHODOLOGY

The prediction analysis is the technique which can predict the future possibilities from the existing data. The prediction analysis techniques are based on the clustering and classification. The base paper modal for the prediction analysis is based on the neural networks.. The clustered data is given as input to the classification algorithm which can divide the dataset into two parts testing and training. The SVM classifier is used to classify the data into certain number of classes. In the k-mean clustering algorithm, the centered points are calculated by taking arithmetic mean of the whole dataset which can reduce accuracy of prediction analysis. When the dataset is complex, it is difficult to establish relationship between the attributes of the dataset. In this research work, the KNN classifier is applied which can classify the wheat production in certain number of classes. The KNN classifier can be replaced with some other classifiers to improve accuracy of classification

Following are the various phases of research process:-

1. Pre-Processing:- The first phase of the research process is the pre-processing in which dataset is loaded which is collected from the UCI repository. The input data is cleaned in this phase means missing values are removed from the dataset

2. Feature Extraction: - In the second phase, the technique of feature extraction will be applied which will establish relation

between every attribute of the data with the target set. When the technique of feature extraction is applied it will be easy to identify importance attributes

3. Classification: - In the last phase, the Naïve Bayes classifier will be applied on the data. The classification results will generate the output of the prediction. A subset of Bayesian decision theory which is growing popularity lately is Naïve Bayes. This algorithm is applied in critical applications since it requires minimal storage and has a fast training process. The objective of this algorithm is to create a rule through which the future objects can be allocated from a set of objects to a class given that the vectors of variables mark out the future objects. There is supervised classification issue found very commonly and several methods have been designed to construct such rules. Any complicated repetitive parameter estimation mechanism is not required in this algorithm which means that huge data sets can apply this algorithm. Even the unskilled users using the classifier technique can understand the classification process since it is easy to be interpreted.

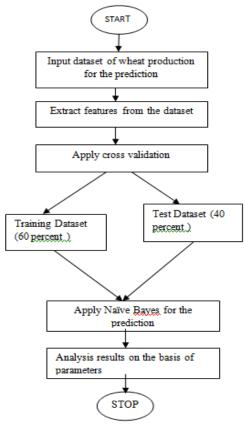


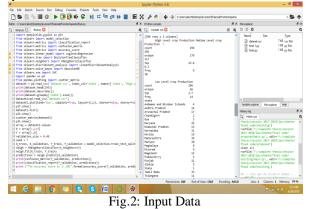
Fig.1: Proposed Methodology

IV. RESULTS AND DISCUSSION

is an interpreted, object-oriented, high-level Python programming language with dynamic semantics. Its high-level

ISSN: 2393-9028 (PRINT) | ISSN: 2348-2281 (ONLINE)

built in data structures, combined with dynamic typing and dynamic binding, make it very attractive for Rapid Application Development, as well as for use as a scripting or glue language to connect existing components together. Python's simple, easy to learn syntax emphasizes readability and therefore reduces the cost of program maintenance. Python supports modules and packages, which encourages program modularity and code reuse. The Python interpreter and the extensive standard library are available in source or binary form without charge for all major platforms, and can be freely distributed.



As shown in figure 2, the dataset of wheat production in India is taken as input which is used for the prediction analysis. The data contains state wise production which is low, medium and

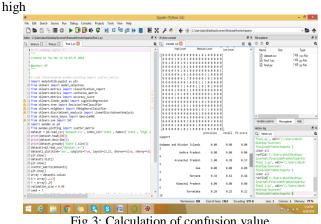


Fig.3: Calculation of confusion value

As shown in figure 3, the Naïve Bayes classifier is applied is applied which can divide whole dataset into training set and test set. The confusion matrix is applied which can classify data statewise

INTERNATIONAL JOURNAL OF RESEARCH IN ELECTRONICS AND COMPUTER ENGINEERING A UNIT OF I2OR 2977 | Page

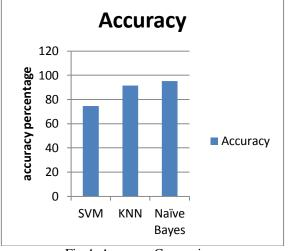


Fig.4: Accuracy Comparison

As shown in figure 4, the accuracy of the three classifiers which are SVM, KNN and Naïve Bayes are compared for the wheat production prediction. It is analyzed that Naïve Bayes classifier has maximum accuracy as compared to other classifiers which are SVM and KNN

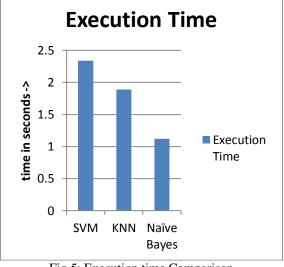


Fig.5: Execution time Comparison

As shown in figure 5, the execution time of KNN classifier is compared with the Naïve Bayes classifier and SVM classifier. It is analyzed that Naïve Bayes has less execution time as compared to KNN and SVM for the wheat prediction.

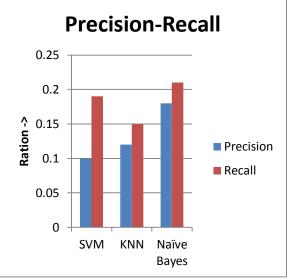


Fig.6: Precision-Recall Comparison

As shown in figure 6, the precision-recall value of three classifiers which are SVM, KNN and Naïve Bayes are compared for the performance analysis. It is analyzed that Naïve Bayes give high value of precision-recall as compared to other classifiers

Table 1: Ferformance Analysis			
Parameter	SVM	KNN	Naïve Bayes
Accuracy	74.58%	91.53%	95.34%
Execution Time	2.4 second	1.8 second	1.1 second
Precision	0.10	0.12	0.18
Recall	0.19	0.15	0.21

Table 1: Performance Analysis

V. CONCLUSION

The relevant information is fetched from rough dataset using data mining technique. The similar and dissimilar data is clustered after calculating a similarity between input dataset. The greenish goods produced in the land which have been taken by the creature leads to a healthy and welfare life. Data mining is the process of analyzing data from different perspectives and summarizing it into useful information. In this work, the Naïve Bayes classifier is applied for the wheat production prediction. The Naïve Bayes classifier is compared with KNN and SVM classifier. The Naïve Bayes give maximum accuracy of 95.34 approx for the wheat production prediction

VI. REFERENCES

- Swain Sunita, Badajena J Chandrakanta and Rout Chinmayee, A Hybrid Approach of Intrusion Detection using ANN and FCM, European Journal of Advances in Engineering and Technology, vol. 3, issue 2, pp. 6-14, 2016.
- [2]. TetianaGladkykh, TarasHnot and VolodymyrSolskyy, Fuzzy Logic Inference for Unsupervised Anomaly Detection, IEEE First International Conference on Data Stream Mining & Processing, vol. 9, issue 4, pp. 42-47, 2016.
- [3]. Mohammed Mahmood Ali, KhajaMoizuddin Mohammed and Lakshmi Rajamani. "Framework for Surveillance of Instant Messages in Instant messengers and Social networking sites using Data Mining and Ontology", IEEE- Students' Technology Symposium, Vol. 11, issue 3, pp. 12-23, 2014.
- [4]. K. Zakir Hussain, M. Durairaj and G. RabialahaniFarzana. "Criminal Behavior Analysis By Using Data Mining Techniques", IEEE-International Conference on Advances in Engineering, Science and Management (ICAESM -2012), Vol. 11, issue 3, pp. 30-31, 2012.
- [5]. Prashant K. Khobragade and Latesh G. Malik, "Data Generation and Analysis for Digital Forensic Application using Data mining", Fourth International Conference on Communication Systems and Network Technologies, Vol. 11, issue 3, pp. 12-23, 2014.
- [6]. SushantBharti, Ashutosh Mishra. "Prediction of Future possible offender's network and role of offender's", Fifth International Conference on Advances in Computing and Communications, Vol. 11, issue 3, pp. 12-23, 2015.
- [7]. Dahlia Asyiqin Ahmad Zainaddin and ZurinaMohdHanapi, Hybrid of Fuzzy Clustering Neural Network over Nsl Dataset for Intrusion Detection System, Journal of Computer Science, Volume 9, No. 3, pp. 12-44, 2013.
- [8]. J.Quentin- Truatvetter, P.Devos, A.Duharnel,R. Beuscan,"Assessing association rules and decision trees on analysis of diabetes data from the DiabCare program in France" stud health technol inform, Vol. 11, issue 3, pp. 12-23, 2011.
- [9]. ShriyaSahu, Meenu Chawla, NilayKhare, "An Efficient Analysis Of Crop Yield Prediction Using Hadoop Framework Based On Random Forest Approach", International Conference on Computing, Communication and Automation (ICCCA2017)
- [10].Qiben Yan, Hao Yang, Mehmet C. Vuran, Suat Irmak, "SPRIDE: Scalable and Private Continual Geo-Distance Evaluation for Precision Agriculture", IEEE Conference on Communications and Network Security (CNS), 2017.
- [11].K. L. Ponce-Guevara, J. A. Palacios-Echeverria, E. Maya-Olalla, H. M. Dom'inguez-Limaico, "GreenFarm-DM: A tool for analyzing vegetable crops data from a greenhouse using data mining techniques (First trial)", IEEE, 2017.
- [12].Luminto, Harlili, "Weather Analysis to Predict Rice Cultivation Time Using Multiple Linear Regression to Escalate Farmer's Exchange Rate", IEEE, 2017.
- [13]. Yolanda. M. Fernandez-Ordoñez, J. Soria-Ruiz, "maize crop yield estimation with remote sensing and empirical models", IEEE, 2017.
- [14]. Anshul Garg, Bindu Garg, A Robust and Novel Regression Based Fuzzy Time Series Algorithm for Prediction of Rice Yield", 2017 International Conference on Intelligent Communication and Computational Techniques (ICCT)

ISSN: 2393-9028 (PRINT) | ISSN: 2348-2281 (ONLINE)

- [15]. Abishek.B, R.Priyatharshini, Akash Eswar M, P.Deepika, "Prediction of Effective Rainfall and Crop Water Needs using Data Mining Techniques", 2017 IEEE International Conference on Technological Innovations in ICT For Agriculture and Rural Development (TIAR 2017).
- [16].Susanto B. Sulistyo, Di Wu, Wai Lok Woo, S. S. Dlay, and Bin Gao, "Computational Deep Intelligence Vision Sensing for Nutrient Content Estimation in Agricultural Automation", IEEE TRANSACTIONS ON AUTOMATION SCIENCE AND ENGINEERING, 2017.