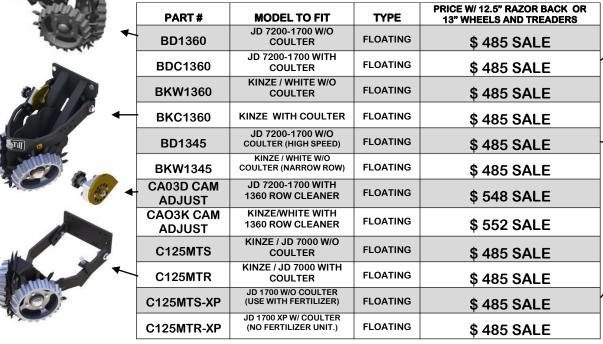
artin-Til MARTIN ROW CLEANERS











- -- Floats along to follow ground contour.
- --Threaded depth adjustment limits down travel while allowing the semi-mounted frame to follow the contour of the land.
- -- Moveable axles with **several** mounting positions (intersect/offset/retracted)
- -- FORGIVENESS in less than desirable planting situations!
- --13" Diameter Wheels.

REPLACEMENT PARTS ON PAGE 9

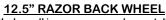






- -Rigidly mounted directly to planter unit face plate
- -Easily adjustable to 1/4" increments with lift assist handle and spring.
- -Movable axles with several mounting positions (intersect, offset, retracted)
- -Toothed steel wheels with diamond shaped points allow plenty of upward adjustment in loosely worked soils.





*Works well in cover crop and cornstalks. Wheels inner lock for better trash movement.







SIDE TREADER WHEEL (USE WITH 12.5" & 13" WHEELS)

13" & 15" STANDARD WHEEL

TWIST LINK DRAG CHAIN KIT

-TO FIT JD/ KINZE/ WHITE PLANTERS -26" CHAIN AND BRACKETS

Independent Research Has Found That In All Tillage
Types There Is A 2 BPA+ Advantage Running A Drag
Chain Behind The Planter Unit With 3-5 Links Dragging.



KIT PRICE-- \$24.95 Per Row Sale 26" CHAIN ONLY-- \$ 15.95 Per Chain Sale



YETTER FERTILIZER UNIT PARTS



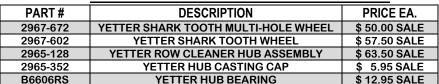
PART#	DESCRIPTION	PRICE
2975-220	17" Liquid Trailing Knife	\$ 44.50 SALE
2975-232	17" Dry Fertilizer Knife	\$ 53.00 SALE
2996-200	20" Liquid Trailing Knife	\$ 54.00 SALE
HYLFCI4	17" Liquid Trailing Knife (LONG WEAR)	\$ 37.50 SALE
HYLFC20	20" Liquid Trailing Knife (LONG WEAR)	\$ 42.50 SALE
2995-131	YETTER SPRING FOR TINE INJECTOR	\$ 26.95 SALE
2995-212	YETTER TINE FOR INJECTOR 17"	\$ 10.95 SALE
KW120	YETTER HUB BEARING KIT	\$ 15.95 SALE







ROW CLEANER PARTS







Smart Clean™ System

See how the new Smart Clean™ System makes manual row cleaner adjustments a thing of the past.









Combining a Bluetooth connection with an easy-to-use smart phone app, our new Smart Clean System allows you to raise and lower your row cleaners by varying the amount of air pressure in the cylinders. A directional control valve lets you select up, down or float without requiring any air lines or manual valves installed in the cab.







CALL FOR CURRENT PRICE!



