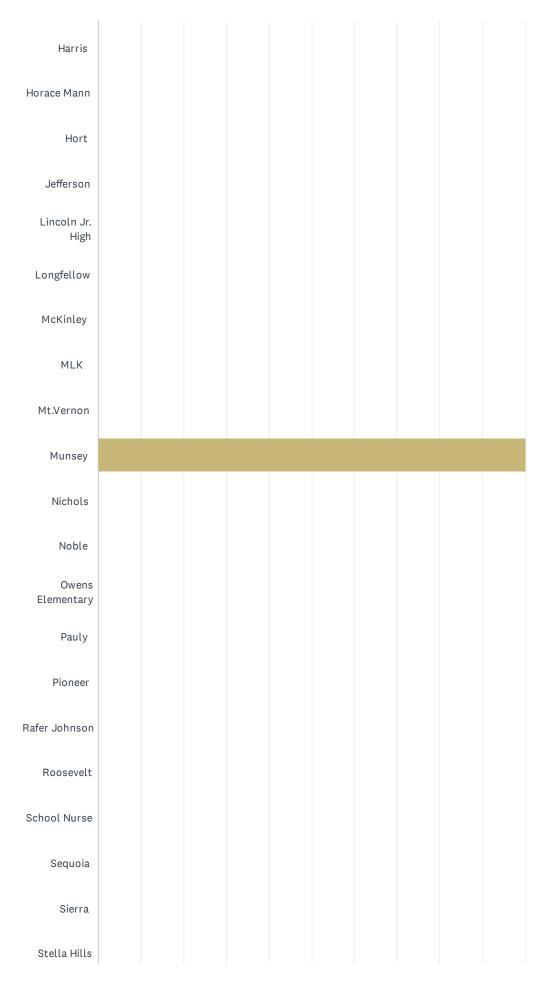
Q1 School Site (If you work at multiple sites choose your home site OR complete a survey for each site at which you spend significant time.)

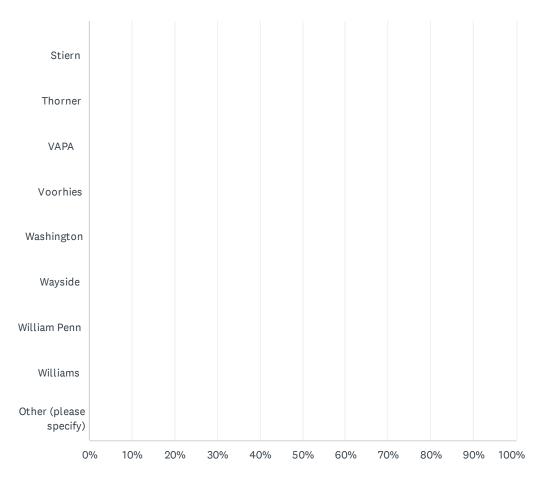
Answered: 13 Skipped: 0

		Answen	50. 15	Skippe	.u. 0		
Casa Loma							
Cato							
Chavez							
Chipman							
College Hts							
Compton							
Curran							
Downtown							
Ed Center/District Office							
Eissler							
Emerson							
Evergreen							
Fletcher							
Frank West							
Franklin							
Fremont							
Garza							
Harding							

2024-2025 BETA Administration/Site Climate Survey







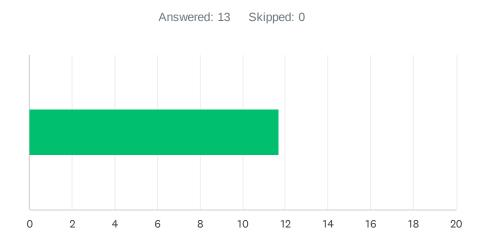
2024-2025 BETA Administration/Site Climate Survey

ANSWER CHOICES	RESPONSES	
Casa Loma	0.00%	0
Cato	0.00%	0
Chavez	0.00%	0
Chipman	0.00%	0
College Hts	0.00%	0
Compton	0.00%	0
Curran	0.00%	0
Downtown	0.00%	0
Ed Center/District Office	0.00%	0
Eissler	0.00%	0
Emerson	0.00%	0
Evergreen	0.00%	0
Fletcher	0.00%	0
Frank West	0.00%	0
Franklin	0.00%	0
Fremont	0.00%	0
Garza	0.00%	0
Harding	0.00%	0
Harris	0.00%	0
Horace Mann	0.00%	0
Hort	0.00%	0
Jefferson	0.00%	0
Lincoln Jr. High	0.00%	0
Longfellow	0.00%	0
McKinley	0.00%	0
MLK	0.00%	0
Mt. Vernon	0.00%	0
Munsey	100.00%	13
Nichols	0.00%	0
Noble	0.00%	0
Owens Elementary	0.00%	0
Pauly	0.00%	0

2024-2025 BETA Administration/Site Climate Survey

Pioneer Rafer Johns	on	0.00%		0
Roosevelt		0.00%		0
School Nurs	e	0.00%		0
Sequoia		0.00%		0
Sierra		0.00%		0
Stella Hills		0.00%		0
Stiern		0.00%		0
Thorner		0.00%		0
VAPA		0.00%		0
Voorhies		0.00%		0
Washington		0.00%		0
Wayside		0.00%		0
William Pen	ı	0.00%		0
Williams		0.00%		0
Other (pleas	e specify)	0.00%		0
Total Respo	ndents: 13			
#	OTHER (PLEASE SPECIFY)		DATE	
	There are no responses.			

Q2 Site administration is sensitive to the needs of students, staff, and the community.



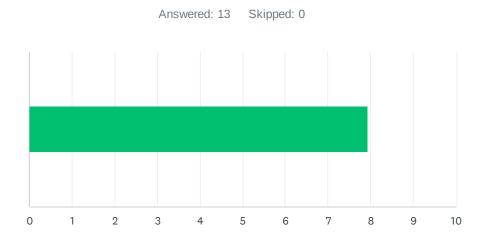
ANSWER C	HOICES	AVERAGE NUMBER		TOTAL NUMBER		RESPONSES	
			12		152		13
Total Respo	ndents: 13						
#						DATE	
1	10						
2	5						
3	9						
4	5						
5	9						
6	10						
7	2						
8	7						
9	8						
10	10						
11	8						
12	61						
13	8						

Q3 Site administration treats staff with respect; you feel like a valued member of a team.



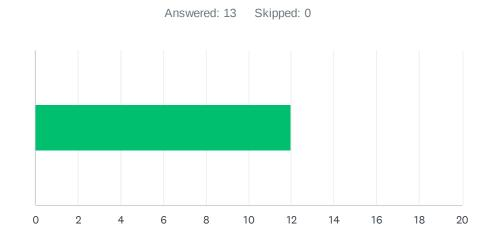
13

Q4 Site administration conducts classroom visits in the least disruptive manner and leaves timely feedback (within 48 hours).



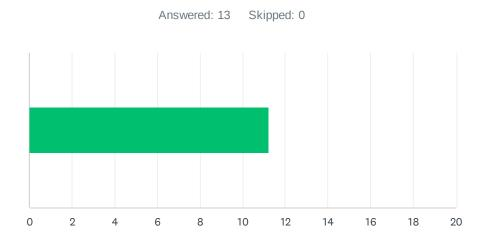
ANSWER C	HOICES	AVERAGE NUMBER	TOTAL NUMBER	RESPONSES
		8		103 13
Total Respor	ndents: 13			
				2.475
#				DATE
1	10			
2	3			
3	10			
4	10			
5	10			
6	7			
7	8			
8	8			
9	8			
10	10			
11	8			
12	3			
13	8			

Q5 Site administration follows the contract and respects personal rights.



ANSWER C	HOICES	AVERAGE NUMBER	TOTAL NUMBER		RESPONSES	
		12		156		13
Total Respo	ndents: 13					
щ					DATE	
# 1	10				DATE	
2	3					
3	10					
4	10					
5	8					
6	6					
7	3					
8	7					
9	10					
10	10					
11	65					
12	5					
13	9					

Q6 Administration utilizes staff according to their job description (ie. Coaches, APL's, Specialists & Staff).



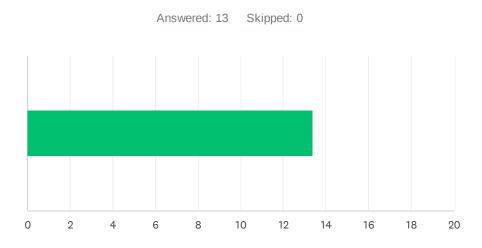
TO	TAL NUMBER	RESPONSES
11	146	13
		DATE

Q7 Administration maintains open communication with staff, parents, and students.



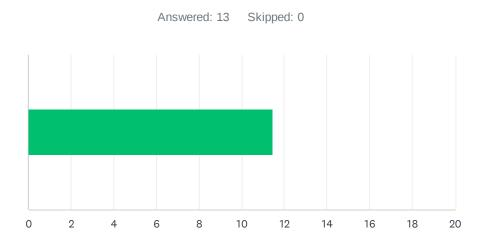
ANSWER C	HOICES	AVERAGE NUMBER	TOTAL NUMBER	RESPONSES
		13	1	64 13
Total Respo	ndents: 13			
#				DATE
1	10			
2	8			
3	8			
4	5			
5	8			
6	10			
7	2			
8	8			
9	9			
10	10			
11	10			
12	67			
13	9			

Q8 Administration supports staff against attacks and criticism from parents.



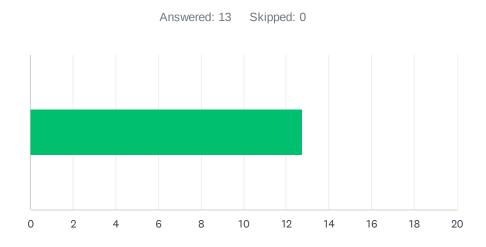
ANSWER C	HOICES	AVERAGE NUMBER	TOTAL NUMBER	RESPONSES
		13	1	74 13
Total Respo	ndents: 13			
#				DATE
1	10			
2	10			
3	9			
4	10			
5	10			
6	10			
7	2			
8	9			
9	8			
10	10			
11	9			
12	68			
13	9			

Q9 Site administration treats all teachers equally; there is no preferential treatment.



ANSWER C	HOICES	AVERAGE NUMBER		TOTAL NUMBER		RESPONSES	
			11		149		13
Total Respo	ndents: 13						
щ						DATE	
#						DATE	
1	10						
2	10						
3	10						
4	1						
5	7						
6	5						
7	1						
8	6						
9	7						
10	10						
11	6						
12	68						
13	8						

Q10 Site administration has been supportive and minimizes additional stress.



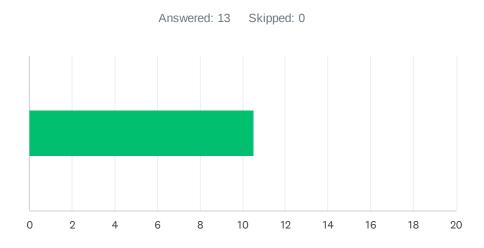
Total Respondents: 13 DATE # DATE 1 10 2 8 3 9 4 1 5 8 6 6 7 2	
# DATE 1 10 2 8 3 9 4 1 5 8 6 6 7 2	13
1 10 2 8 3 9 4 1 5 8 6 6 7 2	
1 10 2 8 3 9 4 1 5 8 6 6 7 2	
2 8 3 9 4 1 5 8 6 6 7 2	
3 9 4 1 5 8 6 6 7 2	
4 1 5 8 6 6 7 2	
5 8 6 6 7 2	
6 6 7 2	
7 2	
8 7	
9 8	
10 10	
11 7	
12 82	
13 8	

Q11 Administration communicates expectations and information in an effective and timely manner.



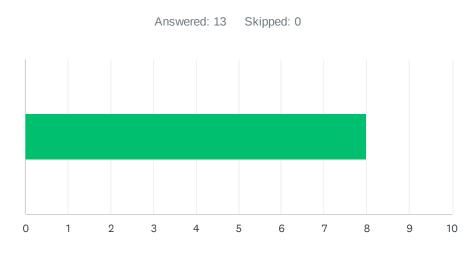
ANSWER C	CHOICES	AVERAGE NUMBER	TOTAL NUMBER		RESPONSES	
		1	2	147		12
Total Respo	ondents: 12					
#					DATE	
1	9					
2	8					
3	9					
4	3					
5	6					
6	5					
7	6					
8	8					
9	10					
10	9					
11	66					
12	8					

Q12 Your site administration ensures positive working conditions at your worksite.



ANSWER C	HOICES	AVERAGE NUMBER		TOTAL NUMBER		RESPONSES	
			11		137		13
Total Respo	ndents: 13						
#						DATE	
1	10						
2	10						
3	8						
4	5						
5	8						
6	7						
7	5						
8	7						
9	9						
10	9						
11	7						
12	44						
13	8						

Q13 Site administration is thoughtful/smart when calling "Inclement Weather" (rainy day, extreme temperatures, too windy, air quality, etc.) schedule.



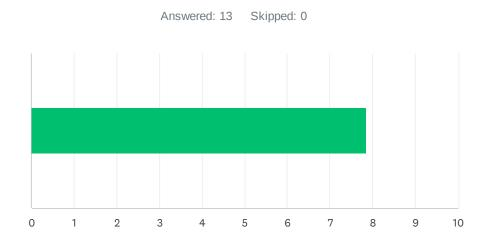
ANSWER C	CHOICES	AVERAGE NUMBER	TOTAL NUMBER		RESPONSES	
			8	104		13
Total Respo	ondents: 13					
#					DATE	
1	10					
2	8					
3	10					
4	1					
5	9					
6	6					
7	5					
8	9					
9	8					
10	7					
11	10					
12	12					
13	9					

Q14 Do you have any comments, thoughts, or concerns about site administration?

Answered: 3 Skipped: 10

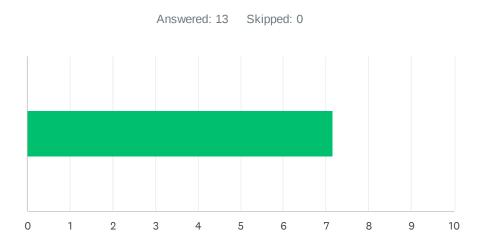
#	RESPONSES	DATE
1	N/A	
2	Administration seems to have favorites on campus and it is very evident whether you are on that list of not. It feels as if something is always being added to our plate and not much is done to help alleviate the stress we already feel.	
3	Site administration places blame on teachers rather than being supportive and addressing situations accordingly and professionally.	

Q15 Site staff is involved in setting school policies and budgetary priorities.



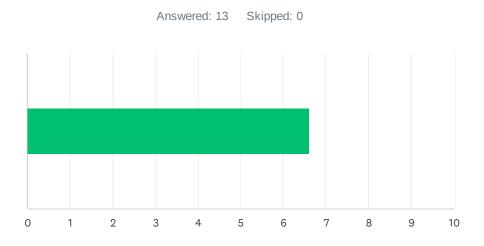
ANSWER C	HOICES	AVERAGE NUMBER	TOTAL NUMBER	RESPONSES
		8		102 13
Total Respo	ndents: 13			
#				DATE
1	10			
2	10			
3	10			
4	5			
5	10			
6	10			
7	5			
8	7			
9	6			
10	9			
11	10			
12	2			
13	8			

Q16 Site meetings are productive and not excessive.



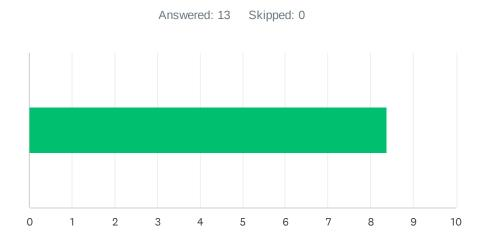
ANSWER C	HOICES	AVERAGE NUMBER	TOTAL NUMBER	RESPONSES
		7	93	13
Total Respo	ndents: 13			
				DATE
#				DATE
1	10			
2	10			
3	8			
4	5			
5	8			
6	7			
7	5			
8	7			
9	7			
10	8			
11	6			
12	3			
13	9			

Q17 Meetings, 504s, and/or IEPs scheduled outside of contractually guaranteed planning/preparation time?



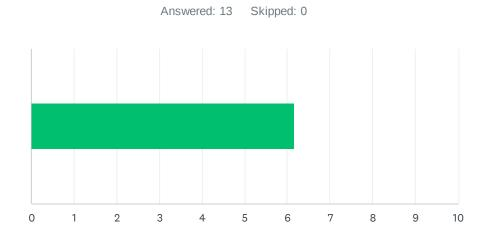
ANSWER C	HOICES	AVERAGE NUMBER	TOTAL NUMBER	RESPONSES
		7	86	13
Total Respor	ndents: 13			
#				DATE
1	10			
2	10			
3	7			
4	5			
5	10			
6	5			
7	5			
8	5			
9	6			
10	9			
11	10			
12	3			
13	1			

Q18 My site receives daily, consecutive, uninterrupted planning/preparation time. (30 minutes / 40 minutes)



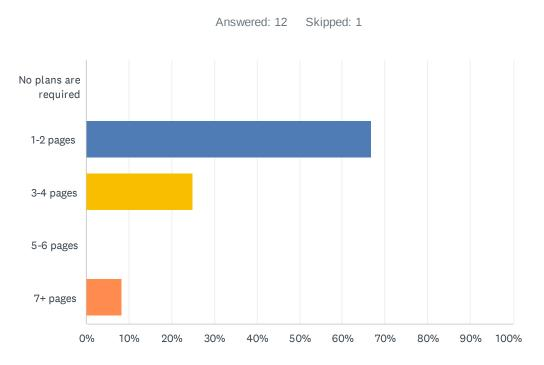
ANSWER CHOICES	AVERAGE NUMBER	TOTAL NUMBER	RESPONSES
	8	109	13
Total Respondents: 13			
#			DATE
1 10			
2 10			
3 10			
4 10			
5 10			
6 10			
7 8			
8 8			
9 2			
10 10			
11 10			
12 2			
13 9			

Q19 Staff is given time (on duty) to input district-required data (i.e., Benchmarks, Dibels, CFAs, Report Cards, etc.).



ANSWER C	HOICES	AVERAGE NUMBER	TOTAL NUMBER	RESPONSES
		6	8	30 13
Total Respor	ndents: 13			
#				DATE
1	9			
2	10			
3	10			
4	1			
5	10			
6	1			
7	8			
8	7			
9	3			
10	10			
11	1			
12	1			
13	9			

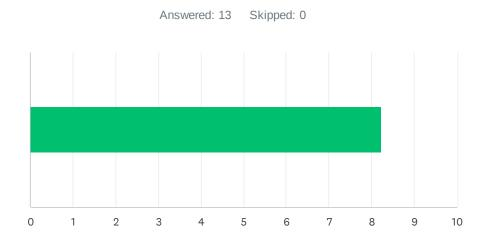
Q20 Teachers are required to submit complete, but not excessively lengthy lesson plans.



ANSWER CHOICES		RESPONSES		
No plans ar	e required	0.00%		0
1-2 pages		66.67%		8
3-4 pages		25.00%		3
5-6 pages		0.00%		0
7+ pages		8.33%		1
TOTAL				12
#	COMMENT		DATE	
1	NI/A			

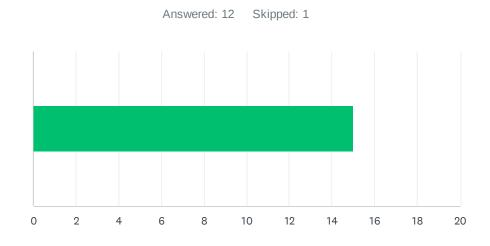
1	N/A	
2	There is not a required number of pages.	
3	NA	

Q21 Staff (teachers and/or coaches) have recess duty.



ANSWER C	HOICES	AVERAGE NUMBER	TOTAL NUMBER	RESPONSES
		8		107 13
Total Respor	ndents: 13			
				D.475
#				DATE
1	10			
2	10			
3	10			
4	10			
5	10			
6	10			
7	10			
8	8			
9	2			
10	5			
11	10			
12	3			
13	9			

Q22 Staff (teachers and/or coaches) have bus (arrival/dismissal) duty.



ANSWER C	HOICES	AVERAGE NUMBER	TOTAL NUMBER	RESPONSES
		15	180	12
Total Respo	ndents: 12			
				B.177
#				DATE
1	10			
2	10			
3	10			
4	10			
5	10			
6	10			
7	1			
8	2			
9	5			
10	10			
11	100			
12	2			

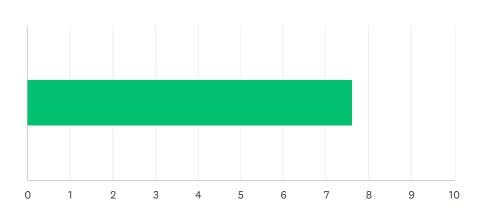
Q23 Do you have any comments, thoughts, or concerns about site operations, duties, and responsibilities?

Answered: 3 Skipped: 10

#	RESPONSES	DATE
1	N/A	
2	Meetings are not usually productive and it feels as if staff requests and needs are not being heard.	
3	n/a	

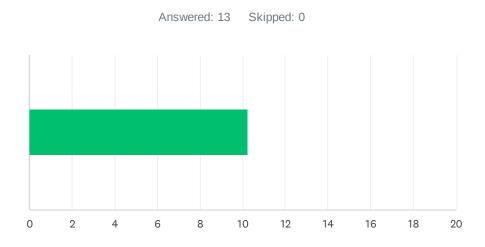
Q24 Staff and students feel safe.

Answered: 13 Skipped: 0



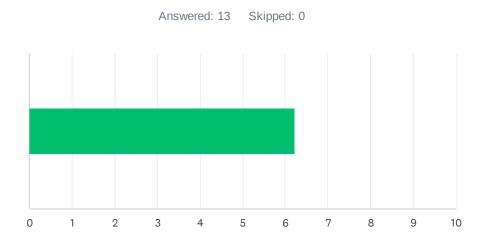
ANSWER C	HOICES	AVERAGE NUMBER	TOTAL NUMBER	RESPONSES
		8	9	9 13
Total Respo	ndents: 13			
				DATE
#	-			DATE
1	5			
2	5			
3	10			
4	10			
5	10			
6	8			
7	10			
8	8			
9	7			
10	8			
11	8			
12	2			
13	8			

Q25 Administration has been helpful and supportive regarding student discipline.



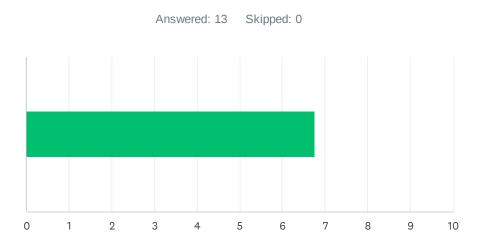
ANSWER C	HOICES	AVERAGE NUMBER	TOTAL NUMBER	RESPONSES
		10	13	3 13
Total Respo	ndents: 13			
				0.475
#				DATE
1	6			
2	2			
3	10			
4	7			
5	10			
6	3			
7	8			
8	8			
9	4			
10	8			
11	10			
12	49			
13	8			

Q26 Teachers have been given or trained to use effective tools to improve behavior.



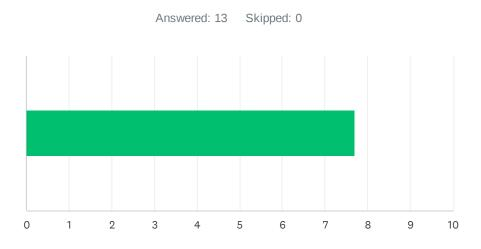
ANSWER CHOICES	AVERAGE NUMBER	TOTAL NUMBER	RESPONSES
	6	81	13
Total Respondents: 13			
#			DATE
1 6			
2 2			
3 10			
4 7			
5 10			
6 2			
7 8			
8 7			
9 4			
10 8			
11 8			
12 1			
13 8			

Q27 Administration supports classroom discipline procedures and follows District discipline guidelines.



ANSWER C	HOICES	AVERAGE NUMBER		TOTAL NUMBER		RESPONSES	
			7		88		13
Total Respo	ondents: 13						
щ.						DATE	
#						DATE	
1	6						
2	3						
3	10						
4	8						
5	8						
6	2						
7	10						
8	8						
9	5						
10	9						
11	8						
12	3						
13	8						

Q28 When ODRs (office disciplinary referrals) are written, the teacher's word is valued and trusted.



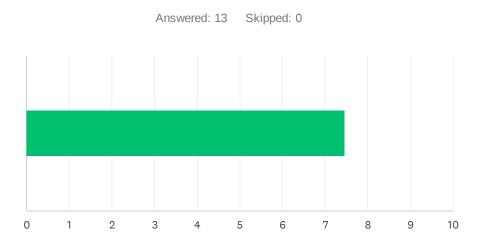
ANSWER O	HOICES	AVERAGE NUMBER		TOTAL NUMBER		RESPONSES	
			8		100		13
Total Respo	ondents: 13						
#						DATE	
						DATE	
1	6						
2	4						
3	10						
4	8						
5	8						
6	8						
7	10						
8	10						
9	6						
10	10						
11	10						
12	2						
13	8						

Q29 My site has a positive atmosphere.

Answered: 13 Skipped: 0

ANSWER C	HOICES	AVERAGE NUMBER	TOTAL NUMBER	RESPONSES
		7	91	13
Total Respo	ndents: 13			
				B 177
#	-			DATE
1	5			
2	4			
3	10			
4	10			
5	10			
6	2			
7	9			
8	8			
9	7			
10	8			
11	7			
12	3			
13	8			

Q30 I would recommend my site to other employees and prospective teachers.



ANSWER CH	HOICES	AVERAGE NUMBER	TOTAL NUMBER	RESPONSES
		7	97	13
Total Respon	ndents: 13			
#				DATE
1	5			
2	4			
3	10			
4	10			
5	10			
6	3			
7	10			
8	10			
9	8			
10	8			
11	9			
12	2			
13	8			

Q31 Do you have any final comments, thoughts, or concerns about PBIS, Discipline, and/or Site Atmosphere?

Answered: 3 Skipped: 10

#	RESPONSES	DATE
1	N/A	
2	Students are not held accountable for their actions and are continued to be rewarded for bad behavior. ALL students should be held accountable and understand right from wrong. Too often, these behavior students control the climate of classrooms because they do not fear any consequences.	
3	I am not sure the extent the admin has when it comes to discipline, but many students are not being held accountable for their behavior.	

Q32 Do you have any overall comments about your site and/or its administration?

Answered: 1 Skipped: 12

#	RESPONSES	DATE
1	N/A	