Design of Efficient MCM Based Filter Using Wallace Multiplier

PRABHAVATHI P¹, SANDEEP CH²

¹PG Scholar, VLSI, Vidya Jyothi Institute Of Technology

²Assistant Professor, Department of ECE, Vidya Jyothi Institute Of Technology

Abstract- Transpose form finite-impulse response (FIR) filters are inherently pipelined and support multiple constant multiplications (MCM) technique that results in significant of computation. However, transpose saving form configuration does not directly support the block processing unlike directform configuration. In this paper, we explore the possibility of realization of block FIR filter in transpose form configuration for area-delay efficient realization of large order FIR filters for both fixed and reconfigurable applications. Based on a detailed computational analysis of transpose form configuration of FIR filter, we have derived a flow graph for transpose form block FIR filter with optimized register complexity. A generalized block formulation is presented for transpose form FIR filter. We have derived a general multiplier-based architecture for the proposed transpose form block filter for reconfigurable applications. A low-complexity design using the MCM scheme is also presented for the block implementation of fixed FIR filters.

Keywords- Fir, Wallace, Booth, Carry Save, Carry Skip

I. INTRODUCTION

FINITE-IMPULSE response (FIR) advanced channel is broadly utilized in a few computerized flag handling applications, for example, discourse preparing, noisy speaker leveling, reverberate scratch-off, versatile clamor scratch-off, different correspondence applications, including and programming characterized radio (SDR) et cetera [1]. A significant number of these applications require FIR channels of vast request to meet the stringent recurrence details [2]-[4]. All the time these channels need to help high inspecting rate for fast computerized correspondence [5]. The quantity of duplications and augmentations required for each channel yield, be that as it may, increments directly with the channel arrange. Since there is no excess calculation accessible in the FIR channel calculation, ongoing execution of an extensive request FIR channel in an asset obliged condition is a testing undertaking. Channel coefficients all the time stay steady and known from the earlier in flag preparing applications. This component has been used to lessen the multifaceted nature of acknowledgment of augmentations. A few plans have been proposed by different specialists for effective acknowledgment of FIR channels (having settled coefficients) utilizing circulated math [18] and various steady augmentation techniques [7], [11]– [13]. DA-based structures utilize query tables to store precomputed results to diminish the computational unpredictability. The MCM strategy then again diminishes the quantity of increases required for the acknowledgment of duplications by regular sub articulation sharing, when a given info is increased with an arrangement of constants. The MCM plot is more viable, when a typical operand is increased with more number of constants. Accordingly, the MCM plot is reasonable for the execution of huge request FIR channels with settled coefficients. However, MCM squares can be shaped just in the transpose frame design of FIR channels.

II. PROPOSED METHOD

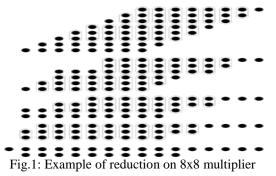
A. Implementation of Wallace Tree Multiplier

Wallace Trees are combinatorial logic circuits used to multiply binary integers. Developed utilizing full adders and half adders, they are a quick, effective technique to actualize increase. Since these adders don't proliferate convey values between bits, they are quicker than parallel adders and can deliver augmentation items quicker than other duplication equipment. Whole number augmentation can be performed utilizing any of a few techniques. The conventional move include approach and ROM query tables are two techniques used to actualize duplication, however every ha its disadvantages. The time expected to figure items utilizing the move include strategy increments straightly as the quantity of bits in the operands increments, and the measure of the query ROM increments exponentially with increments in the extent of the operands.

The advantage of the Wallace tree is that there are just O (log n) decrease layers, and each layer has O (1) proliferation delay. As making the halfway items is O (1) and the last expansion is O (log n), the duplication is just O (log n), very little slower than expansion (be that as it may, considerably more costly in the entryway tally). Gullibly including incomplete items with normal adders would require O (log2 n)time. From an unpredictability theoretic viewpoint, the Wallace tree calculation places augmentation in the class NC. The figure underneath shows how a Wallace Tree Multiplier can be acknowledged for the 8-bit i.e. a 8x8 multiplier.

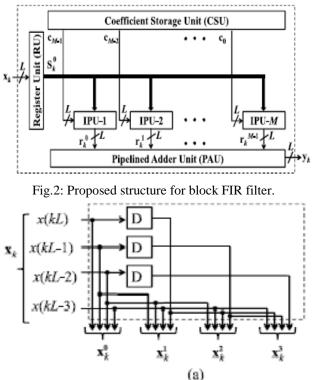
ISSN: 2393-9028 (PRINT) | ISSN: 2348-2281 (ONLINE)





III. MCM BASED FILTER

The proposed structure for square FIR channel is [based on the repeat connection of (12)] appeared in Fig. 2 for the square size L = 4. It comprises of one coefficient selection unit (CSU), one register unit (RU), *M* number of innerproduct units (IPUs), and one pipeline adder unit (PAU).. The CSU stores coefficients of the considerable number of channels to be utilized for the reconfigurable application. It is actualized utilizing N ROM LUTs, to such an extent that channel coefficients of a specific direct channel are acquired in one clock cycle, where N is the channel length. The RU [shown in Fig. 7(a)] gets xk amid the kth cycle and creates L lines of S0k in parallel. L lines of S0kare transmitted to M IPUs of the proposed structure. TheM IPUs likewise get M short-weight vectors from the CSU



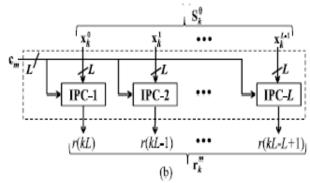
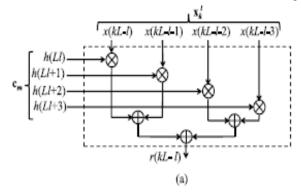


Fig.3: (a) Internal structure of RU for block size L = 4. (b) Structure of (m + 1)th IPU.

with the end goal that amid the kth cycle, the (m + 1)th IPU gets the weight vector cM-m-1 from the CSU and L lines of S0k frame the RU. Each IPU performs lattice vector result of S0k with the short-weight vector cm, and figures a square of L incomplete channel yields (rm k). In this manner, each IPU performs L inward item calculations of L lines of S0k with a typical weight vector cm. The structure of the (m+1)th IPU is appeared in Fig. 3(a). It comprises of L number of L-point internal item cells (IPCs). The (l+1)th IPC gets the (l+1)th column of S0k and the coefficient vector cm, and registers an incomplete consequence of internal item r (kL –l), for $0 \le l \le$ L - 1. Interior structure of (1 + 1)th IPC for L = 4 is appeared in Fig. 3(a). All the M IPUs work in parallel and create M squares of result (rm k). These fractional inward items are included the PAU [shown in Fig. 3(b)] to get a square of L channel yields. In each cycle, the proposed structure gets a square of L information sources and creates a square of L channel yields, where the span of each cycle is T = TM + TA+ TFA log2 L, TM is one multiplier delay, TA is one adder deferral, and TFA is one full-adder delay.

A. MCM-Based Implementation of Fixed-Coefficient FIR Filter

The induction of MCM units for transpose shape squares FIR channel, and the plan of proposed structure for settled channels. For settled coefficient execution, the CSU of Fig. 4



INTERNATIONAL JOURNAL OF RESEARCH IN ELECTRONICS AND COMPUTER ENGINEERING

A UNIT OF I2OR

IJRECE Vol. 6 ISSUE 4 (OCTOBER- DECEMBER 2018)

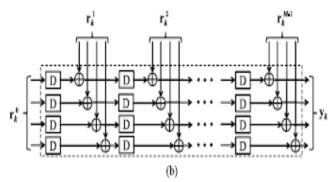


Fig.4: (a) Internal structure of (l + 1)th IPC for L = 4. (b) Structure of PAU for block size L = 4.

is never again required, since the structure is to be customized for just a single given channel. So also, IPUs are not required. The augmentations are required to be mapped to the MCM units for a low-multifaceted nature acknowledgment. In the accompanying, we demonstrate that the proposed plan for MCM-based usage of square FIR channel makes utilization of the symmetry in information framework S0k to perform even and vertical regular sub expression disposal [17] and to limit the quantity of move include activities in the MCM squares.

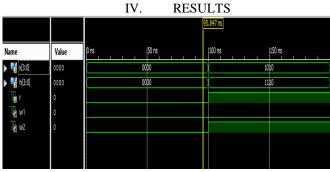


Fig.5: Inner Product Cell results

					172.524 ns
Name	Value	50 ns	100 ns	150 ns	p
🕨 😽 y(3:0)	0100	000	0000	X	(100
🕨 😽 r0[3:0]	1010	0000	10	10	
🕨 😽 r1(3:0)	0100	0000	01	00	
▶ 😽 r2[3:0]	1110	0000	11	10	
) r3[3:0] 🔰	1010	0000	10	10	
🗓 dk	1				
1b rst	0				

Fig.6: Parallel adder unit results

ISSN: 2393-9028 (PRINT) | ISSN: 2348-2281 (ONLINE)

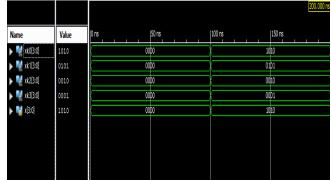


Fig.7: Register unit results

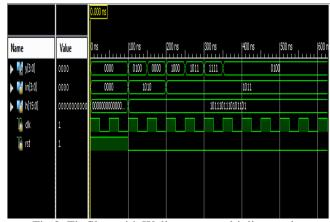
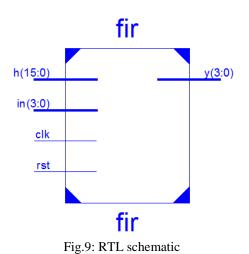
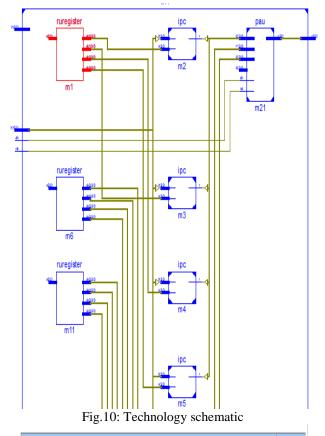


Fig.8: Fir filter with Wallace tree multiplier results





Device Utilization Summary (estimated values)					
Logic Utilization	Used	Available	Utilization		
Number of Slice Registers	12	607200		0%	
Number of Sice LUTs	18	303600		0%	
Number of fully used LUT-FF pairs	9	21		42%	
Number of bonded IOBs	18	700		2%	
Number of BUFG/BUFGCTRLs	1	32		3%	

Fig.11: design summary

V. CONCLUSION

In this paper, we have explored the possibility of realization of block FIR filters in transpose form configuration for areadelay efficient realization of both fixed and reconfigurable applications. A generalized block formulation is presented for transpose form block FIR filter, and based on that we have derived transpose form block filter for reconfigurable applications. We have presented a scheme to identify the MCM blocks for horizontal and vertical subexpression elimination in the proposed block FIR filter for fixed coefficients to reduce the computational complexity. Performance comparison shows that the proposed structure involves significantly less ADP and less EPS than the existing

ISSN: 2393-9028 (PRINT) | ISSN: 2348-2281 (ONLINE)

VI.

block direct-form structure for medium or large filter lengths while for the short-length filters, the existing block direct-form structure has less ADP and less EPS than the proposed structure.

REFERENCES

- [1]. Yu Pan and Pramod Kumar Meher, Senior Member, IEEE, "Bit-Level Optimization of Adder-Trees for Multiple Constant Multiplications for Efficient FIR Filter Implementation," Transactions On Circuits And Systems—I: Regular Papers, Vol. 61, No. 2, February 2014.
- [2]. D. R. Bull and D. H. Horrocks, "Crude administrator computerized channel," IEEE Proceedings-G, vol. 138, no. 3, pp. 401–412, Jun. 1991.
- [3]. A. G. Dempster and M. D. Macleod, "Utilization of least snake multiplier hinders in FIR advanced channels," IEEE Trans. Circuits Syst. II, Analod Digit. Flag Process., vol. 42, no. 9, pp. 569–577, 1995.
- [4]. S. D. S. M. Mehendale and G. Venkatesh, "Union of multiplierless FIR channels with least number of increments," in Proc. IEEE ICCAD,1995.
- [5]. I. C. Stop and H. J. Kang, "Computerized channel blend dependent on negligible marked digit portrayal," in Proc. Structure Autom. Conf. (DAC),2001.
- [6]. Y. Voronenko and M. Püschel, "Multiplierless different steady augmentation," ACM Trans. Calculations, vol. 3, no. 2, 2007.
- [7]. P. K. Meher and Y. Skillet, "Mcm-based usage of square fir channels for rapid and low-control applications," in Proc. VLSI and System-on-Chip (VLSI-SoC), 2011 IEEE/IFIP nineteenth Int. Conf., Oct.2011, pp. 118–121.
- [8]. L. Aksoy, C. Lazzari, E. Costa, P. Flores, and J. Monteiro, "Structure of digit-sequential FIR channels: Algorithms, models, and a CAD apparatus," IEEE Trans. Large Scale Integration (VLSI) Syst., vol. 21, no. 3,pp. 498–511, Mar. 2013.
- [9]. M. B. Gately, M. B. Yeary, and C. Y. Tang, "Different genuine steady duplication with enhanced cost model and voracious and ideal quests," in Proc. IEEE ISCAS, May 2012, pp. 588–591.
- [10].M. Kumm, P. Zipf, M. Faust, and C.- H. Chang, "Pipelined snake diagram advancement for rapid various steady increase," in Proc.IEEE ISCAS, May 2012, pp. 49– 52.
- [11].R. Hartley and A. Casavant, "Tree-stature minimization in pipelined models," in Proc. IEEE ICCAD, Nov. 1989.