MARTIN F-CRUSHER CLOSING WHEELS

F CRUSHER DUAL

BOLT ON CLOSING WHEEL (GREASABLE HUB)

\$ 185 SALE "WHILE STOCK LAST"

Lightweight (9.5lbs) cast fCrusher Closing Wheel. Tapered tooth design allows firming on one side and crumbling on the other.

Drafted tooth keeps its entire foot print on the ground. No more wearing one side of plastic until it has to be flipped. Long life ductile cast iron will run for years and years.

Heavy Duty with 6 lip seal design out lasts competitive products by years.

GREAT FOR COVER CROP PLANTING!





MARTIN SPADING WHEELS



The Spading-Closing Wheel moves soil toward the seed at planting depth, while lifting and fracturing the surface layer to achieve compaction-free closing of the seed trench in wet, hard or sod conditions. With soil firmed around the seed from each side and the surface layer loosened, crops emerge sooner and planting can be done at the proper depth, even in wetter conditions, without fear of crushing the soil above the seed which would prevent emergence.



	PART #	DIAMETER	APPLICATION	PRICE EA.
Ī	SCW1341	13" PAIR	7000 JD/ EARLY KINZE	\$ 350 SALE
	SCW1343	13" PAIR	7200 JD	\$ 319 SALE
1	SCW1344	13" PAIR	1700 JD/ WHITE/ KZ/ GP	\$ 340 SALE
	SCW1344D	13" DIMPLE	PAIR JD/ WHITE/ KZ/ GP	\$ 290 SALE
	SCW1444C	14" PAIR	CUPPED SPIKE PAIR	\$ 343 SALE
Ī	SCW1541	15" SINGLE	7000 JD/ EARLY KINZE	\$ 188 SALE
	SCW1543	15" SINGLE	7200 JD	\$ 170 SALE
	SCW1544	15" SINGLE	1700 JD/ WHITE/ KZ/ GP	\$ 170 SALE
	SCW51	13" PAIR	WHITE 5100	\$ 370 SALE
	SCW61	13" PAIR	WHITE 6100	\$ 370 SALE
	SCW899	8" PAIR	CIH 800-1200	\$ 180 SALE
	SCW9ZC	9" PAIR	CIH 800- 2100	\$ 180 SALE
	SCW75B	13" SINGLE	JD 750-1850 DRILL	\$ 173 SALE
	SCW156	13" SINGLE	JD 1560-1995 DRILL	\$ 110 SALE
	SCW75BD	13" SINGLE DIMPLE	JD 750-1850 DRILL	\$ 160 SALE
	SCW156D	13" SINGLE DIMPLE	JD 1560-1995 DRILL	\$ 98 SALE
	ITDSCWL/R	SCRAPER	ALL BOLT ON SPADE WHEELS	\$ 49 SALE



900296



2ND STAGE CLOSING SYSTEM



\$ 365 SALE

Please Call For Availability. PRICES SUBJECT TO CHANGE WITHOUT NOTICE!





ZIPPER/ MOHAWK CLOSING WHEEL

COMPACTION REDUCING CLOSING WHEELS

KEY BENEFITS:

CAST WHEEL
DESIGN WITH
THE NARROW
BAND WILL
MINIMIZE SOIL
BUILDUP
INBETWEEN

SPIKES!

-Moves Soil with Minimum Compaction

-Designed To Break Up Soil Without Being Too Aggressive

-1" SPIKES WON'T GET TOO CLOSE TO THE SEED

-Angle Design Doesn't Throw Out Soil

-On Hot Windy Days the Trench Will Not Crack Open

-As the Zipper closes it creates indentations which allow moisture to sink in.

-In Our Field Studies This Wheel Outperformed All Other Closing Wheels.

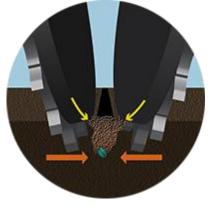


PART #	APPLICATION	PRICE EA. PAIR	
ZPLR-2	BOLT ON CLOSING FRAMES JD/KZ/WHITE	\$ 249 SALE	
MOR	MOHAWK RING PAIR	\$ 125 SALE	









Over the last THREE years multiple on-farm tests have been conducted comparing the Germinator® closing wheel with its patent pending "inner-rim-shoulder-firmer" to competitors such as Furrow Cruiser and Twister. In every challenge, Germinator® showed the best success at closing the furrow, providing high quality seed-to-soil contact, even emergence; closing down the competition. Germinator® creates a vein of firm soil encasing the seed in perfect soil contact and enhancing the soil's ability to wick moisture to nourish and germinate the seed.

Please Call For Availability.
PRICES SUBJECT TO CHANGE WITHOUT NOTICE!





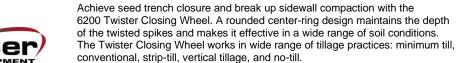




PART #	DESCRIPTION	PRICE PER PAIR
FCR-2	RINGS ONLY	\$ 127 SALE
FCCP-2	COMPLETE WHEELS	\$ 225 SALE

Copperhead AG's Furrow Cruiser planter closing wheels have solved the sidewall compaction problem that came with the development of the double-disk opening system on all modern planters. The Furrow Cruiser planter closing wheels combine a wide wheel with spiked teeth to provide simultaneous firming and crumbling on both sides of the seed trench. This innovative design is also optimized to clean out well, ensuring that the planter can continue to run even in oversaturated soil.

YETTER TWISTER CLOSING WHEELS



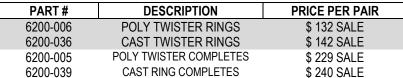
Features:

- Wheel utilizes twisted poly spike and rounded center
- Closes the disc opening in both wet and ideal conditions
- Ring design maintains wheel depth
- Available with full wheel assembly or as ring-only insert option for installation of factory wheels
- Made with ultra-high molecular weight (UHMW) plastic material
- Enhances seed-to-soil contact and helps prevent yield-robbing air
- Eliminates potential for sidewall compaction
- 16 teeth per wheel

SPECS

- Outer wheel diameter: 14"
- Rounded ring diameter: 11 1/2"
- Weight: 8.35 lbs. per set (complete wheel assembly)
- Weight: 2.2 lbs. per set (Poly ring-only insert)

PART #	DESCRIPTION	PRICE PER PAIR
6200-006	POLY TWISTER RINGS	\$ 132 SALE
6200-036	CAST TWISTER RINGS	\$ 142 SALE
6200-005	POLY TWISTER COMPLETES	\$ 229 SALE
6200-039	CAST RING COMPLETES	\$ 240 SALE



YETTER FERTILIZER UNIT PARTS

PART #	DESCRIPTION	PRICE
2975-220	17" Liquid Trailing Knife OEM	\$ 72.00
2975-232	17" Dry Fertilizer Knife OEM	\$ 88.00
2996-200	20" Liquid Trailing Knife OEM	\$ 85.00
HYLFCI4	17" Liquid Trailing Knife (LONG WEAR)	\$ 49.50
HYLFC20	20" Liquid Trailing Knife (LONG WEAR)	\$ 56.50
KW120	YETTER HUB BEARING KIT	\$ 23.50

YETTER ROW CLEANER PARTS

_			
PART #	DESCRIPTION	PRICE EA.	
2967-672C	YETTER SHARK TOOTH MULTI-HOLE WHEEL	\$ 60.00	
2967-602C	SHARK TOOTH WHEEL TO FIT YETTER	\$ 58.00	
2965-128-C	YETTER ROW CLEANER HUB ASSEMBLY	\$ 62.50	
2965-352	YETTER HUB CASTING CAP	\$ 17.00	
6006-RK-SP	YETTER HUB BEARING	\$ 13.95	
6006-RK-KOYO	O.E.M. YETTER HUB BEARING	\$ 15.95	
2967-186	ALUM. DEPTH BAND TO FIT YETTER ROW CLEANER	\$ 54.00	









