Analysis & study of Routing protocols for Authentication of MANETs

Hema Shekhawat¹, Reetika Koli² ¹Assistant Professor: Dept. of CSE Chandigarh University, Mohali, Punjab ²DBIT, Dehradun, Uttrakhand (E-mail: <u>hemashekhawat1994@gmail.com¹</u>, <u>reetikakoli89@gmail.com²</u>)

Abstract—MANETs do not have any pre-existing stationary structure. Source hub sends packet to the goal hubs by means of abutting hubs. It's a matter of potential security concern since neighbor hub can turn into a devilish hub. AODV and other routing protocols are susceptible on demand to discrete types of security offence such as, black hole attack, Sybil attack, wormhole attack and man-in-middle attack. To preclude our network from wormhole type of attack we have used a node authentication scheme that helps in resolving these kinds of attacks and prevent network from any kind of outcast attack. This paper gives an insight about the algorithm protocol, how it provides security to the surviving AODV protocol. The security is provided by authentication of nodes that subsidizes in the procedure of route discovery.

Keywords—*MANETs*, *Black hole attack*, *sybil attack*, *manin-middle attack*, *wormhole attack*, *AODV*, *hub(node)*.

I. INTRODUCTION

This template, modified in MS Word 2007 and saved as a "Word 97-2003 Document" for the PC,

Generally, MANETs have been basically utilized in vital system related applications to enhance combat zone interchanges. Since 1970s MANET was known as packet radio systems, Firms, for example, SRI International gave a superior instrument these most punctual frameworks. Than later in 1980s all the more such investigations by DARPA incorporated the Survivable Radio Network venture. Post to this all the more such advancements occurred in the field of MANET in the mid-90s which used by different territories like resistance and farming.

The ongoing advances in the proposition of open benchmarks "Bluetooth and 802.11" for remote correspondence in impromptu systems bolsters further developed capacities. This enables a hub to go about as a remote terminal and in addition a repeater.

Mobile Ad-hoc arranges (MANETs) are set remote hubs, which powerfully associate and exchange data. Clients speak with one another by utilizing a temporary system, with no brought together organization.

MANETs are more appropriate in the conditions where framework isn't accessible or to convey one is exorbitant. Every individual hub is allowed to movement self-governing toward any path so its connections with different hubs changes much of the time. [1, 2] Every hub will go about as a switch as it forward movement in the event that it isn't identified with its very own utilization.

In any case, hubs are expected to transmit packets instead of different hubs to disseminate information over the system. Nodes communicate with each other by the wireless medium. MANETs have powerful topology so nodes can leave or join the network. Nodes that are in the transmission range of other nodes called the neighbors. Neighbor nodes can send packet directly to each other. When a node needs to send packet to another non-neighboring node, the packet is routed through the sequence of multiple hops, with intermediate nodes acting as routers.



Figure 1: Representation of mobile Ad-Hoc network

II. RELATED WORK

Routing in the MANETs contains a routing protocol and a routing algorithm. The Routing protocol can take advantage to trade data of the system and the Routing algorithm processes the ways between hubs. There is different Routing algorithm accessible for the correspondence reason, for example, DSR, DSDV protocol, AODV protocol, zone routing protocol. In MANETs Routing algorithm closed up into 3 kinds of Routing protocols to be specific Proactive, hybrid and reactive protocols. [3]

1) **Proactive routing protocols:**

It is the table–driven approach. It maintaining the routes in their routing tables. Routing information on every node periodically updated to preserve the fresh list of destination. Ex: DSDV, OLSR.

Merit: Connecting time is very fast.

Demerit: overhead of control information increases.

ISSN: 2393-9028 (PRINT) | ISSN: 2348-2281 (ONLINE)

2) **Reacive routing protocol:**

It is on-demand approach. Routes of the routing protocols are not preserved, but built on demand. Ex: AODV, DSR.

Merits: Reduce communication overhead.

Demerits: End to end delay.

3) Hybrid routing protocol:

This routing protocol is the mixture of improvement of the two i.e. proactive routing and reactive routing protocols. Ex: ZRP.

Routing protocol describes the set of values for a packet so as to route it from origin to terminal. There are different types of routing protocols in the MANETs which are applied just as the network circumstances. Classification of routing protocols can be proactive and reactive depending on the change of topology. Proactive protocols include DSDV and WRP. Many reactive protocol, have been proposed based upon on demand, such as DSR, AODV and TORA. ZRP could be considered as the combination or hybrid of proactive and reactive approach. Route discovery; route maintains phase of routing protocols in MANETs is discussed as follows [6]:

Each proactive routing protocol reserves the data in their routing tables. These protocols keep up crisp arrangements of goals and their routes by occasionally appropriating routing tables all through the system. A route is known with the intension that the packets should be delivered and can take advantage with no delay.

A. Destination sequenced distance vector (DSDV)

Destination Sequential Distance Vector or DVSD is a proactive protocol where the route commercials are discharged by broadcasting or multicasting. The transmission of packets in the network is performed through the routing tables which are stored at each node. The routing table of specific node lists all destinations, next hop node and hop count. The entries in the routing table contain the sequence of number which is generated over the target node.

DSDV is a proactive protocol. Route promotions are sent by communicate or multicast. Packets are transmitted in the system by utilizing the routing tables which are put away at every hub. Every hub's Routing table records all goals, next hop hub and hop count. Routing table entries contains an arrangement number which is produced by the goal hub.

Meanwhile when a portable host gets new routing data that data is contrasted with the data effectively accessible from past routing data packets. Each route with a later grouping of number is utilized. The routes which more established grouping numbers are disposed of. A route with an arrangement number equivalent to a current route is picked on the off chance that it has a superior metric, for example, more modest number of bounces. Just after a connection to the resulting hop of a route is broken, any route through that next hop is instantly allocated a boundless metric and a refreshed sequence number. Immediately the changes are communicated in a routing data packet.

B. Dynamic Source Routing (DSR) [6][7]

DSR is the basic and productive responsive routing protocol in view of the source route approach. This routing protocol multi-bounce remote specially appointed systems for little distances across. This protocol is based on link state algorithm on demand basis. This protocol is the combination of two phases which work together to allow the identification of route and route maintenance of nodes in the ad-hoc network. The construction of this protocol is done in a way that put a limit on the bandwidth consumption by knocking out the periodic table update.

DSR Route discovery

In route revelation component is utilized when a source hub needs to transmit a packet to goal while the source hub does not definitely have knowledge about the route to goal. Figure delineate a case of route disclosure in which a sourcing hub 'An' endeavoring to find a way to goal hub 'E'. To begin the route disclosure process, 'A' communicate RREO message determining the goal hub for which route is asked. RREQ message incorporates the route record which determines the succession of hubs navigated by the message. In the event that middle of the road hub had gotten the RREQ message previously, at that point it drops the packet. At the point when the goal 'E' gets the RREQ packet, it sends back an RREP message. On the off chance that the goal has a route to the source in its store, at that point it sends an RREP message along with this route generally RREP is sent along turn around route back to the source. Middle hubs can likewise use their route reserve to answer the RREQ. This assistance to restrict the RREQ flooding.

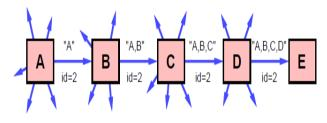


Figure 2: DSR Route Discovery

Route Maintenance

At the point when a hub distinguishes a defective connection, at the same time attempting to forward a packet to the following hop, the route mistake (RERR) message is tail back to the source containing the connection in blunder. When a RERR message is received, the routes that consists the connection in blunder are erased at that hub.

C. Ad-Hoc On Demand Distance Vector Routing (AODV) [8] [9][17]

AODV is an on - demand routing protocol that takes hop by hop routing by maintaining table entries at intermediate nodes. The sequence number of destination is utilized so that the most recent path could be identified. This protocol have three types of message i.e. RREQ, RREP, RERR for unicast communication towards a destination. This protocol allows mobile nodes to respond to change in topology and link breakage in a timely manner. This protocol avoids the problem "count to infinity" which resolves its looping problem. Messages in AODV are not aimlessly sent for broadcasting messages, the IP restricted communicate address is utilized. The scope of dispersal of such RREQs is demonstrated by the TTL in the IP header. All AODV messages are sent to port 654 using UDP. In order to process the message correctly AODV have to maintain sequence number, route table entries and control the dissemination of RREQ message. This protocol necessitates that hubs keep up nearby network data by sending occasional neighborhood to convey messages a hub winds up mindful of its neighbors or hubs in its radio range.

1) AODV Route discovery

At the point when a sourcing hub needs to make an impression on a goal hub and a route to the goal isn't accessible in the store, it starts a disclosure process by communicating a route asks for (RREQ) parcel. At the point when a hub gets an RREQ message, it checks whether it has gotten a similar packet previously, on the off chance that it has then it disposes of the packet. The hub at that point decides if it has a route to the goal hub in its store. On the off chance that it can't fulfill the route demand of the source then it rebroadcasts the packet in the wake of setting up a turnaround way to the source. At the point when an RREQ (route ask for) touches base at the goal hub. At that point, hub unicasts an RREP packet back to the source, As the RREP flies out back to the source hub.

2) AODV Route maintenance

At the point when a hub recognizes that a goal hub is inaccessible it proliferates to the whole dynamic neighbors a RERR packet for the fizzled route for which the hub was the following hop. A neighbor is seen as unique if it starts somewhere around one packet for that goal inside the latest ACTIVE_TIMEOUT period.

D. Zone Routing Protocol (ZRP)[5]

In ZRP hubs have routing zone, which characterizes the range that every hub is required to keep up arrange network proactively. In this way, hubs inside the routing zone are quickly accessible. For hubs that lie outside the routing zone, route are resolved on request, and it tends to be utilize any on- request routing protocol to decide a route to the required goal.

Intra zone routing protocol: Proactively keep up courses to all hubs inside the source hub's own zone.

Disadvantage: Latency will be short for finding new routes.

III. SECURITY IN AODV

In AODV every hub goes about as a switch. For approval route need to settle on two kinds of choice: 1. at the point when the routing refresh is gotten from outside and switch need to pass judgment on whether to refresh its neighborhood routing data. 2. at the point when switch gets the demand for routing data. [4, 10, 11] The approval requires other security administrations, for example, confirmation and honesty. Strategies like advanced marks and message confirmation codes are utilized to give these administrations.

A. Assaults against AODV

In AODV we have two sorts of attacks: active and passive attack. In detached or passive attack, attacker just barges in on the message passed on in the framework without catching the transmitting medium [5, 6, 8]. The active attack is finished by malevolent center points; with mean to trouble the transmission among center points [10]. There are a few sorts of attack black hole attack, grey hole attack, wormhole attack, Dos attack because of which information packet can be balanced, re-composed, dropped and replayed. A malevolent center point can strike on the convention in following ways:

- 1. Underhanded hub imagine as the underlying hub by making RREQ message as the originator address.
- 2. Aggressor increment the quantity of jump (hop) incorporates to being the route from source to goal.
- 3. Malignant hub imagines as the objective hub by making RREP message as the goal address.
- 4. Malignant hub conveys a RERR packet to neighbor hub with more goal succession number for inaccessible goal.
- A. Wormhole attack:

Wormhole assault in the versatile impromptu system is considered as a perilous assault. In wormhole assault at least two pernicious hubs together make a passage in the system. By utilizing this passage, malignant hubs can promote that they have the most limited way through them. It brings about spreading of off-base topology data all through the system. The passage can be made in one of the four different ways: packet exemplification, making of out of band interface utilizing specific equipment channel, packet transfer approach and by utilizing high power transmission. Wormhole assault makes a dream that the malignant hubs are one jump neighbors and are the best route to be taken in on request routing protocol.

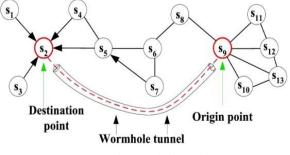


Figure 3: Wormhole attack

B. Sinkhole Attack [13][14]

A standout amongst the most perilous and hazardous risk in portable specially appointed system is sinkhole. In sinkhole attack hub endeavors to draw in information to it by persuading neighbors through communicating counterfeit routing data and let them know itself while in transit to particular hubs. Through this methodology, sinkhole hub endeavors to attract all system movement to itself. From that point it adjusts the information packet or drops the parcel quietly. It builds organize overhead, diminishes system's life time by boosting vitality utilization; at long last obliterate the system.

In AODV protocol, sinkhole attack is set up by modifying succession number in RREQ, higher the grouping number, by then course will be later the parcel contains.

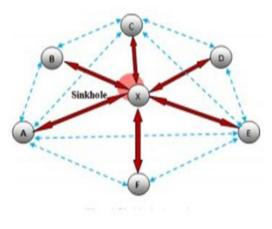


Figure 4: Sinkhole Attack.

C. Sybil Attack [11][16]

Sybil attack is somewhat attack in which pernicious hub conveys counterfeit characters of existing or non- existing authentic hub to control a piece of the system. A Sybil attack may apply because of poor validation on organizing layer. The Sybil attack happens in arrange when it keeps running without focal specialist. Sybil attacker is identified by estimating packet drops by collector characters. The Sybil attack is off two types:

i. Single Sybil Attack:

In Single SYBIL attack, only a single center point goes about as a false center that assembles the entire bundle from source and drops the parcel. The center point S needs to chat with D. At first, it sends RREQ to its neighboring center points. The center F execute as made center that send RREP with most outrageous course of action number before some other center point react, paying little heed to whether any delegate center point send RREP to the source. The commence center point S discards the appropriate response and it expect that the F center point has control approach to accomplish Destination and it sends the parcel from end to end on that way. Along these lines, the center point F assembles each one of the bundles beginning from built up center which makes SYBIL issue.

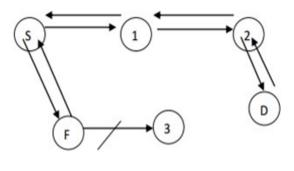


Figure 5: Single Sybil Attack

Co-operative Sybil Attack:

ii.

Co-operative Sybil attack, extra than one center point joined comparably and go about as Fake center points is called as thoughtful or sympathetic Sybil attack

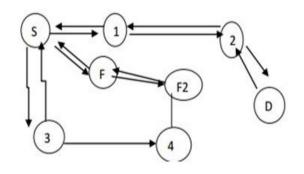


Figure 6: Co-operative Sybil attack

Prevention Mechanism in AODV

To keep up a key separation from external dynamic attacks secure AODV dodges sent RREQ message to outer center points. This can be accomplished by the confirmation of all centers in the framework with a mystery key. Before sending RREQ bundle to its neighbors, center point first checks the validity of sender and affirms the mystery key. By this strategy outer center points will prepare to enter in routing of convention and attacks, for example, black hole attack, man in middle attack and Sybil attack can be maintained a strategic distance from [10, 11].

The tackling issue of table overflow attack, the table must be refreshed at steady interim of 70ms. Various validation plans depend on cryptography which incorporates symmetric and asymmetric cryptography. Message digest and digital signatures are utilized to accomplish security in AODV protocol.

IV. CONCLUSION

Secured routing is a matter of concern in the MANETs. AODV and other on-demand routing protocols are exposed to different types of security attacks such as, black hole attack, wormhole attack, Sybil and man-in-middle attack. To safeguard the network from wormhole type of attack we applied a node authentication scheme that can help to resolve these kinds of attacks and prevent network from other outsider attacks. This paper has given a vision about the algorithm

ISSN: 2393-9028 (PRINT) | ISSN: 2348-2281 (ONLINE)

protocol, how it provides security to the existing AODV protocol. It can be seen that the security in the process of route discovery is provided by authentication of nodes that are involved in searching a route for them.

References

- Abusalah. Loaya, AshFaq Khokha," A Survey of secure mibile adhoc routing protocols", Communication Surveys Tutortials, IEEE10.04, pp78-79, 2008
- [2] Avinash patil, G.B.Hangargi "Routing protocol in Mobile Ad-Hoc Network " in ISSN 2348-4748, Volume 2, Issue 5, May 2015
- [3] Ian D. Chakeres, Elizabeth M. Belding-Royer: AODV Routing Protocol Implementation Design. IEEE: 7695-2087 (2004)
- [4]] Davide Cerri, Alessandro Ghioni: Securing AODV: The A-SAODV Secure Routing Prototype. IEEE: 0163-6804 (2008)
- [5] Jai Shree Mehta, Shilpa Nupur, Swati Gupta "An Overview of MANET: Concepts, Architecture Issues" in E-ISSN: 2321-3264 Vol. 3, No. 2, April 2015
- [6] Shrawan Kumar Kushwaha, Asim Kumar and Nitin Kumar "Routing Protocols and Challenges Faced in Ad hoc Wireless Networks" in ISSN 2231-1297, Volume 4, Number 2014, pp. 207-212.
- [7] Peng Ning, Kun Sun: How to misuse AODV: a case study of insider attacks against mobile ad-hoc routing protocols. Elsevier Ad Hoc Networks 3,795–819, (2005).

[8] Muskan, Dr. Nitin Pandey " A Survey on Security Challenges in

