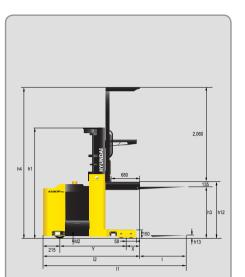
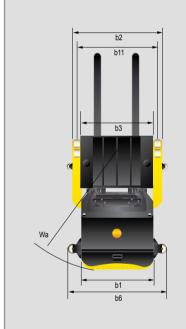
### **Dimension**





# **Specification**

■ Ide	■ Identification							
1.1	Manufacturer		HYUNDAI	HYUNDAI				
1.2	Manufacturer's model designation		10B0P-7	13B0P-7				
1.3	Power supply(electric ,diesel,petrol,gas,manual)		electric	electric				
1.4	Type of operation(hand,pedestrian,standing,seated,order-picker)		order picker	order picker				
1.5	Load capacity / rated load	Q (lb)	2,205	3,000				
1.6	Load center distance	c (in)	24	24				
1.8	Load distance, center of drive axle(Loadwheel) to fork	x (in)	9.3	9.3				
19	Wheelhase	v (in)	56.3	583				

2.1	Service weight (Inc. battery)		6,085	6,398	
2.2	Axle loadings laden	loaded and unloaded	lb	2,112 / 6,178	1,872 / 7,525
2.3	Axle loadings unladen	loaded and unloaded	lb	3,415 / 2,670	3,583 / 2,813

#### ■ Wheels,Chassis

3.1	Tires		Polyurethane	Polyurethane
3.2	Tire size drive end	in	12 x 5.5	12 x 5.5
3.3	Tire size load end	in	6.0 x 3.9	6.0 x 3.9
3.5	Wheels, numbers (x=driven wheels) drive / load		1 x / 4	1 x / 4
3.6	Track width (front) drive end	b10 (in)	0	0
3.7	Track width (rear) load end	b11 (in)	35.8.43.7	35.8. 43.7

#### ■ Basic Dimensions

4.2	Lowered Mast Height h1 (in)		87.4	87.4
4.4	Lift height		128.9	128.9
4.5	Height, mast raised (console / overhead guard)	h4 (in)	215.4	215.4
4.7	Height to top of overhead guard	h6 (in)	89.0	89.0
4.8	Platform height (h13+135mm)	h7 (in)	7.9	7.9
4.14	Picking height (h12+1,600mm)	h28 (in)	197.2	197.2
4.15	Height lowered (Fork Height)	h13 (in)	2.6	2.6
4.19	Overall length without load	l1 (in)	121.3	123.2
4.20	Length to front face of forks	l2 (in)	74.0	76
4.21	Overall width of chassis	b1 / b2 (in)	40.2 / 41.3(49.2)	40.2 / 41.3(49.2)
4.22	Fork dimensions	s/e/l (in)	1.6 x 3.9 x 41.3	1.6 x 3.9 x 41.3
4.25	Overall fork width	b5 (in)	23.1 / 25.6 / 28.0	23.1 / 25.6 / 28.0
4.26	Platform width	b3 (in)	40.2 (49.2)	40.2 (49.2)
4.27	Guide roller width	b6 (in)	see chart	see chart
4.32	Foor clearance, center of wheelbase 2 m2 (in)		2.0	2.0
4.33	Working aisle width, with 31.5 x 47.2 crosswise	Ast (in)	131.6	133.5
4.34	Working aisle width, with 47.2 x 31.5 lengthwise	Ast (in)	136.2	138.1
4.35	Outer turning radius	Wa (in)	69.6	71.6

5.1	Speed, loaded / unloaded	mph	5.9 / 6.2	5.9 / 6.2
5.2	Lift speed, loaded / unloaded	fpm	49.2 / 68.9	47.2 / 68.9
5.3	Lowering speed, loaded / unloaded	fpm	74.8 / 74.8	74.8 / 74.8
5.9	Acceleration time (over 10m)	sec	7	7
5.10	Brakes		electric release	electric release

#### ■ E-Motor

6.1	Dirve motor rating S2 = 60min	kW	5.2	5.2
6.2	Lift motor rating at S2 = 15%	kW	10.6	10.6
6.4	Battery voltage, capacity K5	V/Ah	48 / 300	48 / 400
6.5	Battery weight 5% (dependent on manufacturer)	lb	1323	1609

#### ■ Other Details

8.1	Drive control	AC	AC
8.4	Noise peak at operator ears dB	A) -	-

# HYUNDAI FORKLIFT

Head Office(Sales Office)
14th FL., HYUNDAI BLDG. 140-2, KYE-DONG, JONGNO-GU, SEOUL, KOREA 110-793
Tel (82) (2) 746-4609,4638 Fax (82) (2) 746-7444-7445

Americas Operation : Hyundai Construction Equipment Americas, Inc.
955 ESTES AVENUE, ELK GROVE VILLAGE IL.,60007 Tel (1) 847-437-3333 Fax (1) 847-437-3574

Europe Operation : Hyundai Heavy Industries Europe N.V. VOSSENDAAL 11, 2440 GEEL, BELGIUM Tel (32) 14-56-2200 Fax (32) 14-59-3405

PLEASE CONTACT

www.hyundai-ce.com

2011. 05 Rev. 0



North America only

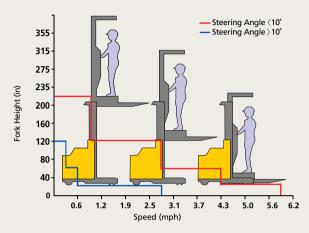
HYUNDAI BATTERY FORKLIFT TRUCKS Environmentally - Friendly

10/13BOP-7 AC



# Superior Power & Optimal Performance

Smooth running, efficiently and ergonomically designed, 10/13BOP-7 series are built to meet your needs.



Steering	Travel speed by platform height (mph)						
angle	0~24	0~60	0~120	0~215	0~360		
S/ Angle < 10°	5.9	4.3	2.8	1	0		
10 °< s / Angle < 45 °	5.9~2.8	4.3~0.6	2.8~0.3	1.0~0	0		

### **Travel Speed Control by Platform Height**

Limit travel speed by steering angle -  $10^\circ$  -  $45^\circ$  : Linearly reduce the maximum speed Travel banned height is set for safety - over : 215 in



Auto brake release during travel and incorporate

spring return force to activate braking.



Electromagnetic brake controller parameters is mounted on the traction motor.



# Minimum turning radius

Compact design suitable for narrow aisle operation guarantees work efficiency and maximum space utilization.





**Brake System** 

#### **Electric Power Steering(EPS)**

EPS assures effortless steering allowing less fatigue to the operator. Machine performance and battery life are also enhanced.



## **Adjustable Pallet Clamp**

Accomodates various pallet width openings. Convenient ratchet type pedal and lock pedal for locking and releasing



## **Guide Roller**

Optional guide rollers assists operator when entering and exiting compact aisle configurations, enhancing a safe working environment.



# **Automatic Center Position at Starting**

When the key ON, prox switch detects the position of drive wheel, and the wheel turns to the center position automatically.

# **High Technology ZAPI Controller**

The efficient, almost noiseless, 8Khz(high frequency) controller provides smooth quite operation and protection for low & high voltage, overheating and fault recording.

#### Energy Efficiency H(High) mode: 100%

N(Normal) mode : 110% N(Cormal) mode : 110% E(Economic) mode : 120%





# **Drive Motor & Pump Motor**

Efficient AC motor guarantees reliability and a optimized motor design provides for low noise levels. Temperature sensor ensure long motor life.




# Comfortable Operation

A design based on human engineering relieves fatigue and increases operator's efficiency.



# **New High Visibility for Safe Operation**

The operator is able to work with increased safety and accuracy due to a wider mast view.



### **Multifunctional Control Lever**

The control lever is designed ergonomically. The operator is able to control platform lift up and down, travel function and horn with one hand.



A newly designed steering control coupled with our new Electric Power Steering control gives the operator exceptionally smooth and controlled steering for tight spaces.

**Steering Wheel** 

Safety Belt & Side Bar



# **Self - diagnostic LCD Monitor**

The LCD monitor has a back-light system to provide a clear view of the system's operation in all environments.

The monitor provides information about operation error, system fault, battery level, hour meter plus other various

### **Storage Box Space**

Additional storage spaces are located inside the operating space for operator's convenience.





#### **Strong Overhead Guard**

ANSI regulations and protects the operator minimal effort to engage to operate unit. during hazardous work.



#### **Low Profile Brake Release**

The safety overhead guard meets EEC and Operator platform foot brake release needs



#### **Convenience Devices**

There are 3 devices for convenience. · Operator room lamp

- · Operator cooling fan · Work lamp



**Pallet Clamp Pedal** 

It is easy clamp and release the pallet by pushing the pedal.



#### Option

- Fork(in): 35.4, 41.3, 53.1, 59.1, 63.0
- Guide Roller(Wide Frame): 48.3in / 49.4(57.3)in / 50.4(58.3)in
- Pallet Clamp: Euro Pallet, Wood Pallet

- 111 (
- Beacon lamp (Amber, Blue, Red)
- Battery: 10B0P-7(400AH, Compartment)
   13B0P-7(500AH, Compartment)

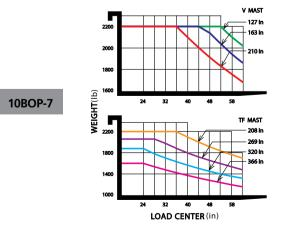
# Mast Specification (10BOP-7)

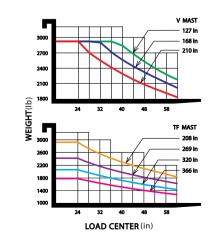
		Maximum	Overall Height (Lowered)	Overall Height (Lifted)	Free lift Height	Load capacity w/o side shift	Truck Weight
Mast Type		Fork Height	With OHG	With OHG	With OHG	24in LC	(Unloaded)
		10B0P-7	10B0P-7	10B0P-7	10B0P-7	10B0P-7	10B0P-7
		in	in	in	in	lb	lb
2-STAGE	V325	128.9	87.4	215.4	0	2205	6086
LIMITED	V355	140.7	93.5	227.2	0	2205	6143
FREE	V415	164.4	105.5	250.8	0	2205	6254
LIFT	V475	188.0	117.5	274.4	0	2205	6366
LIFI	V535	211.6	129.3	298.0	0	2205	6589
	TF500	199.6	87.4	286.1	1.0	2205	6623
	TF530	210.8	93.5	297.2	7.1	2205	6700
3-STAGE	TF610	240.7	105.5	327.2	19.1	2205	6864
FULL	TF685	270.8	117.5	357.2	31.1	2050	7150
FREE	TF760	300.8	129.3	387.2	42.9	1984	7436
LIFT	TF815	321.9	138.4	408.3	52.0	1852	7558
	TF865	341.8	147.4	428.2	61.0	1698	7690
	TF930	367.0	158.5	453.4	72.0	1543	7950

# **Mast Specification (13B0P-7)**

	t Turno	Maximum	Overall Height (Lowered)	Overall Height (Lifted)	Free lift Height	Load capacity w/o side shift	Truck Weight
Mast		Fork Height	With OHG	With OHG	With OHG	24in LC	(Unloaded)
Mast Type		13B0P-7	13B0P-7	13B0P-7	13B0P-7	13B0P-7	13B0P-7
		in	in	in	in	lb	lb
2-STAGE	V325	128.9	87.4	215.4	0	3000	6397
LIMITED	V355	140.7	93.5	227.2	0	3000	6454
FREE	V415	164.4	105.5	250.8	0	3000	6565
LIFT	V475	188.0	117.5	274.4	0	3000	6677
LIFI	V535	211.6	129.3	298.0	0	3000	6900
	TF500	199.6	87.4	286.1	1.0	3000	6934
	TF530	210.8	93.5	297.2	7.1	3000	7011
3-STAGE	TF610	240.7	105.5	327.2	19.1	2668	7175
FULL	TF685	270.8	117.5	357.2	31.1	2447	7461
FREE	TF760	300.8	129.3	387.2	42.9	2205	7747
LIFT	TF815	321.9	138.4	408.3	52.0	2050	7869
	TF865	341.8	147.4	428.2	61.0	1896	8002
	TF930	367.0	158.5	453.4	72.0	1742	8262

# **Load Capacity**





13BOP-7

7