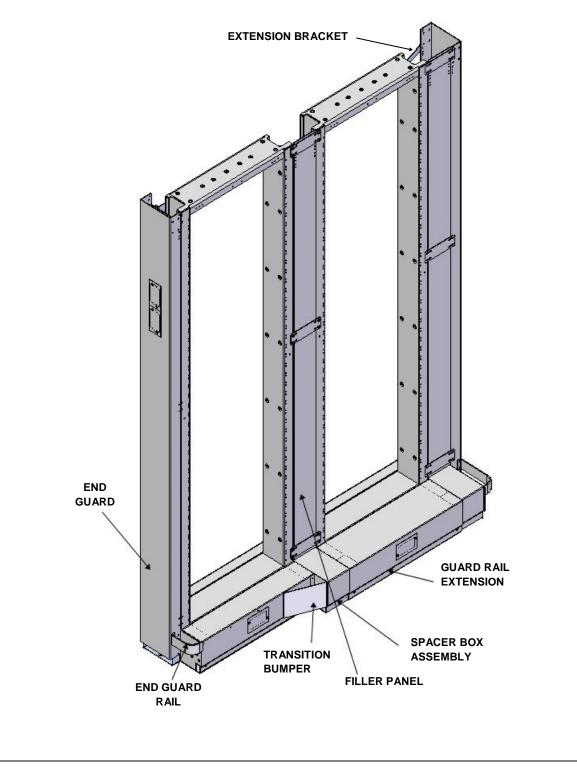
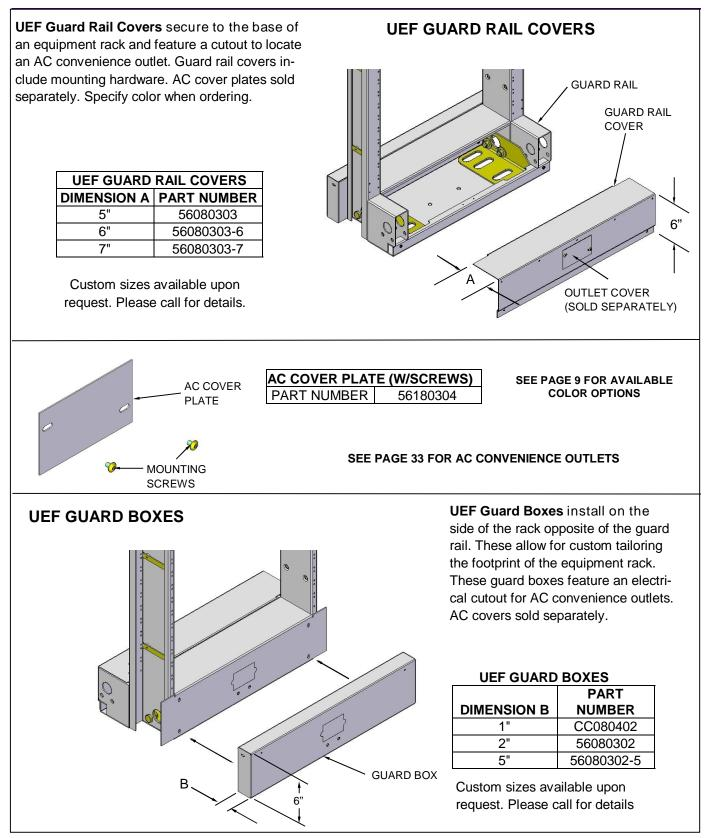
# CUSTOM CABINETS & RACKS www.custcab.com UNEQUAL FLANGE RACK ACCESSORIES

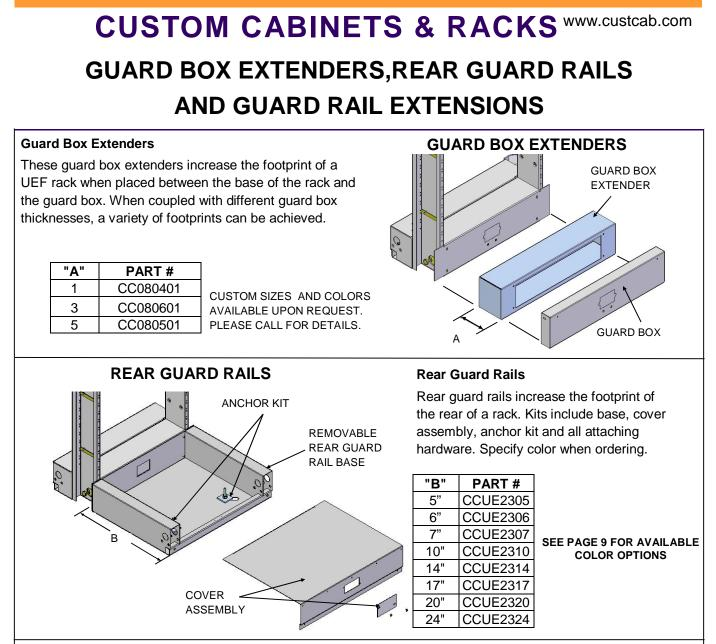
#### **Products for Custom Installation Solutions**

Custom Cabinets & Racks offers a large range of accessories to custom tailor UEF equipment racks for a variety of installation solutions. Guard rails and extenders, spacer boxes, filler panels and end guards are available to add the finishing details for a complete installation.



### GUARD RAIL COVERS AND GUARD BOXES





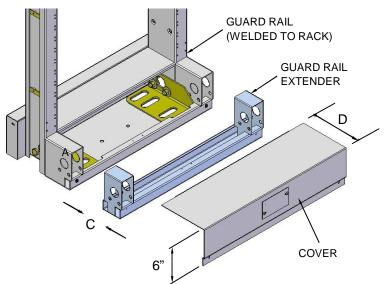
#### **Guard Rail Extensions**

These extensions increase the footprint of a UEF rack when added to the guard rail side of the rack. Guard rail covers include a cutout for an AC receptacle and a cover for the cutout.

"	C"	"D"	PART #
	3	8	CC210800
	5	10	CC210700

CUSTOM SIZES AND COLORS AVAILA-BLE UPON REQUEST. PLEASE CALL FOR DETAILS.

#### **GUARD RAIL EXTENSIONS**



## **UEF SPACER BOXES AND FILLER PANELS**

#### **UEF Spacer Boxes**

Spacer boxes separate adjacent racks at the base by a specified distance (A) and footprint (B). Spacer box assemblies include junction plates and attaching hardware.

#### **UEF Filler Panels**

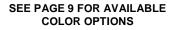
Filler panels fill the area between the uprights of adjacent racks. Junction plates and mounting hardware included.

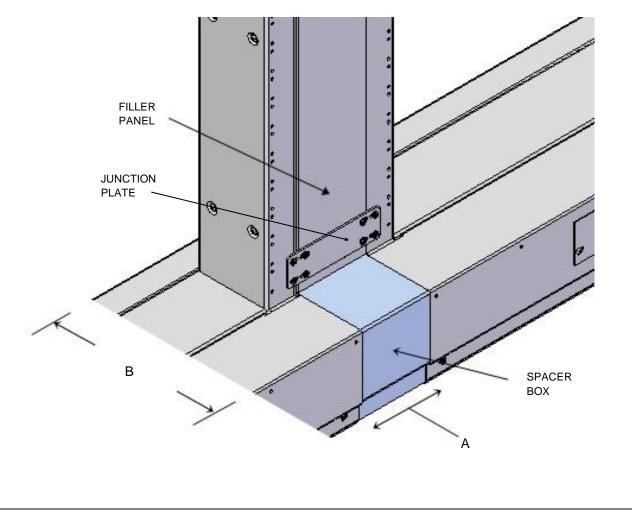
Specify color when ordering spacer boxes and filler panels.

SPACER BOXES	DIM B = 5"	DIM B = 10"	DIM B = 12"	DIM B = 15"
DIM A = 2-1/2"	CC010551	CC010578	56190043	56190047
DIM A = 5"	CC010259	CC010554	56190100	CC080800

FILLER PANELS	DIM A = 2-1/2"	DIM A = 5"	DIM A = 7-1/2"	DIM A = 10"
HEIGHT = 7'	56190070	56500004	CCUF0775	CCUF0710
HEIGHT = 9'	56190090	56500017	CCUF0975	CCUF0910
HEIGHT = 11'-6"'	56190060	56500005	CCUF1175	CC010088

CUSTOM SIZES AND COLORS AVAILABLE UPON REQUEST. PLEASE CALL FOR DETAILS.





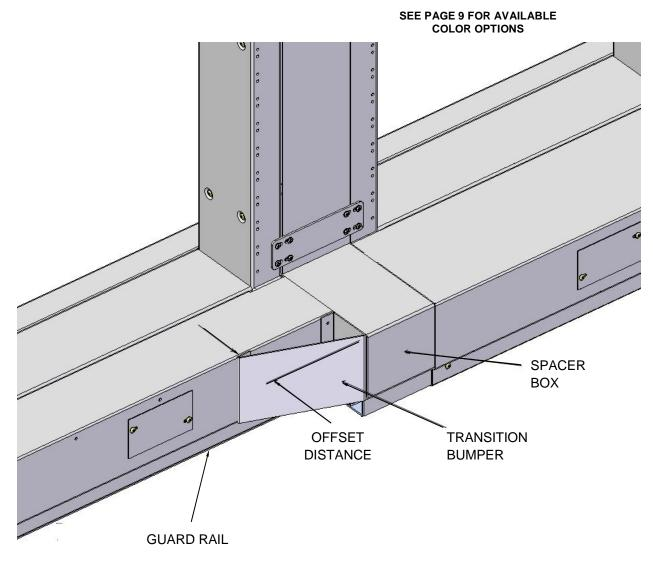
## CUSTOM CABINETS & RACKS www.custcab.com UEF TRANSITION BUMPERS

#### **Transition Bumpers**

These details provide a gradual transition between adjacent racks of different footprints. UEF transition bumpers are formed from 14 gage steel and feature a powder coat finish. These bumpers secure to the UEF guard rail / guard box with supplied mounting screws. Specify color when ordering. For custom sizes, please call. Specify color when ordering.

OFFSET DISTANCE	1"	2"	3"	4"	5"	6"
PART NUMBER	CC010009	CC010011-2	CC010010	CC010011-4	CC010011	CC010011-6

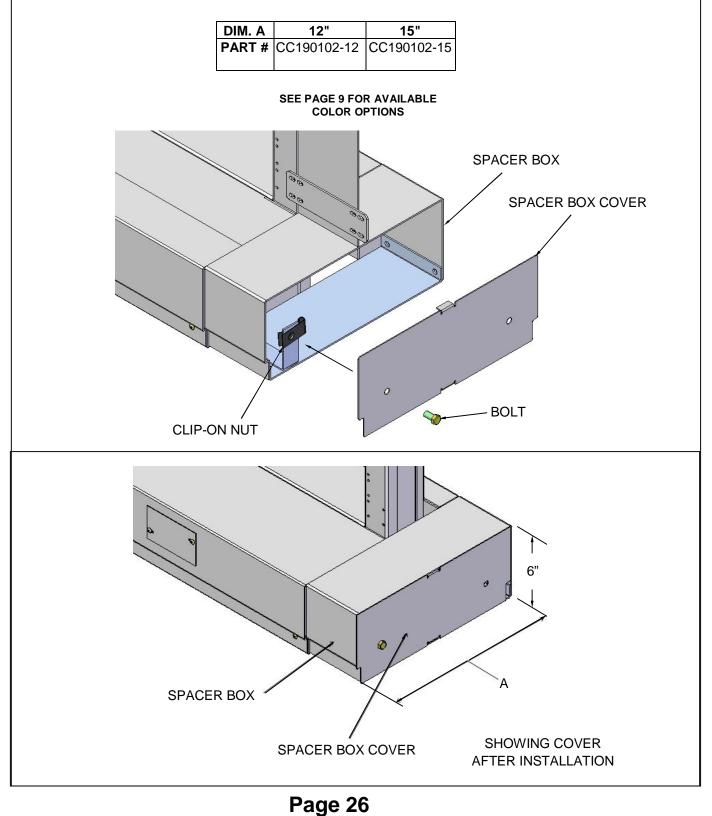
OFFSET DISTANCE	7"	8"	9"	10"	12"	15"
PART NUMBER	CC010011-7	CC010011-8	CC010011-9	CC010011-10	CC010011-12	CC010011-15



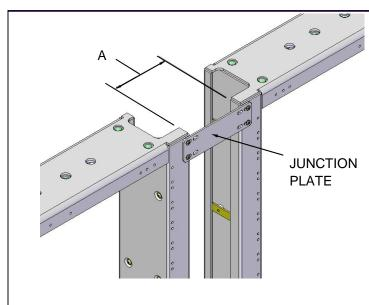
## **UEF SPACER BOX SIDE COVERS**

#### **Spacer Box Side Covers**

These covers finish the side of a UEF spacer box. Formed from 14 gage steel and with a powder coated finish. Mounting hardware is included. Custom sizes available. Please call for details. Specify color when ordering.



## CUSTOM CABINETS & RACKS www.custcab.com JUNCTION KITS AND CABLE TIE KITS



#### **Junction Kits**

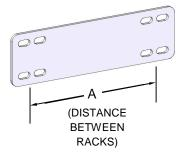
Junction kits tie together adjacent bays at a predetermined distance. Junction plates are formed from 11 gage steel with a powder coated finish. Mounting screws are included. Specify color when ordering.

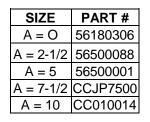
> SEE PAGE 9 FOR AVAILABLE COLOR OPTIONS

RACK HEIGHT	A = 0"	A = 2-1/2"	A = 5"
7'	CC010536	CC010537	CC010538
9'	CC010540	CC010541	CC010542
11'-6"	CC010544	CC010545	CC010546

#### **Junction Plates**

These are the same plates as used in the junction kits, but sold individually. Specify color when ordering.

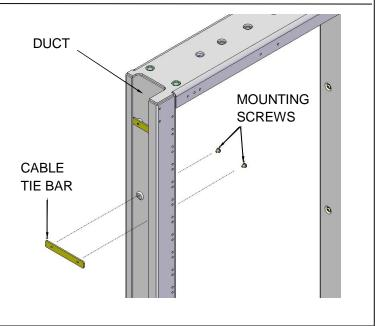




#### Cable Tie Kits

Cable tie kits provide points to tie off cable in the duct of UEF and network equipment racks. The cable tie bars are formed from 11 gage steel and feature yellow zinc plating. Mounting screws are included.

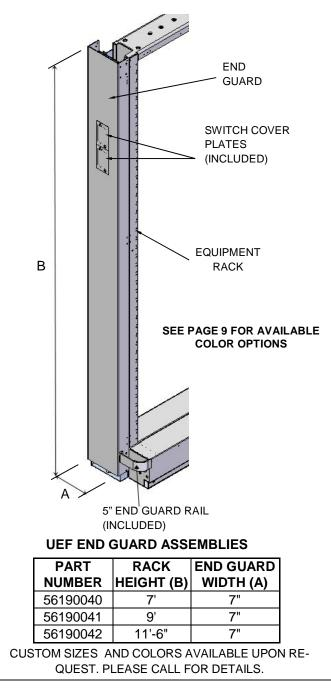
APPLICATION	PART #
SINGLE	56000002
7' RACK	CC010183
9' RACK	CC010185
11'-6" RACK	CC010187



### **UEF END GUARD ASSEMBLIES AND FLUSH END SHIELDS**

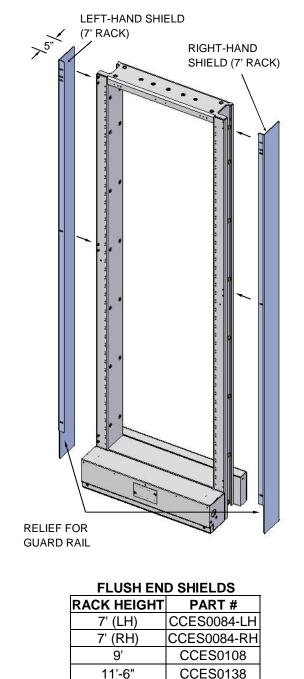
#### **End Guard Assemblies**

End guards finish the end of an equipment rack lineup. End guards are secured to an equipment rack with junction plates on the wide flange side of the rack and with extension plates on the side of the narrow flange. These assemblies feature an end guard manufactured from 11 gage steel, switch cover plates, and a 5" end guard rail. Additional end guard accessories can be used to custom tailor the installation.



#### **Flush End Shields**

Flush end shields cover the duct on the side of an equipment rack. These shields are full-length and extend from the floor to the top of the rack. Please specify left-hand or right-hand application when ordering for 7' racks. Flush end shields for 9' and 11'-6" racks are universal and will fit both left-hand and right-hand applications. Manufactured from 11 gage steel and feature a powder coated finish.



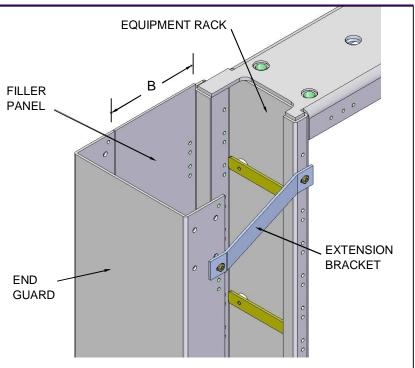
## CUSTOM CABINETS & RACKS www.custcab.com UEF END GUARD ACCESSORIES

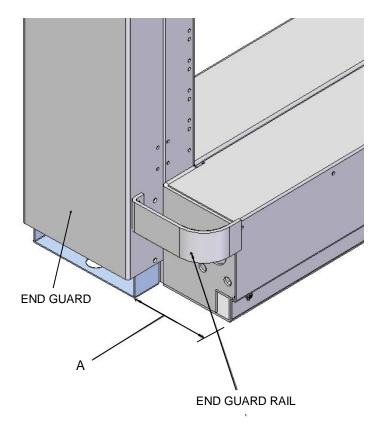
#### **Extension Brackets**

These brackets secure the back side of the rack to the end guard when a filler panel or spacer box is installed between the rack and the end guard. Brackets include mounting screws. Made from 11 gage steel, powder coated finish. Sold individually, specify color when ordering.

EXTENSION BRACKETS			
B = 0	56010303		
B = 2-1/2	CC010401		
B = 5	CC010037		
B = 7-1/2	CCEB0075		
B = 10	CCEB0010		

SEE PAGE 9 FOR AVAILABLE COLOR OPTIONS





#### **UEF End Guard Rails**

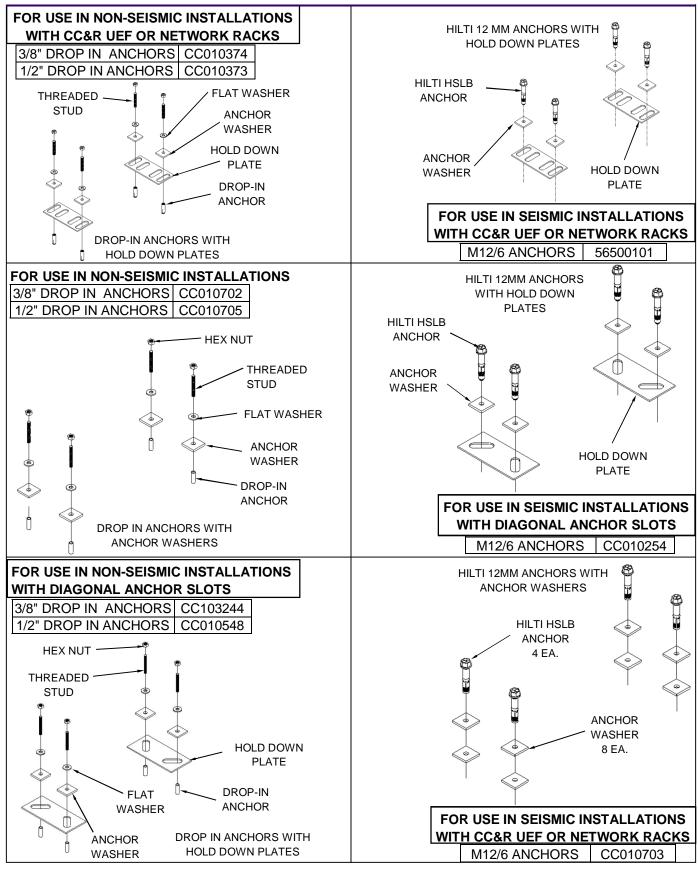
End Guard Rails provide a transition from the edge of the end guard to the equipment rack. Formed from 3/16" steel, these end guard rails include mounting hardware and feature a powder coated finish. Specify color when ordering.

UEF END G	UARD RAILS
Α	PART #
1"	CC010061
2"	56190027
3"	56190028
4"	CC010062
5"	56190029
6"	56190029-6
7"	56190029-7
8"	56190029-8
10"	56190029-10
12"	56190029-12
15"	56190029-15
17"	56190029-17
18"	56190029-18

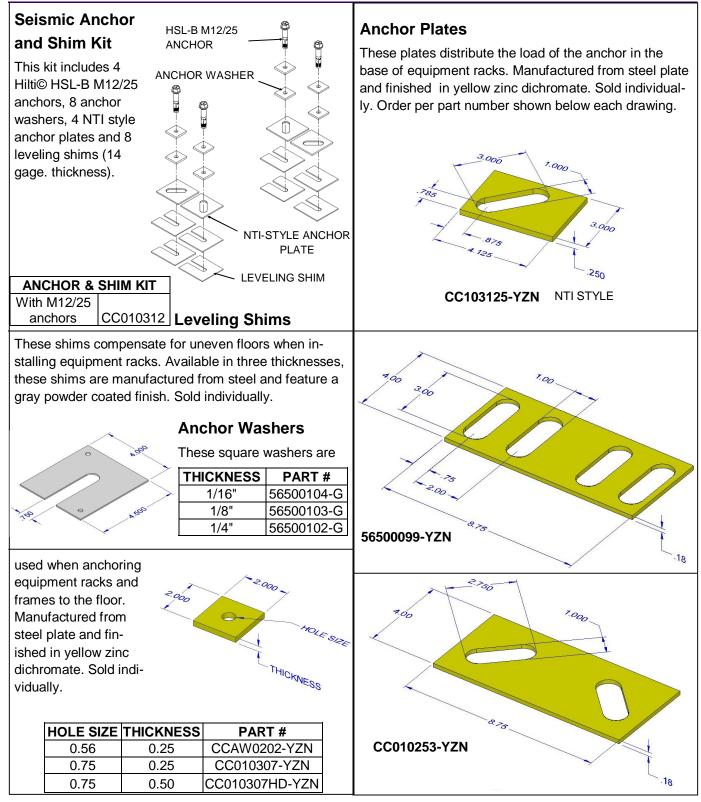
QUESTIONS? CALL 888-744-2025

www.custcab.com

### **EQUIPMENT RACK ANCHOR KITS**



# CUSTOM CABINETS & RACKS www.custcab.com EQUIPMENT RACK ANCHOR KITS & COMPONENTS



Page 31

## ANCHOR COMPONENTS

#### Hilti© HSL-B Anchors

Genuine Hilti© HSL-B anchors, when installed per Hilti instructions, ensure proper installation of seismic rated equipment racks. Sold individually. Order Hilt© HSL-B anchors per the table below:



#### HILTI© HSL-B ANCHORS

HILTI© PART#	ANCHOR LENGTH	OUR PART #
HSL-B M12/6	110MM	V-0838
HSL-B M12/25	120MM	H-0119
HSL-B M12/50	145MM	H-0300

#### **Heavy Hex Nuts**

Heavy hex nuts are used with drop in anchors and anchor studs to provide anchoring solutions for a variety of applications. Grade 5 fastener with yellow zinc dichromate finish. Sold individually.




#### **HEAVY HEX NUTS**

THREAD SIZE	DISTANCE ACROSS FLATS	PART #
3/8"-16	11/16"	H-0127
1/2"-13	7/8"	H-0313
5/8"-11	1-1/16"	H-0116

#### **Anchor Studs**

These studs are inserted into drop-in style anchors and are secured with washers and hex nuts. Grade B7, yellow zinc finish. Order studs per the table below.



THREAD	LENGTH	PART #
3/8"-16	2"	H-0315
3/8"-16	3"	V-0912
1/2"-13	2-1/4"	H-0316
1/2"-13	3"	H-0102-3"
1/2"-13	4	H-0102-4"
5/8"-11	4"	H-0036-4

#### Hilti© Drop In Anchors

Sold individually. Order from table below.

THREAD	PART #
3/8"-16	V-0919
1/2"-13	H-0118
5/8"-11	H-0310



#### **Flat Washers**

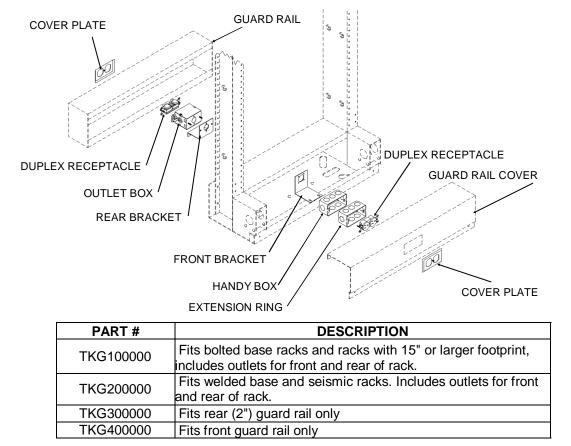
USS flat washers as supplied in our anchor kits. Available in 3/8", 1/2" and 5/8" and finished in yellow zinc dichromate. Order flat washers from the table below.



## CUSTOM CABINETS & RACKS www.custcab.com ELECTRICAL OUTLET KITS

#### **Electrical Outlet Kits**

These kits are designed to provide AC convenience outlets in the base of UEF equipment racks. Kits include 15A duplex receptacles, handy boxes and cover plates with mounting brackets and attachment hardware. Brackets feature a telco gray powder coat finish. Boxes and covers have a galvanized finish.



#### **Electrical Kit Components**

These individual electrical kit components are available separately:





20A DUPLEX RECEPTACLE V-0986



OUTLET BOX V-1182

RECEPTACLE COVER V-1180



FRONT MOUNTING BRACKET TKG100000



HANDY BOX 4" X 2-1/8" X 1-7/8" V-1181

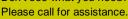


Page 33

7/8" HANDY BOX 4" X 2-1/8" X 1-1/2" H-0016



Don't see what you need?



REAR MOUNTING BRACKET RE TKG100100

REAR MOUNTING BRACKET - SHORT TKG100200

V-1182

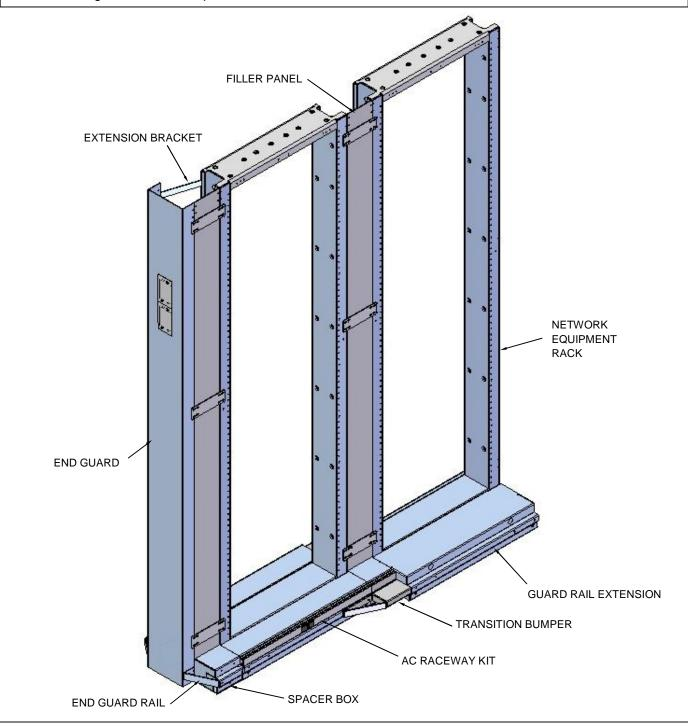
EXTENSION RING 4" X 2-1/8" X 1-7/8"



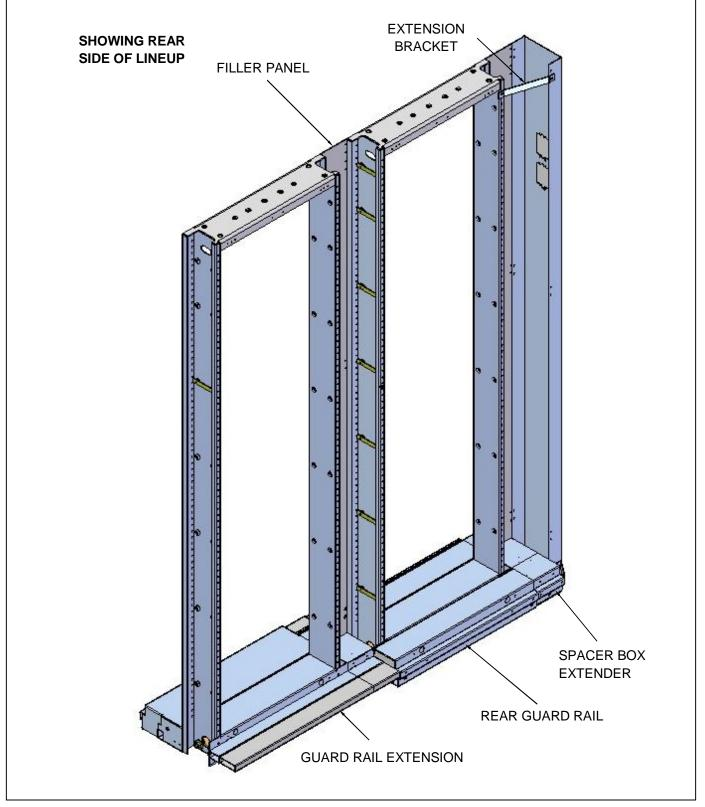
## NETWORK EQUIPMENT RACK ACCESSORIES

#### **Products for Custom Installation Solutions**

Custom Cabinets & Racks offers a large range of accessories to custom tailor network equipment racks for a variety of installation solutions. Guard rails and extenders, spacer boxes, filler panels and end guards are available to add the finishing details for a complete installation.



# CUSTOM CABINETS & RACKS www.custcab.com NETWORK EQUIPMENT RACK ACCESSORIES



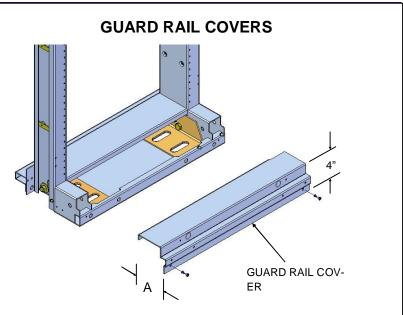
## **GUARD RAIL COVERS, REAR GUARD RAILS AND EXTENSIONS**

Guard Rail Covers cover the open area in the base of network equipment racks. Manufactured from 11 gage steel, these covers feature a powder coated finish. Mounting hardware is included. Specify color when ordering.

DIM. A	PART #
5"	56130301
6"	56160301

#### SEE PAGE 9 FOR AVAILABLE COLOR OPTIONS

Custom sizes available upon request. Please call for details.



#### **REAR GUARD RAILS AND EXTENSIONS** These network guard rails install REAR GUARD on the rear of network equipment RAIL racks. These allow for custom tailoring the footprint of the equipment rack. Guard rail extenders can be installed to further increase footprint. Specify color when ordering. **GUARD RAIL** EXTENDER (WILL ALSO FIT FRONT GUARD RAIL COVER) Custom sizes available upon request. Please call for details. SEE PAGE 9 FOR AVAILABLE COLOR OPTIONS

### NETWORK REAR GUARD

	RAILS		
F	DIM. A	PART #	
ר	1"	56160303	
-	2"	56130303	

#### NETWORK GUARD RAIL **EXTENDERS**

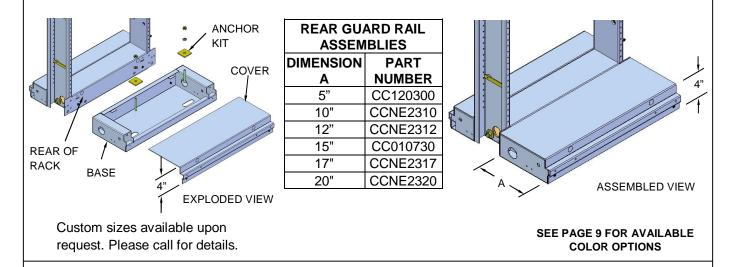
_			
DIM. A	PART #		
1"	CC010771		
2"	CC010772		
3"	CC010030		

### CUSTOM CABINETS & RACKS www.custcab.com

## NETWORK GUARD RAIL ASSEMBLIES AND EXTENSIONS

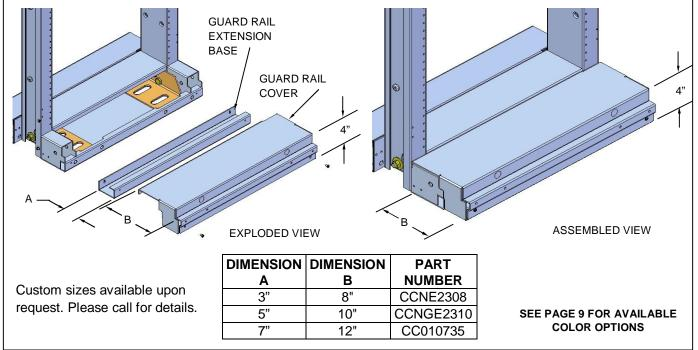
#### NETWORK REAR GUARD RAIL ASSEMBLIES

These guard rail assemblies bolt to the rear of a network rack to increase the footprint of the rack. The fully welded base bolts directly to the rear of the rack and is then secured to the floor with supplied drop-in anchors. The cover secures to the base to complete the installation. Specify color when ordering.



#### NETWORK GUARD RAIL EXTENSION ASSEMBLIES

These extensions increase the footprint of a network rack. These extensions feature an extension base, which fastens to the welded guard rail on the front of the rack, and a cover. Manufactured from 11 gage steel, these guard rail extensions feature a powder coated finish and include all mounting hardware. Specify color when ordering.



## NETWORK FILLER PANELS AND SPACER BOXES

#### **Network Spacer Boxes**

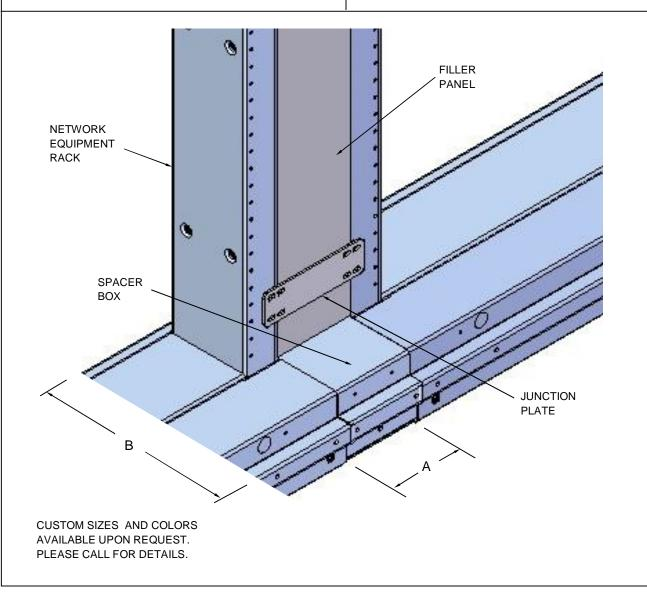
Spacer boxes separate adjacent racks at the base by a specified distance (A) and footprint (B). Spacer box assemblies include junction plates and installation hardware. Specify color when ordering.

SPACER BOXES	DIM B = 12"	DIM B = 15"
DIM A = 2-1/2"	56500086	CCNS2515
DIM A = 5"	56500026	CCNS0515
DIM A = 7-1/2"	CCNS5275	CCNS7515
DIM A = 10"	CCNS5210	CCNS1015

#### Network Filler Panels

Filler panels fill the area between the uprights of adjacent racks. Junction plates and mounting hardware included. Specify color when ordering.

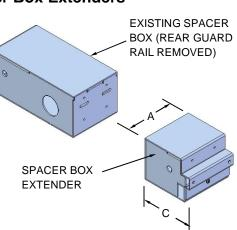
FILLER PANELS	PANEL WIDTH "A"			
RACK HEIGHT	2-1/2"	5"	7-1/2"	10"
7'	56320100	56500023	CCNF0775	CCNF0710
9'	56330100	56500048	CCNF0975	CCNF0910
11'-6"	56340100	56500050	CCNF1175	CCNF1110



# CUSTOM CABINETS & RACKS www.custcab.com NETWORK SPACER BOX EXTENSIONS, GUARD RAIL EXTENSIONS AND TRANSITION BUMPERS

#### **Network Spacer Box Extenders**

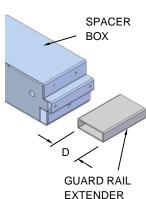
Spacer box extenders increase the footprint of a spacer box to match adjacent bays. Extenders are bolted to an existing spacer box in place of the removable guard rail. Mounting hardware included. Specify color when ordering.



#### Network Spacer Box Guard Rail

#### Extenders

Guard rail extenders increase the footprint of a spacer box to match adjacent bays. Extenders will fit front or rear of spacer boxes. Mounting hardware included. Specify color when ordering



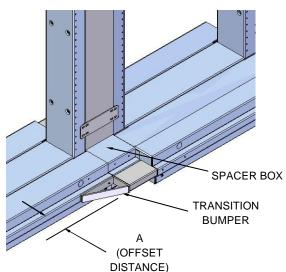
Custom sizes available upon request. Please call for details

SPACER BOX EXTENDERS	DIM C = 3"	DIM C = 5"
DIM A = 2-1/2"	CCNSE2503	CC120500
DIM A = 5"	CCNSE0503	CC120400

#### **Transition Bumpers**

These details provide a gradual transition between adjacent racks of varying footprints. Network transition bumpers are formed from 3/16" thick. steel and feature a powder coat finish. Mounting hardware is included. Specify color when ordering. For custom sizes, please call.

GUARD RAIL EXTENDERS	DIM D = 1"	DIM D = 2"	DIM D = 3"
DIM A = 2-1/2"	CC010775	CC010776	CC010060
DIM A = 5"	CC010773	CC010774	CC010031

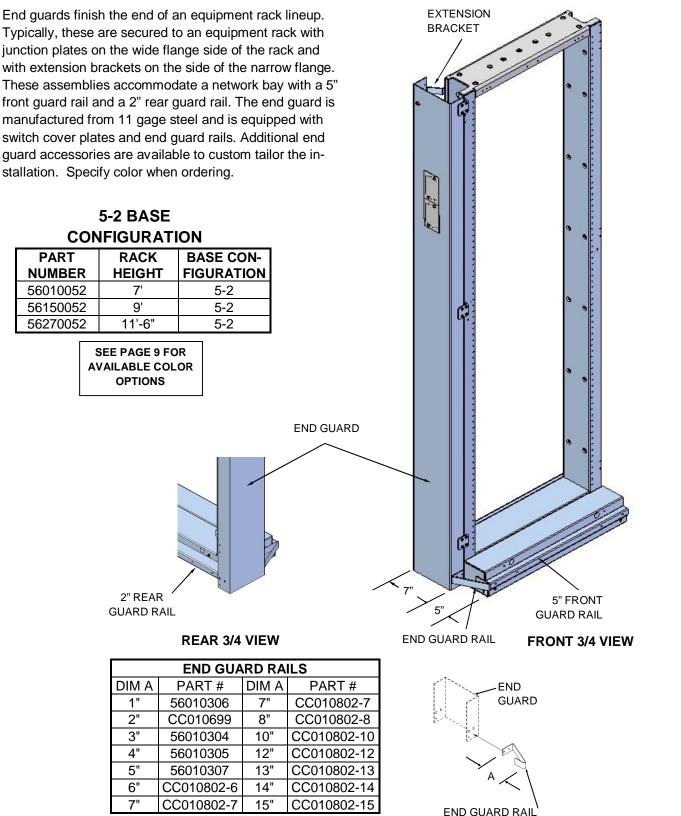


#### SEE PAGE 9 FOR AVAILABLE COLOR OPTIONS

OFFSET DISTANCE	1"	2"	3"	4"	5"	6"
PART #	CCNB0001	CCNB0002	CCNB0003	CCNB0004	CCNB0005	CCNB0006
	•					•
OFFSET DISTANCE	7"	8"	9"	10"	12"	15"

### **NETWORK END GUARDS**

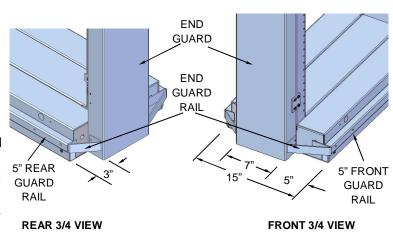
#### End Guard Assemblies (5-2 Footprint)



### **NETWORK END GUARDS**

#### End Guard Assemblies (5-2 Footprint)

End guards finish the end of an equipment rack lineup. Typically, these are secured to an equipment rack with junction plates on the wide flange side of the rack and with extension brackets on the side of the narrow flange. These assemblies accommodate a network bay with a 5" front guard rail and a 5" rear guard rail. The end guard is manufactured from 11 gage steel and is equipped with switch cover plates and end guard rails. Additional end guard accessories are available to custom tailor the installation. Specify color when ordering.



#### 5-5 BASE CONFIGURATION

PART NUMBER	RACK HEIGHT	BASE CON- FIGURATION
56010055	7'	5-5
56150055	9'	5-5
56270055	11'-6"	5-5

SEE PAGE 9 FOR AVAILABLE COLOR OPTIONS

#### End Guard Assemblies (5-2 Footprint)

End guards finish the end of an equipment rack lineup. Typically, these are secured to an equipment rack with junction plates on the wide flange side of the rack and with extension brackets on the side of the narrow flange. These assemblies accommodate a network bay with a 6" front guard rail and a 1" rear guard rail. The end guard is manufactured from 11 gage steel and is equipped with switch cover plates and end guard rails. Additional end guard accessories are available to custom tailor the installation. Specify color when ordering.

	ND ARD 1" FRONT GUARD RAIL
END GUARD RAIL	END GUARD RAIL
REAR 3/4 VIEW	FRONT 3/4 VIEW

#### 6-1 BASE CONFIGURATION

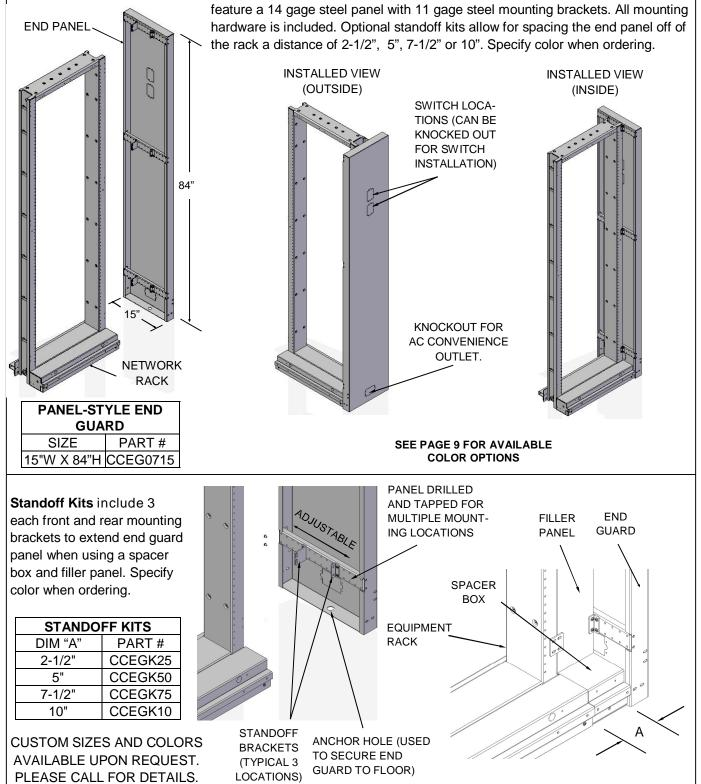
PART NUMBER	RACK HEIGHT	BASE CON- FIGURATION
56010061	7'	6-1
56150061	9'	6-1
56270061	11'-6"	6-1

SEE PAG	SE 9 FOR
AVAILABL	E COLOR
OPTIONS	

## CUSTOM CABINETS & RACKS www.custcab.com PANEL-STYLE END GUARD

#### Panel-Style End Guard

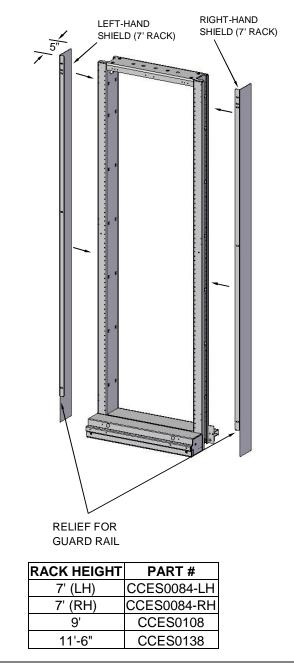
These end guards finish the end of a lineup with a 15" footprint. The panel features multiple mounting locations to custom match the end guard to the footprint of the rack to which it is secured in 1" increments. These end guards



### NETWORK FLUSH END SHIELDS AND AC RACEWAY

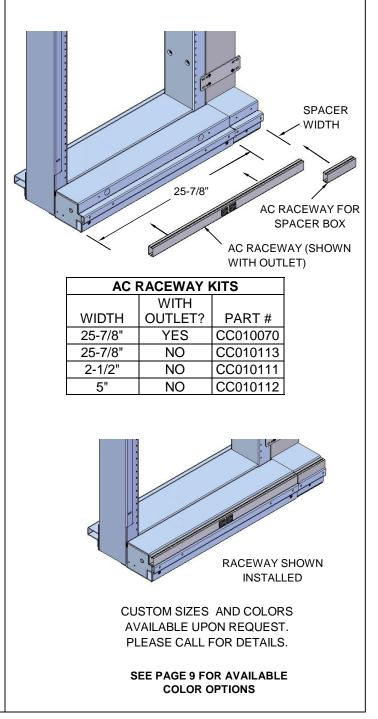
#### **Flush End Shields**

Flush end shields cover the duct on the side of an equipment rack. These shields are full-length and extend from the floor to the top of the rack. Please specify left-hand or right-hand application when or-dering for 7' racks. Flush end shields for 9' and 11'-6" racks are universal and will fit both left-hand and right-hand applications. Manufactured from 11 gage steel and feature a powder coated finish. Specify color when ordering.



#### **AC Raceway Kits**

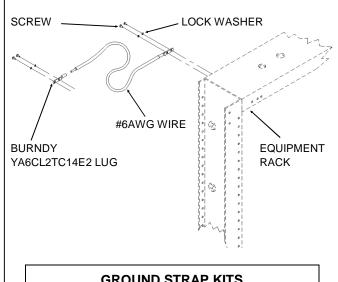
These AC raceway kits allow for access to AC power along the base of network racks, Wiremold © raceway is all steel construction and utilizes an approved Plugmold© receptacle rated 15A @ 115V. Raceways include mounting hardware and cover clips for splicing from one section to another. Specify color when ordering.



# CUSTOM CABINETS & RACKS www.custcab.com EQUIPMENT RACK GROUND STRAPS AND GROUND BARS

#### **Ground Strap Kits**

These ground strap kits provide a ground for equipment racks and frames. These kits included #6 AWG stranded wire, (2) Burndy© compression lugs, (4) #12-24 x 1/2" Philips head, type F thread cutting screws and (4) lock washers.




GROUND STRAF KITS		
WIRE		
LENGTH	WIRE COLOR	PART #
12"	GRAY	V-0717-12-G
18"	GRAY	V-0717-G
24"	GRAY	V-0717-24-G
36"	GRAY	V-0717-36-G
12"	GREEN	V-0717-12-GN
18"	GREEN	V-0717-GN
24"	GREEN	V-0717-24-GN
36"	GREEN	V-0717-36-GN

Custom ground strap kits can be built to order. Please call for availability.

Don't see what you need? Please call for assistance.

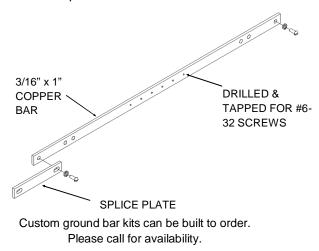
#### **Ground Strap Components**

Custom Cabinets & Racks offers these individual ground strap components to enable installers to customize grounding installations. Cable, lugs, screws and lock washers are available separately.



#### 23" Equipment Rack Ground Bar Kit

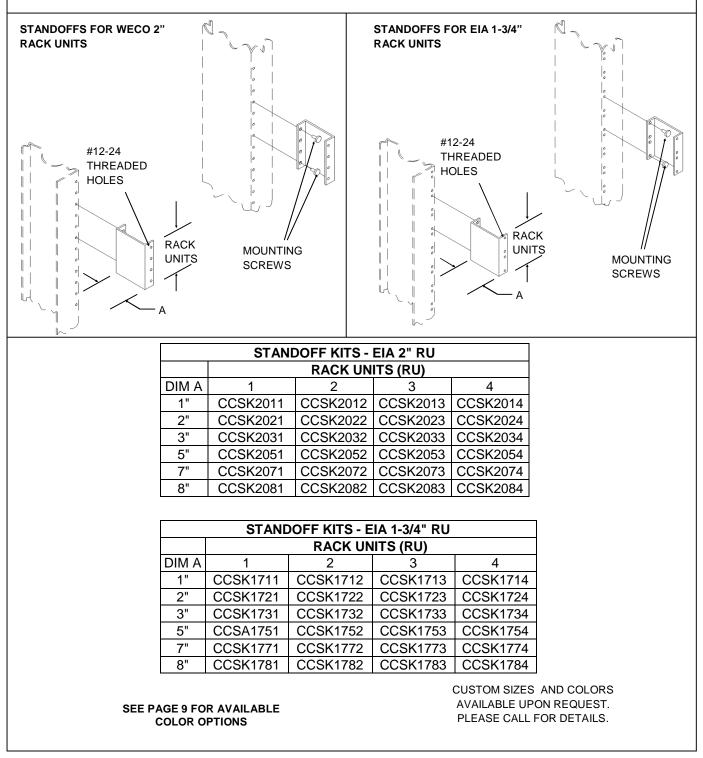
This copper ground bar can be used in 23" equipment racks. Order part number **CC010377** 



### **EQUIPMENT STANDOFFS**

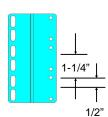
#### **Equipment Standoffs**

Occasionally, it is necessary to stand equipment off of the mounting rail of the equipment rack by a measured distance. These equipment standoffs relocate the equipment mounting surface by use of a pair of channels and mounting hardware. Channels are formed from 11 gage steel and feature #12-24 UNC threads for equipment mounting. Available in WECO 2" and EIA 1-3/4" hole spacing. Specify color when ordering.



## CUSTOM CABINETS & RACKS www.custcab.com **ADAPTER PLATE KITS**

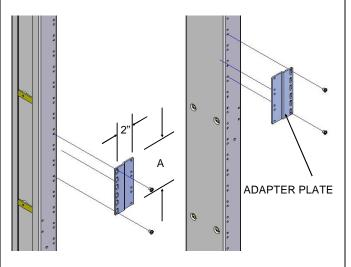
#### Adapter Plate Kits With EIA 1-3/4" Mounting Holes



These adapter plate kits allow for mounting 19" equipment in 23" equipment racks. Adapter plates feature a slotted mounting face that allow for installation on EIA 1-3/4" or WECO 2" mounting spaces. Mounting holes are drilled and

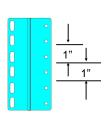
EIA 1-3/4" MOUNTING tapped for #12-24 mounting screws on EIA 1-3/4" spacing.

Mounting hardware included. Manufactured from 11 gage steel with a powder coated finish. Specify color when ordering.



ADAPTER PLATE KITS FOR EIA 1-3/4" MOUNTING HOLES		
MOUNTING A (OVERALL SPACES LENGTH) PART #		PART #
1	1-11/16"	CCRA1175
2	3-7/16"	CCRA2175
3	5-3/16"	CCRA3175
4	6-15/16"	CCRA4175
5	8-11/16"	CCRA5175
43	76"	CCRA7175

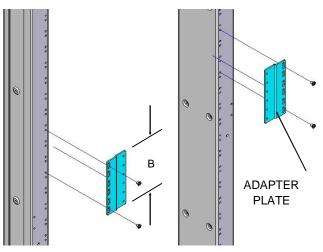
#### Adapter Plate Kits with WECO 2" Mounting Holes



These adapter plate kits allow for mounting 19" equipment in 23" equipment racks. Adapter plates feature a slotted mounting face that allow for installation on EIA 1-3/4" or WECO 2" mounting spaces. Mounting holes are drilled and tapped for #12-24 mounting screws on WECO 2"

WECO 2" MOUNTING

spacing. Mounting hardware included. Manufactured from 11 gage steel with a powder coated finish. Specify color when ordering.



ADAPTER PLATE KITS FOR WECO 2" MOUNTING HOLES		
MOUNTING B (OVERALL SPACES LENGTH) PART #		
1	1-15/16"	CCRA1200
2	3-15/16"	CCRA2200
3	5-15/16"	CCRA3200
4	7-15/16"	CCRA4200
5	9-15/16"	CCRA5200
38	76"	CCRA7200

**SEE PAGE 9 FOR AVAILABLE** COLOR OPTIONS

CUSTOM SIZES AND COLORS AVAILABLE UPON REQUEST. PLEASE CALL FOR DETAILS.

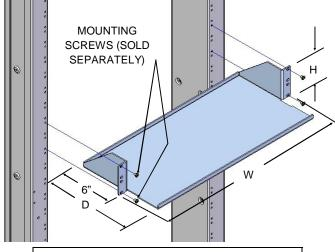
### **EQUIPMENT RACK SHELVES**

CUSTOM SIZES AND COLORS AVAILABLE UPON REQUEST. PLEASE CALL FOR DETAILS.

Page 47

#### **Universal Equipment Shelves**

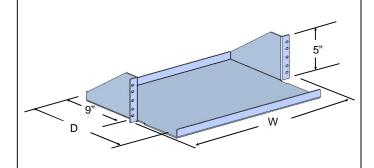
These shelves are suitable for a variety of uses for equipment weighing 75 pounds or less. Manufactured from 11 gage steel with a powder coated finish. Mounting screws sold separately. Specify color when ordering.



UNIVERSAL EQUIPMENT SHELVES			
W	Н	D	PART #
19"	2 RU	10"	CCSH1019
19"	2 RU	12"	CCSH1219
23"	2 RU	10"	CCSH1023
23"	2 RU	12"	CCSH1223

#### **Heavy Duty Equipment Shelves**

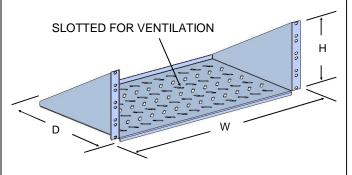
These rugged shelves are formed from 10 gage. steel and are suitable for equipment up to 125 pounds. Powder coated finish. Mounting screws sold separately. Specify color when ordering.



HEAVY DUTY EQUIPMENT SHELVES			
W	HEIGHT	D	PART #
19"	5"	16"	CCSH1619
19"	5"	18"	CCSH1819
23"	5"	16"	CCSH1623
23"	5"	18"	CCSH1823

#### **Ventilated Shelves**

These cantilever style shelves are formed from 14 gage steel and feature a staggered slot design for ventilation. Available in heights ranging from 1 RU to 4 RU. These shelves feature a powder coated finish. Mounting screws sold separately. Specify color when ordering.



VENTILATED SHELVES			
W	Н	D	PART #
19"	1 RU	12"	VCSH1201
19"	2 RU	12"	VCSH1202
23"	1 RU	12"	GCSH1201
23"	2 RU	12"	GCSH1202
23"	1 RU	15"	GCSH1501
23"	2 RU	15"	GCSH1502

SEE PAGE 9 FOR AVAILABLE
COLOR OPTIONS

MOUNTING SCREWS SOLD INDIVIDUALLY (YELLOW ZINC FINISH)		
SIZE PART #		
#10-32 X 1/4" H-0367		
#10-32 X 3/8" H-0368		
#12-24 X 1/4 V-0714		
#12-24 X 3/8" V-1130		
ALL PHILLIPS PAN HEAD		

## CUSTOM CABINETS & RACKS www.custcab.com STIFFENER PLATES AND BLANK PANELS

#### **Stiffener Plates**

These plates fill in unused mounting spaces in equipment racks and add rigidity to the frame. Panels are manufactured from 14 gage steel with a powder coated finish. Please specify color when ordering. Panels include #12-24 mounting screws.

STIFFENER PLATES	
DIMENSION	

DIMENSION	
А	PART #
7-1/2"	CC010527
3"	CC010527-3
4"	CC010527-4
6"	CC010527-6

SEE PAGE 9 FOR AVAILABLE COLOR OPTIONS

CUSTOM SIZES AND COLORS AVAILABLE UPON REQUEST. PLEASE CALL FOR DETAILS.

#### **Blank Panels**

These panels are used to fill unused space in equipment racks for appearance and airflow control. Panels are manufactured from 16 gage steel and feature a powder coated finish. Panels include #12-24 mounting screws. Specify color when ordering.

BLANK PANELS (1-3/4")		
RU	WIDTH = 19"	WIDTH = 23"
1	CCBL1901	CCBL2301
2	CCBL1902	CCBL2302
3	CCBL1903	CCBL2303
4	CCBL1904	CCBL2304
5	CCBL1905	CCBL2305

CUSTOM SIZES AND COLORS AVAILABLE UPON REQUEST. PLEASE CALL FOR DETAILS.

