


THE SAM 450 RAISES THE BAR ON SO MANY LEVELS

DECADES OF STAGING AND MANUFACTURING EXPERIENCE COMBINED



NO LIMITS TO WHAT YOU CAN DO

66,000 LBS RIGGING CAPACITY



FLY BAYS

- 10' wide (free of cable) 6,000 lbs /side (1)
- 20' wide (with a box truss corner post) up to 10,000 lbs capacity /side - (2)

LIGHTING

Movable beams to rig anywhere under the roof




SOUND RIGGING FEATURES

- 3,000 lbs PA sound rigging point (3)
- Front corner truss with an additional 2,000 lbs capacity to fly subs behind the PA (4)

FOH

- 5 front overhang pipes of 1,000 lbs each (5)
- 3' canopy (6)



SAM450

MULTIPLE CONFIGURATIONS



STANDARD

44' x 38' 6" with 16' x 16' extension deck

10' Fly Bays / Overall width: 68'

EXTENDED


Covered wings, Crossover & Loading Dock

20' Fly Bays / Overall width: 89'



A customized trailer, the crossover (60' x 12') loading dock levels hydraulically to stage height.

Modular 16' x 20' (covered on 16') up to 16' x 40' (covered on 32')



- Rigging multiple large screens
- Six (6) roof trusses with a capacity of 6,000 lbs each



Header banner

- with 10' flybays: up to 66' x 5'
- with 20' flybays: up to 87' x 5'

Side Banners

- with 10' flybays: up to 10' x 26'
- with 20' flybays: up to 20' x 26'

LED roof top

• up to 46' x 5'



MAXIMUM WEATHER PROTECTION

RETRACTABLE BACKDROP AND BANNERS

Wind resistance up to:

- 115 mph (185 km/h)
- 77 mph (123 km/h) with windwalls



SAFETY AND QUALITY

CUTTING EDGE BOLTED TRUSSES

We use the latest in digital manufacturing technology for improved strength and precision

- Built and tested up to 2 times the permitted load
- Engineering certifications by Stageline and US McLaren
- Engineering is based on the IBC International Building Code and NBC, Canadian Building Code



Most Widely used

Around 25,000 events per year in over 45 countries.

Exceptional durability and reliability

Built to last 20 years and more with proper care and maintenance.

Provider of safe staging environments for 30 years

Highest wind resistance - up to 115 mph (185 km/h) without windwalls and 77 mph (123 km/h) with windwalls. No incident causing an injury due to a breakdown of equipment.

Outstanding value

Low operation and maintenance cost. High resale value even after 10 years.

Certification

Each stage complies with road regulations. Stageline provides complete engineering certification for both structural design and rigging capacity for all countries. Certified documents available for each state and province of the US and Canada.

Environmentally responsible

All products are manufactured in Stageline's state of the art LEED® certified facility integrating the latest environmental technologies.

Award-winning

Our company and products have achieved high acclaim in the industry and have won several engineering and event industry awards.













SAM450 TECHNICAL SPECIFICATIONS

Values indicated are nominal. Due to STAGELINE'S product improvement policy, technical specifications may change without notice.

† Please refer to rigging plan.

TRAILER			
Length	47' 11"	14.61 m	
Width	8' 6"	2.59 m	
Height	13' 5"	4.10 m	
STAGE FLOOR			
Length and Depth	44' 0" x 38' 4"	13.41 x 11.70 m	
Length and Depth with Extension Platforms	90' 3" x 42'	27.52 x 12.80 m	
Height from the ground	5' 3" to 6' 6"	1.60 to 1.98 m	
Design Live Load	150 lbs /ft²	732 kg /m²	
Type of Surface	Plywood on aluminum		
Modular Covered Wings	16' x 16' up to 16' x 32' /side	4.9 x 4.9 m to 4.9 x 10 m /side	
ROOF			
Length and Depth with canopy	46' 7" x 41' 8"	14.20 x 12.71 m	
Type of Surface	Fiberglass bonded on alumimun		
Rigging Height	24' 8" to 26' 9" (T3 US to T3 DS)	7.52 to 8.15 m	
Maximum Height with Banners	39' 7" to 40' 10"	12.07 to 12.45 m	
Load Bearing Capacity †:	66,000 lbs	29,937 kg	
6 Trusses (T1s, T2s and T3s)	6,000 lbs (each)	2,720 kg (each)	
10 Front Overhang Points	up to 1,000 lbs (each)	up to 454 kg (each)	
2 Cantilevered Side Overhang Truss	6,000 lbs (each)	2,722 kg (each)	
	10' length	3.05 m length	
2 Line Array Rigging Beams per side*	4,000 lbs /side	1,814 kg /side	
	6' 3" length	1.91 m length	
2 Side Overhang Truss Extensions*	10,000 lbs (each)	4,535 kg (each)	
2 Front Corner Overhang Beam*	3,000 lbs /side	1,360 kg /side	

^{*} Optional

		•

827 L'Ange-Gardien Blvd., L'Assomption Quebec, Canada J5W 1T3 1 450.589.1063 / North America 1 800.267.8243 stageline.com

