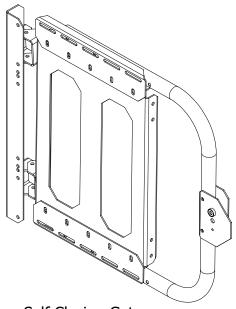
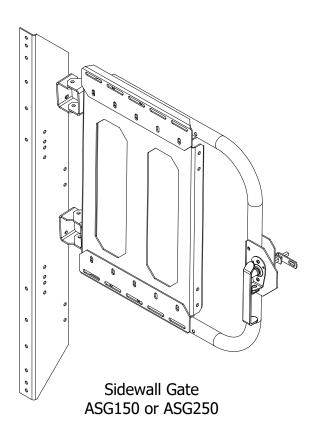
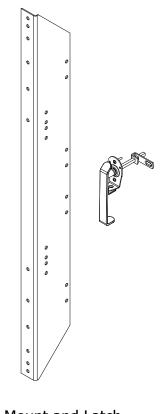
A-SERIES GATE PART NUMBERS			
PART NUMBER DESCRIPTION			
ASG100 A-Series Self Closing Gate Galvanized			
ASG150 A-Series Sidewall Gate Galvanized			
ASG200	A-Series Self Closing Gate Yellow		
ASG250 A-Series Sidewall Gate Yellow			
ASG050	Gate Wall Mount and Latch Galvanized		
	(converts self closing gate into sidewall gate)		



Self Closing Gate ASG100 or ASG200





Wall Mount and Latch ASG050

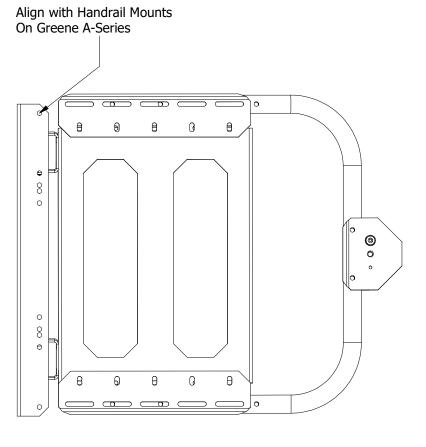


DRAWN Mike Adams	5/28/2015		Surana Calumia d Ch		
CHECKED			Greene Galvanized St	airs	
QA		TITLE			
MFG					
APPROVED		ASG100 Series Gate Instructions			
		SIZE	DWG NO	REV	
		Ä	ASG100 Gate In	1	
		SCALE	7.56100 Gate 1	7	

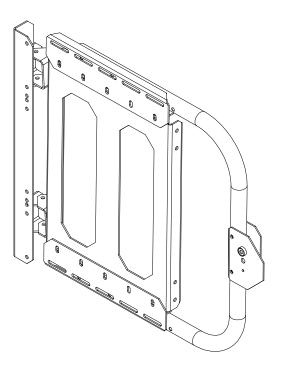


TOP Hinge Left Hinge Gate Mount Suppressed





Off/Below Platform View



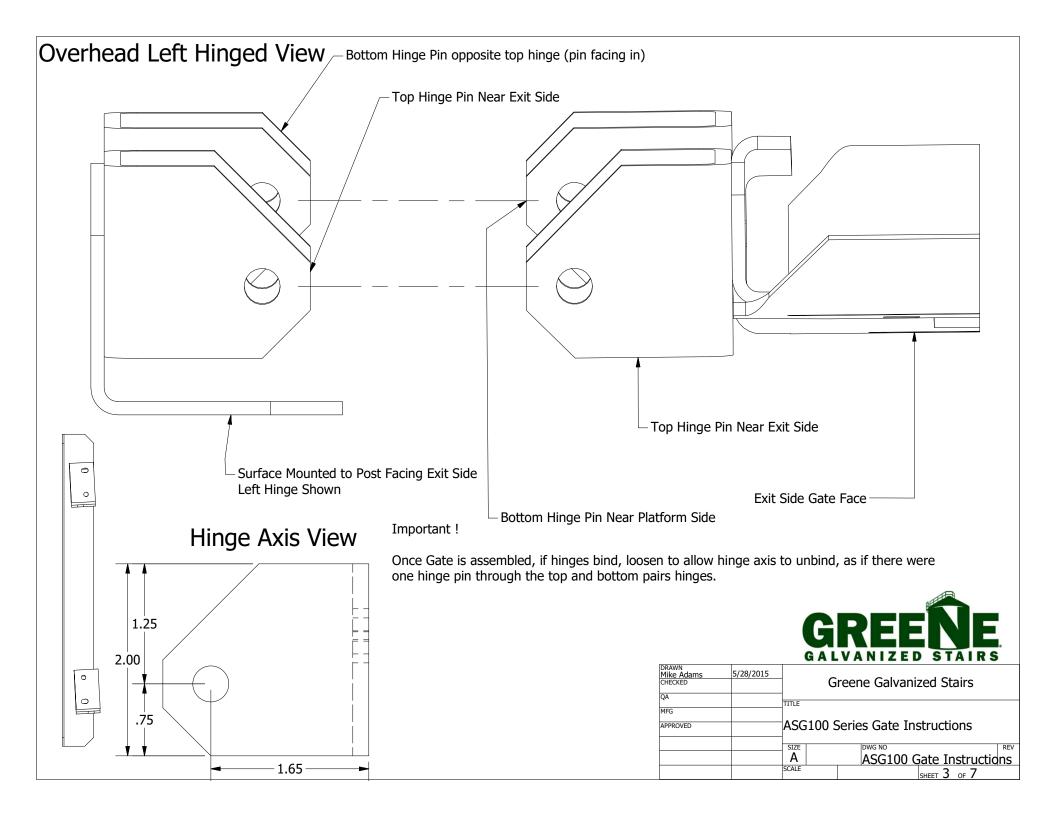
Hinge Left Facing Outside of Inswinging Gate

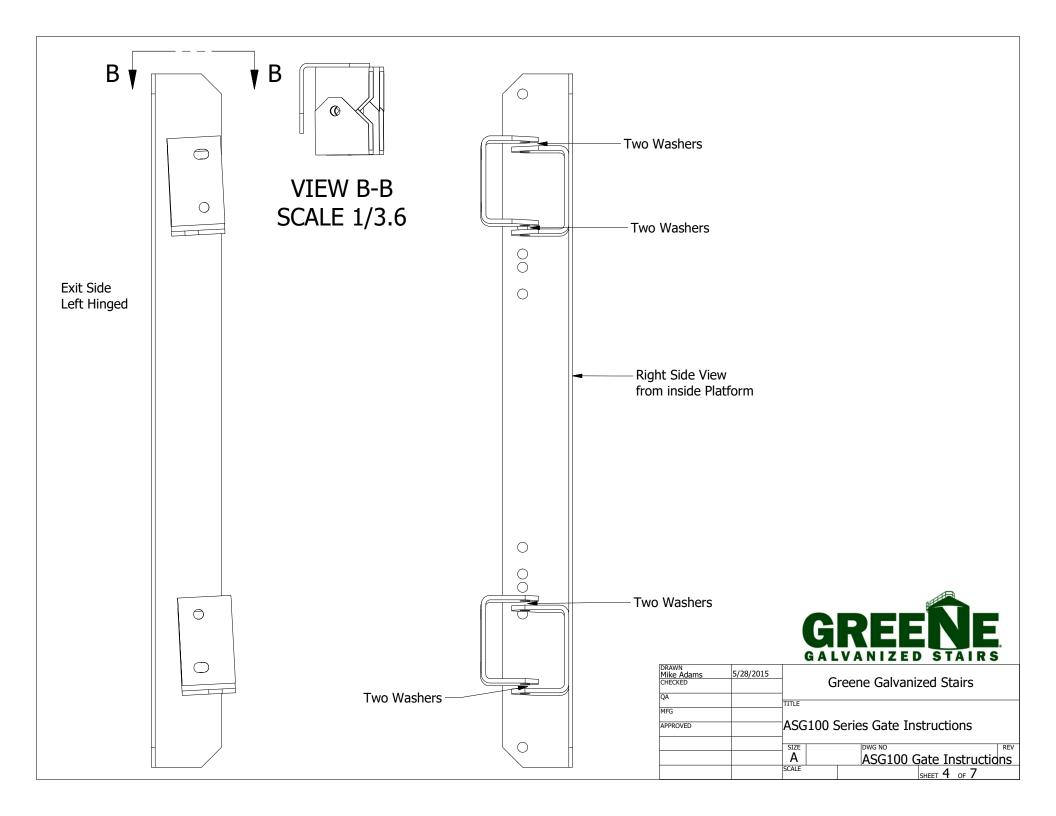
Reverse for Right Hinged Gate. Gate should swing upward as it swings in, then gate should return closed by gravity after released.

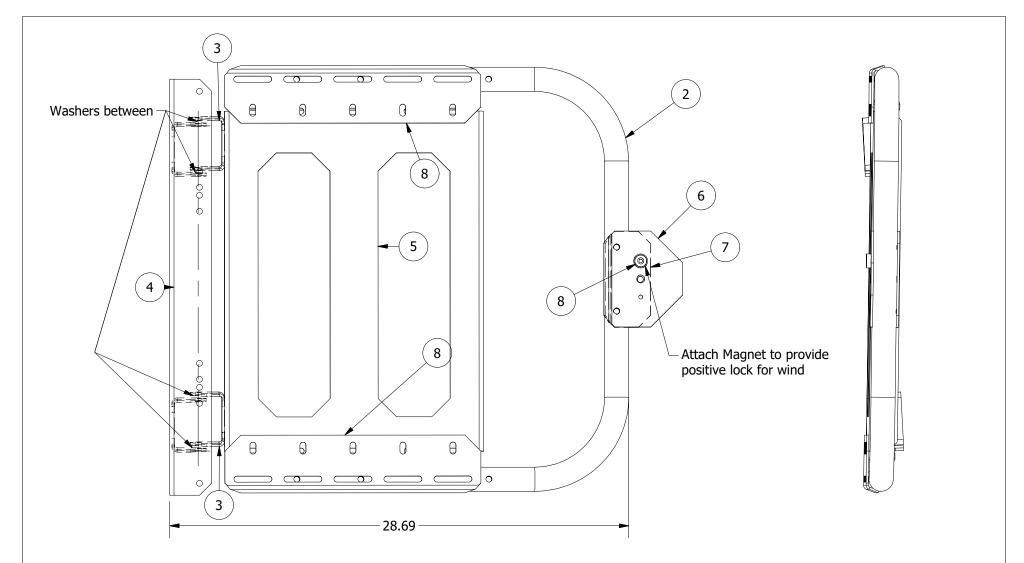
Hinge Axis should be aligned so that a single rod could pass through all hinge holes at the same time See Page 3



		GALUARILLE GIAIRG					
DRAWN Mike Adams	5/28/2015		_				
CHECKED		Greene Galvanized Stairs					
QA		TITLE					
MFG							
APPROVED		ASG100 Series Gate Instructions					
		SIZE		DWG NO	l RFV		
		A		ASG100 Gate Inst			
		SCALE		SUEET 2 OF	7		



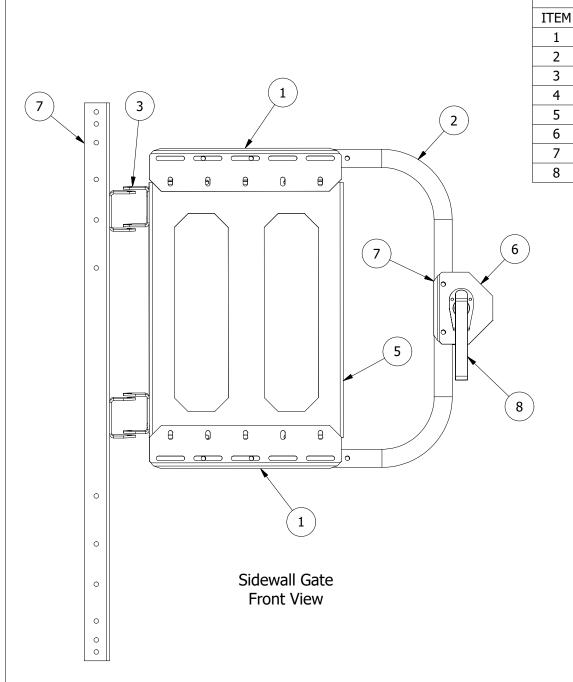




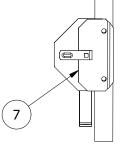
	PARTS LIST - ASG100 GATE					
ITEM	QTY	PART NUMBER	DESCRIPTION			
1	2	ASG-104	Pipe Mount Plate			
2	1	ASG-105	1.5" Gate Pipe			
3	4	ASG-102	Offset Hinge			
4	1	ASG-101	Hinge Gate Mount			
5	1	ASG-103	Gate Base Plate			
6	1	ASG-106	Latch Mount			
7	1	ASG-107	Latch Support			
8	1	HW-Magnet	Magnet and Fasteners			



Mike Adams CHECKED	5/28/2015	Gre	eene Galvanized Stairs		
QA					
		TITLE			
MFG					
		1001000			
APPROVED		ASG100 Series Gate Instructions			
		SIZE	DWG NO REV		
		Α	ASG100 Gate Instructions		
		SCALE	SHEET 5 OF 7		



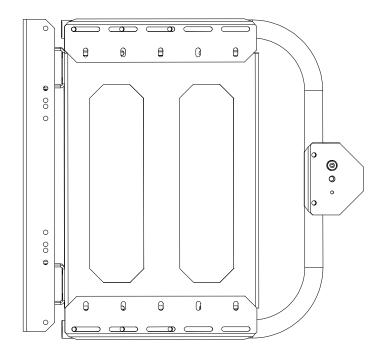
	PARTS LIST - ASG150 GATE				
ITEM	QTY	PART NUMBER	DESCRIPTION		
1	2	ASG-104	Pipe Mount Plate		
2	1	ASG-105	1.5" Gate Pipe		
3	4	ASG-102	Offset Hinge		
4	1	ASG-103	Gate Base Plate		
5	1	ASG-106	Latch Mount		
6	1	ASG-107	Latch Support		
7	1	ASG-109	Galvanized Gate Wall Base		
8	1	HW-Latch	Gate Latch Hardware Package		



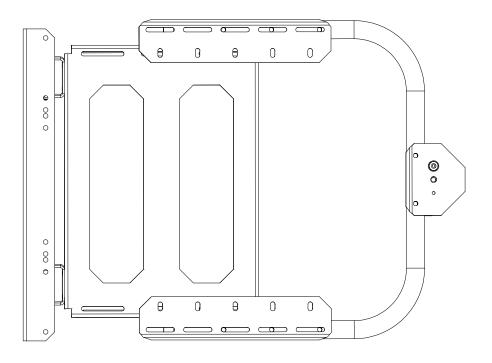
Back View of Latch Support



DRAWN Mike Adams	5/28/2015			<b>.</b>	
CHECKED		Gi	reene Galvanized	Stairs	
QA		TITLE			
MFG		1			
APPROVED		ASG100 Series Gate Instructions			
		SIZE	DWG NO	REV	
		Α	ASG100 Gate	Instructions	
		SCALE	CUEET		



Narrow Adjustment Position



Wide Adjustment Position



		GALLANIEL GIAING					
DRAWN Mike Adams	5/28/2015		_				
CHECKED		Greene Galvanized Stairs					
QA		TITLE					
MFG							
APPROVED		ASG100 Series Gate Instructions					
		SIZE		DWG NO		REV	
		A		ASG100 G	ate Instruct	ions	
		SCALE			curry 7 or 7		