ISSN: 2393-9028 (PRINT) | ISSN: 2348-2281 (ONLINE)

Product Reviews based on Location using N-gram Model and SVM Classifier

Kajal S. Varma¹, Mrs. Arpana Mahajan², Dr. Sheshang D. Degadwala ³
^{1,2,3}Computer Engineering, Sigma Institute of Engineering, GTU, Vadodara, India
(¹varmakajal94@gmail.com, ²mahajan.arpana@yahoo.com, ³sheshang13@gmail.com)

Abstract— Nowadays everyone is using social media. Twitter is the mostly used in overall world. On twitter people can share everything and they can discuss on every topic. Twitter have large database and it is updating the all information in every second. Online customer reviews serve to highlight positively or negatively various aspects of your business, including products, services, purchase interactions or customer support engagements. We are using online and offline twitter dataset on different types of features like synonyms, pos tags, emoticons, acronyms, n-gram using different classifiers. SVM is mostly using in sentiment analysis.

Keywords— N-gram; Emoticons; Synonyms; Acronyms; POS tags; SVM, RF.

I. INTRODUCTION

Twitter is the biggest platform of social media. Twitter contains a very valuable information regarding people's reviews on all topics and products. Twitter have very large dataset of people's sentiments. That dataset use for sentiment analysis. We have two types of dataset. i) Online ii) Offline We are using both types of dataset and we get best results of the sentiments. We are doing different types feature extractions methods like synonyms, acronyms, emoticons, pos tags, n-gram and combine features.

A customer review is a review of a product or service made by a customer who has purchased and used, or had experience with, the product or service. Customer reviews are a form of customer feedback on electronic commerce and online shopping sites [2]. Online customer reviews serve to highlight positively or negatively various aspects of your business, including products, services, purchase interactions or customer support engagements.

A thought, view, or attitude, especially one based mainly on emotion instead of reason. Sentiment Analysis is a study of human behavior in which we extract user opinion and emotion from plain text. Attempts to identify the opinion/sentiment that a person may hold towards an object. Using natural language processing, statistics, or machine learning methods to extract, identify, or otherwise characterize the sentiment content of a text unit. It is important to analyze emoticons and suggestions to know the review. Score dictionary does not

provide Synonyms score so need to work on Synonyms features. For company/business to know the rating of their product geographical representation is available. This is used in the different kind of platforms like Social media, ecommerce etc[1].



Fig.1: Proposed Block Digram

II. RELATED WORKS

Over [1] Twitter assessment examination has been a hotly debated issue of research over the most recent couple of years. Nature of the information mined differs generally relying upon the point and the last outcome anticipated. Thus, the systems used to process information and concentrate the required data are diverse in this paper, they have proposed another strategy for estimation examination, where a game plan of tweets to be categorised into 7 distinct classes. The got results exhibit some potential: the accuracy obtained for multiclass appraisal examination in the enlightening list used was 60.2%. In any case, we assume that a more enhanced getting ready set would indicate well presentations.

From this [2] examination, they came to consider different groups that our suspicion scores have a place with both limit smart moreover, subjectivity canny. Pre-described word references or estimation gadgets can't cover the right score of each word in the setting to a sentence, in this manner surrounding a pack of the results from both the instruments' score, they can amass 'absolutely' positive and 'unquestionably' negative tweets. A couple of tweets simply cover news or about other person's opinion on a specific explanation yet consequent to finding the partiality (earnest

IJRECE Vol. 7 ISSUE 1 (JANUARY- MARCH 2019)

conviction, feeling or feeling of a particular individual imparting it) of a tweet we can pack it with conclusion scores and find the extent of the constructive and contrary 'evaluations' and not fair estimations of a sentence.

In [3] paper examined, the meaning has been assumed to the POS of the specific words in the certain Tweet information. Playing available the Sentiment Analysis on the Tweet information isn't like that of the Sentiment Analysis of the other information that is achieved utilizing diverse kind of characterizations.

On [4] Sarcasm location and investigation in electronic life gives in-critical information into the present general appraisal on examples and events continuously. The Twitter API is used to brook tweets with the stamp #sarcasm. In this paper three counts to be particular Logistic Regression, Naïve Bayes and Linear SVC are taken a gander at for accuracy and F-scores are delivered for each estimation independently.

In [5] paper, tried a model by utilizing bolster vector machine on datasets of smarts telephone audits to discover the extremity of estimations and writings whether positive or negative and three words identified with the feeling items to be specific great, awful, super hit. The performing result models tried to get the estimation of exactness, accuracy, review and f-proportion of Support vector machine. SVM accomplished higher exactness and discovered powerful and better one.

In [6] paper, discuss sentiment digging and it's critical for business. It causes them to recognize what purchasers think about their items. Consequently, organizations can have some thought and take choices in view of client's feeling about their items. In this way, organizations can roll out a few improvements in their items as indicated by client's sentiments bitterly. Along these lines, organizations can set up better client driven relationship by giving them what they precisely require. The organizations can discover, draw in and hold clients; they can save money on generation costs by using the gained understanding of client prerequisites. Twitter themes are different. Along these lines, a subject versatile supposition arrangement technique is proposed to adjust the feeling words in view of the theme. The non-content highlights additionally express the feeling of the tweets. The proposed calculation accomplishes better exactness.

III. DIFFERENT METHODS

A. PRE-PROCESSING METHODS

1) Data Collection

Information gathering may be those transform of the gathering everyone information from the website furthermore provision. Which kind about information we necessity 1st we might investigate et cetera try for further transform. Conclusion examination could make connected on Different datasets and might be gathered starting with Different vaults. Current

ISSN: 2393-9028 (PRINT) | ISSN: 2348-2281 (ONLINE)

information might have been gathered from twitter API two sorts for information we camwood utilization.

Online

Online data easily we get from the website and application. But that data how we can use that is the question for us. So first we collect data from online. Millions reviews easily get from internet.

Offline

Offline data is get from the online in csv or excel file. Other option is we can contact to authorized person and request for the data.

2) Tokenization

Pre-Processing is the methodology for separating a stream for gratified up under symbols, words, phrases, or other serious components called as tokens.

- *a)* The rundown of tokens moves toward becoming contribution for further preparing, for example, Parsing or Text mining.
- b) Eliminating all non-English Tweets.
- c) Translating all the tweets collected to the lower case.
- *d)* Converting hash tags to normal words for example: #Happy replaced with Happy.
- e) Removing any unnecessary characters, extra spaces etc.
- f) Expelling accentuation like commas, single/twofold statements question marks, and so on toward the start and end of each word in a tweet. E.g. Happy!!!!!! Supplanted with Happy.

B. FEATURE EXTRACTION METHODS

1) POS tags

Parts-of-speech tagging Parts-of-speech (POS) tagging divides sentences or paragraphs into words and assigning corresponding parts-of-speech information to each word based on their relationship with adjacent and related words in a phrase, sentence, or paragraph. In this paper, a Hidden

Markov Model (HMM) based POS tagger is used to identify the correct POS tag information of given words.

2) Synonyms

It takes every last bit synonyms of expression Furthermore hunt crazy for those lexicon et cetera provide for those outcomes.

Example: useful = skilful, descent, decent and so on.

3) Acronyms

It's converting the short form into full form of words. We made acronyms dictionary. It have all short form of words and also full form of words.

Example: BTW = By The Way

4) Emoticons

These incorporate those number of positive, negative, impartial What's more clowning emoticons. Emoticons capable of unbiased would don't display reasonable feeling for example, `` (. _.)" same time clowning emoticons are ones

IJRECE Vol. 7 ISSUE 1 (JANUARY- MARCH 2019)

utilized at times for humorous or snide proclamations (e. G., ``: P''). [1].

5) N-gram

N-gram is the combination of unigram, bigram and trigram. If score get by trigram then it's consider score of trigram. We check three conditions in N-gram.

6) Afinn

Afinn may be a vocabulary which might have been acquainted by fin Arup Nielsen. It meets expectations on python What's more holds a lexicon for 2477 expressions Furthermore their particular assumption scores. Afinn will be used to relegate schism scores of the information, the place a –ve score demonstrates bad (negative) conclusion and certain score demonstrates certain assumption. Advanced the extent of the score, higher will be the grade from claiming positivity or cynicism. There will be no stated extent inside which Afinn scores would restricted. [2].

7) Lexicon

lexicon, which focused on an animal cantered architecture by Hutto and Gilbert. It active qualitative and quantitative methods. Also, it did not appeal training abstracts and had abundant acceleration to accomplish on alive data. They absolute the aplomb in their dictionary through comparing with added lexicons, such as SentiWordNet, Linguistic Inquiry Chat Count, and General Inquirer. For accurateness of affect analysis, they set the weight to anniversary chat that could be positive, negative, or aloof words. As to weight, for example, the absolute chat 'happy' was adapted into an affect account of 0.52. If an adverb, such as 'so', was added to the sentence, the account added to 0.61 added than a word, 'happy'. On the added hand, an abrogating chat 'sad', had the affect account of -0.48 which is an abrogating number. Thus, the weight of anniversary chat adumbrated the affect account added accurately.

C. CLASSIFICATION METHODS

SVM will be a well-known regulated machine taking in calculation. It may be broadly utilized within design distinguish issues. The development of an ideal hyper plane will be viewed as the fundamental clue behind SVM, which may be utilized to arrangement.

IV. PROPOSED APPROACH

Step 1:- Retrieving Tweets using tweeter API.

Step 2:- Apply Preprocessing

Remove

Special Characters()

Hashtags()

URL()

Common English Words()

Repeated Words()

Step 3:- Replace emoticons into word

:) - happy, etc.

ISSN: 2393-9028 (PRINT) | ISSN: 2348-2281 (ONLINE)

Step 4:- Replace synonyms words with its dictionary words

Glad - Happy, etc.

Step 5:- Apply N-gram Model

Sentence to Word break()

for i=1:all pair

If one_pair()=Ø or value else If two_pair()=Ø or value else If three_pair= Ø or value else score=0 or max(score) end;

Step 6:- Classify using SVM

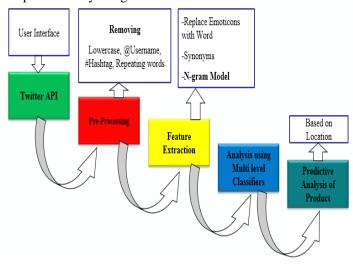


Fig.2: Proposed Block Diagram

V. RESULTS AND ANALYSIS

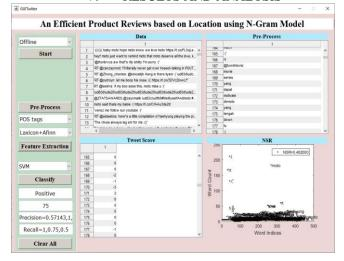


Fig.3: POS Feature + SVM

IJRECE Vol. 7 ISSUE 1 (JANUARY- MARCH 2019)

Fig.4: Hybrid Feature + SVM Table.1: Analysis with SVM

Feature	Accuracy	Precession	Recall	NSR	Result
POS	75.00%	69.25%	83.00%	0.48	False
Emoticons	82.24%	80.44%	82.54%	0.27	True
Synonyms	85.69%	81.34%	84.32%	0.17	True
Acronyms	88.52%	86.15%	87.76%	0.25	True
n-gram	91.25%	89.53%	88.78%	0.042	True
Hybrid	98.10%	96.25%	94.00%	0.06	True

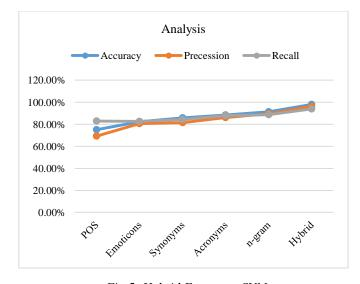


Fig.5: Hybrid Feature + SVM

VI. CONCLUSION

Similarly as Reviews of people need aid greatly advantageous for people and particular organization holder to settling on a few decisions, presented suggested mixture conclusion framework to Audit Movies, Products, Political Party, sport and so on. What's more abridge that utilization new situated

ISSN: 2393-9028 (PRINT) | ISSN: 2348-2281 (ONLINE)

about offers extraction, utilizing machine taking in procedure What's more mixture features (emoticons, synonyms, Acronyms, N-gram etc.) tries with move forward those precision contrast with state-of-the-symbolization strategies. From this research, employments machine taking in method it will make chose that from client internet reviews that which you quit offering on that one may be preferred. Using SVM and Hybrid features getting 98.105 accuracy. In future RF is use for multi-level Classification.

REFERENCES

- [1] Mondher Bouazizi, TOMOAKI OHTSUKI, "A Pattern-Based Approach for Multi-Class Sentiment Analysis in Twitter" IEEE, Vol ume 5, 2017
- [2] Shreya Ahuja1, Gaurav Dubey2 "Clustering and Sentiment Analysis on Twitter Data" International Conference on Telecommunication and Networks (TEL-NET 2017), 2017
- [3] Rashmi H Patil, Siddu P Algur "Sentiment Analysis by Identifying the Speaker's Polarity in Twitter Data" International Conference on Electrical, Electronics, Communication, Computer and Optimization Techniques (ICEECCOT) IEEE, 2017
- [4] Namrata Bhan, Prof. Mitchell D'silva "Sarcasmometer using Sentiment Analysis and Topic Modeling" IEEE, 2017
- [5] Upma kumari, Dr. Arvind K Sharma, Dinesh Soni "Sentiment Analysis of Smart Phone Product Review using SVM Classification Technique" IEEE 2017
- [6] K Lavanya, C Deisy "Twitter Sentiment Analysis Using Multi Class SVM" 2017 International Conference on Intelligent Computing and Control (I2C2'17)
- [7] Quazi Ishtiaque Mahmud, Asif Mohaimen, Md Saiful Islam‡, Marium-E-Jannat"A Support Vector Machine mixed with statistical reasoning approach to predict movie success by analyzing public sentiments" IEEE, 2017
- [8] Zeenia Singla, Sukhchandan Randhawa, Sushma Jain "Sentiment Analysis of Customer Product Reviews Using Machine Learning" 220th International Conference of Computer and Information Technology (ICCIT), 22-24 December, 2017
- [9] Tanjim Ul Haque, Nudrat Nawal Saber, Faisal Muhammad Shah "Sentiment Analysis on Large Scale Amazon Product Reviews" IEEE, 2018
- [10] Zhao Jianqiang,Gui Xiaolin "Comparison Research on Text Pre-proc essing Methods on Twitter Sentiment Analysis" IEEE 2016
- [11] Asmaa M. El-Gazzar, Taha M. Mohamed, Rowayda A. Sadek " A Hybrid SVD-HSV Visual Sentiment Analysis System" IEEE 2017
- [12] M.Sivakumar, Dr.U.Srinivasulu Reddy "Aspect Based Sentiment Analysis of StudentsOpinion using Machine Learning Techniques" IEEE 2017
- [13] Chae Won Park, Dae Ryong Seo "Sentiment Analysis of Twitter Corpus Related to Artificial Intelligence Assistants" IEEE 2018
- [14] Abdeljalil Elouardighi *12, Mohcine Maghfour1, Hafdalla Hammia1, Fatima-zahra Aazi3 "A Machine Learning Approach for Sentiment Analysis in the Standard or Dialectal Arabic Facebook Comments" IEEE 2017
- [15] K Lavanya, C Deisy "Twitter Sentiment Analysis Using Multi-Class SVM" I2C2 2017