

FLOMAX[®] 8 316 SS 2" X 2" 316 SS Self-Priming Centrifugal Pump

FLOMAX[®] 8, 316 SS self-priming centrifugal pumps are capable of creating vacuum sufficient to lift liquids from heights up to 25 feet above the source. Once primed, the pump's built in flapper valve will maintain a full column of liquid in the suction line.

A FLOMAX[®] 8, 316 SS PumPAK[®] is a fully assembled and run tested pump end that can be easily coupled to a number of drivers such as hydraulic motors, 56C and 145TC frame motors and gas engines. A bearing pedestal is also available for T-frame motor or belt drive.

Standard features include a 2" NPT 150# class flat flange on the suction of the pump, a Viton flapper, 2" SAE 4-bolt flat face discharge connection, stainless steel drive sleeve, stainless steel fasteners, renewable 316 SS wearplate, and a semi-open dynamically balanced 316 SS impeller. Options include a 5-blade high flow 316 stainless steel impeller and seals for all types of abrasive and/or corrosive services.

The FLOMAX[®] series of pumps are commonly used in Industrial, OEM, Agricultural and Marine applications, such as: Bilge Pumps, Auxiliary Fire Pumps, Ballast Transfer Pumps, Washdown Pumps, Fertilizer and Pesticide Pumps, Applicators & Sprayers, Blending Pumps, Nurse Tanks, Bulk Transfer Pumps and much more.

SPECIFICATIONS:

Discharge 2" S	SAE 4-bolt flat face
Suction	IPT 150# class flat flange with Viton flapper
Materials of Construction 316	Stainless Steel
Flow Up	to 150 GPM
Head Feet Up	to 100'
Impeller 5.0'	max. diameter, semi-open
Motor Up	to 3HP
Drive Options Close	se coupled to 145TC
Clo	se coupled to 56C
Eng	ine mount to 5.5HP
Eng	ine mount to 6.5HP
Peo	lestal
Pur	nPak [®] (without motor)
Seal carl	oon/ceramic/Viton
	cial seal material combinations available nsult factory)



Application:

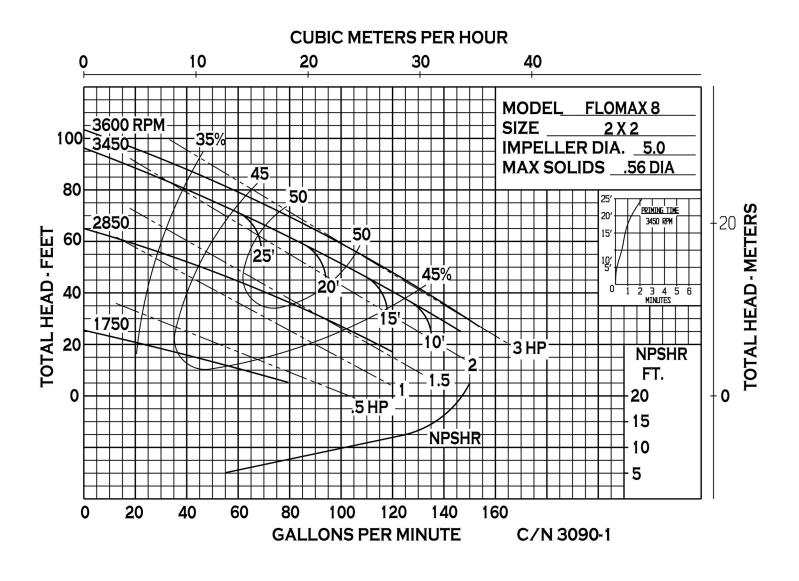
- Agricultural
- Industrial
- Marine
 OEM

Features:

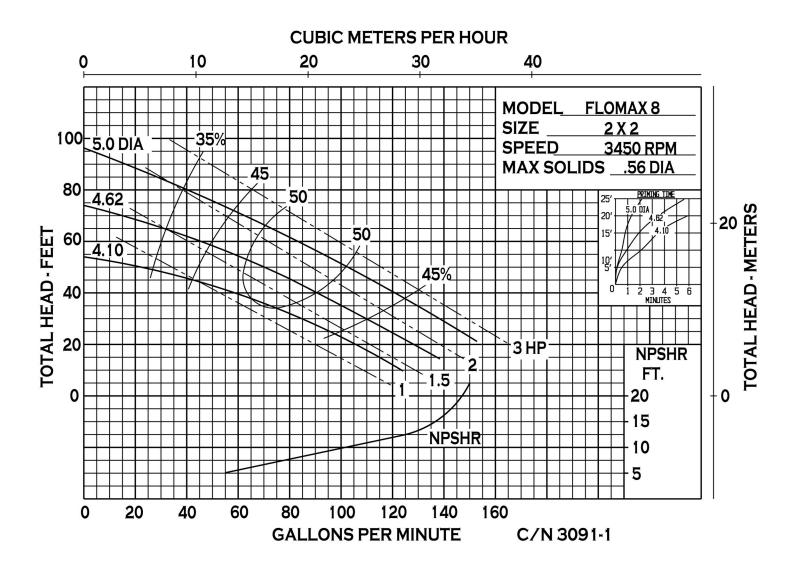
- Renewable wear plate
- Up to 25' suction lift

Options:

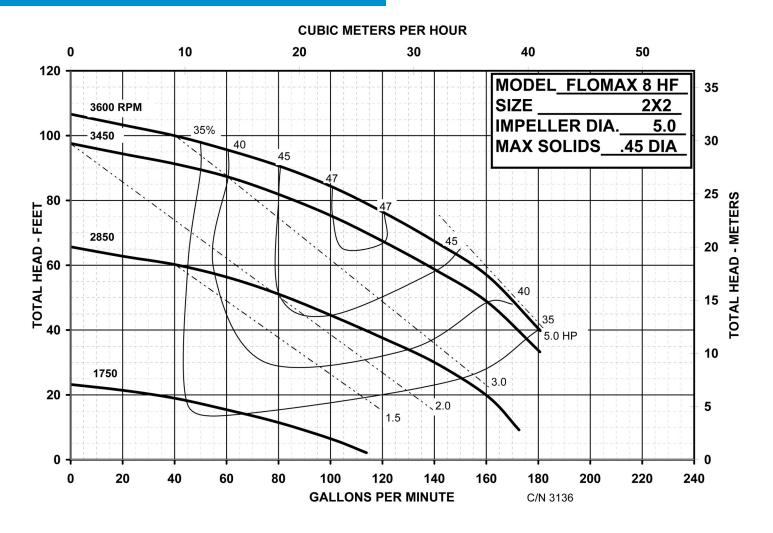
- 5 blade impeller for higher flows
- Available 2" NPT ANSI 150# class discharge flange kit (p/n: 36607)
- Hydraulic motor .37 cu. in.
- Hydraulic motor .45 cu. in.
- Hydraulic motor .58 cu. in.



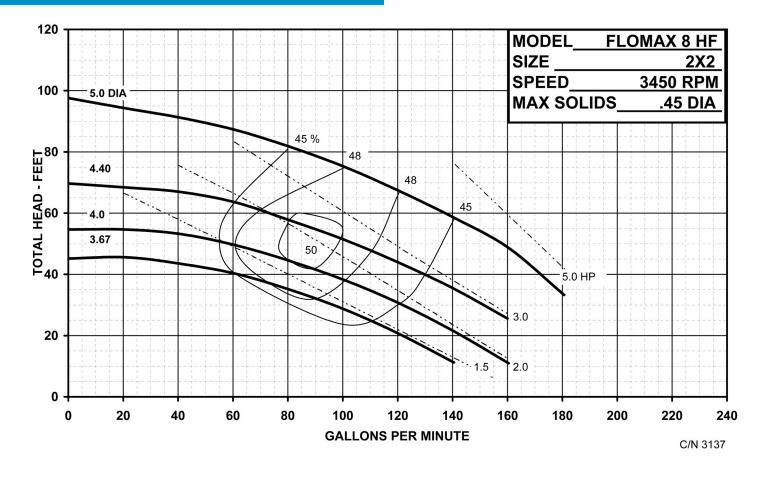




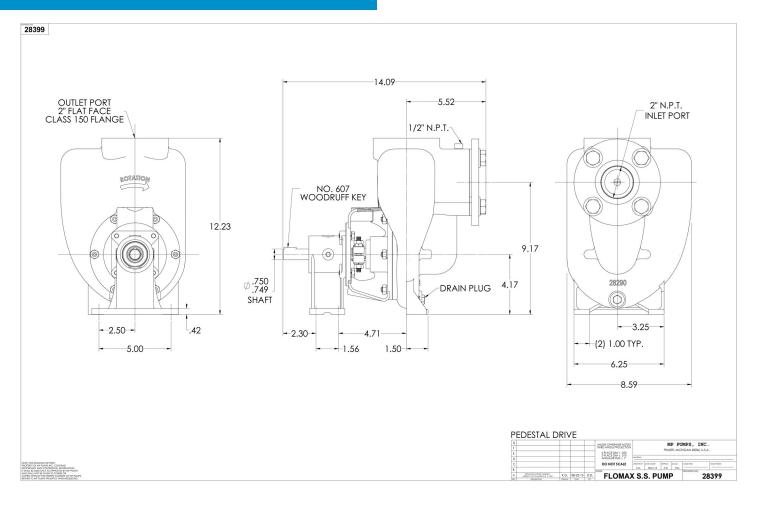




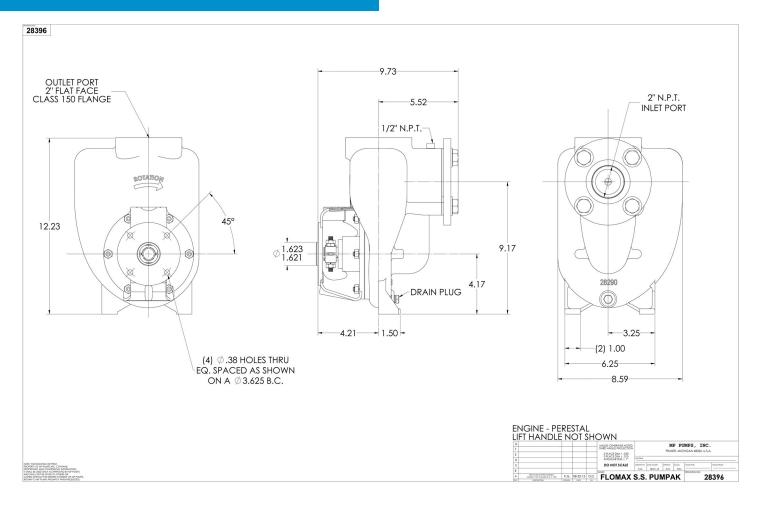




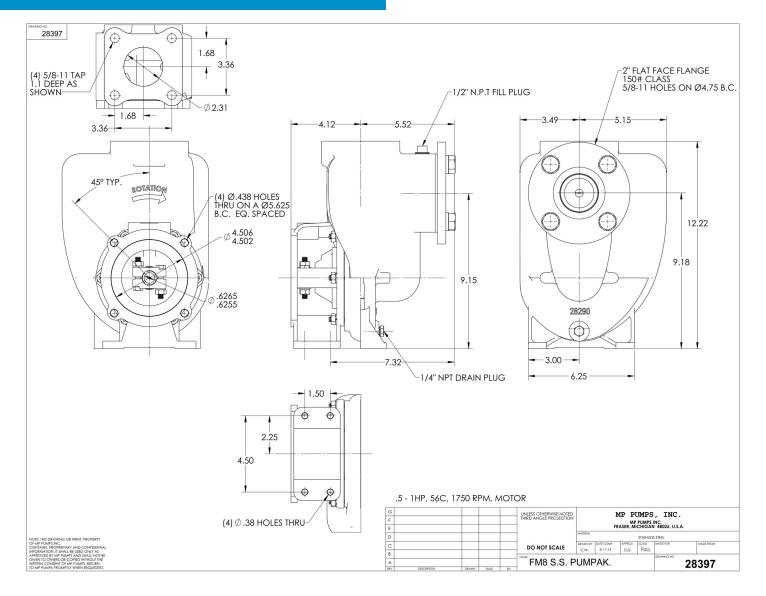




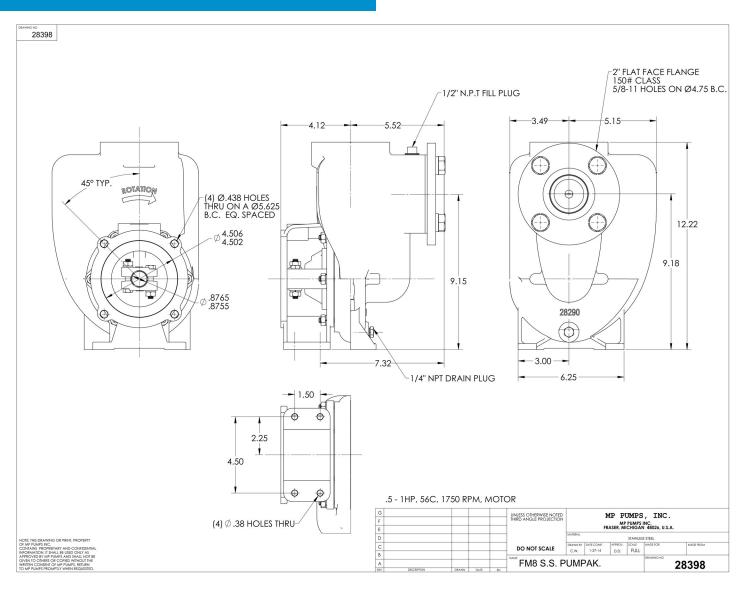







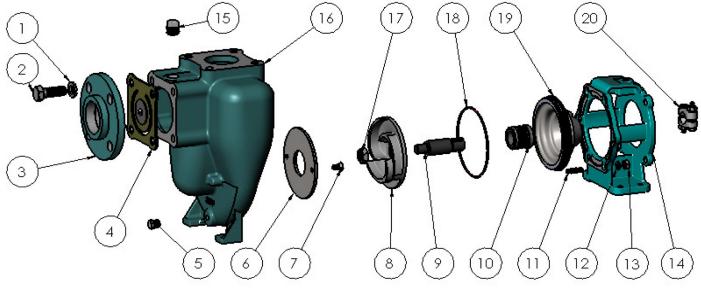










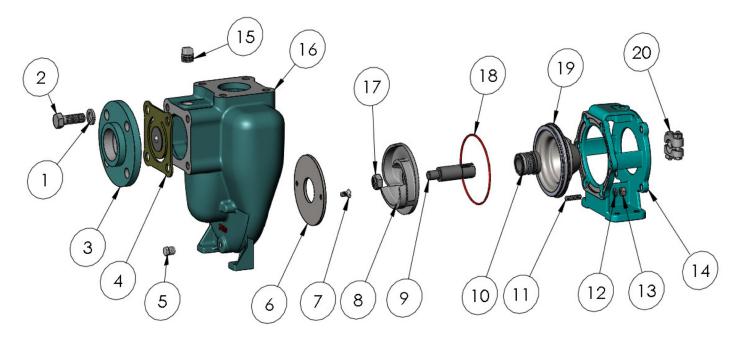


- [PART NO.	ITEM NO.	DESCRIPTION	QTY.	PART NO.	ITEM NO.	DESCRIPTION	QTY.
- 1	26853	1	LOCKWASHER S.S 5/8"	4	21284	13	HEXNUT - 5/16-18 - S.S.	8
	36606	2	HEX HD. CAPSCREW S.S 5/8-11 X 1.75"	4	38708	14	SEAL HOUSING S.S.	1
	36960	3	FLANGE S.S 2" NPT	1	22656	15	PIPE PLUG S.S 1/2" N.P.T.	1
*	37170	4	FLAPPER ASSY VITON	1	28276	16	HOUSING S.S	1
	21267	5	PIPE PLUG - 1/4" N.P.T S.S.	1	29194	17	HEX JAM NUT S.S 5/8-18	1
*	27978	6	WEAR PLATE - S.S.	1	34555	18	O-RING - VITON	1
	28742	7	F.H. CAPSCREW 5/16-18 X 5/8" - S.S.	2	38704	19	SEAL ADAPTER A	1
	22294	8	IMPELLER - S.S Ø5.0	1	23002	20	CLAMP ASSEMBLY S.S.	1
	22253	9	DRIVE SLEEVE - 5/8" - S.S.	1				
*	22272	10	SEAL ASSEMBLY - 1.00" ØT-2100	1				
	28059	11	STUD - 5/16-18 x 1.19" - S.S.	6				
	21238	12	LOCKWASHER - 5/16 - S.S.	8				

*- RECOMMENDED REPLACEMENT PARTS



28398



1									
	PART NO.	ITEM NO.	DESCRIPTION	QTY.		PART NO.	ITEM NO.	DESCRIPTION	QTY.
	26853	1	LOCKWASHER S.S 5/8"	4		21284	13	HEXNUT - 5/16-18 - S.S.	8
	36606	2	HEX HD. CAPSCREW S.S 5/8-11 X 1.75"	4		38708	14	SEAL HOUSING S.S.	1
	36960	3	FLANGE S.S 2" NPT	1		22656	15	PIPE PLUG S.S 1/2" N.P.T.	1
*	37170	4	FLAPPER ASSY VITON	1		28276	16	HOUSING S.S	1
	21267	5	PIPE PLUG - 1/4" N.P.T S.S.	1		29194	17	HEX JAM NUT S.S 5/8-18	1
*	27978	6	WEAR PLATE - S.S.	1	•	34555	18	O-RING - VITON	1
	28742	7	F.H. CAPSCREW 5/16-18 X 5/8" - S.S.	2		38704	19	SEAL ADAPTER A	1
	22294	8	IMPELLER - S.S Ø5.0	1		23003	20	CLAMP ASSEMBLY S.S.	
	28933	9	DRIVE SLEEVE - 7/8" - S.S.	1					
*	22272	10	SEAL ASSEMBLY - 1.00" ØT-2100	1					
	28059	11	STUD - 5/16-18 x 1.19" - S.S.	6					
	21238	12	LOCKWASHER - 5/16 - S.S.	8					

*- RECOMMENDED REPLACEMENT PARTS

