
### Level 3 Theory Study Cards


For HCCC member use-

Cards can be printed for study purposes. The blank pages are inserted so cards will print 2sided correctly!



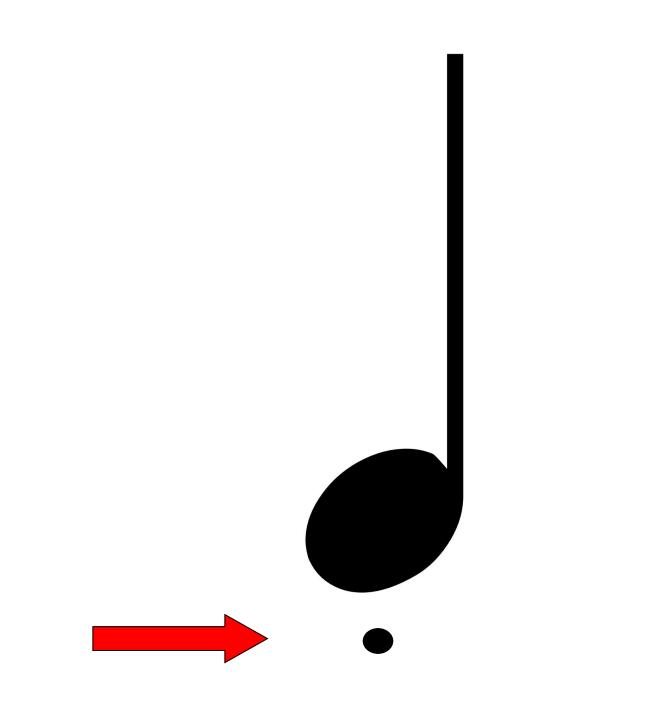
### Sharp-

Indicates to go UP one note, or a half step, to the pitch above



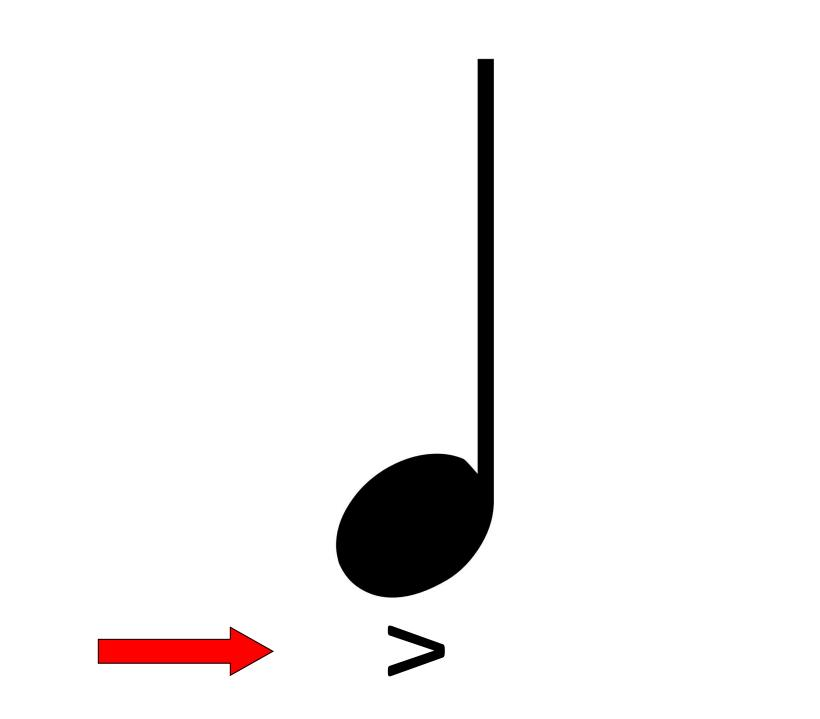
### Flat-

Indicates to go DOWN one note, or a half step, to the pitch below.




#### Staccato-

# Note played or sung short and detached from other notes




#### Accent-

Note played or sung stronger or with more emphasis than other notes




Natural

A natural sign written before a note cancels the previous sharp or flat for that note.



### Crescendo-

# Gradually increase volume or intensity



Decrescendo-Gradually decrease volume or intensity

V)	
Copyright © 2010 Susan R. Paradis	www.SusanParadis.com

#### The Grand Staff-

The grand staff has a treble clef staff and a bass clef staff joined together with a brace and bar line on the left side.




### Allegro-Fast

# Moderato

moderatomoderately



### Allegretto-Moderately fast



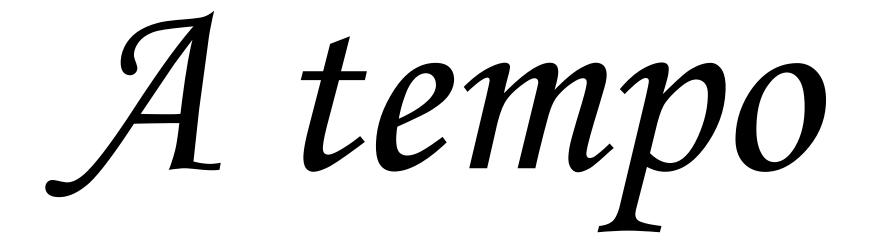
### Andante-Walking speed



### legato-Smooth and connected

# Animato


# animatolively



### a tempo-Return to the original tempo



## similesimilarly

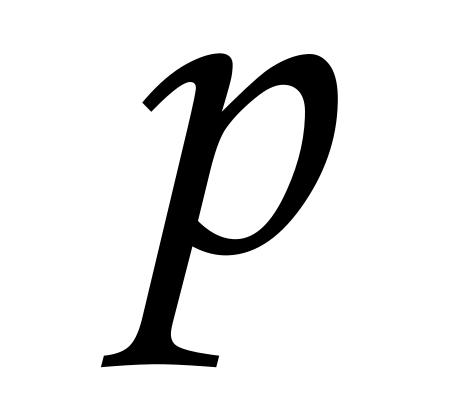


# ritardando

## rit-Gradually get slower

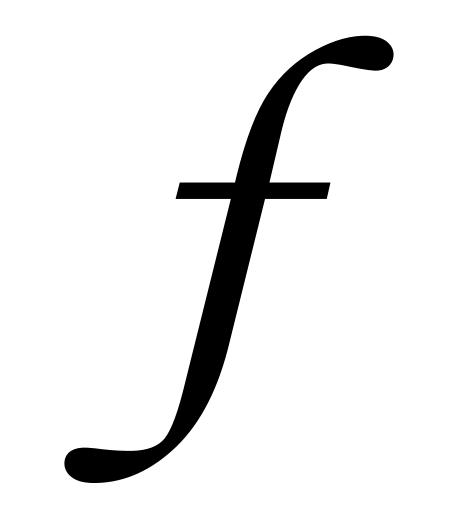


## fine-The end



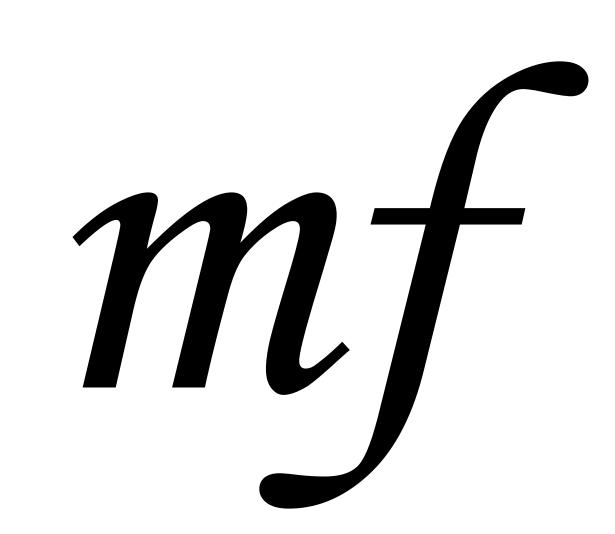
piano = soft

This is a dynamic marking. When you see a *p* in the music, it means to play or sing softly.



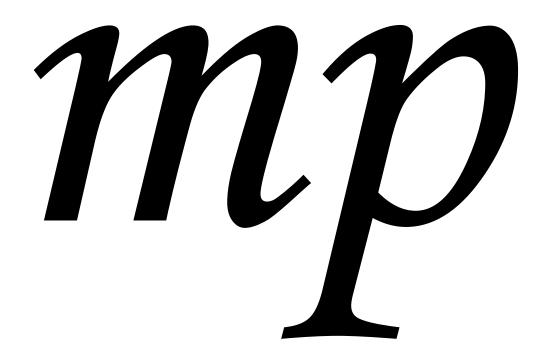
forte = loud

This is a dynamic marking. When you see a *f* in the music, it means to play or sing loudly.




*mezzo forte= medium loud* 

This is a dynamic marking. When you see a *mf* in the music, it means to play or sing at a medium loud volume.



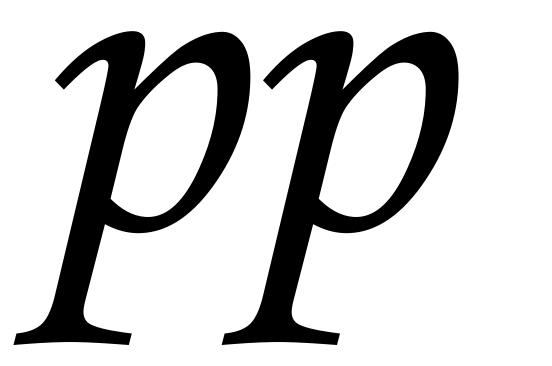
#### mezzo piano= medium piano

This is a dynamic marking. When you see a *mp* in the music, it means to play or sing at a medium soft volume.



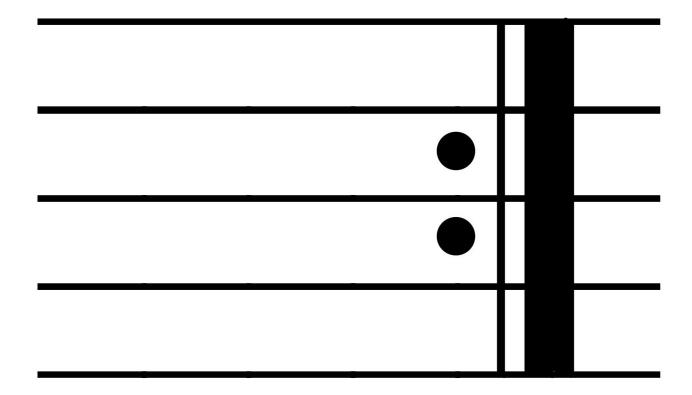
fortissimo= very loud

This is a dynamic marking. When you see a *ff* in the music, it means to play or sing at a very loud volume.




#### pianissimo=very soft


This is a dynamic marking. When you see a *pp* in the music, it means to play or sing at a very soft volume.




Repeat Sign- go back to the beginning and play or sing again



Time Signature-Common Time4 beats per measurequarter note receives 1 beat




Time Signature-6 beats per measure eighth note receives 1 beat




#### Tie-

# Connects notes on the same line or space for their combined value




#### Fermata-


#### Hold the note longer than you outta




unison




2nd




## Interval-3rd




4th




# Interval-5th



6th




### Interval-7th



### Interval-


### octave

Below are the intervals you need to know! An interval is the distance or space between two notes. You do NOT need to worry about whether it says M or P in front of the interval number!




### Order of Flats:

## BEADGCF



# Order of Sharps: FCGDAEB Fat Cats Go Down Alleys Eating Birds

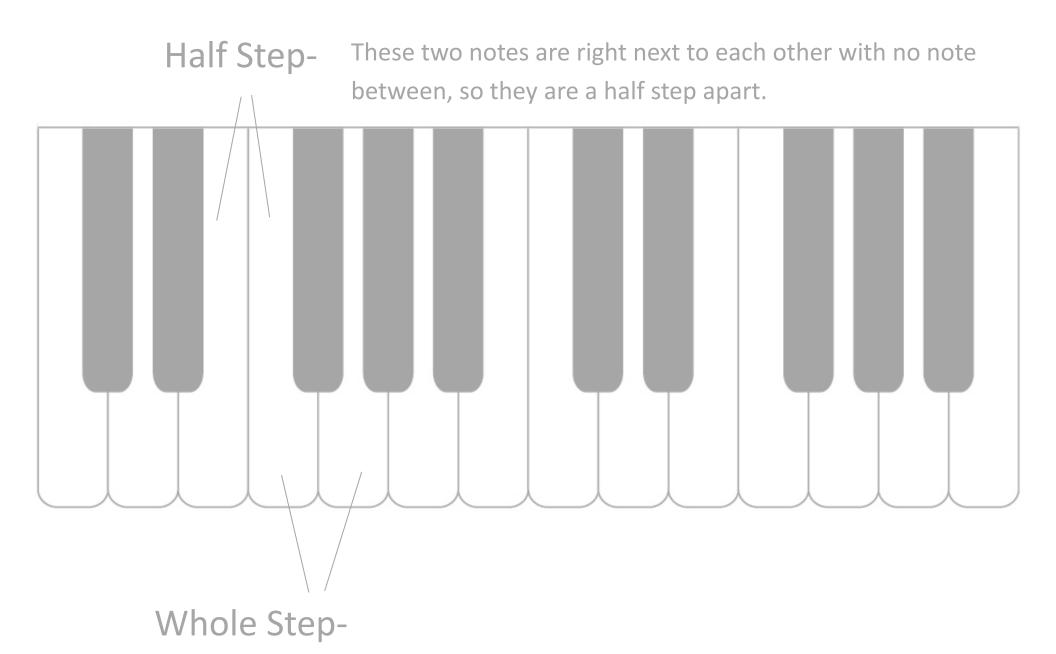
### Major Key Signatures– Sharps:



F# Major

C# Major

## Half Step vs Whole Step




These two notes have a note between them, so they are a whole step apart.

### Major Scale Step Order-

This pattern works for EVERY major scale! The distance between the notes ALWAYS follows this pattern: (WS=whole step HS=half step)

### WS, WS, HS, WS, WS, WS, HS




# D.C. al Fine

### D.C. al Fine-

Da Capo al Fine- go back to the beginning and sing/play to the word Fine in the music.





#### Know these notes names!