An Hybrid Technique for Finding Age from Facial Image by Using Combined Approach of Age Difference and Feature Extraction Methods

Vishnu Prasad Verma¹, Dipti Verma²

¹Department of computer science and Engineering, Vishwavidyalaya Engineering college, Lakhanpur Ambikapur(CG), India ²Department of computer science and Engineering, Vishwavidyalaya Engineering college, Lakhanpur Ambikapur(CG), India

(*E-mail: vishnuprasadverma86@gmail.com, deeptiverma..sac@gmail.com*)

Abstract-Age estimation is one of the errands of facial picture order. It very well may be characterized as assurance of a man's age or age gather from facial pictures. The face maturing process is controlled by various components: hereditary, way of life, appearance and condition. The current technique is a relapse based approach just takes a gander at direct connections among needy and free factors. That is, it expects there is a straight-line connection between them. Some of the time this is off base. The proposed work joins the systems of highlight extraction technique to enhance the age estimation precision alongside the age contrast strategy. The strategy first concentrates the biopropelled highlights from the pictures and after that computes the likelihood dissemination. Exploratory outcomes demonstrate that the precision is enhanced when the separation strategy is connected with a specific end goal to ascertain the age of the facial picture.

Keywords—Age Estimation, Label based age estimation, Gabor filter, Principle Component Analysis, Entropy Loss, Kilber Divergence.

I. INTRODUCTION

The procedure of age assurance could figure in an assortment of uses extending from get to control, human machine collaboration, individual ID and information mining and association. Typical applications for each category mentioned above include:

A. Age-Based Access Control

Sometimes age-based confinements apply to physical or virtual access. For instance age-related passage limitations may apply to various premises, site pages or notwithstanding to keep the buy of specific merchandise (e.g. mixed beverages or stogies) by under matured people. By and large age- based limitation get to control is upheld in light of the judgment of people, the introduction of documentation papers or in view of information gave deliberately by the client. As an elective programmed facial age estimation can be connected trying to give objective, precise and non-

intrusive assurance of the age of a man looking for access to a particular physical or virtual space.

B.Age Adaptive Human Machine Interaction

People having a place with various age bunches have diverse prerequisites and requirements identified with the manner in which they communicate with PCs or different machines. Programmed age estimation can be utilized for deciding the age of a PC/machine client and naturally change the UI so as to suit the requirements of his/her age gathering. For instance symbol based interfaces can be initiated for youthful kids while content with vast text style can be actuated when managing more established clients. The strategy is especially valuable for openly accessible assets, for example, data stands.

C. Age Invariant Person Identification

Age invariant character confirmation can be created by applying age movement methods for disfiguring the substance of a subject with a specific end goal to anticipate how the subject will look like later on. Age movement calculations frequently require data identified with the present age of a man, subsequently a precise facial age estimation framework can assume a key part in creating programmed age movement frameworks, supporting in that way age-invariant personality check.

D.Data mining and organization

Information mining and association: Age estimation frameworks can be utilized for age-based recovery and order of face pictures empowering in that way programmed arranging and picture recovery from e-photograph collections and the web.

Face recognition is one of the applications of the pattern recognition and image analysis. Thebelow figure 1 demonstrates the essential face estimation process, in confront identification the face is extricated from the scene and sees whether the face is available in that scene or not. In highlight extraction step the face areas, varieties and points are removed from confront picture. In confront acknowledgment step the examination technique and characterization calculations are utilized for the acknowledgment of human face.

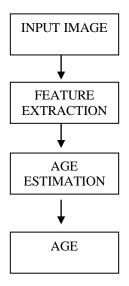


FIGURE 1: FACE AGE ESTIMATION PROCESS.

Label based learning is a prevalent examining structure, which doles out to a case a dissemination over an accumulation of marks in inclination to a solitary name or numerous names. Mark circulation has a tendency to take in the relative importance of each name worried in the depiction of an illustration, i.e., dispersion over the arrangement of names. This kind of acing technique is reasonable for a lot of certifiable issues that have mark equivocalness. A case of the occasion is facial age estimation. Indeed, even individuals can't foresee the perfect age from a solitary facial photograph. They'll say that the individual is most likely in one age gathering and less presumably to be in another. In this manner, it's more normal to relegate a dissemination of age marks to each facial photograph instead of utilizing a solitary age name. Many Label dispersion techniques envision the mark dissemination can be spoken to by method for the greatest entropy display and learn it by methods for enhancing a power trademark in view of the rendition. Be that as it may, the exponential a piece of this adaptation confines the consensus of the dissemination shape, e.g., it has an issue in speaking to blend appropriations. Some unique Label Distribution strategies extend the current considering calculations, e.g., through boosting and bolster vector relapse, to adapt to name appropriations, which avoid making this suspicion, in any case, have obstructions in portrayal learning, e.g., they don't look at profound capacities in a ISSN: 2393-9028 (PRINT) | ISSN: 2348-2281 (ONLINE) conclusion to-end way. Some of the instances of label prototypes are:

- A single label is assigned to this instance
- Multiple labels are assigned to this instance.

Single-label based knowledge accumulation assumes that every one of the examples inside the preparation set are marked inside the primary way. Multi-label based knowledge accumulation permits the tutoring cases to be classified inside the second way. In like manner, Multi-mark can adapt to the vague situation where one occasion has a place with different classes (names). Regularly talking, present-day Multi-mark calculations were produced with two procedures. The main strategy is prerequisite change, where the basic idea is to change over the Multi-Label based issues into one or additional Single Label based errands. For instance, the Multi-Label based issue may be changed into double kind issues, a name positioning issue, or a gathering learning issue. The second approach is the calculation show, wherein the essential idea is to expand specific Single Label based calculations to address multi-mark records.

The proposed approach consolidates the strategies of the age estimation utilizing bio-roused highlight extraction and mark dissemination techniques. Age is first assessed from a face utilizing highlight extraction strategy and after that the outcome is subjected to mark appropriation technique for enhancing the precision of age estimation process.

II.RELATED WORK

A novel mastering scheme to take advantage of those weakly labelled records thru the deep convolutional neural networks (CNN) is proven. For each photo pair, Kullback-Leibler divergence is hired to embed the age difference data. The entropy loss and the cross-entropy loss are adaptively implemented on every image to make the distribution show off a single top value [1].

Some challenges in age estimation are the feel and shape variations are excessive for long periods like 20 y to 50 y, it's far hard to describe these versions. A number of the non-facial functions considered for age estimation are hair coloration, boldness, brow, and hair-fashion. Amassing equal individual's face photograph with special a long time is hard and not available publicly [2].

The human face is strong because of it adjustments in a short period. With the development of growing older, human faces indicate awesome modifications which include face size getting larger; face skin will become darker and wrinkly. The main aim of age estimation is to compute a person's exact age or age-organization primarily based on face attributes derived from a facial photograph [3].

A comparison is executed some of the techniques used within the age estimation based on face photographs. the maximum

INTERNATIONAL JOURNAL OF RESEARCH IN ELECTRONICS AND COMPUTER ENGINEERING

commonly used database is FG-net. The maximum generally used age estimation technique is regression based totally as it takes into consideration the interrelationship of some of the age values [4].

In another technique, the neural network that is Feed Forward based is used for using a combination of PCA and ICA algorithm for feature extraction and then recognition of faces [5].

TABLE1: COMPARISON BETWEEN THE RELATED					
WORKS.					

S.	Pre-processing	Features	
No	I BAR		
1	. For each photo pair,	To take advantage of	
	Kullback-Leibler	those weakly labelled	
	divergence is hired to	records thru the deep	
	embed the age difference	convolutional neural	
	data. The entropy loss and	networks (CNNS) is	
	the cross entropy loss are	proven	
	adaptively implemented		
	on every image to make		
	the distribution show off a		
	single top value		
2	A number of the non-	It handles the challenge	
	facial functions	of the feel and shape	
	considered for age	variations are excessive	
	estimation is hair	for long periods like 20	
	coloration, boldness, brow	y to 50 y.	
	and hair-fashion is		
	considered for facial age		
	estimation.		
3	With the development of	The main aim of age	
	growing older, human	estimation is to	
	faces indicates awesome	compute a person's	
	modifications which	exact age or age-	
	include face size getting	organization primarily	
	larger, face skin will	based on face attributes	
	become darker and	derived from a facial	
	wrinkly.	photograph	
4	According to the paper	A comparison is	
	the maximum generally	executed some of the	
	used age estimation	techniques used within	
	technique is regression	the age estimation	
	based totally as it takes	based on face	
	under consideration the	photographs. The	
	interrelationship some of	maximum commonly	
5	the age values. Uses neural network that	used database is fg-net. Neural networks if	
5	is Feed Forward based for		
		trained properly can be	
	using a combination of PCA and ICA algorithm	used to predict the age	
	PCA and ICA algorithm for feature extraction and	of person in more accurate manner.	
	then recognition of faces.	accurate manner.	
	uten recognition of faces.		

ISSN: 2393-9028 (Print) | ISSN: 2348-2281 (Online) III. PROBLEM IDENTIFICATION

The present technique isn't precise as the individual's facial component likewise changes as the age increments. So all together give more precise forecasts in current system facial highlights like the wrinkles and end purpose of the wrinkles on the face picture is considered. Foremost requesting circumstances are as specified beneath.

A. In positive cases contrasts in look among connecting age organizations are insignificant, incurring troubles in the strategy of age estimation. This problem is raised while overseeing experienced subjects.

B. The rate of getting more seasoned and sort of age-related outcomes fluctuate for remarkable individuals. For instance, the quantity of facial wrinkles can be essentially particular for selective people having a place with a similar age establishment.

C. Outer components affect the expense and the getting more established example received by methods for a character influencing in that way the strategy for age estimation. Normal factors that affect getting old styles comprise of wellness circumstances, the lifestyle, brain science and consider endeavors to interrupt with the developing more established process through utilizing hostile to maturing items or magnificence surgeries.

IV.METHODOLOGY

The point of the proposed strategy is to incorporate the propelled highlight extraction technique to enhance the age estimation precision alongside the age distinction technique. The procedure comprises of two noteworthy modules to be specific:

A Preprocessing

Since input pictures are influenced by the kind of camera, light conditions, foundation data the pictures should be standardized before include location and extraction. To battle the impact of any undesirable varieties, the means of pre-handling are:

- a. For each face picture select the facial districts of significance. Here, the locale containing the eyes, nose and mouth was physically trimmed, since these highlights are fundamental for programmed age estimation. This locale is likewise illustrative of information for surface investigation.
- b. Standardize all the edited locales of significance to a size of 64 x 64 pixels.

c. The FG-NET face database has an accumulation of hued pictures so at long last the standardized shaded pictures were changed over to dim scale.

B Feature Extraction

All-encompassing element extraction strategies extricate highlights from the entire face picture and were separated by Gabor wavelets. The Gabor wavelets (parts, channels) can be characterized as takes after:

$$\varphi_{\mu,\vartheta}(Z) = \frac{\|k_{\mu,\vartheta}\|^2}{\sigma^2} e^{\frac{\|k_{\mu,\vartheta}\|^2 \|z\|^2}{\sigma^2}} \left[e^{ik} \mu, \vartheta^2 - e^{-\frac{\sigma^2}{2}} \right]$$
(1)

The Gabor kernels are all self-similar since they can be generated from one filter by scaling and rotation. This scaling and rotation is done by the wave vector $k_{\Box\Box}$. In most cases one (1) Gabor wavelet of five different scales $\Box \in \{0, \ldots, 4\}$ and eight orientations $\Box \in \{0, \ldots, 7\}$ are used. These scales and orientations will give forty (40) Gabor kernels. If I (x, y) is the grey level distribution of an image, then the convolution of image I and a Gabor kernel $\Box_{\Box\Box\Box}$ is defined as follows:

$$O_{\mu,\vartheta}(Z) = I(Z) * \varphi_{\mu,\vartheta}(Z)$$
(2)

C Prelimenary Age Estimation

Along these lines Principal Component Analysis (PCA) was utilized to lessen the dimensionality of the Gabor highlight vector. The principal eigenvector was wiped out and the subsequent eigenvector was of size 3072×59 . A Gabor PCA include vector was acquired with lessened measurement of 59×60 pixels for every one of the sixty (60) preparing pictures and 59×1 for each testing picture.

The Fisher straight Discriminant was utilized for accomplishing high distinctness between the diverse examples for grouping. The projection space has been made, and connected to the testing and preparing pictures. The last step include vector for the preparation set of size 59 x 60 pixels is contrasted and the highlight vector of the test picture, whose size is 59 x 1 pixels. This examination for order into one of the age bunches is finished by Euclidean separation. The pictures were cordiality of the FG-NET and MORPH confront maturing database. The classes are:

- A Class Baby (1 to 3 years)
- B Class Child (5 to 15 years)
- C Class Adult (20 to 80 years)

The Euclidean Distance was distinguished as the maximal methods for arrangement for the framework. A novel focused closeness approach was actualized utilizing the normal class separations. The normal for every one of the three

ISSN: 2393-9028 (PRINT) | ISSN: 2348-2281 (ONLINE)

instructional course was figured. At that point for any test input picture, the separations to these three classes normal sets were processedThe class which had the least distance was considered to be the winner.

D Apply Age Difference Method

For age named pictures an age estimator is prepared in view of the current maturing dataset. Given facial pictures with their ages, the age model ought to give steady assessed ages to these pictures. The conveyance of facial ages is name dissemination. All the current maturing datasets are marked with given ages. In the proposed profound design, the Kullback-Leibler (KL) divergences separate is set to measure the difference between the anticipated name circulations to the ground truth dispersion. The separation between two age probabilities is computed as:

$$D_{KL}(P||Q) = \sum_{i} P_i \log \frac{P_i}{Q_i}$$
(3)

$$= \sum_{i} P_i \log(Q_i) - Q_i \log(Q_i) \tag{4}$$

Where P and Q are age probabilities respectively.

For non - age named pictures the significant point is to appraise the age distinction between two countenances. For the pictures without age name, age contrast technique id used to prepare an age distinction estimator. Given a couple of pictures n and m with year names, we consider the distinction of years K as the age contrast. In this area, all the match pictures are from a similar individual. Through the common sub-connect with stacked convolution layers, two pictures are both mapped into c-dimensional likelihood circulations Qn and Qm crosswise over C classes of ages. So as to investigate the age data from the age contrast, we precisely plan three sorts of misfortune capacities to use the age likelihood dispersions.

> *a)* Entropy Loss: Since the yield of the system is the likelihood dispersion over a conceivable age extend, every passage shows the likelihood of the age class. Given an age likelihood vector, the exhibit ought to have a solitary pinnacle, as opposed to be consistently circulated. The entropy loss is chosen to fulfill this prerequisite. Since the entropy misfortune will be 0 just in the event that one section is 1 and all others are 0. If the probabilities are uniform values, the loss will be largest.

$$loss_c = -\sum_{k=1}^{c} Q_{nk} \log(Q_{nk})$$
(5)

Where Q_{nk} is the probability that image n is in age k.

b) Cross Entropy Loss: If the age difference between a pair of face images n and m is K years, assuming the image n is K years younger than the image m, then the age of image n should be no more

INTERNATIONAL JOURNAL OF RESEARCH IN ELECTRONICS AND COMPUTER ENGINEERING

than c-K years old and the age of image m should be older than K years old. According to this, we can infer that the probability values from c-K to c elements of image n should be zero and the same for image m from 0 to K elements.

$$loss_c = -\sum_{i=1}^2 b_i \log(Q_n^i) = -\log(Q_n^1)$$
 (6)

Where $Q_n^1 = \sum_{k=0}^{c-k} Q_{nk}$ (7)

K is the differences of face images m and n. C-k is the max age of image n

c) Translation K-L Divergence Loss: Given a pair of images with age difference K of the same person, the age probability distributions should be approximate after a translation of all entries with K steps. In this step, we design a translation Kullback-Leibler (K-L) divergence loss function to quantify the dissimilarity between the distributions of image n and the translated distribution of image m.

$$\operatorname{KL}(Q_n, Q'_m) = \sum_{K=1}^{c} Q_{nk} \log \frac{Q_{nk}}{Q_m(k+K)}$$
(8)

Where Q_n and Q'_m are the age probabilities. K is age value. Q_{nk} is the probability that image n is age k.

V.EXPERIMENTAL RESULTS

A. Basic Approach

The platform used for testing was Matlab 2017. Ten images were selected for each class from the FG-NET face database. The system was trained with these images using the Gabor PCA approach described above, to derive the Training Feature Vector. The images were processed for classification by using the Gabor PCA approach described above, to derive the Testing Feature Vector. The LDA classifier was used to enhance class separability.

The minimum Euclidean distance of the Testing feature vector from the average distance of the three Training feature vectors was computed. The class with the minimum distance was defined as the winner. Thus the image was labeled with the age group of that particular class.

The age estimated was further subjected to age difference analysis through probability distribution that increased the accuracy of age estimation method.

B.Result Comparisons

The classification result and age estimation accuracy is as mentioned below:

ISSN: 2393-9028 (PRINT) | ISSN: 2348-2281 (ONLINE) TABLE 2: RESULTS FOR DIFFERENT AGE CLASSES

Subjec ts	Distance from Baby Training Class	Distance from Child Training Class	Distan ce from Adult Trainin g Class	Minimu m Distanc e	Resu lt
Baby1. jpg	13.15	14.85	14.86	13.15	Bab y
Baby2. jpg	13.85	15.03	16.05	13.85	Bab y
Baby3. jpg	14.05	14.80	15.20	14.05	Bab y
Child1 .jpg	15.50	15.30	15.45	15.30	Chil d
Child2 .jpg	15.60	14.10	14.50	14.10	Chil d
Child3 .jpg	15.20	14.60	14.90	14.60	Chil d
Adult1 .jpg	14.00	14.30	13.80	13.80	Adul t
Adult2 .jpg	15.60	14.70	14.20	14.20	Adul t
Adult3 .jpg	15.35	14.38	14.35	14.35	Adul t

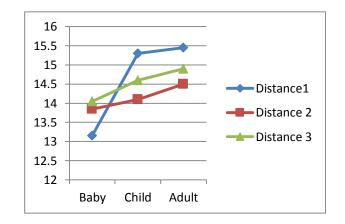


FIGURE 2: DISTANCE VALUE COMPARISON **BETWEEN CLASSES**

The performance of age estimation algorithms is normally tested with two different measures: the mean absolute error (MAE).

TABLE 3: MAE COMPARISON BETWEEN EXISTING AND PROPOSED APPROACH

INTERNATIONAL JOURNAL OF RESEARCH IN ELECTRONICS AND COMPUTER ENGINEERING A UNIT OF I2OR

Measure	Existing approach	Proposed Approach
MAE	2.78	2.60

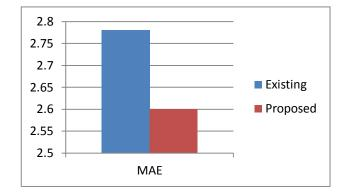


FIGURE 3: ACCURACY COMPARISON BETWEEN EXISTING AND PROPOSED APPROACH

VI.CONCLUSION AND FUTURE SCOPE

Artificial Intelligence systems offer numerous in other facerelated undertakings, for example, confront discovery and acknowledgment. Picture based human age estimation has wide potential down to earth applications, e.g., statistic information accumulation for grocery stores or other open territories. Current executed work centres around evaluating age on the premise consolidating systems of highlight extraction and mark conveyance techniques. Among every single facial component, eye confinement and identification is fundamental, from which areas of all other facial highlights are recognized. The future work plans to incorporate the geometric element extraction procedure for distinguishing the correct individual by finding the middle and corners of the eye utilizing eye recognition and eye restriction modules.

REFERENCES

- [1] Z.Hu and Y.Wen, Facial Age Estimation with Age Difference, IEEE TRANSACTIONS ON IMAGE PROCESSING, 2016
- [2] Z.A. Othman and D.A. Adnan, Age Classification from Facial Images System, International Journal of Computer Science and Mobile Computing, 2014.
- [3] V.G. Khetade and S. B. Thakare, An Efficient Method for Human Age Estimation by Label Distribution Learning, 2014
- [4] Karthikeyan D and Balakrishnan G,A comprehensive age estimation on face images using hybrid filter based feature extraction.,Biomedical Research 2018.
- [5] A.Sharma and S.Chhabra, A Hybrid Feature Extraction Technique for Face Recognition, International Journal of Advanced Research in Computer Science and Software Engineering, 2017.

- ISSN: 2393-9028 (PRINT) | ISSN: 2348-2281 (ONLINE)
 - [6] Geng X, Yin C& Zhou ZH."Facial age estimation by learning from label distributions.",IEEE Trans Pattern Anal Mach Intell. 2013 Oct;35(10):2401-12. doi: 10.1109/TPAMI.2013.51.
 - [7] S.Soman and A.Austine, A Survey on Age Estimation Techniques, International Journal of Computer Applications ,2017.
 - [8] Shara M. S. and Shemitha P. A. A Survey on Facial Age Estimation Based on Multiple CNN, International Journal for Scientific Research & Development, 2017.
 - [9] S.Soman & A.Austine,"A Survey on Age Estimation Techniques", International Journal of Computer Applications, Volume 161 - Number 4, 2017
 - [10] Xin Geng,Label Distribution Learning,IEEE TRANSACTIONS,2014
 - [11] W.Shen,K.Zhao,Y.Guo,and A.Yuille,Label Distribution Learning Forests,31st Conference on Neural Information Processing Systems (NIPS 2017).
 - [12] G. Tsoumakas, M.-L. Zhang, and Z.-H. Zhou, "Tutorial on learning from multi-label data," in European Conf. Machine Learning and Principles and Practice of Knowledge Discovery in Databases, Bled, Slovenia, 2009.
 - [13] G. Tsoumakas and I. Katakis, "Multi-label classification: An overview," Int'l Journal of Data Warehousing and Mining, vol. 3, no. 3, pp. 1–13, 2007.
 - [14] E. Hullermeier, J. F " urnkranz, W. Cheng, and K. Brinker, "Label ranking " by learning pairwise preferences," Artif. Intell., vol. 172, no. 16-17, pp. 1897–1916, 2008
 - [15] P. Li, H. Li, and M. Wu, "Multi-label ensemble based on variable pairwise constraint projection," Information Sciences, vol. 222, pp. 269–281, 2013.
 - [16] J. Read, B. Pfahringer, G. Holmes, and E. Frank, "Classifier chains for multi-label classification," Machine Learning, vol. 85, no. 3, pp. 333–359, 2011.
 - [17] X. Geng, K. Smith-Miles, and Z. Zhou. Facial age estimation by learning from label distributions. In Proc. AAAI, 2010.
 - [18] A. L. Berger, S. D. Pietra, and V. J. D. Pietra. A maximum entropy approach to natural language processing. Computational Linguistics, 22(1):39–71, 1996.
 - [19] X. Geng, K. Smith-Miles, and Z. Zhou. Facial age estimation by learning from label distributions. In Proc. AAAI, 2010.
 - [20] X. Geng, C. Yin, and Z. Zhou. Facial age estimation by learning from label distributions. IEEE Trans. Pattern Anal. Mach. Intell., 35(10):2401–2412, 2013.
 - [21] X. Yang, X. Geng, and D. Zhou. Sparsity conditional energy label distribution learning for age estimation. In Proc. IJCAI, pages 2259– 2265, 2016.
 - [22] X. Geng. Label distribution learning. IEEE Trans. Knowl. Data Eng., 28(7):1734–1748, 2016.
 - [23] X. Geng and P. Hou. Pre-release prediction of crowd opinion on movies by label distribution learning. In Pro. IJCAI, pages 3511– 3517, 2015.
 - [24] C. Xing, X. Geng, and H. Xue. Logistic boosting regression for label distribution learning. In Proc. CVPR, pages 4489–4497, 2016.
 - [25] R.K.Shukla, A.Agarwal & A.K.Malviya,"An Introduction of Face Recognition and Face Detection for Blurred and Noisy Images",International Journal of Scientific Research inComputer Science and Engineering, Vol.6, Issue.3, pp.39-43, June (2018).
 - [26] A. S.Banu, P.Vasuki, S. M.M.Roomi & A. Y.Khan,"SAR Image Classification by Wavelet Transform and Euclidean Distance with Shanon Index Measurement", Journal (IJSRNSC) Vol.6, Issue.3, pp.13-17, Jun-2018.

INTERNATIONAL JOURNAL OF RESEARCH IN ELECTRONICS AND COMPUTER ENGINEERING